H igh R esolution M ethods for T im e D ependent P roblem s with P iecew ise Sm ooth Solutions

Eitan Tadm or

A bstract

A tradem ark of nonlinear, tim e-dependent, convection-dom inated problems is the spontaneous form ation of non-smooth m acro-scale features, like shock discontinuities and non-di erentiable kinks, which pose a challenge for high-resolution computations. We overview recent developments of modern computational methods for the approximate solution of such problems. In these computations, one seeks piecewise smooth solutions which are realized by nite dimensional projections. C om putational methods in this context can be classified into two main categories, of local and global methods. Local methods are expressed in terms of point-values (| Hamilton-Jacobi equations), cell averages (| nonlinear conservation laws), or higher localized moments. G lobal methods are expressed in terms of global basis functions.

H igh resolution central schem es will be discussed as a prototype example for localm ethods. The fam ily of central schem es o ers high-resolution \blackbox-solvers" to an impressive range of such nonlinear problem s. The main ingredients here are detection of spurious extrem e values, non-oscillatory reconstruction in the directions of sm oothness, num erical dissipation and quadrature rules. A daptive spectral viscosity will be discussed as an example for high-resolution global methods. The main ingredients here are detection of edges in spectral data, separation of scales, adaptive reconstruction, and spectral viscosity.

2000 M athem atics Subject C lassi cation: 65M 06, 65M 70, 65M 12. K eyw ords and P hrases: P jecew ise sm oothness, H igh resolution, C entral schemes, E dge detection, Spectral viscosity.

1. Introduction | piecew ise sm oothness

University of California Los-Angeles, Department of Mathematics, Los Angeles, CA, USA 90095, and University of Maryland, Department of Mathematics, Center for Scienti c Computation and Mathematical Modeling (CSCAMM) and Institute for Physical Science & Technology (IPST), College Park, MD, USA 20742. E-mail: tadmor@math.umd.edu

A tradem ark of nonlinear tim e-dependent convection-dom inated problem s is the spontaneous formation of non-smooth macro-scale features which challenge high-resolution computations. A prototype example is the formation of shock discontinuities in nonlinear conservation laws,

$$\frac{d}{dt}u(x;t) + r_{x} \quad f(u(x;t)) = 0; \quad u := (\underline{u}; :::; u_{m})^{>}: \quad (1.1)$$

It is well known, e.g., [9], that solutions of (1.1) cease to be continuous, and (1.1) should be interpreted in a weak sense with the derivatives on the left as R adon m easures. This requires clari cation. If u(x;t) and v(x;t) are two admissible solutions of (1.1) then the following stability estimate is sought (here and below ; ;::: stand for di erent generic constants),

ku(;t) v(;t)k
$$_{t}ku(;0)$$
 v(;0)k: (1.2)

Such estimates with di erent norms, k k, are playing a key role in the linear setting | both in theory and computations. For linear hyperbolic systems, for example, (1.2) is responsible for the usual L^2 -stability theory, while the stability of parabolic system s is often m easured by the L^1 -norm, consult [14]. But for nonlinear conservation laws, (1.2) fails for any L^p -norm with p > 1. Indeed, comparing u (x;t) with any xed translation of it, v(x;t) = u(x + h;t), the L^p version of (1.2) in plies

$$k_{+h}u(;t)k_{P(R^{d})} = tk_{+h}u(;0)k_{P(R^{d})}; +hu(;t) = u(+h;t) = u(;t):$$

For smooth initial data, however, the bound on the right yields $k_{+h}u(;t)_{k^p}t_jhj$ which in turn, for p > 1, would lead to the contradiction that u(;t) must remain continuous. Therefore, conservation laws cannot satisfy the L^p-stability estimate (1.2) after their nite breakdown time, except for the case p = 1. The latter leads to Bounded Variation (BV) solutions, $ku(;t)_{k^V} = \sup k_{+h}u(;t)_{k^1}=j_{hj}t_{<} < 1$, whose derivatives are interpreted as the R adon measures mentioned above. BV serves as the standard regularity space for admissible solutions of (1.1). A complete BV theory for scalar conservation laws, m = 1, was developed K ruzkov. Fundam ental results on BV solutions of one-dimensional system s, d = 1, were obtained by P. Lax, J. G limm, and others. Consult [2] for recent developments. Relatively little is known for general (m 1) (d 1) > 0, but cf., [12].

We argue that the space of BV functions is still too large to describe the approximate solutions of (1.1) encountered in computations. Indeed, in such computations one does not 'faithfully' realize arbitrary BV functions but rather, piecew is smooth solutions. We demonstrate this point in the context of scalar approximate solutions, v^h (x;t), depending on a small computational scale h 1=N. A typical error estimate for such approximations reads, [4]

$$kv^{h}$$
 (;t) u(;t) kv^{h} (;0) u(;0) kv^{h} (;0) u(;1)

The convergence rate of order 1=2 is a well understood linear phenom ena, which is observed in computations¹. The situation in the nonlinear case is di erent. The

 $^{^1}B$ ernstein polynom ials, B $_N$ (u), provide a classical example of $\,$ rst-order m onotone approximation with L 1 -error of order (kuk_B $_V$ =N) $^{1=2}$. The general linear setting is similar, with improved rate $h^{r=(r+1)}$ for r-order schemes.

optim al convergence rate for arbitrary BV initial data is still of order one-half, [15], but actual computations exhibit higher-order convergence rate. The apparent di erence between theory and computations is resolved once we take into account piecew ise sm oothness. We can quantify piecew ise sm oothness in the simple scalar convex case, where the number of shock discontinuities of u(;t) is bounded by the nitely many in ection points of the initial data, u(x;0). In this case, the singular support of u(;t) consists of nitely many points where S(t) = fx jgu(x;t) # 1 g. M oreover, the solution in between those point discontinuities is as sm ooth as the initial data permit, [21], namely

 $\sup_{x^{2}S_{L}(t)} \mathfrak{f}_{x}^{p} \mathfrak{u}(x;t) \mathfrak{j} \quad e^{pLT} \sup_{x^{2}S_{L}(0)} \mathfrak{f}_{x}^{p} \mathfrak{u}(x;0) \mathfrak{j} \in Const_{L}; S_{L}(t) \coloneqq fx \mathfrak{j}_{x}^{0} \mathfrak{u}(x;t) \qquad Lg:$

If we let d(x;t) := dist(x;S(t)) denote the distance to S(t), then according to [19], the following pointwise error estimate holds, $jr^{h}(x;t) = u(x;t)j = th = d(x;t)$, and integration yields the rst-order convergence rate

$$kv^{h}(;t) u(;t) k_{loc}(R) thjlog(h);$$
(1.4)

There is no contradiction between the optim ality of (1.3) and (1.4). The form er applies to arbitrary BV data, while the latter is restricted to piecew ise sm ooth data and it is the one encountered in actual computations. The general situation is of course, m ore complicated, with a host of m acro-scale features which separate between regions of sm oothness. Retaining the invariant properties of piecew ise sm oothness in general problem s is a considerable challenge for high-resolution m ethods.

2. A sense of direction

A computed approximation is a nite dimensional realization of an underlying solution which, as we argue above, is viewed as a piecew ise smooth solution. To achieve higher accuracy, one should extract more information from the smooth parts of the solution. M acro-scale features of non-smoothness like shock discontinuities, are identied here as barriers for propagation of smoothness, and stencils which discretize (1.1) while crossing discontinuities are excluded because of spurious G ibbs' oscillations. A high resolution scheme should sense the direction of smoothness.

A nother sense of directions is dictated by the propagation of inform ation govemed by convective equations. D iscretizations of such equations fall into one of two, possibly overlapping categories. One category of so-called upwind schemes consists of stencils which are fully aligned with the local direction of propagating waves. A nother category of so-called central schemes consists of two-sided stencils, tracing both right-going and left-going waves. A third possibility of stencils which discretize (1.1) 'against the wind' is excluded because of their inherent instability, [14]. A stable scheme should sense the direction of propagation.

At this stage, high resolution stable schemes should comprom ise between two di erent sets of directions, where propagation and sm oothness might disagree. This require essentially nonlinear schemes, with stencils which adapt their sense of direction according to the computed data. We shall elaborate the details in the context of high-resolution central scheme.

3. Central schemes

We start with a quotation from [14, x12.15], stating $\ln 1959$, G odunov described an ingenious method for one-dimensional problem s with shocks". G odunov scheme is in the crossroads between the three major types of local discretizations, namely, nite-dierence, nite-volume and nite-element methods. The ingenuity of G odunov's approach, in our view, lies with the evolution of a globally de ned approximate solution, v^h (x;tⁿ), replacing the prevailing approach at that time of an approximate solution which is realized by its discrete gridvalues, v (tⁿ). This enables us to pre-process, to evolve and to post-process a globally de ned approximation, v^h (x;tⁿ). The main issue is how to 'manipulate' such piecew ise smooth approximations while preserving the desired non-oscillatory invariants.

G odunov scheme was originally formulated in the context of nonlinear conservation laws, where an approximate solution is realized in terms of a rst-order accurate, piecew ise-constant approximation

$$v^{h}(x;t^{n}) \coloneqq A_{h}v(x;t^{n}) \coloneqq V(t^{n}) = v(t^{n}) = \frac{1}{\text{j}} \frac{1}{z} v(y;t^{n}) dy$$

The cell averages, v, are evaluated over the equi-spaced cells, I := fx n jx x jh=2g of uniform width h x. M ore accurate G od unov-type schemes were devised using higher-order piecewise-polynomial projections. In the case of one-dimensional equi-spaced grid, such projections take the form

$$P_h v(x) = {X \atop h} p(x) 1_I (x); \quad p(x) = v + v^0 \frac{x \cdot x}{h} + \frac{1}{2} v^0 \frac{x \cdot x}{h}^2 + \dots$$

Here, one pre-process the rst-order cell averages in order to reconstruct accurate pointvalues, v , and say, couple of num erical derivatives v 0 =h;v 00 =h², while the original cell averages, fv g, should be preserved, $A_h P_h v^h = A_h v^h$. The main issue is extracting information in the direction of sm oothness. For a prototype example, let $_+v$ and $_v$ denote the usual forward and backward di erences, $v := (v_{-1} - v)$. Starting with the given cell averages, fv g, we set v = v,

and com pute

$$v^{0} = mm(_{+}v; v); mm(z_{1};z_{2}) = \frac{sgn(z_{1}) + sgn(z_{2})}{2}minf \dot{z}_{1}\dot{j}\dot{z}_{2}\dot{j};$$
 (3.1)

The resulting piecew ise-linear approximation is a second-order accurate, TotalVariation D im inishing (TVD) projection, $kP_hv^h(x)k_{BV} = kv^h(x)k_{BV}$. This recipe of so-called m inm od numerical derivative, (3.1), is a representative for a large library of non-oscillatory, high-resolution limiters. Such limiters dictate discrete stencils in the direction of sm oothness and hence, are inherently nonlinear. Similarly, nonlinear adaptive stencils are used in conjunction with higher-order methods. A description of the pioneering contributions in this direction by Boris & Book, A. Harten, B. van-Leer and P. Roe can be found in [10]. The advantage of dealing with globally de ned approximations is the ability to pre-process, to post-process and in particular, to evolve such approximations. Let $u(x;t) = u^h(x;t)$ be the exact solution of (1.1) subject to $u^h(x;t^n) = P_hv^h(x;t^n)$. The exact solution lies of course outside the nite computational space, but it could be realized in terms of its exact

cell averages, $v^{h}(x;t^{n+1}) = v(t^{n+1})1_{I}(x)$. A veraging is viewed here a simple post-processing. Two prototype examples are in order.

Integration of (1.1) over control volum e I $[t^n; t^{n+1}]$, form s a local stencil which balances between the new averages, fv $(t^{n+1})g$, the old ones, fv $_{+k}(t^n)g$, and the uxes across the interfaces along x $_{1=2}$ $[t^n; t^{n+1}]$. In this case, the solution along these discontinuous interfaces is resolved in term s of R iem ann solvers. Since one employs here an exact evolution, the resulting G odunov-type schemes are upwind scheme. The original G odunov scheme based on piecew ise constant projection is the forenunner of all upwind schemes. As an alternative approach, one can realize the solution u (x; t^{n+1}), in terms of its exact staggered averages, fv $_{+1=2}(t^{n+1})g$. Integration of (1.1) over the control volume I $_{+1=2}$ $[t^n; t^{n+1}]$ subject to piecew ise quadratic data given at $t = t^n$, u (x; t^n) = P_h v^h (x; t^n), yields

$$v_{+1=2}(t^{n+1}) = \frac{1}{2} v(t^{n}) + v_{+1}(t^{n}) + \frac{1}{8} v^{0}(t^{n}) v_{+1}^{0}(t^{n}) + \frac{t}{x} F_{+1}^{n+1=2} F^{n+1=2}; (3.2)$$

where $F^{n+1=2}$ stands for the averaged ux, $F^{n+1=2} = \frac{R_t^{n+1}}{t^n} f(u(x;))d = t$. Thanks to the staggering of the grids, one encounters smooth interfaces x $[t^n;t^{n+1}]$, and the intricate (approximate) R iem ann solvers are replaced by sim – pler quadrature rules. For second-order accuracy, for example, we augment (3.2) with the mid-point quadrature

$$\mathbf{F}^{n+1=2} = \mathbf{f} (\mathbf{v} (\mathbf{t}^{n+1=2})); \quad \mathbf{v} (\mathbf{t}^{n+1=2}) = \mathbf{v} (\mathbf{t}^{n}) \quad \frac{\mathbf{t}}{2 \mathbf{x}} \mathbf{f} (\mathbf{v} (\mathbf{t}^{n}))^{0}:$$
(3.3)

Here, the prime on the right is understood in the usual sense of numerical differentiation of a gridfunction { in this case the ux ff (v (tⁿ))g . The resulting second-order central scheme (3.3), (3.2) was introduced in [13]. It amounts to a sim – ple predictor-corrector, non-oscillatory high-resolution G odunov-type scheme. For system s, one in plements numerical di erentiation for each component separately. D iscontinuous edges are detected wherever cell-averages form new extreme values, so that v⁰(tⁿ) and f (v (tⁿ))⁰ vanish, and (3.3), (3.2) is reduced to the forerunner of all central schemes | the celebrated rst-order Lax-Friedrichs scheme, [10]. This rst-order stencil is localized to the neighborhood of discontinuities, and by assum p-

tion, there are nitely m any them. In between those discontinuities, di erentiation in the direction of sm oothness restores second-order accuracy. This retains the overall high-resolution of the scheme. Consult Figure 1 for example.

Similarly, higher-order quadrature rules can be used in connection with higher-order projections, [3], [11]. A third-order simulation is presented in Figure 2. Finite-volum e and nite-element extensions in several space dimensions are realized over general, possibly unstructured control volumes, $[t^n; t^{n+1}]$, which are adapted to handle general geometries. Central schemes for 2D Cartesian grids were introduced in [6], and extended to unstructured grids in [1]. A similar frame work based on triangulated grids for high-resolution central approximations of H am ilton-Jacobi equations was described in [4] and the references therein.

C entral schem es en joy the advantage of sim plicity { they are free of (approxim ate) R iem ann solvers, they do not require dim ensional splitting, and they apply E.Tadmor

to arbitrary ux functions² without specic references to eigen-decom positions, Jacobians etc. In this context, central schemes o er a \black-box solvers" for an impressive variety of convection-dom inated problems. At the same time, the central framework maintain high-resolution by pre-and post-processing in the direction of sm oothness. References to diverse applications such as simulations of sem iconductors models, relaxation problems, geometrical optics and multiphase com putations, incompressible ows, polydisperse suspensions, granular avalanches MHD equations and more can be found at [16].

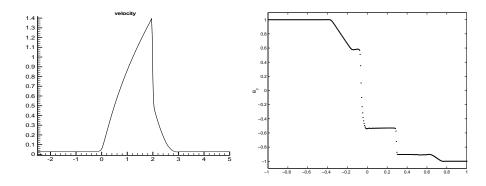


Figure 1: Second-order central scheme e simulation of semiconductor device governed by 1D Euler-Poisson equations. Electron velocity in 10^7 cm/s with N = 400 cells.

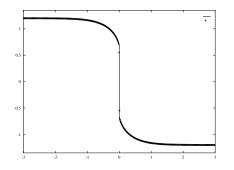
Figure 2: Third-order central scheme e simulation of 1D M HD Riemann problem. with N = 400 cells. The ymagnetic eld at t = 02.

The numerical viscosity present in central schemes is of order O $\frac{(-x)^{2r}}{t}$. It is suitable for the convective regime where t x, but it is excessive when a small time step is enforced, e.g., due to the presence of di usion terms. To overcome this di culty, a new family of central schemes was introduced in [7] and was further rened in [8]. Here, the previous staggered control volumes, $I_{+1=2} = [t^n; t^{n+1}]$, is replaced by the smaller | and hence less dissipative, $J_{+1=2} = [t^n; t^{n+1}]$, where $J_{+1=2} = x_{+1=2} + t$ [a ; a⁺] encloses the maximal cone of propagation, a $a_{+1=2} = \frac{max}{min} k_k (f_u)$. The fact that the staggered grids are O (t) away from each other, yields central stencils with numerical viscosity of order O (x^{2r-1}). Being independent of tenables us to pass to the limit t # 0. The resulting sem indiscrete high-resolution central scheme reads v. (t) = (f_{+1=2}(t) f_{-1=2}(t)) = x, with a numerical ux, f_{+1=2}, expressed in terms of the reconstructed pointvalues, v v_{+1=2} = P_h v^h (x_{+1=2}; t),

$$f_{+1=2}(t) = \frac{a^+ f(v) a f(v^+)}{a^+ a} + a^+ a \frac{v^+ v}{a^+ a}:$$
 (3.4)

 $^{^2\}mathrm{A}\,\mathrm{n}$ instructive example is provided by gasdynam ics equations with tabulated equations of state.

Instructive examples are provided in Figures 3, 4.



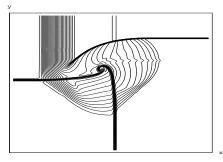


Figure 3: Convection-diusion eq. $u_t + (u^2)_x = 2 = (u_x = 1 + u_x^2)_x \sin - u$ ulated by (3.4), (3.1), with 400 cells.

Figure 4: Third-order central scheme for 2D Riem ann problem . Density contour lines with 400 400 cells.

4. A daptive spectral viscosity m ethods

G odunov-type m ethods are based on zeroth-order m om ents of (1.1). In each tim e step, one evolves one piece of information per spatial cell | the cell average. Higher accuracy is restored by num erical di erentiation in the direction of sm oothness. An alternative approach is to compute higher-order m om ents, w here the cell averages, v, and say, couple of num erical derivatives, v⁰; v⁰ are evolved in tim e. P rototype examples include discontinuous G alerkin and stream line-di usion m ethods, where several local m om ents per computational cell are evolved in tim e, consult [4] and the references therein. As the num ber of projected m om ents increase, so does the size of the computational stencil. At the lim it, one arrives at spectral m ethods based on global projections,

$$v_{N}(x;t) = P_{N} v(x;t) := b_{k}(t) k(x); \quad b_{k}(x) := hv(x;t); k(x);$$

Here, $_{k}(x)$ are global basis functions, $_{k} = e^{ikx}; T_{k}(x); ::: and <math>\mathbf{b}_{k}$ are the moments induced by the appropriately weighted, possibly discrete inner-product h; i. Such global projections enjoy superior resolution | the error kv() \mathbb{R} v() k decays as fast as the global sm oothness of v() perm its. W ith piecew ise sm ooth solutions, how ever, we encounter rst-order spurious G ibbs' oscillations throughout the computational dom ain. A s before, we should be able to pre- and post-process piecew ise sm ooth projections, recovering their high accuracy in the direction of sm oothness. To this end, local limiters are replaced by global concentration kernels of the form, [5], K_N v_N (x) = $\frac{!(x)}{N} \frac{P}{kjN} \frac{kj}{N} \mathbf{b}_{k} (k(x))_{x}$, where () is an arbitrary unit m ass C¹ [0;1] function at our disposal. Detection of edges is facilitated by separation between the O (1) scale in the neighborhoods of edges and O (h^r) scales in regions of sm oothness, K_N v_N (x) = $\frac{[v(x)]^{P}}{N} \sqrt{[v(x)]^{P}} + O(N d(x))^{r}$. Here, E.Tadmor

[v(x)] denotes the amplitude of the jump discontinuity at x ({ with vanishing am - plitudes signaling sm oothness), and d(x) is the distance to the singular support of v(). Two prototype examples in the 2 -periodic setup are in order. W ith

() 1 one recovers a rst-order concentration kernel due to Fejer. In [5] we introduced the concentration kernel, $e^{\exp}()$: expf = (1)g, with exponentially fast decay into regions of sm oothness. Performing the minm od limitation, (3.1), mm fK $_{\rm N}^{1}$ v_N (x);K $_{\rm N}^{\exp}$ v_N (x)g, yields an adaptive, essentially non-oscillatory edge detector with enhanced separation of scales near jump discontinuities. Once m acro-scale features of non-sm oothness. This could be carried out either in the information in the direction of sm oothness. This could be carried out either in the physical space using adaptive m olli ers, $_{p}$, or by nonlinear adaptive liters, p. In the 2 periodic case, for example, we set $P_{\rm N} v(x) \coloneqq h_{-p}(x)$; $\mathbb{R} v()$ is where is expressed in terms of the D irichlet kernel, D $_{\rm p}(y) \coloneqq \frac{\sin(p+1-2)y}{2\sin(p+2)}$,

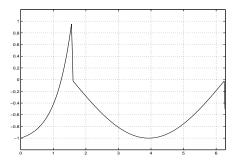
$$_{p}(y) = \frac{1}{2} \quad \frac{y}{2} \quad D_{p}(\frac{y}{2}; \qquad (y) \coloneqq e^{y^{2} = (y^{2} \ 1)} \mathbb{1}_{[1;1]}(y): \qquad (4.1)$$

M olli ers encountered in applications maintain their nite accuracy by localization, letting # 0. Here, how ever, we seek superior accuracy by the process of cancellation with increasing p ". To guarantee that the reconstruction is supported in the direction of sm oothness, we maximize in terms of the distance function, (x) = d(x), so that we avoid crossing discontinuous barriers. Superior accuracy is achieved by the adaptive choice p: d(x)N, which yields, [20],

$$p_{\frac{d(x)}{d(x)}}$$
 $P_N v(x) v(x) j Const:(d(x)N)^r e^{\frac{d(x)N}{d(x)}}$

The remarkable exponential recovery is due to the G evrey regularity of $2 G_2$ and F igure 5 demonstrates such adaptive recovery with exponential convergence rate recorded in F igure 6. An analogous ltering procedure can be carried out in the dual Fourier space, and as before, it hinges on a lter with an adaptive degree p

$$P_{N} v(x) := \begin{array}{c} X \\ p \\ k j \\ N \end{array} p \frac{k j}{N} b_{k} e^{ikx}; \quad p() = e^{p_{e(2)}(1)}; p \quad (d(x)N)^{r=r+1}:$$



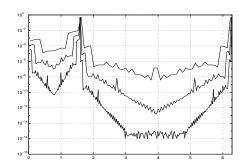


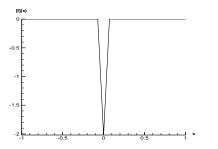
Figure 5: A daptive reconstruction of the piecew ises mooth data from its using N = 128-modes using (4.1).

Figure 6: Log error for an adaptive spectral mollier based on N = 32; 64; and 128 modes.

Equipped with this toolkit to process spectral projections of piecew ise sm ooth data, we turn to consider their time evolution. G odunov-type m ethods are based evolution of cell averages. C ell averaging is dissipative, but projections onto higher-order m om ents are not. The following example, taken from [18] shows what go w rong with global projections. We consider the Fourier m ethod for 2 -periodic inviscid Burgers' equation, $(t_v v_n (x;t)) + (t_v S_n (v_n^2 (;t))) = 2 = 0$. O rthogonality in plies that $kv_n (;t)_{k_2}^2$ is conserved in time, and in particular, that the Fourier m ethod adm its a weak limit, $v_n (;t) * v(t)$. At the same time, v(t) is not a strong limit, for otherw ise it will contradict the strict entropy dissipation associated with shock discontinuities. Lack of strong convergence indicates the persistence of spurious dispersive oscillations, which is due to lack of entropy dissipation. W ith this in m ind, we turn to discuss the Spectral V iscosity (SV) m ethod, as a fram ew ork to stabilize the evolution of global projections without sacri cing their spectral accuracy. To this end one augments the usual G alerkin procedure with high frequency viscosity regularization

$$\frac{\theta}{\theta t} v_{N} (x;t) + P_{N} r_{x} f(v(;t)) = N \frac{x}{k j N} \frac{k j}{N} b_{k} (t)_{k} (x); \quad (4.2)$$

where () is a low-pass lter satisfying () $j \ j^{2^s} \ \overline{_N}$. Observe that the SV is only activated on the highest portion of the spectrum, with wavenumbers $j_k j > N^{(2s-1)=2s}$. Thus, the SV method can be viewed as a comprom ise between the stable viscosity approximations corresponding to s=0 but restricted to rst order, and the spectrally accurate yet unstable spectral method corresponding to s=1.



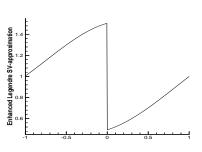


Figure 7: Enhanced detection of edges with v(x) given by v(x) = sgn x $cos(x + x sgn x=2)\frac{1}{1}$; 1(x).

Figure 8: Legendre SV solution of inviscid Burgers' equation. Reconstruction in the direction sm oothness.

The additional SV on the right of (4.2) is smallenough to retain the form all spectral accuracy of the underlying spectral approximation. At the same time, SV is large enough to enforce a su cient amount of entropy dissipation and hence, to prevent the unstable spurious G ibbs' oscillations. The original approach was introduced in [18] in conjunction with second-degree dissipation, s = 1. Extensions to several

E.Tadmor

space variables, non-periodic expansions, further developm ents of hyper SV m ethods with 0 < s < 1, and various applications can be found in [17]. We conclude with an implem entation of adaptive SV m ethod for simple inviscid Burgers' in Figure 8.

R eferences

- [1] P.Amminjon & M.-C.Viallon, Convergence of a nite volume extension of the Nessyahu-Tadm or scheme on unstructured grids for a two-dimensional linear hyperbolic equations, SIAM J.Numer. Anal. 36 (1999) 738{771.
- [2] S.B ianchini & A.B ressan, Vanishing viscosity solutions to nonlinear hyperbolic system s, P reprint S.I.S.S.A., Trieste 2001.
- [3] F.Bianco, G.Puppo & G.Russo, High order central schemes for hyperbolic systems of conservation laws, SIAM J.Sci.Comput.21 (1999) 294{322.
- [4] B.Cockburn, C.Johnson, C.-W. Shu & E.Tadmor, Advanced Numerical Approximation of Nonlinear Hyperbolic Equations, (A.Quarteroni, ed.), Lecture Notes in M athematics 1697, Springer 1998.
- [5] A.Gelb & E.Tadmor, Detection of edges in spectral data II. Nonlinear enhancement, SIAM J.Numer. Anal., 38 (2000), 1389{1408.
- [6] G.-S. Jiang & E. Tadm or, Non-oscillatory central schemes form ultidimensional hyperbolic conservation laws SIAM J. Sci. Comput., 19 (1998) 1892 (1917.
- [7] A.Kurganov & E.Tadmor, New high-resolution central schemes for nonlinear conservation laws and convection-di usion equations, J.Comp. Phys., 160 (2000), 214 (282.
- [8] A. Kurganov, S. Noelle & G. Petrova, Sem idiscrete central-upwind scheme for hyperbolic conservation laws and H am ilton-Jacobiequations, SIAM J. Sci. Comput. 23 (2001), 707 (740.
- [9] P.D.Lax, Hyperbolic Systems of Conservation Laws and the mathematical Theory of Shock W aves, SIAM, 1973.
- [10] R. LeVeque, Numerical Methods for Conservation Laws, Lecture Notes in Mathematics, Birkhauser, 1992.
- [11] D.Levy, G.Puppo & G.Russo, CentralW ENO schemes for hyperbolic systems of conservation laws M ath. M odel. Numer. Anal. 33 (1999) 547{571.
- [12] A.Majda, Compressible Fluid Flow and Systems of Conservation Laws in Several Space Variables, Springer, 1984.
- [13] H. Nessyahu & E. Tadm or, Non-oscillatory central di erencing for hyperbolic conservation laws, J. Comp. Phys., 87 (1990), 408(463.
- [14] R.Richtmyer & K.W. Morton, Dierence Methods for Initial-Value Problems, Interscience, John Wiley, 1967.
- [15] F. Sabac, The optim alconvergence rate of monotone nite di erence methods for hyperbolic conservation laws, SIAM J.Numer. Anal., 34 (1997), 2306{2318.
- [16] E . Tadm or, http://www m ath.ucla.edu/~tadm or/centralstation/
- [17] E. Tadm or, http://wwwmathuclaedu/~tadmor/spectral_viscosity/
- [18] E. Tadm or, Convergence of spectral methods for nonlinear conservation laws, SIAM J. Numer. Anal., 26 (1989), 30{44.
- [19] E. Tadm or & T. Tang, Pointwise error estimates for scalar conservation laws

with piecewise smooth solutions, SIAM J.Numer.Anal., 36 (1999), 1739{1758.

- [20] E.Tadm or & J.Tanner, A daptive m olli ers { high resolution recovery of piecewise smooth data from its spectral information, Found. Comput. M ath., 2 (2002) 155{189.
- [21] E. Tadm or & T. Tassa, On the piecewise regularity of entropy solutions to scalar conservation laws, Comm. PDEs, 18 (1993), 1631 {1652.