# LOOP-ERASED WALKS AND TOTAL POSITIVITY

#### SERGEY FOM IN

A bstract. We consider m atrices whose elements enumerate weights of walks in planar directed weighted graphs (not necessarily acyclic). These m atrices are totally nonnegative; more precisely, all their m inors are form alpower series in edge weights with nonnegative coe cients. A combinatorial explanation of this phenom enon involves loop-erased walks. Applications include total positivity of hitting m atrices of B rownian m otion in planar dom ains.

### 1. Introduction

Then [Pooh] dropped two in at once, and leant over the bridge to see which of them would come out rst; and one of them did; but as they were both the same size, he didn't know if it was the one which he wanted to w in, or the other one. A.A.M ilne [16, Chapter V I]

Consider a stationary M arkov process whose state space is a connected planar domain , or a discrete subset thereof. In the continuous version, assume that all trajectories of this process are continuous; in the discrete version, the possible transitions from one state to another are described by a planar directed graph.

Let B be an absorbing subset of the boundary of (i.e., once the process reaches a state in B, it stays there), and suppose that the points  $a_1; a_2 \ge B$  and  $b_1; b_2 \ge B$ are such that any possible trajectory that goes from  $a_1$  to  $b_2$  must intersect any trajectory going from  $a_2$  to  $b_1$ . See Figure 1.




Figure 1. Som e possible locations of a<sub>1</sub>; a<sub>2</sub>; b<sub>1</sub>; b<sub>2</sub>

Let us now consider two independent realizations of our M arkov process, starting at points  $a_1$  and  $a_2$ , respectively. Suppose that we know that the other endpoints of these trajectories are  $b_1$  and  $b_2$ , although we do not know which of the two ended up where; neither do we know how much time it took for each one to reach its destination. We then ask the usualB ayesian question: which of the two possibilities (i.e.,  $a_1$ ;  $b_1$ ,  $a_2$ ;  $b_2$  or  $a_1$ ;  $b_2$ ,  $a_2$ ;  $b_1$ ) is more likely, and by how much?

Date: April 12, 2000.

<sup>1991</sup> M athem atics Subject C lassi cation. P rim ary 15A 48, Secondary 05C 50, 31C 20, 60J65. K ey words and phrases. Totalpositivity, loop-erased walk, hitting probability, resistor network. Supported in part by NSF grant # D M S-9700927.

In particular, is it necessarily true that the second one?

This paper answers the last question and various related ones in the a rmative. To make it more precise, let  $x_{ij}$  denote the hitting probability (or the corresponding density) that the trajectory originating at ai will hit the target B at location  $b_i$ . Then our claim amounts to the inequality  $x_{11}x_{22}$  $x_{12}x_{21}$ . In  $x_{11}$   $x_{12}$ other words, the determ inant of the submatrix of the hitting matrix  $x_{21}$   $x_{22}$ X of our M arkov process is nonnegative. In fact, the determ inant of any square subm atrix of X can be shown to be nonnegative, so the hitting m atrix is totally nonnegative. To explain this phenom enon, we provide a combinatorial interpretation of such determ inants in the spirit of the celebrated K arlin-M cG regor non intersecting path approach; note that this approach cannot be applied directly to the case under consideration, since the trajectories are allowed to self-intersect. The crucial ingredient of our combinatorial construction is Law ler's concept of bop-erased walk.

To give a avoid of the main result of this paper, here is its simplest version, stated lossly: we prove that the 2 2 determinant  $x_{11}x_{22} = x_{12}x_{21}$  is equal to the probability (or density) that the trajectories that started out at  $a_1$  and  $a_2$  will end up at  $b_1$  and  $b_2$ , respectively, and furthermore the rist trajectory will never intersect the loop-erased part of the second one.

We give conditions under which the minors of hitting matrices are positive (as opposed to nonnegative), so the matrices them selves are totally positive. This latter property immediately implies a number of others, for example, simplicity and positivity of the spectrum, and the variation-diminishing property.

The paper is organized as follows. Sections 2{5 are devoted to preliminaries of various kinds. Section 2 introduces walk matrices and hitting matrices of directed networks. Section 3 reviews classical results by Karlin-M of regorand Lindstrom on total positivity of walk matrices of acyclic directed networks or associated M arkov chains. Section 4 gives an account of some of the results obtained in [5, 11] on resistor networks and their D irichlet-to-N eum ann maps; although these results are not used in the rest of the paper, they provided the primary motivation for this investigation (cf. A cknow ledgm ents below). Section 5 introduces loop-erased walks.

The main results are presented in Sections  $6\{7.W e give combinatorial form ulas for the minors of walk matrices and hitting matrices of directed networks (see Theorem s 6.1, 6.4, 7.1, and 7.2) and M arkov processes (see Theorem s 7.4 and 7.5), and apply them to various examples of discrete and continuous M arkov processes, such as one-dimensional B emoulli process and two-dimensional B row nian motion.$ 

#### Acknow ledgments

This paper was inspired by a remark, made by D avid Ingerman, that his total positivity result for D inichlet-to-N eum ann maps (see Theorem 4.3 below) extends to arbitrary planar directed graphs (not necessarily acyclic) with positive edge weights. D avid furthermore noted that this statement can be reformulated in terms of matrices whose entries enumerate walks in such graphs with respect to their weight. Intrigued by these observations, the author attempted to nd a combinatorial explanation; as a result, this paper appeared. The author is indebted to D avid Ingerman for generously sharing his insights, and for commenting on the early versions of the paper. The author also thanks D avid M. Jackson and Andrei Zelevinsky for helpful editorial suggestions. M ost of the material in this section is basic graph theory (see, e.g., [19, Sec. 4.7]), although som e of the term inology is not standard.

A directed network = (V;E;w) is a directed graph (bops and multiple edges are allowed) with vertex set V and edge set E, together with a family of form al variables fw (e) $g_{e2E}$ , the weights of the edges.

The notation a  $\stackrel{e}{\cdot}$  b will mean  $\$  edge e goes from vertex a to vertex b." More generally,

(2.1) 
$$a = a_0 \tilde{I}^1 a_1 \tilde{I}^2 a_2 \tilde{I}^3 \tilde{I}^m a_m = b$$

will denote that the edges  $e_1; :::; e_m$  form a walk of length m from a to b that successively passes through  $a_1; a_2; :::. W \in w$  ill sometimes shorten (2.1) to a ! b, where denotes the walk. The weight of is by de nition given by w () = w ( $e_i$ ). The degenerate walk a ! a of length 0 has weight 1.

No niteness conditions are imposed on ; we only ask that the num ber of walks of any xed length between any two vertices a; b2 V is at most countable, so that the following form alpower series is well de ned:

where the second sum mation goes over all walks of length m from a to b, as given in (2.1). In other words, W (a;b) is simply the generating function for the weights of all walks from a to b. The matrix  $W = (W (a;b))_{a;b2V}$  will be called the walk matrix of the network . (The term \G reen function" would perhaps t better, but it is already overused.)

One easily sees that  $W = (I \ Q)^{1}$ , where

$$Q = (Q (a;b))_{a;b2V}; Q (a;b) = \bigvee_{a;b}^{X} w (e);$$

is the \weighted ad jacency m atrix" of the network, and I is the identity m ap/m atrix. The identity W = QW + I shows that for any b2  $V_p$  the function  $W_b$  : a ?W (a;b) is \Q -harm onic" on V n fbg, i.e., satis es  $W_b$  (a) =  ${}_cQ$  (a;c) $W_b$  (c), for a  $\notin$  b.

 $E \times am p \ge 2.1$ . See Figure 2.

Figure 2. Directed network and its walk matrix

In m ost applications, the weight variables w (e) are specialized to num erical (usually nonnegative real) values. One should then be careful while introducing the walk matrix W, since the power series (2.2) may easily diverge. The following example is typical in this regard.

Example 2.2. Consider a M arkov chain with a countable set of states V. W henever the transition probability p(a;b) from state a to state b is nonzero, let a !<sup>e</sup> b be an edge of E, and let its weight be w (e) = t p(a;b), where t is a form al variable. Then W =  $\int_{m=0}^{1} t^m P^m = (I tP)^{-1}$ , where P =  $(p(a;b))_{a;b2V}$  is the transition m atrix of the M arkov chain. Note that we cannot simply put t = 1 and w (e) = p(a;b) for a !<sup>e</sup> b, since this may lead to divergence of the power series for W (a;b). If, how ever, this power series does converge, then

Example 2.3 (Bernoulli random walk). Let V = Z, with edges connecting n and n + 1 (in both directions) for all  $n \ge Z$ . Let the weights be given by

:

(2.4) 
$$w(e) = \begin{pmatrix} p & \text{ifn } !^e & n+1; \\ q & \text{ifn} + 1 !^e & n; \end{pmatrix}$$

where p + q = 1 and p > q > 0. It is classically known (see, e.g., [18, Section 1, (11)]) that

H itting m atrices. In what follows, we will also need a variation of the notion of a walk m atrix, which arises in situations where comes equipped with a distinguished subset of vertices  $\ell$  V, called boundary of . A coordingly, int = V  $\ell$  is the interior of .

For a 2 V and b 2 @, let X (a;b) be the weight generating function for the walks from a to b of nonzero length whose internal vertices all lie in the interior of . Form ally,

$$X (a;b) = X X (e_1) W (e_1) W$$

where the second sum is over all walks (2.1) such that  $a_i \ge 0$  for 0 < i < m. The hitting matrix X is then dened by  $X = (X (a;b))_{a^2V;b^20}$ . Also, the term hitting matrix" will sometimes be used for submatrices of X, with the notation  $X_{A;B} = (X (a;b))_{a^2A;b^2B}$  for A = V, B = 0.

Exam ple 2.4. See Figure 3.

$$a_{1} \stackrel{t}{=} \stackrel{q_{4}}{=} \frac{q_{5}}{A} q_{2}$$

$$a_{2} \stackrel{h}{=} \frac{A}{q_{5}} q_{2}$$

$$a_{2} \stackrel{t}{=} \frac{t}{q_{6}} q_{1} q_{7}$$

$$a_{3} \stackrel{A}{=} q_{2}$$

$$B = fb_{1};b_{2}g$$

$$X_{A;B} = \frac{1}{1 q_{1}q_{2}q_{3}} q_{1}q_{2}q_{5}q_{6} q_{1}q_{6}q_{7}$$

$$(e = fb_{1};b_{2}g$$

Figure 3. Hitting matrix of a directed network

Example 2.5. Let us continue with Example 2.2. Unlike in the case of walk matrices, it is now permissible to set t= 1. Then X (a;b) is nothing but the hitting probability; more precisely, it is the probability that the Markov process with initial state a visits the boundary after leaving a, and furtherm ore the rst boundary state it hits is b.

The matrix X<sub>@ ;@</sub> can be expressed in term softhew eighted adjacency matrix Q using the notion of Schur com plement. Recall that for a matrix M of block structure  $M = \begin{array}{c} C & D \\ E & F \end{array}$ , the Schur com plement M =F is dened by M =F = C D F <sup>1</sup>E. The following statement is a straightforward corollary of the denitions.

Proposition 2.6. We have

(2.6)  $I X_{@;@} = (I Q) = (I Q_{int;int});$ 

where  $Q_{\text{int};\text{int}} = (Q(a;b))_{a;b2 \text{ int}}$ . (By a common abuse of notation, in formula (2.6), letter I denotes identity matrices of three di erent sizes.)

# 3. A cyclic graphs and total positivity

This section reviews some classical results concerning directed networks whose underlying graph is acyclic. A lthough these results will not be used in subsequent proofs, they will serve as inspiration in the study of the general (non-acyclic) case.

For an acyclic network , let the boundary @ be the set of sinks in :

$$0 = fa 2 V : 0 a ! bg:$$

Under these assumptions, the hitting matrix X is a submatrix of the walk matrix of , and the entries X (a;b) of X enumerate the paths from each vertex a to each sink b with respect to their weight.

For an arbitrary pair of totally ordered subsets  $A = fa_1; :::;a_kg \quad V$  and  $B = fb_1; :::;b_kg \quad @ of equal cardinality k, consider the corresponding k k m inor of the hitting m atrix:$ 

(3.1) 
$$det(X_{A};B) = det X (a_{i};b_{j})_{i=1};...;k_{j=1};...;k$$

The following fundamental observation goes back to Karlin and M cG regor [13] (in the case of M arkov chains) and Lindstrom [15].

Theorem 3.1. In an acyclic network, the m inors of the hitting m atrix are given by (3.2)  $det(X_{A;B}) = sgn()$  w(1) w(; <sup>2.S<sub>k</sub></sup> non-intersecting path fam ilies  $a_1 \stackrel{!}{!} b_{(1)}$ ; :::,  $a_k \stackrel{!}{!} b_{(k)}$ 

where the rst sum is over all permutations in the symmetric group  $S_k$  (interpreted as bijections A ! B), and the second sum runs over all families of vertexdisjoint paths which connect the vertices in A to the sinks in B, assigned to them by . (Recall that the weight w () of a path is by de nition equal to the product of the weights of its edges.)

Theorem 3.1, which is proved by a path-switching argument, has many applications in the theory of stochastic processes, enumerative combinatorics, and beyond (see, e.g., [1] and references therein). Most of these applications are based on the following corollary, treating the case of planar acyclic networks. C orollary 3.2. Let be a planar simply-connected domain whose boundary @ is a simple closed Jordan curve. Let be an acyclic network, embedded into in such a way that the edges of do not intersect. Suppose that  $A = fa_1; :::;a_k g$  and  $B = fb_1; :::;b_k g$  @ lie on the boundary @, and furtherm ore these vertices appear in the order  $a_1; :::;a_k;b_k; :::;b_l$  if traced counter-clockwise. Then

$$(3.3) \quad \det(X_{A};_{B}) = w(1) \quad w(1)$$

$$non-intersecting path fam illes$$

$$a_{1} \stackrel{!}{:} b_{1}, \dots, a_{k} \stackrel{!}{:} b_{k}$$

In particular, if the weights of all edges are nonnegative, then det (X  $_{A,B}$ ) 0, and furtherm one det (X  $_{A,B,B}$ ) 0 for any subsets  $A^0$  A and  $B^0$  B.

Thus any such matrix  $X_{A,B}$  is totally nonnegative (cf., e.g., [9, 10]).

4. Resistor networks and D irichlet-to-Neumann maps (after [5, 11])

This section reviews some well known and some fairly recent results from discrete potential theory | or, equivalently, the theory of resistor networks, | following D.V. Ingerm an's thesis [11] and the paper [5] by E.Curtis, D.V. Ingerm an, and J.Morrow.

A resistor network is essentially an undirected graph (V;E) (i.e., a graph in which each edge a  $\stackrel{p}{\cdot}$  b is paired with an edge b  $\stackrel{p}{\cdot}$  a) together with a conductivity function satisfying (e) = (e). The conductivities (e) can be viewed as either positive reals, or as independent variables taking positive real values.

Allour networks will be presum ed connected.

For a <code>\potential"</code> function u: V ! R, the corresponding <code>\current"</code> function  $I_u$  (m ore precisely, the function that gives currents out of each vertex, for a given collection of potentials) is given by

$$I_u(a) = \begin{pmatrix} A \\ e \end{pmatrix} (e) (u(a) u(b)):$$

The K inchho matrix  $K = (K (a;b))_{a;b2V}$  of a resistor network represents the linear map u 7 I<sub>u</sub> from potentials on V to the corresponding currents. Thus

 $K (a;b) = \begin{cases} 8 & X \\ a : b \\$ 

Suppose that the set of vertices V is partitioned into two disjoint subsets ( ) and int , as above. The potential functions u :V ! R satisfying K inchho 's Law

$$I_u(a) = K(a;b)u(b) = 0;$$
 for a 2 int;

are called -harm onic. In other words, the value of u at an interior node a should equal the weighted average of its values at the neighbors of a.

The values of a -harm onic function u at the interior nodes of are uniquely determined by the values of u at the boundary nodes. This allows us to de ne the D irichlet-to-N eumann map of the resistor network as the map that sends a

function f: 0 ! R to the current out of the boundary nodes of the unique – harm onic continuation of f. The D irichlet-to-N eum ann m ap is represented by the response m atrix = ((a;b))<sub>a;b20</sub> of the network. A straightforward calculation yields the following form ula.

Proposition 4.1. [5, Theorem 3.2] The response matrix is the Schur complement in the Kirchho matrix K:

where K int ; int is the submatrix (K (a;b))\_{a;b2 int} .

For further discussion of D irichlet-to-N eumann maps, see [5] and references therein.

The comparison of Propositions 4.1 and 2.6 shows that the relationship between the K inchhom atrix and the response matrix is very similar to the relationship between the weighted adjacency matrix and the hitting matrix X<sub>0</sub>; 0. This analogy is not accidental: we will see very soon that the response matrix of a resistor network is closely related to the hitting matrix of the M arkov chain associated to the network in the standard way [2, 7]. Recall that this M arkov chain has the vertices in V as its states, and the numbers

$$p(a;b) = \frac{p_{a!b}}{p_{a!c}} \frac{(e)}{(e)}$$

as transition probabilities. The following statement is a straightforward consequence of the de nitions.

P roposition 4.2. [11, (6.6)] The hitting matrix X  $_{(l)}$ ; of the M arkov chain associated to a resistor network is related to network's response matrix by

(4.1) 
$$X_{0} = I K_{0}^{\perp};$$

where  $K_0 = (K_0(a;b))_{a;b20}$  is the diagonal part of a principal submatrix of the K inchho matrix:  $K_0(a;b) = K_0(a;b)$  ab.

Form ula (4.1) shows that the hitting matrix of a resistor network is, up to renormalization, its response matrix, that is, the matrix of the D irichlet-to-N eumann map.

Next, let us bok at the m inors of the response (or hitting) m atrix of a resistor network. Since the underlying directed graph of the network is almost never acyclic (indeed, any two adjacent vertices a and b give rise to a cycle a !<sup>e</sup> b !<sup>e</sup> a), the nonintersecting-path form ulas from Section 3 do not apply. Instead, we will refer to a remarkable determ inantal form ula discovered by D. Ingerm an (see [5, Lem m a 4.1]), reproduced below without proof.

Let  $A = fa_1$ ;:::; $a_k$ g and  $B = fb_1$ ;:::; $b_k$ g be two disjoint ordered subsets of  $\emptyset$  of the same cardinality k. Let

$$A_{jB} = ((a_{i};b_{j}))_{i=1;...;k}$$
  
 $j=1;...;k$ 

denote the corresponding submatrix of the response matrix .

Theorem 4.3. (D. Ingerman) The minor det ( $_{A,B}$ ) of is given by

$$\det(A_{A;B}) = (1)^{k} \operatorname{sgn}(A) \times (A_{A;B}) = (1)^{k} \operatorname{sgn}(A) \times (A_{A;B}) \times (A_{A;B}) = (1)^{k} \operatorname{sgn}(A) \times (A_{A;B}) \times (A_$$

where, for a permutation  $2 S_k$ , we denote

(4.3)

(12)

$$C (A;B) = = (_1;:::;_k) : paths a_1 \stackrel{!}{!} b_{(1)}, :::, a_k \stackrel{!}{!} b_{(k)} are ; vertex-disjoint and stay in the interior of ;$$

and K denotes the submatrix of K whose rows and columns are labelled by the interior vertices that do not lie on any of the paths in  $\ .$ 

For a connected resistor network with positive conductivities, the submatrix  $K_{int;int}$  is always invertible (cf. Proposition 4.1), so the denominator in (4.2) does not vanish.

It follows from Proposition 4.2 that the corresponding m inors of the hitting m atrix of the network are given by

$$\det(X_{A,B}) = \frac{Q (1)^{k}}{a_{2A} K (a;a)} \det(A,B)$$

$$= \frac{X}{sgn} \sum_{\substack{2 \leq k \\ 2 \leq k \\ 3 \leq k \\$$

under the assumptions of Theorem 4.3.

Just as in Section 3 | and for exactly the same reasons, | form ulas (4.2) and (4.4) simplify considerably in the case of a planar resistor network, yielding the following results.

C orollary 4.4. A sum e that a connected resistor network with positive conductivities is embedded into a simply-connected planar domain in such a way that its edges do not intersect and the boundary vertices in () are boated on the topological boundary of . Let  $A = fa_1; :::;a_kg$  and  $B = fb_1; :::;b_kg$  be two disjoint subsets of boundary vertices of the same cardinality k; we presume that the vertices in A are ordered clockwise, while those in B are ordered counter-clockwise. Then

where we use the notation of Theorem 4.3, and id 2  $\mathrm{S}_k$  is the identity permutation. Consequently,

(4.6) 
$$\det(X_{A;B}) = \frac{2C_{id}(A;B)}{\det(K_{int;int})} \times K(a;a)$$

It is not hard to show [5, Lemma 3.1] that for any connected (not necessarily planar) resistor network and any subset of vertices  $V^0 = V$ , the determ inant of the corresponding principal submatrix  $K_{V^0} = (K(a;b))_{a;b2V^0}$  of the K inchho matrix

8

K is positive. Thus all determ inants appearing in the right-hand sides of (42) { (4.6) are positive, and we obtain the following corollary.

C orollary 4.5. Under the assumptions of C orollary 4.4,  $(1)^k \det(A_{A,B}) = 0$  and  $\det(X_{A,B}) = 0$ .

The inequality  $(1)^k \det(A,B) = 0$  in Corollary 4.5 was rst obtained by E.Curtis, E.M ooers, and J.M orrow [6] (for \well-connected circular planar networks") and by Y.Colin de Verdiere [4] (general case). A short proof based on Theorem 4.3 was given in [5].

Applying the inequalities in C orollary 4.5 to arbitrary subsets  $A^0$  A and  $B^0$ B of the same cardinality, we arrive at the following result.

C orollary 4.6. Under the assumptions of C orollary 4.4, the submatrices  $_{\rm A\,;B}$  and X  $_{\rm A\,;B}$  of the hitting matrix X and the negated response matrix are totally nonnegative. Furthermore, these submatrices are totally positive (i.e., all their m inors are positive) provided the set C<sub>id</sub> (A;B) is not empty, i.e., there exists at least one family of vertex-disjoint paths connecting A and B through the interior of .

The original motivation for this paper was to provide a combinatorial explanation for this total positivity phenom enon, in the spirit of Corollary 3.2. Such an explanation is given in Section 7, where total nonnegativity of hitting matrices of directed planar networks is established by purely combinatorial means.

### 5. Loop-erased walks

The concept of loop-erased walk (on an undirected graph) has been extensively used in the study of random walks, following the work of G. Law ler (see [14, Section 7] and references therein). Here is the de nition, adapted, in the most straightforward way, to the case of oriented graphs.

De nition 5.1. Let be a walk given by

(5.1)  $a_0 \stackrel{f_1}{:} a_1 \stackrel{f_2}{:} a_2 \stackrel{f_3}{:} \stackrel{f_m}{:} a_m :$ 

The bop-erased part of , denoted LE ( ), is de ned recursively as follows. If does not have self-intersections (i.e., all vertices  $a_i$  are distinct), then LE ( ) = . O therw ise, set LE ( ) = LE ( <sup>0</sup>), where <sup>0</sup> is obtained from by removing the rst bop it m akes; more precisely, nd  $a_i = a_j$  with the smallest value of j, and remove the segment  $a_i \stackrel{e_{j+1}}{!} a_{j+1}!$ 

The loop erasure operator LE m aps arbitrary walks to self-avoiding walks, i.e., walks without self-intersections. In the case of a directed network = (V; E; w), this operator projects the weight function on the set of walks, de ned in Section 2 by w () = w (e\_i), onto the corresponding function, denoted by w, on self-avoiding walks {

$$w (\{ ) = w ( ) :$$
  
LE()={

A lthough it will not be needed in the sequel, the author cannot resist a tem ptation to mention here a remarkable theorem of Law ler's (rst stated in complete generality by R. Pem antle [17]). This theorem asserts, speaking loosely, that in the special case of a simple random walk on an undirected graph, the probability

#### SERGEY FOM IN

m easure induced by loop erasure on self-avoiding walks from a vertex a to a vertex b coincides with the m easure obtained by choosing, uniform ly at random, a spanning tree of the underlying graph, and then selecting the unique path in the tree that connects a and b. See [17] for further details.

# 6. M inors of walk matrices

In this section, we prove the master theorem on minors of walk matrices (Theorem 6.1), state its simplified version applicable to walk matrices of planar directed networks (Theorem 6.4), and give a number of applications.

The notation and term inclogy introduced in Section 2 is kept throughout. Thus = (V; E; w) is a directed network with the walk matrix  $W = (W (a; b))_{a; b2V}$ .

Similarly to Sections 3 and 4, let us choose a pair of totally ordered subsets  $A = fa_1; \dots; a_kg \quad V$  and  $B = fb_1; \dots; b_kg \quad V$ , not necessarily disjoint, of the same cardinality k. Let us denote by  $W_{A,B} = (W_{A_1;b_1})_{i=1,\dots,k}$  the corresponding

 $k \quad k \ \text{subm} \ \text{atrix} \ \text{of the walk m} \ \text{atrix} \ \mathbb{W}$  .

From the de nition of the determ inant, we have

(6.1) 
$$\det(W_{A;B}) = \frac{A}{\operatorname{sgn}()} \quad w(1) \quad w(X;$$
  
$$\frac{2S_{k}}{a_{1} + b_{(1)}, \dots, a_{k} + b_{(k)}}$$

Theorem 6.1. The minors of the walk matrix W are given by the form ula  
(6.2) 
$$\det(W_{A;B}) = \frac{x}{\operatorname{sgn}()} \quad w(1) \quad w(1)$$
  
 $2^{S_k} \quad i < j = j \setminus \operatorname{LE}(j) = j$ 

obtained by restricting the second summation in (6.1) to the families of walks  $_1$ ;:::;  $_k$  satisfying the following condition: for any 1 i < j k, the walk  $_j$  has no common vertices with the bop-erased part of  $_i$ .

Before embarking on the proof of this theorem , let us pause for a couple of  $\operatorname{com} m$  ents.

First, note that the left-hand side of (6.2) is invariant, up to a sign, under changes of total orderings of the sets A and B. It follows that the right-hand side possesses the same kind of invariance, which is not at all obvious, since the condition im posed there on families of walks involves these orderings in a nontrivial way.

A nother sym m etry of the left-hand side of (6.2) that does not m anifest itself on the right-hand side is the invariance with respect to \time reversal." In other words, we can redirect all the edges backwards, while keeping their weights. The walk m atrix is then transposed, so its m inors remain the same, with the roles of A and B interchanged. This transform ation of the network will replace ordinary loop erasure by \backwards loop erasure" (tracing a walk backwards, and erasing loops as they appear), and it is not im mediately clear that this modi cation will leave expression on the right-hand side of (6.2) invariant (but it will).

P roof. We will prove (6.2) by constructing a sign-reversing involution on the set of sum m ands appearing on the right-hand side of (6.1), for which the condition  $i < j = j \setminus LE(i) = j$  is violated. The argument will be rst presented for the special case k = 2, and then extended to a general k.

The following general construction will be useful in the proof. Let a ! b be an arbitrary walk, and let v be a vertex lying on its loop-erased part LE(). The edge sequence of LE() is canonically a subsequence of the edge sequence of ; in the latter sequence, let us identify the unique entry of the form  $v^0$  !<sup>e</sup> v which is contained in the loop-erased subsequence. (The case v = a is an exception, to be kept in mind.) The walk is now partitioned at the end of the entry e into two walks a <sup>0</sup>!<sup>v</sup> v <sup>00</sup>!<sup>v</sup> b such that.

(a) the last entry in the edge sequence of (v) contributes to LE ((v));

(b)  $^{(0)}(v)$  does not visit any vertices which lie on LE ( $^{(0)}(v)$ ), except for v.

The conditions (a) { (b) uniquely determ in the partition  $(^{0}(v);^{00}(v))$  of the walk ; in the special case v = a, we set  $^{0}(v)$  to be the trivial path v ! v, and let  $^{00}(v) = .$ 

Let us get back to the proof. A ssum e k = 2, and let the walks  $a_1$  !  $b_{(1)}$  and  $a_2$  !  $b_{(2)}$  be such that  $_2$  and LE ( $_1$ ) pass through at least one common vertex. A mong all such vertices, choose the one (call it v) which is closest to  $a_1$  along the self-avoiding walk LE ( $_1$ ). We then partition  $_1$  into  $a_1 \stackrel{\circ}{\overset{\circ}{\overset{\circ}{1}}} v \stackrel{\circ}{\overset{\circ}{\overset{\circ}{1}}} b_{(1)}$ , following the rules above (see (a) { (b) ). Let us denote L = LE ( $\overset{\circ}{\overset{\circ}{1}} v$ ). W ith this notation, condition (b) can be restated as follows:

(b1)  $\frac{00}{1}$  (v) does not visit any vertices which lie on L, except for v.

Let us now split 2 at the point of its rst visit to v. M one form ally, we de ne the partition  $a_2$   $\stackrel{0}{\stackrel{?}{!}}$  v  $\stackrel{0}{\stackrel{?}{!}}$  b  $_{(2)}$  of 2 by requiring that  $\stackrel{0}{_2}$  does visit v before arriving at its endpoint. By the choice of v,

(b2)  $\frac{00}{2}$  does not visit any vertices which lie on L, except for v;

(c)  $\frac{0}{2}$  does not visit any vertices which lie on L, except for ending at v.

Everything is now ready for the path-switching argument. Let us create new walks

$$\sim_1$$
 :  $a_1 \stackrel{0}{\stackrel{1}{\stackrel{!}{!}} v} v \stackrel{0}{\stackrel{?}{!} b} (2)$ 

and

$$\sim_2 : a_2 \stackrel{0}{\stackrel{?}{!}} v \stackrel{\infty}{\stackrel{!}{!}} b_{(1)}:$$

The map  $\begin{pmatrix} 1 \\ 2 \end{pmatrix}$ ?  $\begin{pmatrix} -1 \\ 2 \end{pmatrix}$  is the desired sign-reversing involution. The basic reason for this is the similarity of conditions (b1) and (b2), which allows to interchange the portions  $\begin{pmatrix} 0 \\ 1 \end{pmatrix}$  (v) and  $\begin{pmatrix} 0 \\ 2 \end{pmatrix}$ . It furtherm one ensures that the new walk  $\sim_1$  splits into  $\sim_1^0$  (v) =  $\begin{pmatrix} 0 \\ 1 \end{pmatrix}$  (v) and  $\sim_1^{00}$  (v) =  $\begin{pmatrix} 0 \\ 2 \end{pmatrix}$ . In particular, the bop-erased part of the initial segment of 1 remains invariant: LE ( $\sim_1^0$  (v)) = L. Now (b1) and (c) show that  $\sim_2$  splits at v, as needed. As a result, applying the same procedure to ( $\sim_1$ ; $\sim_2$ ) recovers (1; 2), and we are done.

The case of an arbitrary k is proved by the same argument combined with a careful choice of the pair of paths to which it is applied. Take a term on the right-hand side of (6.1) which corresponds to a k-tuple of walks  $(_1;:::;_k)$ . A sume that this term does not appear in (6.2). Thus the set of triples (i; j; v), 1 i < j k, v 2 V, such that the walks  $_j$  and LE ( $_i$ ) pass through v is not empty. Am ong all such triples, let us choose lexicographically m inimal, in the following order of priority:

take the sm allest possible value of i;

for this i, let v to be as close as possible to a along LE (  $_{\rm i}),$  among all intersections with  $_{\rm j},$  for all j > i;

for these i and v, nd the smallest j > i such that  $_j$  hits v.

We then proceed exactly as before, working with the pair of walks ( $_{i}$ ;  $_{j}$ ). Thus we partition the walk  $_{i}$  into  $a_{i} \stackrel{0}{\overset{0}{i}} (v) v \stackrel{0}{\overset{0}{\overset{0}{i}}} v b_{(i)}$ , as prescribed by (a) { (b) above. Then locate

the rst visit of i to v, starting at  $a_i$ 

and split  $_{j}$  accordingly into  $a_{j}$   $\stackrel{\circ}{!}$  v  $\stackrel{\circ}{!}$   $b_{(j)}$ . Exchanging the portions  $_{i}^{00}(v)$  and  $_{j}^{00}$  of the walks  $_{i}$  and  $_{j}$  provides the desired sign-reversing involution. A straightforward veri cation is om itted.

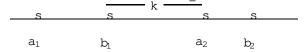
Example 6.2. Consider the directed network in Example 2.1. Let A = fb;cg and B = fa;bg. Then

(6.3) 
$$\det(\mathbb{W}_{A,B}) = (1 \quad q_1 q_2 q_3)^2 \quad \frac{q_2 q_3}{q_3} \quad \frac{1}{q_3} = q_3 (1 \quad q_1 q_2 q_3)^{-1}$$

On the other hand, the only way a pair of walks  $_1$ ;  $_2$  connecting A and B can satisfy the conditions of Theorem 6.1 is the following: take any closed walk b  $\stackrel{!}{}$  b (so the loop-erased part of  $_1$  will be the trivial walk b  $\stackrel{!}{}$  b of length 0), and set  $_2$  to be the walk c  $\stackrel{!}{}$  a of length 1. The corresponding permutation will be a transposition, so sgn() = 1. The weight of  $_2$  will be equal  $q_3$ , and the generating function for the weight of  $_1$  will be (1  $q_1q_2q_3$ )  $^1$ . So the right-hand side of (6.2) will be equal to  $q_3$  (1  $q_1q_2q_3$ )  $^1$ , in compliance with (6.3).

Example 6.3 (Bernoulli random walk). Let us now look at Example 2.3. The results we are going to obtain are not new, but the proofs illustrate quite well how Theorem 6.1 works in one-dimensional applications.

First, let  $A = fa_1; a_2g$  and  $B = fb_1; b_2g$  be such that  $a_1 < b_1 < a_2 < b_2$  and  $a_2 = b_1 = k$ , as shown below:



By formula (2.5), the left-hand side of (6.2) is

$$det(W_{A;B}) = (p q)^{1} (p q)^{1} = (p q)^{2} (1 q^{k} p^{k}):$$

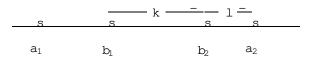
Let us now look at the right-hand side. The only possible is the identity permutation. (It might seem that a mistake is being made here, since the scenario  $a_1$ ;  $b_2$ ,  $a_2$ ;  $b_1$  may occur without direct collision: the two \particles" can easily cross each other's ways without ever being at the same point at the same time. However, we only need to make sure that the trajectories intersect in space, but not necessarily in time! This distinguishes the loop-erased switching from the conventional K arlin-M cG regor argum ent.)

Any walk  $a_1 \quad \stackrel{!}{!} \quad b_1$  has the same loop-erased part, namely the shortest path from  $a_1$  to  $b_1$ . To avoid intersecting that path, a walk  $a_2 \quad \stackrel{!}{!} \quad b_2$  must never hit  $b_1$ . The sum of weights of all such walks can be interpreted as

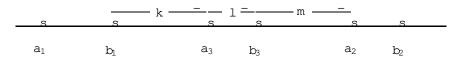
 $E(a_2;b_2;b_1) =$  expected number of visits that a random walk originating at  $a_2$  makes to  $b_2$  before hitting  $b_1$  for the rst time

(if a trajectory never hits  $b_1$ , then all visits to  $b_2$  count toward E ( $a_2;b_2;b_1$ )). Thus det ( $W_{A;B}$ ) = (p q)<sup>2</sup> (1 q<sup>k</sup>p<sup>k</sup>) = W ( $a_1;b_1$ )E ( $a_2;b_2;b_1$ ) = (p q)<sup>1</sup>E ( $a_2;b_2;b_1$ ); and we conclude that E ( $a_2;b_2;b_1$ ) = (p q)<sup>1</sup> (1 q<sup>k</sup>p<sup>k</sup>) (assuming  $b_1 < a_2 < b_2$  and  $a_2 = b_1 = k$ ).

Continuing with this example, let us now swap  $a_2$  and  $b_2$ , as shown below :



A nalogous computations give E  $(a_2;b_2;b_1) = (p q)^{-1}q^{l}p^{-1}(1 q^{k}p^{-k})$  for  $b_1 < b_2 < a_2$  and  $b_2 b_1 = k, a_2 b_2 = l$ . Finally, let us add another pair of points, and change the labelling once again:



Then

By Theorem 61,

(6.4)  $\det(W_{A;B}) = W_{(a_1;b_1)E_{(a_2;b_2;b_1)E_{(a_3;b_3;b_1;a_2)}};$ 

where E  $(a_2; b_2; b_1)$  has the sam e m eaning as before, and

 $E (a_3; b_3; b_1; a_2) =$ expected number of visits that a random walk which
originates at  $a_3$  makes to  $b_3$  before hitting either  $b_1$  or  $a_2$ :

Substituting W (a<sub>1</sub>;b<sub>1</sub>) = (p q) <sup>1</sup> and E (a<sub>2</sub>;b<sub>2</sub>;b<sub>1</sub>) = (p q) <sup>1</sup> (1  $(\frac{q}{p})^{k+l+m}$ ) into (6.4), we conclude that

$$E(a_{3};b_{3};b_{1};a_{2}) = \frac{(1 (\frac{q}{p})^{k})(1 (\frac{q}{p})^{m})}{(p q)(1 (\frac{q}{p})^{k+1+m})};$$

M ost interesting applications of T heorem 6.1 arise when the network is embedded into a planar domain , and the points  $a_1$ ;:::; $a_k$  and  $b_1$ ;:::; $b_k$  are chosen on the topological boundary of in such a way that the only allowable permutation

is the identity permutation; cf.F igures 1 and 4.

The following corollary of Theorem 6.1 is useful in such situations,

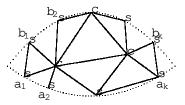


Figure 4. Planar network

Theorem 6.4. Assume that the vertices  $a_1; :::; a_k$  and  $b_1; :::; b_k$  are chosen so that any walk from  $a_i$  to  $b_j$  intersects any walk from  $a_{i^0}$ ,  $i^0 > i$ , to  $b_{j^0}$ ,  $j^0 < j$ . Then the corresponding m inor of the walk matrix is given by

 $(6.5) \qquad \det(W_{A;B}) = w(1) \quad w(1)$ 

where the sum runs over all families of walks  $a_1 \stackrel{!}{!} b_1, \ldots, a_k \stackrel{!}{!} b_k$  such that for any 1 i< k, the walk  $_{i+1}$  has no common vertices with the bop-erased part of  $_i$ . In particular, if all edge weights are nonnegative, then the matrix  $W_{A,B}$  is totally nonnegative.

P roof. Consider the right-hand side of (62). First we note that the loop-erased walks LE ( $_i$ ) are pairwise vertex-disjoint, and therefore must be the identity permutation, under the assumptions of Theorem 6.4.

It remains to show that the restrictions on the  $_{i}$  may be relaxed as indicated. A ssume that the walks  $a_{1}$  !  $b_{1}$ , :::,  $a_{k}$  !  $b_{k}$  satisfy the condition in Theorem 6.4. Suppose that the corresponding condition in Theorem 6.1 is violated, that is, some walk  $_{j}$  intersects LE ( $_{i}$ ), for some i = j = 2. We may assume that among all such violations, this one has the smallest value of j = i, which in particular means that  $_{j-1}$  does not intersect LE ( $_{i}$ ). We can then combine segments of  $_{j}$  and LE ( $_{i}$ ) to create a walk  $a_{i} = \frac{1}{2} b_{j}$ . By assumptions of Theorem 6.4,  $_{ij}$  must intersect the walk  $a_{j-1} = \frac{1}{2} (\frac{1}{2} b_{j-1}) b_{j-1}$ . On the other hand, neither LE ( $_{i}$ ) nor  $_{j}$  intersects LE ( $_{j-1}$ ), a contradiction.

Theorem 6.4 can be applied to the study of two-dimensional random walk. Let us brie y discuss two possible venues.

E xam ple 6.5 (R andom walk on a planar strip). Consider a M arkov chain on the state space V = Z f0;1;:::;N g (see Figure 5a) satisfying the following conditions:

(a) all allow able transitions are of the form (x;y) ! (x 1;y 1);

(b) the transition probabilities are translation-invariant along the x axis.

Let  $(0)_{0} = f(i;0) : i 2 Zg and <math>(0)_{1} = f(j;N) : j 2 Zg denote the lower and the upper boundaries of the strip. Choose two points <math>a = (i;0) 2 (0)_{0}$  and  $b = (i+k;N) 2 (0)_{1}$ . Let us denote by T(k) = W (a;b) the expected number of times the process passes through b provided it started at a. (To simplify matters, let us assume that E(k) < +1.) Then the in nite Toepliz matrix  $T = (T(j))_{i;j2Z}$  is the same as the submatrix  $(W(a;b))_{a2(0)}$  of the walk matrix W. Now Theorem 6.4 shows that T must be totally nonnegative. Furthermore, it provides combinatorial (or probabilistic) interpretations for the minors of T. For example, for any positive integers land m, the 2 2 determinant T(k)T(k+m)

m)T (k l) is equal to the expected number of times a trajectory originating at (0; l) hits the point (k + m; N) before hitting (k; N) for the rst time.

The same conclusions will of course hold if the transition probabilities/weights are not translation-invariant, except that the matrix in question will generally not be Toepliz. It is natural to ask whether such matrices T can be obtained using som e modi cation of the construction presented in Section 3. At present, we do not have a good answer to this question.

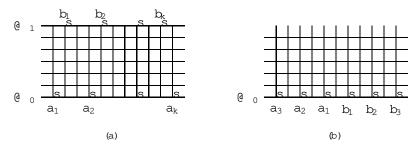


Figure 5. Two-dim ensional random walks

Example 6.6 (Random walk on a half-plane). Let us consider random walk on the half-plane Z f0;1;::;N g (see Figure 5b). As before, we assume conditions (6.6), and denote 0 = f(i;0):i2 Zg.

Choose two points  $a = (i;0) 2 @ _0$  and  $b = (i + k;0) 2 @ _1$ , and let H (k) = W (a;b). Then the in nite H ankelm atrix  $T = (T (i + j))_{i;j2 Z}$  will be totally nonnegative, for reasons similar to Example 6.5. Furthermore, it will be totally positive provided all transition probabilities between neighbouring states are positive. D e-tails are left to the reader.

### 7. M inors of hitting matrices

The main goal of this section is to produce analogues of Theorem s 6.1 and 6.4 for hitting matrices. As before in Section 2, we assume that the vertex set V is arbitrarily partitioned into two disjoint subsets: the boundary @ and the interior int . Choose a pair of totally ordered subsets  $A = fa_1; :::;a_kg$  V and  $B = fb_1; :::;b_kg$  @, and denote by  $X_{A;B} = (X_{A;B})_{i=1;...;k}$  the corresponding j=1;...;k the corresponding hitting submatrix.

Recall that LE ( ) denotes the loop-erased part of a walk  $\cdot$ .

Theorem 7.1. The minors of the hitting matrix are given by  

$$X \qquad X \qquad X \qquad (7.1) \qquad \det(X_{A;B}) = \qquad \operatorname{sgn}() \qquad \qquad w(1) \qquad w(1) \qquad w(1);$$

$$2^{S_{k}} \qquad a_{1} \stackrel{!}{:} b_{(1)}, \dots, a_{k} \stackrel{!}{:} b_{(k)}$$

where the rst sum is over all permutations  $2 S_k$ , and the second sum runs over all fam ilies of walks \_\_1;:::; \_k satisfying the following conditions:

 $_{\rm i}$  has nonzero length, begins at  $a_{\rm i},$  ends at b  $_{\rm (i)},$  and in the meantime does not pass through any boundary vertices;

for any 1~i < j~k , the walks  $_j$  and LE (  $_i)$  have no common vertices in the interior of ~.

#### SERGEY FOM IN

Note that Theorem 7.1 reduces to Theorem 3.1 if the network is acyclic.

Comparing to formula (4.4) (which has a narrower domain of applicability), Theorem 7.1 has the advantage of \polynomiality:" the right-hand side of (7.1), unlike that of (4.4), is manifestly a form allower series in the edge weights. This feature will be essential while extending the result to the continuous case.

P roof. This theorem can be proved by a direct argument similar to the one used in the proof of Theorem 6.1. To save an e ort, we will instead use a simple observation that will reduce Theorem 7.1 to Theorem 6.1.

Let us de ne a new network <sup>0</sup> by splitting every boundary vertex b 2 @ into a source b<sup>0</sup> and a sink b<sup>00</sup>, converting all outgoing edges b! c into b<sup>0</sup>! c, redirecting all incoming edges a! b into a! b<sup>00</sup>, and keeping the edge weights intact. Let @ <sup>0</sup> and @ <sup>00</sup> be the sets of sources and sinks, respectively. Then the hitting matrix X of the original network becomes a submatrix of the walk matrix W <sup>0</sup> of the transformed network <sup>0</sup>; more precisely, X (a;b) = W <sup>0</sup>(a<sup>0</sup>;b<sup>00</sup>) for a;b 2 @, while X (a;b) = W <sup>0</sup>(a;b<sup>00</sup>) for a 2 V n @ and b 2 @. To complete the proof, it remains to carefully reform ulate the statement of Theorem 6.1 for <sup>0</sup> (with each a<sub>i</sub> 2 @ replaced by a<sub>i</sub><sup>0</sup> and each b<sub>i</sub> replaced by b<sub>i</sub><sup>0</sup>) in terms of .

The following analogue of Theorem 6.4 is a corollary of Theorem 7.1.

Theorem 7.2. Assume that the vertices  $a_1; \ldots; a_k \ge V$  and  $b_1; \ldots; b_k \ge 0$  have the property that any walk from  $a_i$  to  $b_j$  through the interior of intersects any such walk from  $a_{i^0}$ ,  $i^0 > i$ , to  $b_{j^0}$ ,  $j^0 < j$ , at a point in the interior. Then

(7.2) 
$$det(X_{A,B}) = w(1) w(1)$$

where the sum runs over all families of walks  $_1$ ;:::;  $_k$  satisfying the following conditions:

 $_{\rm i}$  has nonzero length, begins at  $a_{\rm i}$ , ends at  $b_{\rm i}$ , and in the meantime does not pass through any boundary vertices;

for any 1  $\ i < k$  , the walk  $_{i+1}$  has no common vertices with the loop-erased part of  $_i$  in the interior of .

In particular, if the edge weights are nonnegative, then the matrix X  $_{\rm A\,;B}\,$  is totally nonnegative.

The proof of Theorem 7.2 is similar to that of Theorem 6.4, and is om itted.

Exam ple 7.3. In Exam ple 2.4, let us verify Theorem 7.2. We have:

$$\det(X_{A;B}) = (1 \quad q_1 q_2 q_3)^{2} \quad \begin{array}{ccc} q_4 q_5 & q_1 q_3 q_4 q_7 \\ q_1 q_2 q_5 q_6 & q_1 q_6 q_7 \end{array} = (1 \quad q_1 q_2 q_3)^{-1} q_1 q_4 q_5 q_6 q_7 :$$

On the other hand, the right-hand side of (7.2) is the product of X  $(a_1;b_1) = (1 q_1q_2q_3)^{-1}q_4q_5$  and the weight of the only walk  $a_2$   $\stackrel{?}{!}$   $b_2$  that does not intersect the only self-avoiding walk  $a_1$   $\stackrel{?}{!}$   $b_1$ . This weight being equal to  $q_1q_6q_7$ , Theorem 7.2 checks.

H itting matrices of M arkov chains. If the weights of a directed network are transition probabilities (cf.Exam ple 2.5), Theorem 7.2 has the following probabilistic interpretation.

A s before, consider a M arkov chain on the state space V with \boundary" @ V. The entries of the hitting m atrix X are the hitting probabilities: X (a;b) is the probability that b is the rst boundary state hit by the process that originates at a.

16

(Here and below in Theorem 7.4, a hit" must occur after the clock is started. In other words, if the process originates at a boundary state, it is not presumed to hit the boundary right away.)

Theorem 7.4. Suppose that totally ordered subsets  $A = fa_1; :::;a_kg \quad V$  and  $B = fb_1; :::;b_kg \quad (e)$  are such that any possible trajectory connecting  $a_i$  to  $b_j$  through int intersects any trajectory connecting  $a_{i^0}$ ,  $i^0 > i$ , to  $b_{j^0}$ ,  $j^0 < j$ , at a point in int. Then the minor det (X  $_{A,B}$ ) of the hitting matrix X is equal to the probability that k independent trajectories  $_1;:::;_k$  originating at  $a_1;:::;a_k$ , respectively, will hit the boundary (e) for the rst time at the points  $b_1;:::;b_k$ , respectively, and furtherm ore, the trajectory  $_{i+1}$  will have no common vertices with the bop-erased part of  $_i$  in the interior of , for i = 1;:::;k 1.

In particular, det (X  $_{\rm A\,;B}$  )  $\,$  0, and m or eover the m atrix X  $_{\rm A\,;B}\,$  is totally nonnegative.

To illustrate, the hitting matrices for two-dimensional random walks discussed in Examples 6.5 and 6.6 are totally nonnegative.

As an application of Theorem 7.4, we obtain another proof of total nonnegativity of response matrices of resistor networks (see C orollary 4.6).

G eneralized hitting matrices. For a 2 V and B ( $\theta$ , let X (a;B) denote the corresponding hitting probability; that is, X (a;B) is the probability that the process originating at a will rst hit the boundary at some point b 2 B. U sing m ultilinearity of the determ inant, we obtain the follow ing m odi cation of Theorem 7.4. (O ther theorem s above can also be given sim ilar analogues.)

Theorem 7.5. A sum e that distinct states  $a_1; :::; a_k \ 2 \ V$  and disjoint subsets  $B_1; :::; B_k$  @ are such that any possible trajectory connecting  $a_i$  to  $B_j$  intersects any trajectory connecting  $a_{i^0}$ ,  $i^0 > i$ , to  $B_{j^0}$ ,  $j^0 < j$ , at a point in int. Then the determ inant det (X ( $a_i; B_j$ )) is nonnegative, and moreover the matrix (X ( $a_i; B_j$ )) is totally nonnegative.

M oreover, det(X  $(a_i; B_j)$ ) is equal to the probability that k independent trajectories  $_1; \ldots; k$  originating at  $a_1; \ldots; a_k$ , respectively, will hit the boundary @ for the rst time at points which belong to  $B_1; \ldots; B_k$ , respectively, and furtherm ore, the trajectory  $_{i+1}$  will have no common vertices with the bop-erased part of  $_i$  in the interior of , for  $i = 1; \ldots; k = 1$ .

In order for the statem ent of Theorem 7.5 to make sense, the Markov process under consideration does not have to be discrete. For example, Theorem 7.5 generalizes straightforwardly to (non-isotropic) B rownian motions on planar domains, or arbitrary simply connected R iem ann manifolds with boundary. (See Figure 6.) The proofs can be obtained by passing to a limit in a discrete approximation. The same limiting procedure can be used to justify well-de nedness of the quantities involved; notice that in order to de ne a continuous analogue of the probability appearing in Theorem 7.5, we do not need the notion of bop-erased B rownian motion. Instead, we discretize the model, compute the probability, and then pass to a limit. O ne can further extend these results to densities of the corresponding hitting distributions. Technical details are om itted.

The rest of this section is devoted to a couple of characteristic applications involving  $B \mbox{ row } n \mbox{ in } n \mbox{ otion}$  .

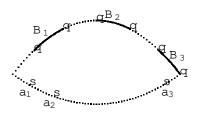


Figure 6. Theorem 7.5

B row nian m otion in the quadrant with re ecting side. Let

= f(x;y) : x 0;y 0g;

and consider the B row nian motion in which rejects in (bounces o) [the positive part of] the x axis (see Figure 7a). The y half-axis is absorbing, i.e., the process stops once it reaches a state (0;y), y 0. This is equivalent to taking a B row nian motion in the half-plane x 0 that stops upon hitting the y axis, and rejecting the portions of it that go into the lower quadrant f(x;y) : x = 0; y < 0 gover the x axis.

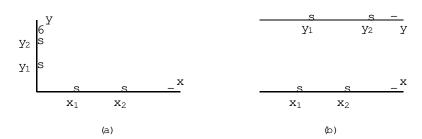


Figure 7. Brownian motion in domains with re ecting sides

Let the process start at time t = 0 at a point (x;0), x > 0 on the x axis. It is classically known (see, e.g., [8, Section 1.9] for two dimensions) that the B rownian motion in half-plane hits the y axis for the rest time at a point Y (x) that has the C auchy distribution with appropriate parameter. Taking absolute values, we conclude that our process in induces the hitting distribution on the half-line f(0;y): y Og which has the density

K 
$$(x;y) = \frac{2x}{(x^2 + y^2)}; y = 0;$$

It follows from the general results above that the kernel K  $(x_i;y)$  is totally positive, i.e., any determ inant of the form det (K  $(x_i;y_j)$ ) with  $0 < x_1 < x_2 <$  and  $0 < y_1 < y_2 <$  is positive. This result is not new. W hat seems to be new is the interpretation we give to such determ inants in terms of loop-erased walks. To illustrate, let us  $x \ 0 < x_1 < x_2$ , and consider two independent trajectories  $_1$  and  $_2$  which start at points  $(x_1;0)$  and  $(x_2;0)$  and end up hitting the y axis at points  $(0;Y (x_1))$  and  $(0;Y (x_2))$ , respectively. A ssume that these two points are the points  $(0;y_1)$  and  $(0;y_2)$  with  $0 < y_1 < y_2$ , but we do not know which trajectory hit which of the two points. Then the conditional probability of the scenario Y  $(x_1) = y_1$ , Y  $(x_2) = y_2$  is larger than that of Y  $(x_1) = y_2$ , Y  $(x_2) = y_1$ , and the di erence of these conditional probabilities, which is given by

$$\frac{K (x_1; y_1)K (x_2; y_2) K (x_1; y_2)K (x_2; y_1)}{K (x_1; y_1)K (x_2; y_2) + K (x_1; y_2)K (x_2; y_1)};$$

is equal to the conditional probability that  $_2$  did not hit the bop-erased part of  $_1$ . (W e repeat once again that the well-de nedness of the bop-erased B row nian m otion does not have to be justi ed in order for such probabilities to m ake perfect sense.) C om putations show that

$$\begin{array}{rcl} K & (x_1; y_1) & K & (x_1; y_2) \\ K & (x_2; y_1) & K & (x_2; y_2) \end{array} & = & \frac{4x_1 x_2 (x_2^2 & x_1^2) (y_2^2 & y_1^2)}{2 Q_2 Q_2 Q_2 Q_2 Q_2 Q_2 Q_2 Q_2}; \end{array}$$

and therefore the conditional probability in question is given by the surprisingly simple form ula

(7.3) P(1 \ LE(2) = ; jfY (x<sub>1</sub>);Y (x<sub>2</sub>)g= fy<sub>1</sub>;y<sub>2</sub>g) = 
$$\frac{(x_2^2 - x_1^2)(y_2^2 - y_1^2)}{(x_1^2 + y_2^2)(x_2^2 + y_1^2)}$$
:

If we do not condition on the locations of the hitting points (still keeping the initial locations  $x_1 < x_2$  xed), then the probability that the trajectory  $_2$  originating at  $x_2$  will not intersect the loop-erased part of the trajectory  $_1$  that starts at  $x_1$  (or similar quantity with  $_1$  and  $_2$  interchanged) is equal to

$$P (Y (x_1) < Y (x_2)) P (Y (x_1) Y (x_2)) = \begin{pmatrix} Z_1 & Z_1 \\ & K (x_1; y_1) & K (x_1; y_2) \\ & K (x_2; y_1) & K (x_2; y_2) \end{pmatrix} dy_2 dy_1:$$

C om puting the integral yields

$$P(_{1} \setminus LE(_{2}) = ;) = \frac{4}{2} Li_{2}(_{1}) + Li_{2}(1_{1}) + ln(_{1})ln(1+_{1}) + \frac{2}{12} ;$$

where  $=\frac{x_2}{x_1}$  and Li<sub>2</sub>(t)  $=\frac{x_1^k}{n^2}\frac{t^n}{n^2}$  is the dilogarithm function. In particular, if

 $= \frac{p_{\overline{5}+1}}{2}$  (so the initial locations  $x_1$  and  $x_2$  are in golden ratio), then we obtain, using [3], the form ula P ( $_1 \setminus \text{LE}(_2) = ;$ ) =  $\frac{1}{3} - \frac{6}{2} \ln(\frac{p_{\overline{5}+1}}{2})^2$ .

B row nian m otion in a strip with re ecting side. In this example, we let

= f(x;y) : x 2 R;0 y 1g

and consider the Brownian motion in which is rejecting in the x axis (see Figure 7b). The process begins at a point  $(x_0; 0)$  on the x axis and stops when it hits the line y = 1.

Standard computations (employing either conform al invariance of Brownian motion or the relection principle) yield the well-known form ula for the hitting density:

$$K(x_0; x_0 + x) = \frac{1}{e^{\frac{x}{2}} + e^{-\frac{x}{2}}} = \frac{1}{2\cosh(\frac{x}{2})}:$$

Thus K is a totally positive translation-invariant kernel; equivalently, the function K (x) =  $\frac{1}{2\cosh(\frac{x}{2})}$  is a Polya frequency function. This particular example of a PF function is of course well known; see, e.g., Karlin [12, x 7.1, example (b)]. The computation of probabilities related to loop-erased walks in this model is om itted.

#### SERGEY FOM IN

## References

- W. Bohm and S.G. Mohanty, On the Karlin-MoG regor theorem and applications, Ann. Appl. Probab. 7 (1997), 314 (325.
- [2] B.Bollobas, M odern graph theory, Springer-Verlag, New York, 1998.
- [3] J.M.Borwein, D.M.Bradley, D.J.Broadhurst, and P.Lisonek, Special values of multiple polylogarithm s, Trans. Amer. M ath. Soc., to appear.
- [4] Y. Colin de Verdiere, Reseaux E lectriques planaires, P republications de l'Institut Fourier 225 (1992), 1{20.
- [5] E. Curtis, D. V. Ingerm an, and J. M orrow. Circular planar graphs and resistor networks, Linear Algebra Appl. 283 (1998), 115{150.
- [6] E. Curtis, E. M ooers, and J. M orrow, F inding the conductors in circular networks from boundary m easurem ents, RAIRO M odel. M ath. Anal. Num er. 28 (1994), 781{814.
- [7] P.G.Doyle and J.L.Snell, R andom walks and electric networks, M ath. A ssoc. of Am erica, 1984.
- [8] R.Durrett, Brownian motion and martingales in analysis, W adsworth, 1984.
- [9] S.Fom in and A.Zelevinsky, Totalpositivity: tests and param etrizations, M ath. Intelligencer 22 (2000), no.1, 23{33.
- [10] F.R.Gantmacher and M.G.Krein, Oszillationsmatrizen, Oszillationskerne und Kleine Schwingungen Mechanischer Systeme, Akademie-Verlag, Berlin, 1960. (Russian edition: Moscow-Leningrad, 1950.)
- [11] D.V. Ingerm an, D iscrete and continuous inverse boundary problem s on a disk, PhD. thesis, University of W ashington, 1997.
- [12] S.Karlin, Total positivity, Stanford University Press, 1968.
- [13] S.Karlin and G.M cG regor, Coincidence probabilities, Paci cJ.M ath.9 (1959), 1141 {1164.
- [14] G. Law ler, Intersections of random walks, Birkhauser, 1991.
- [15] B.Lindstrom, On the vector representations of induced matroids, Bull.London M ath.Soc. 5 (1973), 85-90.
- [16] A.A.M ilne, The house at Pooh corner, E.P.Dutton & Co., 1928 .
- [17] R. Pem antle, Choosing a spanning tree for the integer lattice uniform ly, Ann. Probab. 19 (1991), 1559(1574.
- [18] F. Spitzer, Principles of random walk, Van Nostrand, 1964.
- [19] R.P.Stanley, Enum erative combinatorics, vol. 1, 2d ed., Cambridge Univ. Press, 1997.

D epartment of M athematics, University of M ichigan, Ann Arbor, M I 48109, U SA E-m ail address: fomin@math.lsa.umich.edu