# A bijection which implies M elzer's polynomial identities: the ${}^{(p_{i}p+1)}_{1;1}$ case

Om ar Foda and S.O ke W amaar<sup>y</sup> Department of M athematics, The University of M ebourne, Parkvilk, V ictoria 3052, Australia.

January, 1995

Preprint No. 03-95

#### Abstract

We obtain a bijection between certain lattice paths and partitions. This implies a proof of polynom ial identities conjectured by Melzer. In a limit, these identities reduce to Rogers{ Ram anujan-type identities for the  ${}^{(p,p+1)}_{1;1}$  (q) V irasoro characters, conjectured by the Stony Brook group.

# 1 Introduction

In [1], M elzer conjectured polynom ial identities that include the following:

Here  $m_0 m$ ,  $m_{p_1} 0$ ,  $m^T = (m_1; :::; m_{p_2})$ ,  $C_{p_2}$  is the Cartan matrix of the Lie algebra  $A_{p_2}$ :

$$(C_{p 2})_{j;k} = 2_{j;k} \quad j;k+1 \quad j;k=1; \dots; p 2;$$

$$(2)$$

$$\int_{m}^{n} is the q-binom is loos cient:$$

$$N = \begin{cases} (q)_{N} \\ (q)_{m} (q)_$$

e-m ail: foda@mundoe.maths.mu.oz.au

<sup>&</sup>lt;sup>y</sup>em ail: warnaar@mundoe.maths.mu.oz.au

with  $(q)_m = {}^{Q} {}^m_{k=1} (1 \quad q^k)$  for m > 0 and  $(q)_0 = 1$ . In the limit m ! 1, the above identities reduce to R ogers{R am anu jan {type identities for the  ${}^{(p,p+1)}_{1;1}$  (q) V irasoro characters, conjectured by the Stony B rook group in [3]. For an introduction to these identities, and further references, we refer the reader to [4].

In [5,6] proofs of the above identities obtained. In this letter, we present a bijective proofbased on the following observation: The LHS of (1) is the generating function of certain restricted lattice paths of nite lengths [6]. On the other hand, the RHS is the generating function of partitions with prescribed hook di erences [7]. In this work, we establish a bijection between these lattice paths and partitions.

The bijection that we obtain is so simple, it almost trivializes the identities (given that we know how to evaluate the generating functions of the combinatoric objects that appear on each side: the lattice paths, and the Ferrers graphs, and this is not a trivial task). We hope that this work will stimulate the search for further bijections that equally simply imply the rest of M elzer's and other polynom ial identities. Since bijections contain detailed information about the objects involved, we hope that this and similar proofs help gain better understanding of the full meaning of character identities.

In x2, we de ne the lattice paths generated by the RHS of (1), and the partitions generated by the LHS. In x3, we establish a bijection between these lattice paths and partitions, using certain m atrices as interpolating structures. x4 contains a short discussion.

# 2 Paths and partitions

# 2.1 A dm issible lattice paths

We de ne an admissible sequence of integers as an ordered sequence  $f_0; _1; _2; :::; _{2m} g, w$  ith  $j_{j-1} = 1$ , for all  $j_{j-2m} = 0$ , and each  $j_j = 2 f_0; 1; :::; p_j = 1g$ .

Given , we obtain an admissible lattice path P () as follows: plot  $(j; _j), j = 0; ...; 2m$  in  $R^2$ , and connect each pair of adjacent vertices  $(j; _j)$  and  $(j + 1; _{j+1})$  by a straight line-segment. An example of P with p 6 is shown in Fig. 1. For the rest of this work, the term path will always be used to imply an admissible lattice path in the above sense.

2.1.1 Vertices on a path

On a path, we distinguish four di erent types of vertices:

V1 If  $j_1 < j < j+1$ , then (j; j) is an up-vertex, V2 if  $j_1 > j > j+1$ , then (j; j) is a down-vertex, V3 if  $j_1 < j > j+1$ , then (j; j) is a maximum, V4 if  $j_1 > j < j+1$ , then (j; j) is a minimum.

By de nition, the end-points (0;0) and (2m;0) are both m inim a. Notice that a path consists of a number of sections, each connecting a maximum and an adjacent m inimum. Since each path begins and ends on the x-axis, there is always an even number of such sections, with an equal number of ascending and descending sections, as one scans the paths from one end to the other. The total number of these sections is twice the number of maxima. Furtherm ore, there is always an equal number of up- and down-vertices, and one more minimum than maximum. Example: in Fig. 1, we nd 14 sections, 6 up- and down-vertices, 7 maxima and 8 minima adding up to 27 = 2m + 1.

#### 2.1.2 The weight W (P) of a path

To a path P we assign the weight W (P) as half the sum of the x-coordinates of its up-and dow n-vertices. For the example of Fig. 1, we obtain the weight (1 + 2 + 4 + 6 + 7 + 8 + 10 + 11 + 14 + 15 + 17 + 21)=2 = 58. The generating function F of our paths is de ned as

$$F (q) = \int_{P}^{X} q^{W (P)} :$$
 (4)

Theorem [6]: For all p 2  $\mathbb{Z}_2$  and m 2  $\mathbb{Z}_0$  we have

For proof, we refer the reader to [6]. Note that the case p = 2 is trivial, as we have only a single path without any up-or down-vertices, and F = 1.

#### 2.2 Partitions with prescribed hook di erences

For completeness, we list a number of standard de nitions from the theory of partitions [2, 7].

A partition of n 2  $\mathbb{Z}_{>0}$  is a sequence of integers  $fr_1;r_2;:::;r_N g$ , with  $jr_j = n$  and  $r_1 r_2 ::: r_N > 0$  [2].  $r_1$  and N are the largest part and the number of parts of the partition, respectively. Example: a partition of 58 is 11;9;9;8;8;7;4;1;1. Here, the largest part is 11, and the number of parts is 8.

The Ferrers graph corresponding to a partition is obtained by drawing N rows of nodes, with the j-th row containing  $r_j$  nodes, counting rows from top to bottom. The Ferrers graph of the above partition of 58 is shown in Fig. 2a. The largest square of nodes one can draw in a Ferrers graph is called the Durfee square. The dimension D of the side of a Durfee square is the number of  $r_j$  j.

The length of the j-th row/column of a Ferrers graph is the number of nodes of the j-th column/row, counting columns from left to right. The length of the j-th row being  $r_j$ , the length of the j-th column will be denoted  $c_j$ .

The (j;k)-th node of a Ferrers graph is the node in the j-th row and k-th column. The nodes with coordinates (k + j;k) form the j-th diagonal. A quantity that will play an important role is this work is the hook di erence at node (j;k), de ned as  $r_j = c_k$ 

The Ferrers graph of the above partition of 58 is shown in Fig. 2a. In this same gure, we also show the Durfee square and indicate some of the diagonals.

#### 2.2.1 A dm issible partitions

The partitions relevant to (1) satisfy two conditions. In the language of Ferrers graphs, these are:

F1 The boundary conditions': the number of columns m, and the number of rows is m 1.

F 2 The hook di erences: on the zeroth diagonal they satisfy 1, on the (p 2)-th diagonal they satisfy 0.

For the rest of this work, we use partition to mean an admissible partition that satis es the above conditions. For the partition of Fig. 2a we have computed the hook di erences on the 0;3 and 4-th diagonal in Fig. 2b. We hence nd admissibility for p 6;m 11.

The generating function B of our partitions is de ned as

$$B (q) = \int_{n=0}^{X^{2}} G ((n)) q^{n};$$
(6)

with G (n) the number of partitions of n.

Theorem [7]: For all p 2  $\mathbb{Z}_2$  and m 2  $\mathbb{Z}_0$  we have

$$B (q) = \begin{cases} x^{\frac{1}{2}} & ( & ) \\ q^{p(p+1)j^{2}+j} & 2m & \\ q^{p(p+1)j^{2}+(2p+1)j+1} & 2m & ) \\ m & (p+1)j_{q} & m & 1 & (p+1)j_{q} \end{cases}$$
(7)

For proof, we refer the reader to [7].

As for the generating function F of the lattice paths, we note that for p = 2 things trivialize. C learly, from our de nition of admissible partitions, for p = 2 we obtain B = 1, as the restrictions on the 0-th diagonalare exclusive. (The generating function of the partition of 0 is 1, by de nition.) To observe that expression (7) indeed yields unity one has to invoke the nite analogue of Euler's identity [2].

# 3 A bijection between paths and partitions

### 3.1 Interpolating m atrices

Since a path is uniquely de ned in terms of the ordered sequence of up-and down-vertices that it contains, we can encode it in terms of a matrix whose elements are precisely such a sequence. Such a matrix will interpolate between a path and the corresponding partition.

#### 3.2 From paths to matrices

A path P can be encoded into a  $2\{by\{N \text{ matrix } M (P) = \begin{array}{c} u_1 & u_2 & \dots & u_N \\ d_1 & d_2 & \dots & d_N \end{array}$ , with N the number of maxim a of P, as follows:  $u_j$  is the number of up-vertices between the j-th minimum and the j-th maximum, and  $d_j$  is the number of down-vertices between the j-th maximum and the (j+1)-th minimum. Here we count minima and maxima from left to right, (0;0) being the  $2 \quad 3 \quad 0 \quad 1 \quad 0 \quad 0$ 

rst m in im um . Example: for the path of Fig. 1, we obtain  $M = \begin{bmatrix} 2 & 0 & 1 & 0 & 0 \\ 1 & 2 & 2 & 0 & 1 & 0 \end{bmatrix}$ 

#### 3.2.1 Restrictions on the interpolating matrices

The restrictions on the paths translate into restrictions on the interpolating m atrices as follows:

R1 Since a path begins and ends on the real axis, the elements of the corresponding matrix satisfy

$$\begin{array}{ccc}
X^{N} & X^{N} \\
 & u_{j} = & d_{j} \\
 & j=1 & j=1
\end{array}$$

R2 Since the paths have length 2m, the total number of bonds on a path is 2m. In any section between a maximum and a minimum, the number of bonds exceeds the number of vertices by one. Since the elements of the interpolating matrices are precisely the number of vertices on such sections, they satisfy

$$2N + \sum_{j=1}^{X^N} (u_j + d_j) = 2m$$

R 3 The condition that paths are con ned to the strip 0 y p 1 gives

We refer to any 2{by{N matrix of non-negative integer elements which satisfy conditions R1{ R3 above, as admissible. The point is that one can always use the elements of such a matrix to uniquely construct a path. However, the restrictions on the elements of an admissible matrix translate to the restrictions satis ed by a path. For the rest of this work, the term matrix will be used to imply an admissible interpolating matrix.

# 3.2.2 From matrices to paths

Since, as explained above, an admissible interpolating matrix simply encodes the ordered sequences of up-and down-vertices, it can be used to uniquely construct an admissible path, and the map from paths to matrices, as above, is a bijection.

#### 3.2.3 The weight of a path

...

Given the matrix M (P) corresponding to path P, the weight, W (P), of the latter{which was introduced in x2.1 { can be computed as

$$W (P) = \frac{1}{2} \begin{pmatrix} 0 \\ k = 1 \end{pmatrix}^{X^{l_1}} k + \begin{pmatrix} X^{l_1} \\ (1 + u_1 + k) + \end{pmatrix}^{X^{l_2}} (2 + u_1 + d_1 + k) + 1 \\ + \begin{pmatrix} X^{l_2} \\ (3 + u_1 + d_1 + u_2 + k) + \dots \end{pmatrix}^{X^{l_2}} (2 + u_1 + d_1 + k) + 1 \\ + \begin{pmatrix} X^{l_2} \\ (3 + u_1 + d_1 + u_2 + k) + \dots \end{pmatrix}^{X^{l_2}} (2 + u_1 + d_1 + k) + 1 \\ + \begin{pmatrix} X^{l_2} \\ (3 + u_1 + d_1 + u_2 + k) + \dots \end{pmatrix}^{X^{l_2}} (2 + u_1 + d_1 + k) + 1 \\ + \begin{pmatrix} X^{l_2} \\ (3 + u_1 + d_1 + u_2 + k) + \dots \end{pmatrix}^{X^{l_2}} (2 + u_1 + d_1 + k) + 1 \\ + \begin{pmatrix} X^{l_2} \\ (3 + u_1 + d_1 + u_2 + k) + \dots \end{pmatrix}^{X^{l_2}} (2 + u_1 + d_1 + k) + 1 \\ + \begin{pmatrix} X^{l_2} \\ (3 + u_1 + d_1 + u_2 + k) + \dots \end{pmatrix}^{X^{l_2}} (2 + u_1 + d_1 + k) + 1 \\ + \begin{pmatrix} X^{l_2} \\ (3 + u_1 + d_1 + u_2 + k) + \dots \end{pmatrix}^{X^{l_2}} (2 + u_1 + d_1 + u_2 + k) + 1 \\ + \begin{pmatrix} X^{l_2} \\ (3 + u_1 + d_1 + u_2 + k) + \dots \end{pmatrix}^{X^{l_2}} (2 + u_1 + d_1 + u_2 + k) + 1 \\ + \begin{pmatrix} X^{l_2} \\ (3 + u_1 + d_1 + u_2 + k) + \dots \end{pmatrix}^{X^{l_2}} (2 + u_1 + d_1 + u_2 + k) + 1 \\ + \begin{pmatrix} X^{l_2} \\ (3 + u_1 + d_1 + u_2 + k) + \dots \end{pmatrix}^{X^{l_2}} (2 + u_1 + d_1 + u_2 + k) + 1 \\ + \begin{pmatrix} X^{l_2} \\ (3 + u_1 + d_1 + u_2 + k) + \dots \end{pmatrix}^{X^{l_2}} (2 + u_1 + d_1 + u_2 + k) + 1 \\ + \begin{pmatrix} X^{l_2} \\ (3 + u_1 + d_1 + u_2 + k) + \dots \end{pmatrix}^{X^{l_2}} (2 + u_1 + d_1 + u_2 + k) + 1 \\ + \begin{pmatrix} X^{l_2} \\ (3 + u_1 + d_1 + u_2 + k) + \dots \end{pmatrix}^{X^{l_2}} (2 + u_1 + d_1 + u_2 + k) + \dots \end{pmatrix}^{X^{l_2}} (2 + u_1 + d_1 + u_2 + k) + 1 \\ + \begin{pmatrix} X^{l_2} \\ (3 + u_1 + d_1 + u_2 + k) + \dots \end{pmatrix}^{X^{l_2}} (2 + u_1 + d_1 + u_2 + k) + \dots \end{pmatrix}^{X^{l_2}} (2 + u_1 + d_1 + u_2 + k) + \dots \end{pmatrix}^{X^{l_2}} (2 + u_1 + d_1 + u_2 + k) + \dots \end{pmatrix}^{X^{l_2}} (2 + u_1 + d_1 + u_2 + k) + \dots \end{pmatrix}^{X^{l_2}} (2 + u_1 + d_1 + u_2 + k) + \dots \end{pmatrix}^{X^{l_2}} (2 + u_1 + d_1 + u_2 + k) + \dots \end{pmatrix}^{X^{l_2}} (2 + u_1 + d_1 + u_2 + k) + \dots \end{pmatrix}^{X^{l_2}} (2 + u_1 + d_1 + u_2 + k) + \dots \end{pmatrix}^{X^{l_2}} (2 + u_1 + d_1 + u_2 + k) + \dots \end{pmatrix}^{X^{l_2}} (2 + u_1 + d_1 + u_2 + k) + \dots \end{pmatrix}^{X^{l_2}} (2 + u_1 + d_1 + u_2 + k) + \dots \end{pmatrix}^{X^{l_2}} (2 + u_1 + d_1 + u_2 + k) + \dots \end{pmatrix}^{X^{l_2}} (2 + u_1 + d_1 + u_2 + k) + \dots \end{pmatrix}^{X^{l_2}} (2 + u_1 + d_1 + u_2 + k) + \dots \end{pmatrix}^{X^{l_2}} (2 + u_1 + d_1 + u_2 + k) + \dots \end{pmatrix}^{X^{l_2}} (2 + u_1 + d_1 + u_2 + u_2$$

Using restriction R1 on the elements of M (P), and de ning the number D by

$$D \qquad \begin{array}{c} X^{N} & X^{N} \\ u_{j} = & d_{j}; \\ j = 1 & j = 1 \end{array}$$
(10)

we can rewrite (9) as

$$W (P) = D (D + 1) + \begin{pmatrix} 2 & 3 \\ x^{N} & x^{N} & x^{N} \\ 4 & u_{k} + & d_{k}^{5} : \\ j = 1 & k = j + 1 & k = j + 1 \end{pmatrix}$$
(11)

This form of the weight function will be useful later. Basically, we will translate it directly into a Ferrers graph of a partition of W (P).

#### 3.3 A bijection between m atrices and partitions

Given an admissible matrix M (P), with a weight W (P) given by equation (11), we construct a Ferrers graph of the number W (P) as follows:

- 3.3.1 From matrices to partitions
- P1 We translate the term D(D + 1) to a rectangle of nodes, which has D rows and (D + 1) columns. This is basically a Durfee square, plus an extra column of length D, of some Ferrers graph. Let us refer to this as a Durfee rectangle. In the following, we generate the rest of the graph from the other two terms in (9).
- P 2 The lengths of the (D + j)-th row (below the Durfee rectangle constructed above) and the (D + j + 1)-th column (to the right of the Durfee rectangle) are given by

$$r_{D+j} = \begin{cases} \chi^{N} & j = 1; \dots; N; \\ & \chi^{N} & \chi^{N} \\ c_{D+j+1} = & d_{k}; & j = 1; \dots; N; \\ & k = j+1 \end{cases}$$
(12)

We note that P1 and P2 only make sense provided D is de ned as in (10). Hence in our construction of partitions we have implicitly used condition R1 on admissible matrices. This also implies the extra equation

$$u_1 = D \quad r_{D+1}$$
: (13)

needed to invert the transform ation from M (P) to W (P). We also note that, from (10), j = 0 in the strength of the dimension of the side of the D unfee square: D, which is already constructed in step P1 above. similarly, j = 0 in the second equation in (12) gives the right-m ost column of the D unfee rectangle, which is also already constructed.

The above construction uniquely generates a Ferrers graph, which has a Durfee rectangle of dimensions D {by{ (D + 1). Since the total number of nodes of a Ferrers graph is

$$D^{2} + \sum_{j>D}^{X} (r_{j} + c_{j});$$
(14)

it follows from (11) that (12) indeed de nes a partition of the number  $\mathbb W$  (P).

Next, we have to show that the Ferrers graph generated, as explained above, are indeed what we are boking for. In other words, it has to satisfy the conditions F1 and F2 of x22.

#### 3.3.2 The partitions obtained are adm issible

First, we consider the conditions R1 and R2. Setting j = N in (12) we obtain  $r_{D+N} = c_{D+N+1} = 0$ . However, from R1 and R2 we get N + D = m, yielding  $r_m = c_{m+1} = 0$ . Thus, via (12), each admissible matrix de ness a Ferrers graph which has maximally (m 1) rows and m columns. Concluding, restrictions R1 and R2 on the admissible matrices imply the restriction F1 on admissible partitions.

Next, restriction R3, as form ulated in equation (8), can be translated into conditions on the rows and columns of the Ferrers graph as follows:

for all j = 1; ...; N. The length of the j-th row (column) j = 1; ...; D is  $D + x_j$  ( $D + y_j$ ) with  $x_j$  ( $y_j$ ) the smallest integer such that  $c_{D+x_j+1} < j$  ( $r_{D+y_j+1} < j$ ), which implies  $c_{D+x_j} > c_{D+x_j+1}$  ( $r_{D+y_j} > r_{D+y_j+1}$ ). We thus not that the hook di errences on the 0-th diagonal are 1, and on the (p 2)-th diagonal are 0.

W e have therefore m apped adm issible m atrices on Ferrers graphs of adm issible partitions.

#### 3.3.3 From partitions to matrices

The above map is invertible since the dimensions of the building blocks of an admissible Ferrers graphs, namely the Durfee square, and the rows and columns adjacent to it, can be translated to elements of an admissible matrix using the same equations as above.

Finally, we need to show that the restrictions on the admissible Ferrers graphs translate correctly to the restrictions on admissible matrices.

#### 3.3.4 The matrices obtained are admissible

- M 1 Restriction R1 is trivially satis ed
- M 2 Restriction R2 can always be satisfied, since it basically amounts to adding extra columns with zero entries to the matrix until D + N = m is satisfied

M 3 Restriction R 3 is satis ed given that we start from an admissible partition.

This completes our bijection between paths and partitions. As a consequence of that, the corresponding generating functions (as obtained in [6, 7] (are equal, which im plies (1).

Before concluding we note the following simple graphical way to construct the Ferrers graph of an admissible partition from an admissible matrix.

Draw a partition of 2N rows,  $r_j = 2N + 1$  j,  $r_{j+N} = N$  j, j = 1; ::: N.

Multiply the j-th row  $q_{i+1}$  times and the j-th column  $u_N_{j+1}$  times, j = 1; ...; N.

C arrying out both steps result in the adm issible partition. For the partition of Fig. 2 this is shown in Fig. 3. We thus nd that the path of Fig. 1 corresponds to the partition of Fig. 2. The reverse of this statement is true provided m = 13.

# 4 D iscussion

In this letter, we established a bijection between a class of restricted lattice paths and a class of partitions with prescribed hook di erences. As a result of this, we obtain a bijective proof a M elzer's polynom ial identities related to the V irasoro characters  ${}^{(p,p+1)}_{1:1}$  (q).

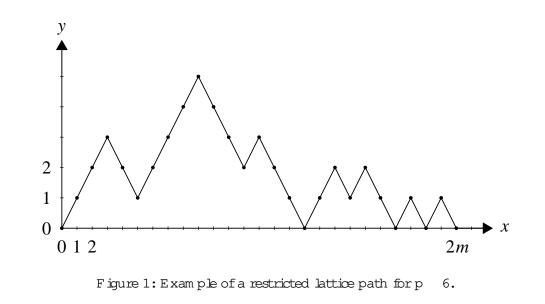
We restricted ourselves to lattice paths con ned to 0 y p 1, starting in (0;0) and ending in (2m;0). We expect that a generalization of the above bijection exists, such that one can map lattice paths starting con ned to this same strip, but starting in (0;s 1) and ending in (M;r 1), to partitions with hook di erences on the (1 r)-th diagonal r s+1 and on the (p r 1)-th diagonal r s. If so, this would am ount to a bijective method of proof for all polynom ial  $\frac{(p,p+1)}{rs}$  (q) character identities [1].

#### A cknow ledgem ents

W e w ish to thank P rofessor G.E.Andrews for correspondence, and his interest in this work. This work is supported by the Australian Research C ouncil.

# References

- [1] Melzer, E., Int. J. Mod. Phys. A 9, 1115 (1994).
- [2] Andrews, G.E., The Theory of Partitions (Addison-Wesley, Reading, Massachusetts, 1976).
- [3] Kedem, R., Klassen, T.R., McCoy, B.M., and Melzer, E., Phys. Lett. 307B, 68 (1993).
- [4] Dasmahapatra, S., Kedem, R., Klassen, T. R., McCoy, B. M., and Melzer, E., Int. J. Mod. Phys. B 7, 3617 (1993).
- [5] Berkovich, A., Nucl. Phys. B 431, 315 (1994).
- [6] W amaar, S.O., Ferm ionic solution of the Andrews-Baxter-Forrester model I: uni cation of TBA and CTM methods University of Melbourne preprint No. 02-95.
- [7] Andrews, G.E., Baxter, R.J., Bressoud, D.M., Burge, W.J., Forrester, P.J., and Viennot, G., Europ. J. Comb. 8, 341 (1987).



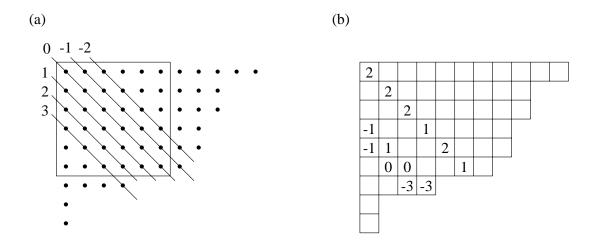


Figure 2: (a) Ferrers graph of the partition 11,9,9,8,8,7,4,1,1. The Durfee square has size D = 6. (b) Young representation of the partition, with listing of hook di erences on the 0-th, 3-th and 4-th diagonal.

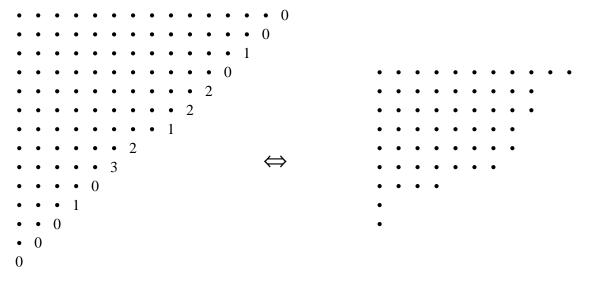


Figure 3: The construction of a Ferrers graph out of the admissible matrix  $M = \begin{array}{c} u_1 \, u_2 \, \hdots u_N \\ d_1 \, d_2 \, \hdots u_N \\ 1 \, 2 \, 2 \, 0 \, 1 \, 0 \, 0 \end{array}$ . Clearly, from the resulting graph and the value of mone can easily reconstruct the <code>P pre-graph"</code>. Hereto we recall that the dimension D of the Durfee square is  $\begin{array}{c} u_j = \\ u_j = \\ \end{array}$ dj and that N = m D.