N on-perturbative renorm alization in Light Front D ynam ics with Fock space truncation

J.F.M athiot^a, VA.K arm anov^b, and A.V.Sm imov^b

^aLaboratoire de Physique Corpusculaire, Blaise Pascal University 24 avenue des Landais, F-63177 Aubiere Cedex, France

^bLebedev Physical In*s*titute, Leninsky Prospekt 53, 119991 Moscow , Russia

W ithin the fram ework of the Covariant formulation of Light-Front Dynamics, we develop a general nonperturbative renormalization scheme based on the Fock decomposition of the state vector and its truncation. The explicit dependence of our formalism on the orientation of the light front is essential in order to analyze the structure of the counterterms and bare parameters needed to renormalize the theory. We present here a general strategy to determ ine the dependence of these quantities on the Fock sectors. We apply our formalism to QED for the two-body (one fermion and one boson) truncation and recover analytically, without any perturbative expansion, the renormalization of the electric charge according to the requirements of the W ard Identity.

1. IN TRODUCTION

The know ledge of the hadron properties within the framework of QCD is one of the main issue in strong interaction physics. Several approaches have been pursued in the last twenty years, in particular lattice gauge calculations. Am ong the alternatives to these calculations, Light-Front Dynam ics (LFD) is of particular interest [1]. It has proven successful in many phenom enological applications involving few-body systems in particle and nuclear physics. However, the application of LFD to eld theoretical calculations is still in its infancy. The main issue to be solved is the renorm alization procedure. In perturbative calculations, the renorm alization of the electron self-energy in QED, in standard LFD, is already non-trivial in the sense that it involves non-local counterterm s. This unpleasant feature is how ever a direct consequence of the choice of a preferential direction, the z axis, in the determ ination of the quantization plane. This can be well understood in the Covariant formulation of Light-Front Dynamics (CLFD) [2,3]. In this formulation, the state vector is de ned on the light-front

plane given by the equation ! x = 0, where ! is the four-vector with $!^2 = 0$. The particular case where ! = (1;0;0; 1) corresponds to standard LFD.We shall show in this study how one should determ ine, in a true non-perturbative way, the renorm alization condition for system s composed of one ferm ion and atm ost N 1 bosons. The rst calculation of the purely scalar system in CLFD, for N = 3, has been done in [4]. Non-perturbative calculation in a gauge theory (for N = 2) is given in [3,5] and in Yukawa theory (for N = 3) { in [6].

2. EQUATION OF MOTION IN TRUN-CATED FOCK SPACE

Our starting point is the general eigenstate equation for the state vector (p):

$$P^{2}$$
 (p) = M² (p); (1)

where M is the mass of the physical state. The momentum operator \hat{P} is decomposed into two parts: the usual free one and the interacting one given by

$$P^{int} = ! H^{int}(x) (! x)^{4} dx$$
 (2)

Supported in part by the Russian Foundation for Basic Research grant 05-02-17482-a

2

$$= ! H^{int}(!) \frac{d}{2}; \qquad (3)$$

where H^{int} is the Fourier transform of the interaction H am iltonian H $^{\text{int}}(x)$. The state vector

(p) is then decomposed in Fock components $_{\rm i}$. For convenience, it will be more appropriate to work with the vertex function de ned by

$$_{i} = 2(! p)_{i} = (s M^{2})_{i};$$
 (4)

where s is the square of the invariant m ass of the i-particle system. The general equation of m otion can thus be written, after som e algebraic m anipulation, as

$$G(p) = H^{int}(!) \frac{1}{2} G(p) \frac{d}{2};$$
 (5)

where G (p) is de ned by:

$$G(p) = 2(! p)^{(p)}$$
 (p) : (6)

The operator $^{\circ}$ acts on a given Fock component i to give i. G (p) is thus decomposed in an in nite sum of the vertex functions i.

The interacting Hamiltonian $H^{int}(!)$ relates the component n with components n;n 1;n 2;... depending on the system under consideration. It is expressed in terms of bare quantities like the bare coupling constant g_0 , and/or physical quantities like the mass m of the constituent ferm ion with a mass counterterm

m. In order to calculate physical observables, these bare quantities and counterterms should be xed from physical conditions, in the limit where M ! m. If we restrict ourselves to QED in order to compare with well established results in perturbation theory, the mass counterterm is xed to get P² = M² for the physical state, and $g_0 = e_0$ is xed to get the physical charge of the electron, with $= \frac{1}{137} = \frac{e^2}{4}$.

W hat happens if we truncate the Fock expansion? We shall call N the total number of Fock components considered, and n a particular Fock component with n particles in the interm ediate state (one ferm ion and n 1 bosons).

i) First Eq.(5) should be modiled for n = N or less since $H^{int} G$ should not connect states with

n > N . This is done "by hand" in the coupled eigenvalue equations for the vertex parts ^(N)_n.
 W e have explicitly mentioned the dependence of on N by a superscript.

ii) W hen the bare coupling constant g_0 and m ass counterterm m are xed from physical observables, this is done within the approximation of Fock truncation. In each intermediate state, for the calculation of a given Fock component, the total number, l, of particles in which a given state can uctuate should be less or equal to N.

Let us look for example at the renormalization of the ferm ion propagator in rst order perturbation theory. The three contributions to the physical ferm ion propagator are indicated in Fig.1. These are from left to right the free propagator, the self energy contribution, and the contribution from the mass counterterm m. The sum of these three contributions should be equal, at $p^2 = m^2$, to the free propagator. This xes $m = q_0^2 (p^2 = m^2)$. This equation links two diagrams with two di erent Fock components. To keep track of the number of Fock component the counterterm is associated to (here 2), we use the superscript (1), and note $m^{(1)}; g_0^{(1)}$. We shall see in the following section how this dependence should be calculated in practice.



Figure 1. Renorm alization of the bare ferm ion propagator

iii) The equation of motion for the vertex parts involves a bare coupling constant. This bare coupling constant is determined to get a physical condition, in a given approximation, i.e. within the Fock truncation. How ever, it cannot be identied with the usual bare coupling constant which is determined from external meson coupling like the electrom agnetic form factor in the case of QED. In the determ ination of the state vector, the exchanged meson is indeed not an external particle and thus should participate to the counting rule of the total number of particles either in the initial or nal state.

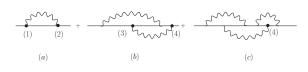


Figure 2. Second order radiative corrections to the self-energy of a ferm ion

To illustrate this fact, let us write down for instance the rst contributions to the self energy involving at most two mesons in ight. These are indicated in Fig.2. The vertices (1) and (2) in Fig.2.(a) involve bare coupling constants in order to cancel divergences arising in Fig 2.(b) and (c). However, the vertex (3) in Fig.2.(b) should not be corrected in the same way as the vertex (4)since the vertex (3) can not be modi ed anym ore by radiative corrections, while the vertex (4) can, as indicated in Fig.2.(c). The vertex (3) would however be corrected if one takes as bare coupling constant the one xed from the calculation of the electrom agnetic form factor, as indicated in Fig.3. W e shall denote by $g_0^{(1)}$ the "Am putated" Bare Coupling Constant (ABCC) to be used in the equation of m otion.

The strategy to calculate $m^{(1)}$ and $g_0^{(1)}$ is thus the following. Any calculation of the state vector to order N involves $m^{(1)}$ and $g_0^{(1)}$ for l = 1;2;::N. These quantities are however not arbitrary. They are just the realization of the only two quantities m and g_0 for successive approximate calculations. One should x them by calculating the state vector for N = 1;2;::N successively. The case N = 1 is trivial since $m^{(1)} = g_0^{(1)} = 0$ because the state vector corre-

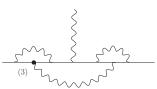


Figure 3. Second order correction to the electrom agnetic coupling.

sponds just to a free ferm ion. The case N = 2 is calculated in section 4 for QED.

3. SPECIFIC LIGHT FRONT COUN-TERTERM S

We have seen in [3,7] that the 2-Point G reen Function (2PGF) is in general dependent on !. This comes from the general!-dependence of the self-energy according to:

$$M^{(2)}(p) = g^{2} A(p^{2}) + B(p^{2})\frac{p}{m} + C(p^{2})\frac{m}{!} \frac{g}{!}$$

We have thus exhibited a new counterterm Z_{\perp} so that the physical 2PGF does not depend on !. We found that it corresponds also to the counterterm needed to get a two-body component independent of ! at $s = M^2$. A coording to the previous discussion, we shall denote this counterterm by $Z_{\perp}^{(1)}$. Note that for appropriatly chosen regularization schemes, one may nd C = 0. Such regularization schemes (Pauli-Villars substraction for instance) are thus clearly favoured.

For the same reason, one should also consider in principle new !-dependent vertex counterterms, denoted by

$$g_{i} = g_{i;i} O_{i}(!) :$$
ⁱ
⁽⁷⁾

with appropriate structures O_i (!) depending on the type of vertices (scalar or vector). These counterterms are needed to make sure that the physical 3-point G reen function, like the electrom agnetic form factor for instance, is independent of ! . These counterterms should also depend on (1).

For the calculation we consider in this work, we do not need to discuss higher n-point G reen function.

4. THE CASE OF QED FOR N = 2

We follow here very closely the de nitions already presented in [3].

4.1. D ecom position of the state vector

In the two-body Fock truncation we consider in this section, the state vector is written as

w ith

$$jli = (2)^{3=2} \int_{0}^{X} (p_1;p;!_1)a^{y_0}(p_1)jli$$

$$p_{1}^{(4)}(p_{1} p ! _{1})2(! p_{2}) \frac{d_{1}d^{3}p_{1}}{(2)^{3-2}p}$$

$$p_{2}^{X} Z^{Z}$$

$$p_{1}^{Z} = (2)^{3-2} \sum_{2; 0}^{X} (k_{1};k_{2};p;! _{2})$$

$$a_{y_{0}}^{Y}(k_{1})c_{y}^{Y}(k_{2}) p_{1}^{(4)}(k_{1} + k_{2} p ! _{2})$$

$$2(! p) \frac{d_2 d^3 k_1 d^3 k_2}{(2)^{3=2} p \frac{2 \mathbf{u}_{k_1}}{2 \mathbf{u}_{k_1}} (2)^{3=2} p \frac{2 \mathbf{u}_{k_2}}{2 \mathbf{u}_{k_2}};$$

and the norm alization condition is given by

$$hp^{0} \, {}^{0}\dot{p} \, i = 2 \, {}^{n}_{p} \, ; \, \circ \, (p \, p^{0}) :$$
 (9)

The one-body _; \circ (p₁;p;! _) and two-body _; \circ (k₁;k₂;p;! _) wave functions are thus decomposed as follow s:

1;
$$\circ$$
 $\frac{u \circ (p_1) \cdot u \cdot (p)}{s \cdot M^2} = \iota \circ (p_1) u \cdot (p)$
2; \circ $\frac{u \circ (k_1) \cdot \iota u \cdot (p)}{s \cdot M^2}$

$$= \frac{1}{s M^2} u \circ (k_1) a_2 + b_2 \frac{m 6}{! p} u (p) :$$

then determ ined from the equation of motion. In the approximation where one considers only one ferm ion and one boson state, these components are constants. This is however not the case in general.

In order to make a clear connection with the usual norm alization factor $Z_2^{(2)}$ we shall de ne q

$$Z_2^{(2)} 2m_1$$
: (10)

The normalization factor $Z_2^{(2)}$ is xed from the condition (9)

4.2. Solution of the equation of motion

We shall only recall here the results obtained in [3], with the identi cation $m \ ! \ m^{(2)}$; g ! $g_0^{(2)}$; Z ! ! Z !⁽²⁾. The counterterm $m^{(2)}$ is xed from the equation for $_2$ in order to get an !-independent two-body wave function at s = M ², i.e. $b_2 = 0$. This gives

$$m^{(2)} = g_0^{(2)} (A + B + C); \qquad (11)$$

while $Z_{1}^{(2)}$ is determined by solving the equation for $_{1}$, so that

$$Z_{!}^{(2)} = g_{0}^{(2)} C :$$
 (12)

The two body component a_2 is thus given by

$$a_2 = 2m_1 g_0^{(2)} = g_0^{(2)} Z_2^{(2)}$$
: (13)

The quantities A;B; and C are given by A;B; and C at $p^2 = M^2$. Note that to simplify notations, we include in C the contribution from the boson loop with the contact ferm ionic interaction [3]. W ith this, one can completely determ ine the norm alized wave function and nd from the norm alization condition (9):

$$Z_{2}^{(2)} = \frac{1}{1 + g_{0}^{(2)}} I(L)$$
 (14)

with I(L) given by

$$I(L) = \frac{1}{2(2)^{3}}^{Z} \frac{Tr[(k + m)(p + m)]}{(s M^{2})^{2}} \frac{d^{3}k}{2"_{k}(1 x)}$$

where k is the photon momentum, and L is a cut-o needed to give a meaning to the integral.

For our purpose, we do not need to precise the regularization schemeweuse. I(L) is a logarithm ically divergent quantity as a function of L.

4.3. D eterm ination of the am putated bare coupling constant

In the spirit of our previous choice of $b_2 = 0$ at $s = M^2$, we can de ne the ABCC $g_0^{(2)}$, so that the component a_2 at $s = M^2$ is identified with the physical coupling constant:

$$a_2 (s = M^2) = g_0^{(2)} Z_2^{(2)} g:$$
 (15)

It is a well de ned, non-perturbative, condition which is very convenient to impose in any num ericalcalculation (apart from the fact that we should extrapolate the component to the non-physical point $s = M^2$; this is here trivial since a_2 is a constant).

W e can note that according to our discussion in section 1, $g_0^{(2)}$ can also be extracted from the calculation of the m eson-nucleon vertex. In the N = 2 approximation, it is given by the contribution of Fig.4, with the result:

$$g = \frac{q}{Z_{2}^{(2)}} \frac{q}{g_{0}^{(2)}} \frac{q}{Z_{2}^{(1)}} = \frac{q}{Z_{2}^{(2)}} \frac{q}{g_{0}^{(2)}} :$$
(16)

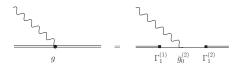


Figure 4. Calculation of the "am putated" bare coupling constant for N = 2. To this order, there is only one contribution to the electrom agnetic am plitude photon + ferm ion ! ferm ion

We recover exactly Eq.(15). In the rhs. of Fig.4, the nal state can uctuate into a ferm ion plus a boson. It is thus given by $\binom{2}{1}$. This is how-ever not the case for the initial state since there is already a boson in ight, so that it is given by $\binom{1}{1}$, i.e.: a free ferm ion state with $Z_2^{(1)} = 1$.

Since the contribution from the rhs. of Fig.4 is already !-independent, we should not consider any !-dependent counterterms, so that $g_{i,i}^{(2)} = 0$. This validates the use of an !-independent coupling constant in the N = 2 calculation of [3].

W ith this de nition of $g_0^{(2)}$, and with Eq.(14), we have

$$g = \frac{g_0^{(2)}}{\frac{h}{1+g_0^{(2)}} I(L)};$$
(17)

which gives

$${}^{h}g_{0}^{(2)}{}^{i_{2}} = \frac{g^{2}}{1 \quad g^{2}I(L)};$$
(18)

and thus

$$Z_2^{(2)} = 1 \quad g^2 I(L) :$$
 (19)

W e would like to emphasize here that we did not do any perturbative expansion in order to express $Z_2^{(2)}$ in Eq.(19) starting from Eq.(14). The rst one is expressed in terms of the physical coupling constant g while the second one is a function of the ABCC g_0 .

4.4. Determ ination of the bare coupling constant

As already explained in [8], there are three !dependent structures that we can think of in order to expand the electrom agnetic form factors in QED, on top of the two physical ones F_1 and F_2 . W e recall here these three structures:

$$O_1 = \frac{m \ d}{! \ p} \frac{1}{1+} \frac{(p+p^0)}{m};$$
 (20)

$$O_2 = \frac{m}{! p}!$$
; (21)

$$O_3 = \frac{m^2}{(! p^3)} 6!$$
 (22)

with $= Q^2 = 4m^2$, where $Q^2 = q^2$. The most general decomposition of the total amplitude thus writes

u u = gu F₁(Q²) + F₂(Q²)
$$\frac{i}{2m}$$
 q
+ X^{3} #
+ $B_{i}(Q^{2}) O_{i}$ u: (23)

Each form factor can be easily extracted from according to the procedure detailed in [8].

The Bare C oupling C onstant (BCC) $g_0^{(1)}$ should thus be xed to get the physical coupling constant de ned by $g = g F_1(0)$, i.e. $F_1(0) = 1$, while the !-dependent counterterms $g_{i,i}^{(2)}$ de ned in Eq.(7) should be xed to get an !-independent am plitude, if needed.



Figure 5. Calculation of the bare coupling constant for N = 1

For completness, we shall rst exam ine the trivial calculation for N = 1. In this case, the form factor is given by Fig.5 so that

$$g_0^{(1)} = g;$$
 (24)

$$g_{i}^{(1)} = 0;$$
 (25)

since the contribution from the rhs. of Fig.5 is independent of !.

For the case N = 2, the contributions to the form



Figure 6. Contributions to the form factor in the two-body approximation. The dots indicate the contribution from ferm ionic contact interactions factor are indicated on Fig.6. Direct calculation of the contributions from ferm ionic contact interactions gives no contribution at $Q^2 = 0$ to the !-independent contribution F_1 .

By de nition, the vertex counterterm s $g_1^{(2)}$ are chosen to cancel the ! dependent contributions arising from the diagram s in F ig.6, so that $B_{1;2;3}$ in Eq.(23) are equal to zero. We do not detail here their calculation. They depend directly on the regularization scheme used in the evaluation of the loop diagram s.

One is thus left with one equation for the ! - independent contribution which writes:

$$g = \frac{q}{Z_{2}^{(2)}} \frac{q}{Z_{2}^{(2)}} \frac{q}{Z_{2}^{(2)}} + \frac{z_{2}^{(2)}}{Z_{2}^{(2)}} F^{(2)} (Q^{2} = 0; L) g_{0}^{(1)} \frac{q}{Z_{2}^{(2)}}; \quad (26)$$

where the factor F $^{(2)}$ is the contribution coming from the !-independent part of the loop diagram in Fig.6.(b) for N = 2.

The di erence between $g_0^{(2)}$ in Eq.(26) and $g_0^{(2)}$ in Eq.(16) lies in the fact that the initial one-body state cannot uctuate into a two-body part in the calculation of $g_0^{(2)}$, so that the one body (n = 1) component should correspond to N = 1 and not to N = 2 like in the form factor calculation. One can easily check that for QED [9], we have

$$F^{(2)}(Q^2 = 0;L) = g_0^{(2)} I(L);$$
 (27)

so that Eq.(26) writes with (16) and (24):

$$g = 1 g^2 I(L) g_0^{(2)} + g^3 I(L);$$
 (28)

which gives nally

$$g_0^{(2)} = g :$$
 (29)

This is in complete agreement with the W and Identity. This originates from two particular features of our strategy: the ABCC from (16) which im plies (19) instead of (14), and the de nition of the Fock-dependent BCC in (26) and (24).

4.5. Calculation of the form factor

Let us now investigate the general form of the electrom agnetic form factor for any Q^2 . It is given by the contributions show n in F ig.6. The physical

form factors are thus extracted from our general decomposition (23).

The !-independent contributions from Fig.6 have been already calculated in [9]. If we restrict ourselves for instance to the F₁ form factor, we get

$$gF_{1}(Q^{2}) = g_{0}^{(2)}Z_{2}^{(2)} + g_{0}^{(1)}Z_{2}^{(2)}F^{(2)}(Q^{2};L)$$
(30)

with

 $F^{(2)}(Q^{2};L) = \frac{h_{q_{0}^{(2)}}i_{2}}{g_{0}^{(2)}}F^{(2)}(Q^{2};L)$ (31)

so that we have in mediately with (18), (19), (24), and (29):

$$F_1 (Q^2) = 1 + g^2 F^{(2)} (Q^2;L) F^{(2)} (Q^2 = 0;L)$$

W e recover here exactly the perturbative calculation, as it is natural in the two-body approxim ation. Note that this result is obtained w ithout any perturbative expansion.

5. CONCLUDING REMARKS AND PERSPECTIVES

W e have presented in this contribution a system atic strategy to calculate physical observables for ferm ionic system s composed of a ferm ion and 1 bosons. This im plies to im plem ent a renor-Ν malization scheme in a non-perturbative framework. W ithin the covariant form ulation of Light Front D ynam ics, we have shown how to x the mass counterterm and bare coupling constant of the elementary Hamiltonian in a consistent way. As a check of our form alism , we treat the case of QED in the two body approximation. We have been able to recover, for the st time, the standard renorm alization of the electrom agnetic charge according to the W ard Identity (i.e. the bare charge should be equal to the physical one), without any perturbative expansion. This shows that no divergences are left uncancelled.

Our results have been made possible because of two important features of our form alism :

i) F isst we should extract the physical part of the two-body wave function at $s = M^2$ in order to de ne the physical coupling constant to be

used in the calculation of the state vector. This part is explicit in our form alism since it should be independent of !.

ii) Since we truncate the Fock expansion, the physical content of the bare coupling constant to be used in the state vector should be di erent from the bare coupling constant calculated from external meson coupling (by looking at the electrom agnetic form factor for instance if we deal with QED). These two couplings are of course the same in the lim it of in nite Fock decomposition.

Our results are very encouraging in the perspective of doing true non-perturbative calculations of bound state system s in a eld theoretical fram ework.

REFERENCES

- S.J. Brodsky, H.C. Pauli and S.S. Pinsky, Phys.Rep.301 (1998) 299.
- J. Carbonell, B. Desplanques, VA. Karmanov and J.F. Mathiot, Phys. Rep. 300 (1998) 215.
- V A. Kamanov, J.F. Mathiot and A.V. Smimov, Phys. Rev. D 69 (2004) 045009.
- D. Bernard, Th. Cousin, VA. Karmanov and J.F. Mathiot, Phys. Rev. D 65 (2001) 025016.
- S.J.Brodsky, V A.Franke, J.R.Hiller, G.M C-Cartor, S.A.Paston, E.V.Prokhvatilov, Nucl. Phys. 703 (2004) 333.
- S.J. Brodsky, J.R. Hiller, G. McCartor, arXiv:hep-ph/0508295.
- J.F. Mathiot, VA. Kamanov and A.V. Sminov, Few-Body Systems 36 (2005) 173.
- V A. Kam anov and J.F. Mathiot, Nucl. Phys. A 602 (1996) 388.
- J.-J.Dugne, V A.K am anov and J.F.M athiot, Eur. Phys. J.C 22 (2001) 105.