# XCDM : a cosm on m odel solution to the cosm ological coincidence problem ?

Javier Grande<sup>1</sup>, Joan Sola<sup>1;2</sup>, Hrvoje Stefancic<sup>1</sup>

<sup>1</sup> High Energy Physics G roup, Dep. ECM, Univ. de Barcelona, Diagonal 647, 08028 Barcelona, Catalonia, Spain

E-mails: jgrande@ ecm .ub.es, sola@ ifae.es, stefancic@ ecm .ub.es

 $^2\,$  C  $\pm$  R . for A strophysics, Particle Physics and Cosm ology  $^{y}$ 

A bstract: W e consider the possibility that the total dark energy (DE) of the Universe is m ade out of two dynam ical components of di erent nature: a variable cosm ological term, , and a dynam ical cosm on", X, possibly interacting with but not with m atter { which rem ains conserved. W e call this scenario the XCDM m odel. One possibility for X would be a scalar eld , but it is not the only one. The overall equation of state (EOS) of the XCDM m odel can e ectively appear as quintessence or phantom energy depending on the m ixture of the two components. Both the dynam ics of and of X could be linked to high energy e ects near the P lanck scale. In the case of it m ay be related to the running of this param eter under quantum e ects, whereas X m ight be identied with som e fundam ental

eld (say, a dilaton) left over as a low -energy \relic" by e.g. string theory. We nd that the dynam ics of the XCDM m odel can trigger a future stopping of the Universe expansion and can keep the ratio  $_{\rm D} = _{\rm m}$  (DE density to m atter-radiation density) bounded and of order 1. Therefore, the m odel could explain the so-called \cosm ological coincidence problem ". This is in part related to the possibility that the present value of the cosm ological term can be  $_{\rm O} < 0$  in this fram ework (the current total DE density nevertheless being positive). However, a cosm ic halt could occur even if  $_{\rm O} > 0$  because of the peculiar behavior of X as \P hantom M atter". We describe various cosm ological scenarios m ade possible by the com posite and dynam ical nature of XCDM, and discuss in detail their in pact on the cosm ological coincidence problem .

Keywords: Cosmology, Particle Physics, Quantum Field Theory.

On leave of absence from the Theoretical Physics Division, Rudjer Boskovic Institute, Zagreb, Croatia.

<sup>&</sup>lt;sup>y</sup>A ssociated with Instituto de Ciencias del Espacio-CSIC.

## 1. Introduction

Modern experimental cosmology o ers us a strikingly accurate picture of our Universe which has been dubbed the cosm obgical concordance model, or standard CDM model[1]. It is characterized by an essentially zero value of the spatial curvature parameter and a non-vanishing, but positive, value of the cosm ological term (CT), , in Einstein's equations. The CDM model supersedes the old E instein-de Sitter (or critical-density) model, which has remained as the standard cold dark matter (CDM) cosm ological model for many years. The CDM model has also zero curvature but at the same time it has zero CT (=0), in contradiction with present observations. Evidence for the values of the cosm obgical parameters within the new concordance model comes both from tracing the rate of expansion of the Universe with high-z Type Ia supernovae experiments and from the precise m easurem ent of the anisotropies in the cosm ic m icrow ave background (CMB) radiation [2, 3, 4]. These experiments seem to agree that 70% ( $^{0}$ ) of the total energy density of the Universe at the present time should be encoded in the form of vacuum energy density or, in general, as a new form of energy density,  $_{\rm D}$ , which has been dubbed \dark energy" (DE) because of our ignorance about its ultim ate nature [6]. The rem aining  $^{0}_{CDM}$  +  $^{0}_{B}$ ) of the present energy budget is essentially m ade out of cold dark 30% ( <sup>0</sup> м matter, with only a scanty  $^0_B$  . 5% consisting of baryons.

At present the CDM model is perfectly consistent with all existing data [2, 3, 4], including the lately released three year W MAP results [5]. In particular, this means that a non-vanishing and constant value = 0 does t the data reasonably well [10]. However, when analyzing the pressure and density ( $p_{\rm p}$ ;  $_{\rm D}$ ) of the mysterious DE uid (presumably responsible for the accelerated expansion of the Universe), some recent studies [11, 12, 13]seem to suggest that its equation-of-state (EOS) parameter,  $!_{\rm D}$   $p_{\rm D} = p_{\rm D}$ , could be evolving with time or (cosm ological) redshift,  $!_{D} = !_{D}$  (z), showing a signi cant departure from the naive expectation  $!_{D} = 1$  associated to the CT.A though this potential variation seems to be dependent on the kind of data set used, at present it cannot be ruled out [14, 5]. In som e cases it could even accommodate  $!_{D} < 1$ , namely a \phantom-like behavior" (see below) [15]. In the near future we expect to get m ore accurate m easurem ents of the dark energy EOS from various independent sources, including galaxy clusters, weak gravitational lensing, supernova distances and CMB anisotropies at small angular resolution. The main experiments that should provide this information are SNAP [7], PLANCK [8] and DES [9]. If the overall result from these experiments would be that the DE density is constant (i.e. not evolving at all with the cosm obgical redshift), then D could just be identiced with the constant energy density  $^{0}$  10  $^{47}$  G eV  $^{4}$  associated to the cosm ological constant  $_0 = 8$  G <sup>0</sup> of the standard CDM m odel. Even though this could be looked upon as the simplest and most economical explanation for the DE, it should not be regarded as more satisfactory, for it would not shed any light on the physical interpretation of in Einstein's equations. In particular, the notion of as being a constant vacuum energy density throughout the entire history of the Universe clashes violently with all known predictions from quantum eld theory (QFT), including our cherished Standard M odel of strong and electroweak interactions. This leads to the fam ous cosm ological constant problem (CCP),

the biggest conundrum in Theoretical Physics ever  $[16, 17, 18, 19]^1$ . While we do not have at present a clear idea of how to associate the value of the vacuum energy to the CT, a dynam ical picture for the DE looks much more promising. For, if  $_{\rm D} = _{\rm D}$  (t) is a function of the cosm ic time, or equivalently of the cosm ological redshift  $_{\rm D} = _{\rm D}$  (z), then there is a hope that we can explain why it has the particular value  $_{\rm D}^0$  10  $^{47}$  GeV  $^4$  we have measured today and why its value may have been very diement from the one (possibly much larger) that  $_{\rm D}$  took at early times, and the (timier?) value it may take in the rem ote future (including a potential change of sign). This possibility has been suggested in di erent contexts [22, 23] as a means for alleviating certain problem swith the form ulation of asymptotic states in string theory with positive [24].

The notion of a variable vacuum energy is rather old and it was originally in plemented in term sofdynam ical scalar elds [25]. For example, the \cosm on " eld introduced in [26] aim ed at a Peccei-Quinn-like adjustment mechanism based on a dynamical selection of the vacuum state at zero VEV of the potential,  $\langle V \rangle = 0$ . More recently these ideas have been exploited profusely in various forms, such as the so-called \quintessence" scalar elds and the like [27, 28], \phantom "elds [15], branew orld models [29], Chaplygin gas [30], and m any other recent ideas like holographic dark energy, cosm ic strings, dom ain walls etc (see e.g. [17, 18, 19] and references therein), including som e recently resurrected old ideas on adjusting mechanisms [31], and also possible connections between the DE and neutrino physics [32, 34] or the existence of extrem ely light quanta [32, 33]. If the equation of state  $p_{\rm D} = !_{\rm D}$  describes some scalar eld (perhaps the most paradigm at c scenario for the dynam ical DE models), and the EOS parameter  $!_{\rm D}$  lies in the interval  $1 < !_{\rm D} < 1=3$ , then the eld corresponds to standard quintessence [28]; if, how ever,  $!_{\rm D} < 1$  then is called a \phantom eld" [15] because this possibility is non-canonical in QFT (nam ely it enforces the coe cient in its kinetic energy term to be negative) and violates the weak and (a fortiori) the dom inant energy conditions [35].

Let us emphasize that the EOS parameter  $!_D$  could be an elective one [36, 37, 38], and hence we had better call it  $!_e$ . A ctually, the elective  $!_e$  could result from a model which does not even contain a single scalar eld as the direct physical support of the DE. For example, in Ref.[37] it has been shown that a running model leads to an elective EOS,  $p_D = !_e _D$ , which may behave as quintessence or even as a phantom-like uid. Remarkably this feature has been elevated to the category of a general theorem [38], which states the following: any model based on Einstein's equations with a variable = (t) and/or G = G (t) leads to an elective EOS parameter  $!_e$  which can emulate the dynamical behavior of a scalar eld both in \quintessence phase" ( $1 < !_e < 1=3$ ) or in \phantom phase" ( $!_e < 1$ ) { therefore always entailing a crossing of the cosm ological constant divide  $!_e = 1$  [38]. For another example of this general theorem, in a complementary situation where G is variable but is constant, see [39].

In spite of the virtues of cosm ologies based on variable cosm ological param eters, it is convenient to study the possibility of having a composite DE model involving additional ingredients. A swe shall see, this may help to smooth out other acute cosm ological problem s.

<sup>&</sup>lt;sup>1</sup>See also Ref. [20, 21] for a sum m arized presentation of the CCP.

For instance, consider the so-called  $\cos n$  obgical coincidence problem "[40], to wit: why do we nd ourselves in an epoch  $t = t_0$  where the DE density is similar to the matter density  $(_D (t_0)' (_M (t_0)))$ ? In the CDM model this is an especially troublesome problem because

remains constant throughout the entire history of the Universe. In the ordinary dynamical DE models the problem has also its own di culties. Thus, in a typical quintessence model the matter-radiation energy density  $_{m} = _{M} + _{R}$  decreases (with the expansion) faster than the DE density and we expect that in the early epochs  $_{m}$  \_\_\_\_\_\_D, whereas at present and in the future  $_{m}$  \_\_\_\_\_\_D. Therefore, why do we just happen to live in an epoch to where the two functions  $_{D}$  (to) '  $_{m}$  (to)? Is this a mere coincidence or there is some other, more convincing, reason? The next question of course is: can we devise a model where the ratio  $_{m} = _{D}$  stays bounded (perhaps even not too far from 1) in essentially the entire span of the Universe lifetim e? This is certainly not possible neither in the standard

CDM model, nor in standard quintessence models<sup>2</sup>. And it is also in possible for a model whose DE consists only of a running [23]. However, in this paper we will show that we can produce a dynamical DE model with such a property. Speci cally, we investigate a minimal realization of a composite DE model made out of just two components: a running

and another entity, X, which interacts with . In this fram ework m atter and radiation will be canonically conserved, and the running of is (as any parameter in QFT) tied to the renorm alization group (RG) in curved space-time [20, 44]. To illustrate this possibility we adapt a type of cosm obgical RG m odel with running that has been thoroughly studied in the literature [23]<sup>3</sup>. On the other hand a most common possibility for X in QFT and string theory would be some scalar eld (e.g. moduli or dilaton elds [51]) that results from low energy string theory. In fact, the original cosm on eld was a pseudo-dilaton [26]. Here we will also use the \cosm on " denom ination for X . This entity will stand for dynam - ical contributions that go into the DE other than the vacuum energy e ects encoded in . Since some of the e ects associated to X could be linked to dynam ical scalar elds, this justi es its denom ination of cosm on [26]. W hatever it be its ultim ate nature, we require that the total DE density \_\_\_ must be conserved. W e will show that the resulting XCDM m odel can provide a good qualitative description of the present data, particularly the tted EOS, and at the same tim e it helps to tackle the cosm ological coincidence problem .

The structure of the paper is as follows. In the next section we describe a few general features of composite DE models and construct the XCDM model. In Section 3 we explicitly solve the model. In Section 4 we consider the constraints imposed by nucleosynthesis and the evolution of the dark energy. In Section 5 we describe possible cosm ological scenarios within the XCDM model. In Sect. 6 we explore the possibility of crossing the !  $_{\rm e}$  = 1 divide. In Sect. 7 we perform a comprehensive numerical analysis of the XCDM model and discuss how this model can help to alleviate the cosm ological coincidence problem. In the last section we present the naldiscussion and we draw our conclusions.

<sup>&</sup>lt;sup>2</sup> T here is, how ever, the possibility to use m ore complicated m odels with interactive [41] or oscillating [42] quintessence (see also [19]), or to consider the probability that  $_{D} = _{m}$  1 in a phantom U niverse [43].

<sup>&</sup>lt;sup>3</sup>For the recent literature on RG m odels supporting the idea of running cosm ological param eters, whether in QFT in curved space-time or in quantum gravity, see e.g. [45, 46, 47, 48]. See also [49, 50] for various phenom enological m odels with variable cosm ological param eters.

#### 2. XCDM model: dynam icalDE made out of and cosm on.

The simplest notion of dynamical dark energy can be implemented in terms of a single dynamical ed X that completely supersedes the cosm ological constant. This point of view gave rise to the notion of XCDM model [6] as a substitute for the standard CDM one [1]. When considering a XCDM model with a single DE uid of general kind (even a phantom one), and under the general assumption  $0 < {0 \ M} = {0 \ M} = {0 \ C} < 1$ , the energy density  $_{\rm D}$  must be positive at present,  ${0 \ M} > 0$ , otherwise it would be impossible to full lt the cosm ic sum rule for at universes:  ${0 \ M} + {0 \ D} = 1$ , with  ${0 \ M} = {0 \ D} = {0 \ C}$ . Furthermore, one usually assumes that this situation is always the case, i.e.  $_{\rm D} > 0$  at any time in the cosm ic evolution. This entails that only the DE pressure,  $p_{\rm D}$ , can be negative. For example, for a quintessence eld we have  $_{\rm D} > 0$  and  $_{\rm D} < p_{\rm D} < _{\rm D} = 3$ , so that the strong energy condition (SEC) is violated, but not the weak (W EC) and dom inant (DEC) ones (cf. Fig.1). However, it should be noted that the data is usually described by an overall e ective EOS,  $p_{\rm D} = !_{\rm e \ D}$ , irrespective of the potential composite nature of the uids that build up the total DE density. In composite DE models, with a mixture of uids of individualEOS's  $p_i = !_{i \ i \ i \ i \ 1}; 2; :::;n$ ), the elective EOS of the mixture reads

$$!_{e} = \frac{p_{D}}{p} = \frac{!_{1} + !_{2} + !_{2} + !_{2}}{1 + 2 + !_{2}}$$
(2.1)

C learly,  $!_e$  is not related in a simple way to the various  $!_i$  and in general  $!_e = !_e(z)$  will be a com plicated function of time or redshift even if all ! i are constant. A mixture of barotropic uids is, therefore, non-barotropic in general. As a consequence many possibilities open up. For example, it should be perfectly possible in principle to have a mixture of uids in which one or more of them have negative energy density, i < 0, and positive pressure  $p_i > 0$ , even at the present time. These DE components can be phantom -like, in the sense that m ay result in  $!_i < 1$ , but they are not phantom s of the \standard type, for they violate the W EC and DEC while they can still preserve the SEC.Such \singular" phantom com ponents are very peculiar because they actually reinforce the cosm ological gravitational pull, in addition to the one exerted by ordinary matter (see Eq. (2.13) below). In this sense, rather than acting as conventional phantom energy, these components behave as a sort of unclustered \m atter" (with negative energy) that m ay be called \P hantom M atter" (PM) (cf. Fig.1). Although the latter is a bit bizarre, the rationale for it will appear later. The point is that these components may eventually cause the halt of the expansion. Phantom Matter could be an unexpected component of DE, and one that still preserves the SEC as norm alm atter does. In contrast, a standard phantom energy component realizes the condition  $!_i < 1$  in the form  $p_i < i_i < 0$  (see Fig.1). It violates all classical energy conditions (WEC, DEC, SEC, including the nulland null-dom inant energy conditions [35]) and produces a specially acute anti-gravitational e ect (much stronger than that of a positive cosm obgical term ) which leads eventually to the so-called \B ig R ip" singularity, namely the Universe is ripped to pieces after a super-accelerated phase of nite duration [15]. Therefore, the two forms of phantom -like behavior  $!_{e}$  < 1 are dram atically di erent: whereas standard phantom energy produces super-acceleration of

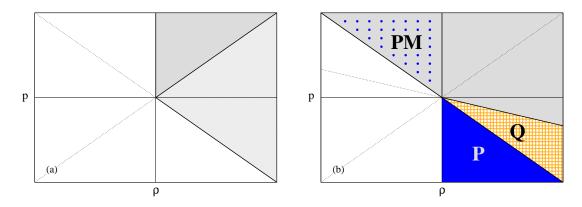


Figure 1: Energy conditions: (a) The shaded regions ful 11 the W eak Energy Condition (W EC): 0 and + p 0. The lighter-shaded one also satis as the Dom inant Energy Condition (DEC):

jp; (b) The region shaded in gray (with or without dots) fulls the Strong Energy Condition (SEC): + p 0 and + 3p 0. The quintessence (Q) region (1 < !e < 1=3) is marked cross-hatched, and the usual phantom region (!e 1 with > 0) is indicated by P. The gray-dotted region corresponds to an unusual kind of phantom !e < 1 with < 0, which we call \Phantom M atter" (PM). Note that PM satis es the SEC. The cosm on behaves in many cases as PM within the XCDM model.</p>

the expansion and leads to B ig R ip destruction of the U niverse, P hantom M atter produces super-deceleration and fast stopping (with subsequent reversal) of the expansion. That said, it is obvious that what really m atters in composite D E m odels is the behavior of the overall parameters ( $_{\rm D}$ ;  $p_{\rm D}$ ). Irrespective of the particular nature of the D E components we can still have e.g. the overall density  $_{\rm D}$  positive and the total e ective  $p_{\rm D}$  negative. Then if  $1 < !_{\rm e} < 1=3$  the elective behavior of the D E uid mixture is quintessence-like, while if  $!_{\rm e} < 1$  it is phantom -like (of the standard type), such that the cosm ic sum rule for at universes can be preserved.

A swe have mentioned, experimentally an elective (standard) phantom uid ( $_{\rm D} > 0$ ,  $!_{\rm e} < 1$ ) for the DE cannot be discarded at present because it is allowed by the combined analysis of the supernovae and CMB data [5, 13, 14]. In the following we will construct a simple composite model where this kind of mixture situations can be met. The resulting XCDM model is a kind of \composite XCDM model" because, in contradistinction to the original XCDM [6], we keep both the cosm ological term (with a given status of dynamical entity) and also the new dynamical uid X, and we assume that in general they are in interaction<sup>4</sup>. O by iously a negative value of the cosm ological term at present ( $_0 < 0$ ) is allowed in this framework (with the current total DE density  $_{\rm D} > 0$ ) thanks to the X component. We will see that in the future this may cause a halt of the expansion. This issue has been investigated also in models with a xed negative value of X, the halt

 $<sup>^4</sup>$ O ne m ight entertain whether one should better call it X CDM, rather than XCDM. In the form er case we would seem to imply that we introduce X to the CDM model[1], whereas in the latter we would be \restoring" into the XCDM one [6]. However, we emphasize that the presented model is not just the result of addition, but also of interaction, and in this sense the name should not be a problem. We stick to XCDM, with no subtle connotations whatsoever.

will also be possible for  $_0 > 0$ . The combined dynamics of and cosm on X opens many other possibilities that cannot be o ered by models which just add up a quintessence eld to the standard CDM and commit to some particular form of the potential for that eld. The fact that we do not specify the nature of X by e.g. identifying it with a scalar eld, endows our discussion with a higher degree of generality.

It should be stressed right from the start that despite the time variation of the cosm ological parameters within our framework, this fact in no way contradicts the general covariance of the theory. This is independent of whether such variation is inherited from RG considerations or it has some general unspecied origin [49, 50]. The parameters could even be variable in space as well (see e.g. [45]), although we will not allow them to do so here because we want to preserve the C osm ological Principle. The general covariance is insured by in posing the full lm ent of the general B ianchi identity on both sides of E instein's equations. The kind of particular relations that this identity will im ply am ong the various cosm ological quantities will depend on the metric itself, which in our case we choose to be the Friedm ann-Lem aftre-R obertson-W alker (FLRW ) one<sup>5</sup>. The most general form of the B ianchi identity expressing the equation of continuity for a mixture of uids (2.1) and variable cosm ological parameters reads:

. ...

$$\frac{d}{dt} G \begin{array}{c} X \\ i \\ i \end{array} + G H \\ i \\ i \end{array} = 0; \quad i \quad 3(1 + !_i): \quad (2.2)$$

In our case we assume that we have matter-radiation, m = M + R, and two DE components: one is called X ( $\cos m$  on"), with dynamical density x = x (t), and the other is a cosm ological term with density , which can be constant but in general it is also allowed to vary with the evolution: = (t). This is perfectly possible [1] and preserves the Cosm ological Principle provided it only varies with the cosm ic time or (equivalently) with the cosm ological redshift: (z). The two DE components have barotropic indices  $!_X$ = 1 respectively. In general the index  $!_{x}$  for the cosm on will be dynam ical, but and ! = in practice one can assume that X is some barotropic uid with constant  $!_{X}$ , typically in one of the two expected ranges  $!_X \& 1$  (quintessence-like) and  $!_X . 1$  (phantom -like). For the moment we assume it is an arbitrary function of time or redshift. It should be clear that for the  $\setminus$  uid" the relation ! = 1 holds irrespective of whether is strictly constant or variable. In this work we will keep the gravitational coupling G constant and assume that the matter-radiation density m = M + R is conserved. Hence Eq. (2.2) splits into corresponding conservation laws for matter-radiation and total DE, namely

$$_{m} + _{m} _{m} H = 0; \qquad _{m} 3(1 + !_{m}); \qquad (2.3)$$

<sup>&</sup>lt;sup>5</sup>A di erent and certainly independent issue is whether these models admit in general a Lagrangian formulation, and in this sense they are phenom enological insofar as the connection to that formulation is not straightforward. But in our opinion this should not necessarily be considered a priori as a shortcoming. A fier all the original introduction of the eld equations (by E instein him self) was based purely on general covariance considerations and with no reference whatsoever to an action principle. This said, a Lagrangian formulation of some of these models is not excluded and may lead to di erent phenom enological consequences. From our point of view this issue must be decided by experiment. For instance, in R ef. [23] it was shown in great detail how to test one of these RG models using the distant supernovae data.

with

$$!_{m} = \frac{1}{3} \frac{R}{M + R}; \qquad (2.4)$$

and

$$_{\rm D}$$
 +  $_{\rm e}$   $_{\rm D}$  H = 0;  $_{\rm e}$  3 (1 +  $!_{\rm e}$ ); (2.5)

with

$$_{\rm D} = + _{\rm X} :$$
 (2.6)

In Eq.(2.4)  $!_m = 0; 1=3$  ( $_m = 3; 4$ ) for the matter dom instead epoch and the radiation dom instead epoch respectively. Clearly, the existence of a dynam ical DE component X is a necessary condition for being variable in this fram ework. In the particular case where

is constant, X would be self-conserved, but in general and X m ay interact and therefore they can constitute two di erent dynam ical components of the total DE density (2.6). The elective barotropic index { or elective EOS parameter (2.1) { of the XCDM m odel is

$$!_{e} = \frac{p + p_{X}}{+ x} = \frac{+ !_{X} x}{+ x} = 1 + (1 + !_{X}) \frac{x}{D} :$$
(2.7)

As noticed above, even if X is a barotropic uid with constant  $!_X$  the mixture of X and is non-barotropic because  $_X$  and will in general be functions of time or redshift, and so will be  $!_e = !_e(z)$ . We shall compute this function precisely for the XCDM model under certain dynamical assumptions on the behavior of the cosm ological term. From the equations above it is easy to see that the overall DE conservation law (2.5) can be rewritten as follow s:

$$_{-} + _{X} + _{X X} H = 0; \qquad X 3(1 + !_{X}):$$
 (2.8)

For constant , this law boils down to the self-conservation of the X component,

$$_{X} + _{X X} H = 0$$
: (2.9)

For variable , Eq. (2.8) shows that the dynam ics of the cosm ological term and the cosm on become entangled. One can con m Eq. (2.8) starting from the total energy-momentum tensor of the mixed DE uid, with 4-velocity U :

$$T^{D} = T + T^{X} = ( !_{X X})g + (1 + !_{X})_{X} U U :$$
 (2.10)

Then one can use the FLRW metric

$$ds^{2} = dt^{2} \quad a^{2} (t) \quad \frac{dr^{2}}{1 \quad k r^{2}} + r^{2} d^{2} + r^{2} \sin^{2} d^{2}$$
(2.11)

and straightforwardly compute 5  $T^{D} = 0$ . The result of course is (2.8). Another fundam ental equation of the cosm ological model under construction is Friedmann's equation

$$H^{2} = \frac{a}{a}^{2} = \frac{8}{3} (m + p) = \frac{k}{a^{2}} = \frac{8}{3} (m + k + p) = \frac{k}{a^{2}} = \frac{8}{3} (m + k + k + q) = \frac{k}{a^{2}} :$$
(2.12)

Let us also quote the dynamical eld equation for the scale factor:

$$\frac{a}{a} = \frac{4 G}{3} [m (1+3!m) + D (1+3!e)] = \frac{4 G}{3} [m (1+3!m) 2 + X (1+3!X)];$$
(2.13)

This one is not independent from (2.12) and (2.8), as can be easily seen by computing the time derivative of H with the help of equations (2.12), (2.5) and (2.3):

$$H_{-} = \frac{4 G}{3} [m m + e D] + \frac{k}{a^2} = \frac{4 G}{3} [m m + x ] + \frac{k}{a^2} : \qquad (2.14)$$

Then Eq.(2.13) immediately follows from  $a=a = H_{-} + H^2$ , showing that indeed it is not independent. However it is useful to have (2.13) at hand because it exhibits the acceleration law for the scale factor under the combined in uence of the matter-radiation density m and the composite DE density (2.6).

How do we proceed next? Clearly, even if the index  $!_X$  for the cosm on would be given, we have three independent equations, e.g. (2.3),(2.8) and (2.12), but four unknown functions (H (t); m (t); (t); X (t)). As a matter of fact, Eq.(2.3) is decoupled from the rest, and its solution in the matter dom inated and radiation dom inated eras can be cast in the simple uni ed form

$$m(z) = {}^{0}_{m}(1+z)^{m};$$
 (2.15)

where m = 3;4 respectively for each era. For convenience we have expressed this solution in terms of the cosm ological redshift, z, with the help of H dt = dz=(1 + z). Notice that Eq.(2.5) can also be solved explicitly for the total DE density:

$$D_{D}(z) = D_{D}^{0} \exp 3 \frac{z^{2}}{z^{2}} dz^{0} \frac{1 + \frac{1}{2}e(z^{0})}{1 + z^{0}} : \qquad (2.16)$$

This equation is basically form al. In practice it cannot be used unless the model is explicitly solved, meaning that we need rst to nd the individual functions = (z) and  $_{\rm X}$  =  $_{\rm X}$  (z) for the two components of the DE. In particular, this equation does not imply that  $_{\rm D}$  =  $_{\rm D}$  (z) is positive de nite for all z because, after solving the model, the function  $!_{\rm e}$  =  $!_{\rm e}$  (z) may present singularities at certain values of z. The reciprocal relation expressing the elective EOS parameter in terms of the total DE density is

$$!_{e}(z) = 1 + \frac{1+z}{3} - \frac{1}{D} \frac{d_{D}}{dz}$$
 (2.17)

From (2.7) and (2.17) we get

$$_{\rm X} _{\rm X} = (1 + z) \frac{{\rm d}_{\rm D}}{{\rm d}z}$$
 (2.18)

which shows that the elective quintessence (d  $_{\rm D}$  =dz > 0) or phantom -like (d  $_{\rm D}$  =dz < 0) character of the XCDM model will be known once the sign of  $_{\rm X}$  and the sign of the density  $_{\rm X}$  of the cosm on eld are known. In particular, we note the curious fact that even if ! $_{\rm X}$  < 1 the model could still electively look as quintessence-like provided we adm it the possibility that the cosm on eld can have negative energy-density ( $_{\rm X}$  < 0)<sup>6</sup>. In general

<sup>&</sup>lt;sup>6</sup>The possibility of having negative energy components has been entertained previously in the literature within e.g. the context of constructing asymptotically de Sitter phantom cosm ologies [52].

the XCDM model e ectively behaves as quintessence (resp. phantom DE) if and only if  $_{\rm X}$  and  $_{\rm X}$  have the same (resp. opposite) signs.

In the end we see that we have two coupled equations (2.8) and (2.12) for three unknowns (H (t); (t); x (t)). We need a third equation to solve the XCDM model. Here we could provide either a speci c m odel for X or one for . Since X represents a generic form of dynamics other than the cosm ological term (the scalar elds being just one among m any possible options), from our point of view it is more fundam ental to provide a model for . The simplest possibility is to assume = const: In this case the new model is a trivial extension of the standard CDM one, but even in this case it leads to interesting new physics (see scenario I, Section 5). However, in the general case could be a dynam icalquantity and a most appealing possibility is to link its variability to the renorm alization group (RG) [20]. Once the general principles of QFT in curved space-time (or in Quantum Gravity [47]) will determ ine the RG scaling law for , the dynam ics of X will be tied to the conservation law (2.8) in a completely model-independent way; that is to say, independent of the ultim ate nature of the cosm on entity. This will be true provided we adhere to the com m only accepted Ansatz that the total DE m ust be a conserved quantity independent of m atter. W hile we do not know for the moment what are the general principles of QFT in connection to the running properties of the cosm ological term in Einstein's equations, we have already som e hints which m ay be put into test. As a quide we will use the cosm ologicalRG model described in [23], based on the fram ework of [20, 46] within QFT in curved space-time. A more general RG cosm obgical model with both running G and running

can also be constructed within QFT in curved space-time, see Ref.[45]. However, for simplicity hereafter we limit ourselves to the case G = const:Brie y, the model we will use is based on a RG equation for the CT of the general form

$$(4)^{2} \frac{d}{d \ln} = \sum_{n=1}^{X^{4}} A_{n}^{2n} : \qquad (2.19)$$

Here is the energy scale associated to the RG running in cosm ology. It has been argued that can be identied with the Hubble parameter = H at any given epoch [20]. Since H evolves with the cosm ic time, the cosm obgical term inherits a time-dependence through its primary scale evolution with the renormalization scale  $\$  . Coe cients A  $_n$  are obtained after sum m ing over the loop contributions of elds of dierent m asses M  $_{\rm i}$  and spins  $_{\rm i}$ .  $M_{i}^{4 2n}$  [20, 46]. Therefore, for  $M_{i}$ , the series above The general behavior is  $A_n$ is an expansion in powers of the small quantities  $=M_i$ . Given that  $A_1$  $M_{i}^{2}$ , the heaviest elds give the dom inant contribution. This trait (\soft-decoupling") represents a generalization of the decoupling theorem in QFT { see [23] for a more detailed discussion. 10<sup>33</sup> eV the condition Now,  $since = H_0$  $M_{i}$  is amply met for all known particles, and the series on the r.h.s of Eq. (2.19) converges extremely fast. Only even powers of

= H are consistent with general covariance [23], barring potential bulk viscosity e ects in the cosm ic uid [53]. The n = 0 contribution is absent because it corresponds to term s /  $M_i^4$  that give an extrem ely fast evolution. A ctually from the RG point of view they are excluded because, as noted above,  $M_i$  for all known m asses. In practice only the rst term n = 1 is needed, with  $M_i$  of the order of the highest m ass available. W e m ay assume that the dom inant m asses M<sub>i</sub> are of order of a high m ass scale near the P lanck m ass M<sub>P</sub>. Let us de ne an e ective m ass M as the total m ass of the heavy particles contributing to the -function on the r.h.s. of (2.19) after taking into account their multiplicities  $a_i$  [23]:

$$M \stackrel{v_{u}}{\underset{i}{\overset{u}{\overset{v}{\overset{}}}}}_{i} \frac{X}{a_{i}M_{i}^{2}} : (2.20)$$

W e introduce (as in [23]) the ratio

$$= \frac{M^2}{12} \frac{M^2}{M_p^2} :$$
 (2.21)

Here = 1 depending on whether bosons or ferm ions dom in their loop contributions to (2.19). Thus, if the elective mass M of the heavy particles is just  $M_p$ , then takes the canonical value  $_0$ , with

$$_{0} \quad \frac{1}{12}$$
 ' 2:6 10<sup>2</sup>: (2.22)

We cannot exclude a priori that can take values above (2.22) if these multiplicities are very high. Under the very good approximation n = 1, and with = H, Eq. (2.19) abridges to [23]

$$\frac{d}{d\ln H} = \frac{3}{4} M_{P}^{2} H^{2} :$$
 (2.23)

Equation (2.23) is the sought-for third equation needed to solve our cosm ological model. Its solution is

$$= c_0 + c_1 H^2$$
; (2.24)

with

$$c_0 = {}^0 {} \frac{3}{8} M_P^2 H_0^2; \quad c_1 = \frac{3}{8} M_P^2; \quad (2.25)$$

where H = H (t) is given by (2.12). Notice that this result gives some theoretical basis to the original investigation of the possibility that  $H^2$  (equivalently,  $H^2 M_p^2$ ) [1] at the present epoch. However, in our case rather than a law of the type  $H^2 M_p^2$  we have  $H^2 M_p^2$ , and the variation around the reference value is controlled by a RG equation.

#### 3. A nalytical solution of the XCDM model

U sing (2.8) (2.12), (2.14) and (2.23) we can present the relevant set of equations of the XCDM model in terms of the cosm ological redshift variable z as follows:

$$\frac{d}{dz} + \frac{d}{dz} = \frac{x + x}{1 + z};$$

$$\frac{d}{dz} = \frac{3}{8} M_{P}^{2} \frac{dH^{2}}{dz};$$

$$\frac{dH^{2}}{dz} = \frac{8}{3} \frac{G}{3} - \frac{m + x + x}{1 + z} + 2H_{0}^{2} \frac{0}{K} (1 + z);$$
(3.1)

The latter can be replaced by Friedmann's equation (2.12) at convenience. Here  ${}^0_K = k = H_0^2$  is the space curvature term at the present time.

Equations (3.1) must be solved for (H;  $_{\rm X}$ ; ), where  $_{\rm m}$  is known from Eq.(2.15). Instead of ;  $_{\rm X}$  we will use

$$(z) = \frac{(z)}{\underset{c}{\overset{0}{\overset{}}{_{c}}}}; \qquad x = \frac{x(z)}{\underset{c}{\overset{0}{\overset{}{_{c}}}}}; \qquad (3.2)$$

where  $_{\rm C}^{0} = 3H_{0}^{2} = 8$  G is the critical density at present. We also de ne

$$_{m}(z) = \frac{m(z)}{0}; \quad _{K}(z) = {}^{0}_{K}(1+z)^{2}:$$
 (3.3)

From these equations we can derive the following di erential equation for  $_{\rm X}$  :

$$\frac{d_{X}}{dz} (1) \frac{X}{1+z} = \frac{m}{1+z} 2 {}_{K}^{0} (1+z):$$
(3.4)

We can solve it for  $_X$  exactly, even if  $!_X$  (hence  $_X$ ) is an arbitrary function of the redshift. The result is the following:

where

$$p(z) = \frac{x (1)}{1 + z};$$

$$q(z) = \int_{m}^{\infty} \frac{\frac{0}{m}}{\frac{0}{x}} (1 + z)^{m} + 2 \frac{\frac{0}{K}}{\frac{0}{x}} (1 + z) : \qquad (3.6)$$

Notice that if = 0 then is strictly constant, Eq. (3.4) reduces to Eq. (2.9) and  $_X$  (z) becomes self-conserved, as expected. If, in addition,  $!_X = \text{const.}$  then (3.5) collapses at once to

$$x(z) = \int_{x}^{0} (1+z)^{x};$$
 (3.7)

which is of course the solution of (2.9) for constant  $_X$ . This situation is the simplest possibility, and we shall further discuss it in Section 5 as a particular case of our more general framework in which the two components of the DE are dynamical and interacting with one another. The next to simplest situation appears when € 0 (still with  $!_X = \text{const.}$ ) because then there is an interaction between the two components of the DE and these components can be treated as barotropic uids. In such case we can work out the integrals in (3.5) and obtain a non-trivial fully analytical solution of the system (3.1) for arbitrary spatial curvature. The nal result can be cast as follows:

$$\frac{H^{2}(z)}{H_{0}^{2}} = \frac{0}{1} + F(z);$$

$$(z) = \frac{0}{1} + F(z);$$

$$x(z) = (1)F(z) = \frac{0}{m}(1+z)^{m} + \frac{0}{K}(1+z)^{2};$$
(3.8)

$$F(z) = \frac{\binom{0}{m}\binom{m}{m} \binom{x}{x}}{\binom{m}{x}\binom{1}{x}} (1+z)^{m} \frac{\binom{0}{K}\binom{x}{x}\binom{2}{2}}{2\frac{x}{x}\binom{1}{x}} (1+z)^{2} + \frac{\binom{1}{m}\binom{0}{m}\binom{m}{m}\binom{m}{x}}{\frac{m}{x}\binom{1}{x}} + \frac{\binom{0}{K}\binom{x}{2}}{2\frac{x}{x}\binom{1}{x}} (1+z)^{x} (1-z)^{2}$$
(3.9)

The solution above corresponds to the matter ( $_m = 3$ ) or radiation ( $_m = 4$ ) dom inated eras. The expansion rate for the XCDM model in any of these eras can be expressed as

$$H^{2}(z) = H_{0}^{2} \qquad {}_{m}^{0}(1+z)^{m} + {}_{K}^{0}(1+z)^{2} + {}_{D}(z) ; \qquad (3.10)$$

where  $_{D}(z) = _{D}(z) = _{C}^{0}$  is the total DE energy density in units of the current critical density. From the previous form use the latter can be written in full as follows:

Let us nally derive the generalized form of the \cosm ic sum nule" within the XCDM model. From (3.11) we can readily verify that for z = 0 we have  $_{D}(0) = 1 {\ M}^{0} {\ K}^{0}$ . This renders the desired sum nule satistic ed by the current values of the cosm ological parameters in the XCDM:

 ${}^{0}_{M} + {}^{0}_{D} + {}^{0}_{K} = {}^{0}_{M} + {}^{0} + {}^{0}_{X} + {}^{0}_{K} = 1:$  (3.12)

The cosm ic sum rule can be extended for any redshift

$$\sim_{m} (z) + \sim_{X} (z) + \sim_{K} (z) + \sim_{K} (z) = 1;$$
 (3.13)

provided we de ne the new cosm ological functions

$$_{m}^{}(z) = \frac{m(z)}{c(z)}; \quad (z) = \frac{(z)}{c(z)}; \quad _{X}^{}(z) = \frac{X(z)}{c(z)}; \quad _{K}^{}(z) = \frac{k}{H^{2}(z)}(1+z)^{2}; \quad (3.14)$$

with  $_{c}(z) = 3H^{2}(z)=8$  G the critical density at redshift z. These functions should not be confused with (3.2) and (3.3). We will, however, use more frequently the latter.

W e m ay ask ourselves: in which lim it do we recover the standard CDM m odel? W e rst notice that for = 0 the function (3.9) dwarfs to

$$F(z) = {}^{0}_{m}(1+z)^{m} + {}^{0}_{K}(1+z)^{2} + {}^{0}_{X}(1+z)^{X} : \qquad (3.15)$$

where we have used (3.12). Then substituting this in (3.8) one can immediately check that the standard CDM model formulae are obtained from those of the XCDM model in the limit ! 0 and  $\frac{0}{X}$  ! 0, as could be expected.

with

# 4. Nucleosynthesis constraints and the evolution of the DE from the radiation era into the matter dom inated epoch

At tem peratures near 1M eV the weak interactions (responsible for neutrons and protons to be in equilibrium) freeze-out. The expansion rate is sensitive to the amount of DE, and therefore primordial nucleosynthesis (T 0:1 1M eV) can place stringent bounds on the parameters of the XCDM model. A similar situation was considered in the running cosm ological models previously studied in Ref. [23, 37]. In the latter, nucleosynthesis furnished a bound on the parameter de ned in Eq.(2.21) from the fact that the ratio of the cosm ological constant density to the matter density should be relatively small at the nucleosynthesis epoch, ( $=_m$ )<sub>N</sub> 1, of order 10% (see also [54]). This condition led to

< 0:1, which is e.g. amply satisfied by the natural value (2.22). However, in the XCDM model the total DE density is not just , but  $_{\rm D}$  given by (2.6), and moreover the dynam - ics of the cosm ological term here is not linked to the matter density (as in Ref.[23]) but to the cosm on density. Therefore, the appropriate ratio to be defined in the present instance is

$$r \quad \frac{D}{m} = \frac{+ \chi}{m} = \frac{+ \chi}{m} : \qquad (4.1)$$

Notice that for the at case (k = 0) this ratio is related to  $\sim_D \sim + \sim_X$  (cf. Eq.(3.14)) as follows:

$$\sim_{\rm D} = \frac{\rm r}{1+\rm r}$$
 (4.2)

Even if  $k \in 0$ , at the nucleosynthesis time the curvature term is negligible. Therefore the nucleosynthesis bounds on  $\sim_D$  of order 10% [54] are essentially bounds on r. Let us compute the ratio r in general and then evaluate it at nucleosynthesis. For convenience let us use the function (3.9) and express the result as

$$r(z) = \frac{\frac{0}{1-} + F(z)}{\frac{0}{m}(1+z)^{m}} \frac{0}{K}(1+z)^{2}}{\frac{0}{m}(1+z)^{m}} :$$
(4.3)

It is easy to check that for z = 0 this equation reduces to the expected result

$$r_{0} r(0) = \frac{\overset{0}{-} + \overset{0}{x}}{\overset{0}{_{M}}} = \frac{\overset{0}{_{D}}}{\overset{0}{_{M}}} :$$
(4.4)

Let now  $z_N = T_0$  (0.1 M eV)=(2 10<sup>4</sup> eV) 10<sup>9</sup> be the typical cosm obgical redshift at nucleosynthesis time. Let also  $!_R = 1=3$  and  $_R = 4$  be the values of the parameters  $!_m$  and  $_m$  at nucleosynthesis (and in general in the radiation epoch). We can obviously neglect the rst (constant) term in the numerator of (4.3) at  $z = z_N$ , and as we have said also the contribution from the spatial curvature (which scales with two powers less of (1+z) as compared to the radiation density). A fler a straightforward calculation we obtain

$$r_{N} = r(z_{N})' \frac{F(z_{N})}{\frac{0}{R}(1+z_{N})^{4}} = r + R_{N}(z_{N})$$
(4.5)

where

$$r = \frac{1}{!_R} !_X + i_X$$
 (4.6)

with

$$(1 + \frac{1}{X});$$
 (4.7)

and we have de ned the function

$$R_{N}(z_{N}) = \frac{1}{\binom{0}{R}(1)} \frac{!_{R}!_{X}}{!_{R}!_{X}} \frac{!_{R}!_{X}}{!_{R}!_{X}} \frac{\binom{0}{K}}{\binom{0}{R}} \frac{1+3!_{X}}{1+3!_{X}} (1+z_{N})^{3(!_{X})} (1+z_{N$$

Here  ${}^0_R$  is the radiation density at present. The parameter defined in (4.7) will soon play an important role in our discussion. The \residual" function (4.8) will be totally harm less at nucleosynthesis provided the exponent of  $(1 + z_N)$  that goes with it is su ciently large (in absolute value) and negative, in which case  $R_N$  ( $z_N = 10^\circ$ ) will be negligible. We start with the condition that it be negative, which provides the constraint

$$!_{X} < \frac{1}{3}$$
: (4.9)

However, there is also the rst term on the r.h.s. of (4.5). This term does not decay with the redshift, it is constant and therefore must be small by itself. If we take the same condition as in [23] concerning the bound on the ratio of DE density to radiation density at nucleosynthesis, namely  $j_{\rm TN}$  j< 10%, we not the additional constraint

$$j_{r} j = \frac{1}{|_{R} |_{X} + |_{X} + |_{X}} < 0.1 :$$
 (4.10)

W e shall assume that the cosm on barotropic index lies in the interval

$$1 = 3 < \frac{1}{2} < 1 = 3 \quad (> 0); \tag{4.11}$$

with a small positive quantity. The upper limit is xed by requiring that X has at most quintessence behavior (i.e. excluding matter-radiation behavior); the lower limit is expected to be some number below (but around) 1 in order to accommodate a possible phantom -like behavior. From Eq. (4.11), and recalling that  $!_{\rm R} = 1=3$ , it is patent that the bound (4.10) just translates into a rough bound on itself:

$$jr j' j j = j (1 + \frac{1}{x})j < 0:1:$$
 (4.12)

U sing this relation and the condition (4.11) we see that the previous bound (4.9) is amply satis ed and the function (4.8) actually behaves as

$$R_N(z)$$
 (1 + z) ( < 2 3 ): (4.13)

This means that  $R_N(z_N = 10^9)$  will be completely negligible, as desired. Therefore, the two bounds from nucleosynthesis just reduce to one, Eq. (4.10), and we can simply set there  $jr_N j = jr j$ . We will use the exact bound (4.10) for our num erical analysis, but the approximate version (4.12) is useful for qualitative discussions.

In contrast to the nucleosynthesis bound obtained in R ef. [23] for the alternative scenario where the D E was composed only of a running cosm ological constant (in interaction with matter) we see that for the XCDM model it is not necessary to require that j j is small, but only the product of j jtim es  $j_X j$ . We also note that in the XCDM model for  $\notin$  0 there is an irreducible contribution of the DE to the total energy density in the radiation era, whose size is basically xed by the tolerance of the nucleosynthesis processes to the presence of a certain amount of dark energy. The existence of this residual constant contribution shows that in the XCDM model the presence of the DE component takes place at all epochs of the Universe evolution. It is therefore interesting to study what will be the evolution of this tiny (but not necessarily negligible) contribution in later times, in particular in the matter dom inated epoch, where  $!_m = 0$  ( $_m = 3$ ). Let us thus compute the ratio (4.1) in this epoch, and call it  $r_M$  (z). In this case we apply the full form ula (4.3), without neglecting any term, because z in the matter-dom inated epoch covers a range from

10<sup>°</sup> to (near) 1. The nalresult is:

$$r_{M}(z) = \frac{0}{(1-z)M} + \frac{0}{M} \frac{3}{(1+z)^{3}} + \frac{0}{M} \frac{3}{(1+3!X} + \frac{3}{3})(1+z) + \frac{1}{X} + R_{M}(z); \quad (4.14)$$

with

$$R_{M}(z) = \frac{1}{\binom{0}{M}(1-z)} \frac{1}{\frac{1}{X}} \frac{\binom{0}{K}}{\binom{0}{M}} \frac{1+3!_{X}}{1+3!_{X}} (1+z)^{3(!_{X}-z)}$$
(4.15)

It is easy to check that for z = 0 the expression (4.14) shrinks just to (4.4). For general z we see that the rst term on the r.h.s. of (4.14) goes like  $(1 + z)^{-3}$  and hence evolves fast with the expansion and is unbounded for z ! 1. The second term (the curvature dependent term) evolves much more slow ly, namely as  $(1 + z)^{-1}$  and it can be neglected to study the future evolution (also because  $\int_{K}^{0}$  is very small). The rising of r(z) with the expansion cannot be stopped in the standard CDM model because for it the ratio just reads

$$r_{M}(z) = \frac{0}{\frac{0}{M}(1+z)^{3}}:$$
 (4.16)

This particular result is of course recovered from (4.14) in the limit = 0 and  $_X^0 = 0$  (see Section 3). However, in the XCDM the presence of the non-trivial function R<sub>M</sub> (z)  $(1 + z)^{3(!_X)}$  is crucial as it allows the existence of both a stopping point,  $z_s$ , as well as of an extrem um of the function (4.14) at som e z =  $z_m a_x$  during the future Universe evolution. We will study the relationship between these two features in the next section and we will see that the stopping condition is correlated with this extrem um being a maximum. Here we will concentrate on the conditions of existence of this maximum of  $r_M$  (z).

Let us from now on restrict our considerations to the at space case, which is the most favored one. The redshift position  $z_{max}$  of the maximum can be worked out from Eq.(4.14). The result is the following:

$$1 + z_{max} = \frac{0}{!_{X} ( \frac{0}{X} + \frac{0}{M} ) (1 \ ^{0})} \xrightarrow{\frac{1}{3(1 + !_{X})}} (4.17)$$

The nature of this extrem um is obtained by working out the second derivative of r(z) at  $z = z_{m ax}$ . We nd

$$r^{(0)}(z_{m ax}) = \frac{3 x}{(1 + z_{m ax})^5} \frac{0}{\frac{0}{M}}; \qquad (4.18)$$

where  $z_{max}$  is given by (4.17). A su cient condition for the extremum to be a maximum is that

$$_{\rm X}$$
 <sup>0</sup> < 0: (4.19)

The height of the maximum,  $r_{max} = r(z_{max})$ , is the following:

$$r_{m ax} = \frac{1}{(1 + z_{m ax})^3} \frac{0}{\frac{0}{M}} \frac{1 + \frac{1}{X}}{\frac{1}{X}} + \frac{1}{\frac{1}{X}}; \qquad (4.20)$$

where the last term on the r.h.s. is negligible.

Notice that the aforem entioned maximum can only exist in the future (or at present), but not in the past. Its existence in the past would be incompatible with the experimentally conmed state of acceleration of the Universe that started in relatively recent times. To prove this, one can show that the acceleration Eq. (2.13) can be written in terms of the ratio (4.1) and its derivative  $r^{0}(z)$  with respect to redshift as follows. We extend the Friedmann's equation for k = 0 in the form  $H^{2} = (8 \text{ G}=3)(1 + r)_{m}$ . Then we dimensioned in the maximum can only exist.

$$H = \frac{4 G}{3} (1 + r) m \frac{r}{H} m; \qquad (4.21)$$

where use has been made of the equation of continuity (2.3). With the help of these equations we compute  $a=a = H_{-} + H^2$ :

$$\frac{a}{a} = \frac{4 G}{3} (1 + 3!_m)(1 + r(t)) \frac{r(t)}{H} m$$

$$= \frac{4 G}{3} (1 + 3!_m)(1 + r(z)) + (1 + z)r^0(z) m; \qquad (4.22)$$

where  $r^{0}(z) = dr(z)=dz$ . The last equation shows that if the maximum could take place at some point  $z = z_{1} > 0$  in the recent past, then any z in the interval  $0 < z < z_{1}$  would satisfy  $r^{0}(z) > 0$ , and then Eq. (4.22) would immediately imply a < 0, which is incompatible with the known existence of the acceleration period in our recent past (q.e.d.).

Therefore, the maximum will in general lie ahead in time. A fter surpassing  $z = z_{max}$  into the future, the ratio (4.14) drops fast (in redshift units) to  $r_M(z_s) = -1$ , where  $z_s$  can be relatively close to -1. At this point <sub>D</sub> takes the negative value <sub>D</sub>  $(z_s) = -\frac{0}{M} (1 + z_s)^3$ , with  $j_D(z_s)j = -\frac{0}{D}$ . From the previous considerations it is clear that the maximum (4.17) can only exist for

$$\frac{1}{!_{X} ( { 0 \atop X} + { 0 \atop M} ) (1 \ 0 )} > 0:$$
 (4.23)

We point out that if the cosm on X would behave as another pure cosm ological term (namely  $!_{X} = 1$ ) then = 0 and the maximum (4.17) would not exist. On the other hand, for = 0 then again = 0, and for  $\frac{1}{3} \in 1$  the maximum still exists and is located at

$$1 + z_{m ax} = \frac{0}{\frac{1}{x}} \frac{1}{x}$$
 (= 0): (4.24)

Since  $!_X < 0$  this enforces  $^0$  and  $^0_X$  to have opposite signs.

The various scenarios will be further discussed in the next section from a more general point of view, where we will link the conditions for the stopping of the Universe's expansion with the conditions of existence of the maximum of (4.14) before reaching the turning point. The presence of these two points is a central issue in our discussion of the cosm ological coincidence problem within the XCDM . The num erical analysis displaying these features is presented in Section 7. But before that, let us take a closer look to the analytical results and their interpretation.

#### 5. Cosmological scenarios in the XCDM model. Autonomous system.

For a better understanding of the solution that we have found in Section 3 it will be useful to look at the set of equations (3.1) from the point of view of the qualitative m ethods for system s of di erential equations. This should help in the interpretation of the num erical analysis perform ed in Section 7. A sam atter of fact, we will end up by solving quantitatively the problem with this alternate m ethod and use it as a cross-check. Again it will simplify our analysis if we assume that the cosm on is a barotropic uid with  $!_X = \text{const.}$  Let us introduce the convenient variable

$$= \ln(1 + z)$$
: (5.1)

In this variable the rem ote past (t = 0) lies at = 1 whereas the rem ote future (t = 1) is at = +1. In the previous section we have solved the XCDM cosm obgicalm odelexactly for any value of the spatial curvature, but in practice we will set the curvature parameter  ${}^{0}_{K}$ to zero to conform with the small value suggested by the present observations [3, 5]. This will allow us to deal with the basic set of equations (3.1) as an autonom ous linear system of di erential equations in the variable (5.1). Indeed, after a straightforward calculation we nd

$$\frac{d_{X}}{d} = [m + (1)_{X}]_{X} m + m_{c};$$

$$\frac{d_{d}}{d} = (m_{X})_{X} + m_{c};$$

$$\frac{d_{c}}{d} = (m_{X})_{X} + m_{c};$$
(5.2)

where we have de ned  $_{c}(z) = _{c}(z) = _{c}^{0}$ . Notice that by virtue of (3.13)

$$_{m}(z) + (z) + _{X}(z) = _{C}(z)$$
: (5.3)

W e have actually used this equation to eleminate m from (5.2). The matrix of the system (5.2) has zero determinant. The eigenvalues read

$$_{1} = _{X} (1); _{2} = _{m}; _{3} = 0:$$
 (5.4)

The corresponding eigenvectors (up to a constant) are

$$v_{1} = \begin{bmatrix} 0 & 1 & 0 & 1 & 0 & 1 \\ 1 & C & B & \frac{m}{2} & C \\ 0 & A & ; & v_{2} = \begin{bmatrix} 0 & m & x \\ 0 & A & ; & v_{3} = \begin{bmatrix} 0 & 1 \\ 0 & C \\ 0 & A & ; & v_{3} = \begin{bmatrix} 0 & 1 \\ 0 & C \\ 0 & A & ; & v_{3} = \begin{bmatrix} 0 & 1 \\ 0 & C \\ 0 & A & ; & v_{3} = \begin{bmatrix} 0 & 1 \\ 0 & C \\ 0 & A & ; & v_{3} = \begin{bmatrix} 0 & 1 \\ 0 & C \\ 0 & C \\ 0 & A & ; & v_{3} = \begin{bmatrix} 0 & 1 \\ 0 & C \\ 0 & C \\ 0 & A & ; & v_{3} = \begin{bmatrix} 0 & 1 \\ 0 & C \\ 0 &$$

1

If we de ne the colum n vector

$$( ) = \overset{X}{@} ( ) \overset{C}{A}$$

$$_{C} ( ) \qquad (5.6)$$

then the solution of the autonom ous system (5.2) reads

$$() = C_1 v_1 e^1 + C_2 v_2 e^2 + C_3 v_3;$$
(5.7)

with

$$C_{1} = \frac{1}{1} \qquad \frac{0}{m} \left( \frac{m}{m} \frac{X}{X} \right) ; \quad C_{2} = \frac{0}{m} \left( \frac{m}{m} \frac{X}{X} \right) ; \quad C_{3} = \frac{0}{1} : \quad (5.8)$$

0

The values of these coe cients are xed by the boundary condition

$$( = 0) = \begin{bmatrix} B & 0 & C \\ 0 & A & C \\ 0 & C & A \end{bmatrix}$$
 (5.9)

O ne can check that the solution obtained by this method is completely consistent with the one obtained in Section 3 for the at space case.

Once the solution is expressed in term softhe eigenvalues, as in (5.7), we can investigate the qualitative behaviour of the dynam ical system. Let us describe some possible scenarios for the phase trajectories. Let us recall that the cosm on barotropic index lies in the interval (4.11). Equivalently,

$$<_{\rm X} < 2 <_{\rm m}$$
 (>0): (5.10)

The scenarios that we wish to consider are mainly the ones that are compatible with the existence of a stopping point in the future Universe expansion. The reason for this is that if there is a stopping point then we can argue (see below) that it can provide an explanation for the cosm ic coincidence problem . O focurse, this \stopping point" is actually a \tuming point", meaning that the Universe ceases its expansion there, but it subsequently reverses its evolution (then contraction) towards the B ig C runch. Am ong the possible cosm ological scenarios let us remark the following:

I) 0 < x < 2 and = 0. In this case the two non-vanishing eigenvalues are both negative,  $_1 < 0$ ;  $_2 < 0$ , meaning that there is an asymptotically stable node. All phase trajectories of the system in vector space (5.6) become attracted (as ! 1) towards the vector node 0 1

$$I = \begin{pmatrix} B & 0 \\ 0 & C \\ 0 & A \end{pmatrix} : (5.11)$$

For  $^{0} > 0$  this xed point is obviously de Sitter space-time. However, if we further impose the condition  $^{0} < 0$ , the convergence to that node will be stopped because the third component of the vector solution (5.6),  $_{c}(z) = _{c}(z) = _{c}^{0} = H^{2}(z) = H^{2}_{0}$ , cannot become negative. The interpretation of this case is clear: we are in a situation where we have a quintessence cosm on entity X ( $1 < !_{X} < 1=3$ ), with density (3.7), superim posed on a strictly constant cosm ological term :

$$_{\rm D}(z) = {}^{\rm 0} + {}^{\rm 0}_{\rm X}(1+z)^{\rm X}$$
: (5.12)

The requirement  $^{0} < 0$  eventually stops the Universe expansion at some point in the future because the X density gradually diminishes with the cosm ic time and the r.h.s. of (3.10) becomes zero. We remark that the possibility that  $^{0} < 0$  should not be discarded a priori. Even though it is clearly unfavored by measurements within the standard CDM model [2, 3, 4, 5], it is perfectly possible within the XCDM whose generalized cosm ic sum rule (3.12) for at space reads

$${}^{0}_{M} + {}^{0} + {}^{0}_{X} = 1:$$
 (5.13)

For example, if we take the approximate prior  $_{M}^{0} = 0.3$  (typically from the LSS inventory of matter obtained from galaxy clusters analysis [4]), then a value  $^{0} < 0$  can be easily compensated for by a positive cosm on density at present:  $_{X}^{0} > 0$ . Notice that the measurements of distant supernovae and CMB should in principle be sensitive to the total DE content  $_{D} = + _{X}$ , and of course to the total matter content. Moreover, being  $_{X} > 0$  we see that  $^{0} < 0$  is compatible with the existence of the maximum of r(z) at  $z = z_{max}$  { cf. Eq.(4.19).

II)  $<_{\rm X}$  < 0 and = 0. Here the non-vanishing eigenvalues are of di erent sign:  $_1 > 0$ ;  $_2 < 0$ . It follows that (5.11) becomes a saddle point and the phase trajectories depart from it more and more with the evolution. Equation (5.12) still holds in this case, and for  $\frac{0}{X} > 0$  the cosm on density increases indensitely with the expansion. In fact, X behaves here as a standard phantom eld (cf. Fig.1) and produces a super-accelerated expansion beyond the norm alde Sitter expansion. In these conditions the Universe's evolution strips apart gravitationally bound objects (and ultim ately all bound system s), i.e. it ends up in a frenzy \Big R ip" [15]. However, if  $_{\rm x}^0 < 0$  the r.h.s. of (3.10) eventually becom es zero and the U niverse stops its expansion at some point in the future. We can also see these features in terms of Eq.(5.7). The sign of the coe cient C  $_1$  determ ines in this case whether there can be stopping  $(C_1 < 0)$  or not  $(C_1 > 0)$ . Since = 0 here, we have  $C_1 = 1$   $\begin{pmatrix} 0 \\ M \end{pmatrix} = \begin{pmatrix} 0 \\ X \end{pmatrix}$ and therefore it is the sign of  $\frac{0}{x}$  that controls the stopping along the lines mentioned above. Notice that although  $!_X < 1$ , the B ig R ip is in possible for  $\frac{0}{x} < 0$  $_{\rm X}$  (1 + 3! $_{\rm X}$ ) on the r.h.s. of (2.13) is negative, therefore the because the term cosm on in this instance actually collaborates with matter to enhance more and more the cosm ological deceleration until the Universe reaches a turning point. In this case the cosm on X acts as \Phantom M atter" (PM ), the only component of the DE that still preserves the SEC (see Fig1). We stress that even though X behaves as PM

here, the sign of the product  $_X _X$  is positive and hence the elective behavior of the XCDM model remains quintessence-like { see Eq.(2.18).

III)  $_X = 0$  and  $\in 0$ . Two eigenvalues are zero ( $_1 = _3 = 0$ ) and  $_2 < 0$ . One can check that the following node is the end point of all trajectories:

$$\begin{array}{c} 0 & & 1 \\ & & X + & 0 \\ \text{III} ( ) = \begin{pmatrix} B & 0 & & M \\ 0 & & M \\ 1 & & M \\ & 1 & M \\ \end{pmatrix} \begin{array}{c} 0 & & 1 \\ & M \\ & & M \\ \end{array}$$
(5.14)

This situation corresponds to e ectively having two variable \ 's", one is X (which has EOS parameter  $!_X = 1$ ) and the other is . Both \ 's" are variable because  $\epsilon = 0$ , but the sum (z) +  $_X$  (z) = const: i.e.  $_D$  (z) behaves as a strictly constant cosm ological term { cf. Eq. (2.8). W ith  $_M^0 < 1$ , there is no possibility for stopping the expansion under these circum stances, no matter how varies, because  $_c$  (z) (hence H  $^2$  (z)) remains always positive. A lthough this case is uninteresting for our purposes, it shows at least that there is no turning point in the Universe evolution if the cosm on has the exact EOS of a cosm ological term . In Section 4 we also proved that under these circum stances there is no maximum of  $r = _D = _m$  either. The Universe moves asymptotically towards an ever-expanding de Sitter phase characterized by an elective cosm ological constant given by  $_{}^0 + _X^0 = 1 _{}^0 > 0$ . We conclude that a necessary condition for the existence of a turning point in the XCDM model is that the cosm on EOS parameter is di erent from 1; in other words,  $_X = 0$  is to be excluded from Eq. (5.10). This will be understood in plicitly hereafter.

IV) 0 < x < 2 and < 1 (including of course < 0). As in case I above the two eigenvalues are both negative  $_1 < 0$ ;  $_2 < 0$  and there is a (-dependent) node onto which all phase trajectories are attracted, namely

For = 0,  $_{\rm IV}(0) = _{\rm I}$  and we recover the case I above. Again the attraction towards the node can be stopped under suitable conditions. In this case we have to require that

$$\frac{0}{1}$$
 < 0 )  $^{0}$  < < 1: (5.16)

Being  $_X > 0$  we see that this choice is compatible with the existence of the maximum at  $z_{max}$ , see Eq.(4.19). In contrast to scenario I, we nd that to achieve stopping it is not necessary that  $^0 < 0$ . This novel trait appears thanks to the non-vanishing interaction between the two components of the DE in the XCDM, which is gauged by the parameter { as seen from the rst two equations in (3.1). Therefore, we conclude that for quintessence-like cosm on we can have stopping of the expansion not only for  $^0 < 0$  but also for  $0 < ^0 < < 1$ .

V) 0 < x < 2 and = 1. In this case we have the same eigenvalues as in scenario III, but the situation is diment. The asymptotic node for the trajectories is

$$V_{V}(x) = \begin{bmatrix} B & 0 & 0 & 1 \\ 0 & M & (1 & X = m) \end{bmatrix} \begin{bmatrix} 0 & 1 & 0 \\ A & M & (1 & X = m) \end{bmatrix} \begin{bmatrix} 0 & 1 & 0 \\ A & (1 & X = m) \end{bmatrix}$$
(5.17)

U sing the sum rule (3.12) it is easy to see that for  $_{\rm X}$  = 0 this xed point coincides with (5.14) for = 1, as it should. In contrast to scenario III, in this case the stopping is in principle possible by requiring that the third component of (5.17) becomes negative. This condition yields

$$X < \frac{0}{M} \frac{1}{m} m$$
 : (5.18)

Using  $_{\rm M}$  = 3 for the matter-dominated epoch and the prior  $_{\rm M}^0$  = 0.3, we nd  $_{\rm X}$  < 7 (i.e.  $!_{\rm X}$  < 1.33) to achieve stopping. This would be no problem, were it not because the nucleosynthesis constraint derived in Section 4 forbids that the product j  $_{\rm X}$  j is too large as in the present case. So this scenario is actually ruled out by nucleosynthesis considerations.

VI) 0 < x < 2 and > 1. Here one eigenvalue is positive and the other negative  $(_1 > 0; _2 < 0)$  as in scenario II. Therefore the point (5.11) is again a saddle point from which all trajectories diverge as ! 1. This runaway, how ever, can be stopped provided  $C_1 < 0$  in (5.7). Indeed, since the eigenvector  $v_1$  de nes a runaway direction the third component of (5.7) will eventually become negative, which is the condition for stopping. In the absence of the nucleosynthesis constraint (4.12), the condition  $C_1 < 0$  would be a bit messy, but thanks to this condition we have in good approximation

$$C_{1} = \frac{1}{1} \frac{0}{1} \frac{0}{|_{M}(!_{m} |_{X})}{|_{m}(!_{X} + 1)} \frac{1}{1} \frac{0}{|_{M}(1)} \frac{0}{|_{M}(1)}$$
(5.19)

and

$$C_{2} = \frac{{}_{M}^{0} (!_{m} !_{X})}{!_{m} !_{X} + '} {}_{M}^{0} :$$
(5.20)

Thus, within this approximation, the stopping condition for this case is

$$C_1 < 0$$
 ()  $\frac{1}{1} < M_M^0$ ; (5.21)

where { de ned in (4.7) { is assumed to be small to satisfy the nucleosynthesis constraint. In the present instance, since we assume > 1 we have to compensate it with smallenough  $_{\rm X}$ . The condition (5.21) is satisfied by choosing

$$^{0} < 1 + (1) ^{0}_{M}$$
: (5.22)

This value could still perfectly lie in the preferred range of values for  $^{0}$  near the standard at CDM model, i.e.  $^{0}$  ' 0:7 [2, 3, 4, 5]. But of course with a dram atic

di erence: with this same value we can have turning point in the Universe evolution within the XCDM model. Combining the stopping condition (5.22) with the condition (4.19) for the existence of the maximum of r(z) under  $_X > 0$ , we see that we must have  $^0 < 1 + (1) \frac{0}{M} <$ , hence  $\frac{0}{M} < 1$ . Our usual prior for this parameter ( $\frac{0}{M} = 0.3$ ) autom atically guarantees it.

VII)  $<_X < 0$  and < 1. In this case we deal with phantom -like cosm on. The eigenvalue  $_1$  is positive. Therefore the point (5.11) is a saddle point, sim ilar to scenario VI. Again the stopping condition is (5.21). However, here < 1 and thus we have

$$^{0} > 1 (1)_{M}^{0}$$
: (5.23)

Using the prior  $0 < \frac{0}{M} < 1$  we nd

 $^{0}$  > 1  $^{0}_{M}$  (1  $^{0}_{M}$ ) > 0: (5.24)

As  $_X < 0$  the previous equation is compatible with (4.19), and so the simultaneous existence of the stopping and the maximum is guaranteed.

VIII)  $<_{\rm X} < 0$  and > 1. A gain we stick to phantom -like cosm on here. The eigenvalue  $_1$  is nevertheless negative. The trajectories are attracted to a node of the same form as (5.15). However, since > 1 in this case the stopping condition takes the form

$$\frac{0}{1}$$
 < 0 )  $^{0}$  > : (5.25)

On account of  $_X < 0$  this choice is compatible with the existence of the maximum at  $z_{max}$ , see Eq.(4.19).

These are the main scenarios we wanted to stand out. From the previous analysis it is clear that de Sitter space-time is not the common attractor for the family of cosm ological evolutions of the XCDM model, even in the absence of a turning point. Let us notice the following interesting feature: the signs of (z) and x (z) may change when we evolve from the past into the future. This can be easily seen from (5.7). For example, in scenario VI (where > 1), and requiring stopping ( $C_1 < 0$ ), we have

$$(z ! 1)' \quad C_{2} (1 + z)^{m} > 0;$$

$$(z ! 1)' \quad G_{1} (1 + z)^{x} (1^{-}) < 0;$$

$$(z ! 1)' \quad \frac{C_{2 m}}{m x} (1 + z)^{m} < 0;$$

$$(z ! 1)' \quad (1^{-}) \subseteq (1 + z)^{x} (1^{-}) > 0;$$

$$(5.26)$$

with  $C_2$  '  $_{M}^{0} > 0$ . We have also used  $_{m} > _{X}$  { see Eq.(5.10). The sign of the cosm ological term goes from positive in the past to negative in the future, and this is the physical reason why the Universe halts in this case. On the contrary the cosm on density in this same scenario is seen to be negative in the past and positive in the future. At the

turning point  $z_s$ , where the expansion rate H (z) vanishes, the sum  $_D(z) = (z) + _X(z)$  takes on the negative value

$$_{\rm D}(z_{\rm s}) = {}^{0}_{\rm M} (1 + z_{\rm s})^{3};$$
 (5.27)

and therefore it cancels against the matter contribution<sup>7</sup>. In contrast, in scenario VII (speci cally for the situation < 0) the sign changes of (z) and <sub>x</sub> (z) from the past to the future are just opposite to scenario VI, as can be easily checked from the form ulae above, so that here the cause for the stopping is actually attributed to the negative energy of the cosm on in the future (rather than to the e ect of a negative cosm ological term). These are two complementary situations. In both cases the cosm on eld (or the e ective entity it represents) has negative energy either in the past or in the future. It thus behaves in these cases as a phantom –like eld with negative energy, i.e. as Phantom M atter (cf. Fig. 1). However, as in scenario II above, the eld with eld to behavior of the XCDM m odel remains quintessence-like because  $x = \frac{x}{2} > 0$ .

6. Crossing the  $!_e = 1$  divide?

The recent analyses [13, 14] of the observational data in ply the possibility of an interesting phenom enon known as the crossing of the cosm ological constant boundary [15]. The essence of this phenom enon is that the parameter of the dark energy equation of state,  $!_e = !_e(z)$ at some positive redshift z = z attains, and even trespasses, the value  $!_e(z) = 1$ , i.e. the function  $!_{e}(z)$  crosses the cosm obgical constant divide ! = 1. Som e analyses of the cosm ological data mildly favor the transition from the quintessence-like to the phantom like regim e with the expansion at a sm all positive redshift of order 1. Let us recall from the analysis of R ef. [37, 38] that in m odels with variable cosm obgical parameters we generally expect an elective crossing of the cosm obgical constant barrier at some point near our time (whether in the recent past or in the near future). This crossing actually refers to the e ective EOS parameter  $!_e = !_e(z)$  associated to the model description in the e ective \DE picture" [38], where the DE is self-conserved. This picture is in contradistinction to the original cosm ological picture where is either exchanging energy with matter or is varying in combination with Newton's gravitational constant G [38]. Of course in the original picture ! = 1, whether is strictly constant or variable. The crossing, therefore, is visible only in the DE picture, which is the one assumed in the common parametrizations of the DE, and therefore the one used in the analysis and interpretation of data.

W hat is the situation with the XCDM model? In the present instance we do not necessarily expect such crossing. The reason is that the XCDM model is not a pure model (variable or not) due to the presence of the cosm on; in fact, and X form a non-barotropic DE uid with !<sub>e</sub> € 1 from the very beginning. For this reason the XCDM model does not necessarily follow the consequences of the theorem [38]. It may

<sup>&</sup>lt;sup>7</sup>A swamed in Sect. 2 the form al structure of (2.16) should not lead us to think that  $_{\rm D}$  =  $_{\rm D}$  (z) remains necessarily positive in this model for the entire history of the Universe. The elective EOS parameter  $!_{\rm e} = !_{\rm e}$  (z) of the XCDM model (2.7) is actually singular at a point  $z_0 > z_{\rm s}$  (i.e. before stopping) where  $_{\rm D}$  ( $z_0$ ) = 0.0 f course this is a spurious singularity because all density functions remain nite at  $z = z_0$ . A fler that point (i.e. for  $z_{\rm s}$  6 z <  $z_0$ ) we have  $_{\rm D}$  (z). 0, and at z =  $z_{\rm s}$  we have (5.27) exactly.

exhibit crossing of  $!_e = 1$ , but it is not absolutely necessary. As a matter of fact, in certain regions of the parameter space there is no such crossing at all, but in other regions there is indeed crossing. In the following we concentrate again only on the at space case. We shall prove next that whenever there is crossing of  $!_e = 1$  within the XCDM model it can only be of a speci c type in order to be compatible with the existence of a turning point. Speci cally, the crossing should go from phantom -like behavior in the past into quintessence-like behavior at present or in the future. It can never be the other way around (if a turning point in the Universe evolution must exist).

The proof goes as follows. From Eq.(2.7) we have  $(1 + !_e)_D = (1 + !_X)_X$ . The explicit solutions for the individual DE densities  $_D$  (z) and  $_X$  (z) found in Sections 3 and 5 { see e.g. Eq.(3.8) { reveal that these functions are nonsingular for nite values of the scale factor, i.e. for the redshift values in the entire range 1 < z < 1. Therefore, in order to have  $!_e(z) = 1$  at the transition point z = z, the cosm on density must vanish at that point:  $_X$  (z) = 0. The explicit expression for  $_X$  (z) =  $_X$  (z)=  $_C^0$  (cf. Eq.(3.8)) can be rearranged in the form

$$\frac{x (z)}{0} = (1 + b) (1 + z)^{x (1)} b(1 + z)^{m};$$
  
= b(1 + z)<sup>m</sup>  $\frac{1 + b}{b} (1 + z)^{x (1)} 1;$  (6.1)

where

$$b = \frac{(1 + !_m)}{1 + !_m (1 + !_X)(1)} \frac{\frac{0}{m}}{\frac{0}{X}} = \frac{(1 + !_m)}{!_m !_X + \frac{0}{M}} \frac{\frac{0}{m}}{\frac{0}{X}} :$$
(6.2)

For = 0 it is patent that the expression (6.1) shrinks to (3.7) and it does never vanish for z > 1. In contrast, for  $\frac{1}{2}$  0 the two terms in (6.1) may conspire to produce a zero. From the structure of x(z) it is clear that x(z) can have at most one zero in the entire interval 1 < z < 1, namely at z = z given by

$$1 + z = \frac{b}{1 + b} \xrightarrow{\frac{1}{x^{(1-)} - m}} :$$
 (6.3)

Consequently, the crossing of the  $!_e = 1$  line can happen at most at one value in this redshift interval. Let us now concentrate on the case when the DE evolves with the expansion of the universe from the quintessence regime into the phantom regime at some positive redshift z. In this case for z > z we have  $!_e > 1$  whereas for z < z we have  $!_e < 1$  and the present value of  $!_e$  is phantom -like, i.e.  $!_e(0) < 1$ . Since by assumption the crossing happened in the past at some z > 0, there can be no crossing in the future, since there is at most one crossing. It follows that in the future  $!_e$  remains below 1, and since the present DE density is positive values with the expansion of the Universe { see Eq. (2.16). Therefore the expansion rate H given by (2.12) will also keep grow ing forever, and hence no stopping is possible. This is tantam ount to say that  $!_e$  will exhibit no singularities in the future, which is a necessary condition to trigger stopping of the expansion.

W e conclude that this type of cosm ological constant boundary crossing is not com patible with the condition of stopping of the expansion (q.e.d.)

On the other hand the alternate transition from the phantom -like to the quintessencelike regime with the expansion of the Universe is characterized by  $!_{e}(0) > 1$ , for z > 0. This type of crossing in the past (z > 0) is perfectly compatible with the stopping condition, and we can ascertain analytically under what conditions it takes place. From Eq. (6.3) we see that in principle the crossing can only take place under one of the two following conditions:

(i) b>0 and 
$$_X$$
 (1 )  $_m$  < 0; or (ii) b< 1 and  $_X$  (1 )  $_m$  > 0: (6.4)

However, option (ii) is impossible because the restriction (4.11) on the range of  $!_X$  and the nucleosynthesis condition (4.12) in ply together that

$$_{\rm X}$$
 (1 )  $_{\rm m}$  = 3 (!  $_{\rm X}$  ! $_{\rm m}$  ) < 0: (6.5)

Hence we are left with the condition b > 0. From (6.2) we nally conclude that the desired crossing in the past will take place whenever  ${}^0_X$  and have the same sign:

$$\binom{0}{X} > 0; > 0)$$
 or  $\binom{0}{X} < 0; < 0):$  (6.6)

Furtherm ore, on comparing the condition for the existence of the crossing (6.3) with the stopping conditions listed in Section 5 we see that they are compatible. Explicit examples of this kind of crossing are illustrated in the num erical analysis of Section 7.

As stated above, some analyses of the cosm ological data mildly favor the transition from the quintessence-like to the phantom -like regime, which is opposite to the kind of behavior we nd for the present model (if the existence of both a transition point and a turning point is dem anded). However, the crossing phenom enon has never been established

m ly to date, and them ore recent analyses [14] cast som e doubts on its existence. A ctually, the sam e kind of analyses have open the possibility that the crossing feature, if it is there at all, can be of both types provided it is su ciently mild; that is to say, we can not exclude that in the recent past the Universe m oved gently (i.e. alm ost tangent to the  $!_e = 1$  line) from an elective phantom regime into an elective quintessence regime. In such case the average value of  $!_e(z)$  around z = z would stay essentially  $!_e = 1$  (therefore m in icking the standard CDM). Interestingly enough, the XCDM model can perfectly accome model is also perfectly come for the absence of any crossing at all while still maintaining a tuming point in its evolution.

# 7. Numerical analysis of the XCDM model

# 7.1 Param eter space

In the previous sections we have solved analytically the XCDM cosm obgical model and we have performed a detailed analysis of its analytical and qualitative properties. In

the present section we want to exemplify these properties by considering some numerical examples. In the rst place it is important to check that the region of parameter space that fulls all the necessary conditions is a signi cant part of the full parameter space of the XCDM model. The latter is in principle de ned by the following 5 parameters

$$\begin{pmatrix} 0 \\ M \end{pmatrix}; \begin{pmatrix} 0 \\ X \end{pmatrix}; (7.1)$$

However, we will take a prior on  ${}^0_M$  because the matter content of the Universe can be accounted for from (galaxy) clusters data alone [4], i.e. from LSS observations independent of the value of the DE m easured from , say, supernovae or CMB. The approximate current value is [4]:  ${}^0_M$  = 0:3. Moreover, since we want to restrict ourselves to the at space case ( ${}^0_K$  = 0), we not from the sum rule (3.12) that

$${}^{0}_{\rm D} = {}^{0} + {}^{0}_{\rm X} = 0.7:$$
 (7.2)

This choice of the cosm ological parameters will be implicit in all our numerical analyses. We can then take e.g.  $^{0}$  as an independent parameter. Thus in practice we are led to dealwith the basic three-dimensional parameter space

$$(^{0};!_{X};):$$
 (7.3)

It is on this smaller parameter space that we must impose the necessary conditions to de ne the \physical region" of our interest. These conditions are essentially three:

i) The nucleosynthesis bound (cf Section 4)

i.e. the condition that the DE density is su ciently sm all as compared to the matter density at the nucleosynthesis time;

ii) The stopping of the expansion, i.e. the condition of reaching a stopping point in the Universe evolution from which it can subsequently reverse its motion (see Section 5);

iii) The condition that the ratio of the DE energy density to the matter density { see Eq.(4.1) { is bounded and stays relatively small throughout the entire history of the Universe, say

$$\frac{r(z)}{r_0} < 10 \quad (1 < z < +1);$$
(7.5)

 $r_0$  being its present value (see Eq. (4.4) and Section 4 in general).

The \physical region" is defined to be the subregion of the parameter space (7:3) satisfying these three conditions at the same time. It is illustrated in the 3D -plot in Fig.2. In Fig.3 we can see the projection of the full 3D physical region onto three orthogonal planes  $^{0} = \text{const}$ ;  $!_{X} = \text{const}$ ; and = const; situated outside this region. It is also convenient to show cross-sections of the physical region, i.e. slices of the relevant volume

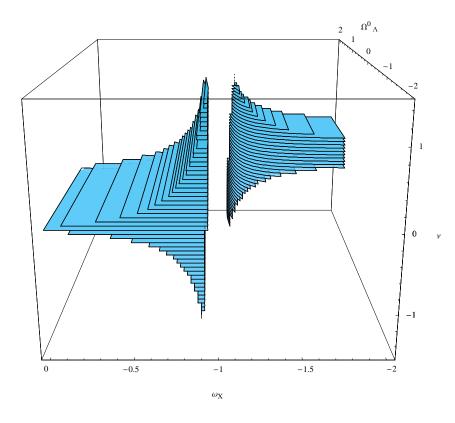


Figure 2: The 3D -dimensional \physical region" of the XCDM model, consisting of the subset of points (7.3) satisfying the three requirements: i) Nucleosynthesis bound (7.4), ii) Existence of a turning point in the Universe evolution, and iii) Ratio of DE density to matter density,  $r = _{D} = _{m}$ , under the bound (7.5) in the entire Universe lifetime.

for xed values of the other parameters, just to check that the physical region is not just form ed by a closed 2D -surface, but rather by a 3D -volum e contained in the space (7.3). In Fig.4 we show three slices  $^{0} = \text{const:}, !_{X} = \text{const:}$  and = const: for particular values of these parameters that illustrate this feature. We note that in Fig.3 we have allowed for  $!_{X}$  to be slightly out in the range (4.11), only for completeness. In fact the region that does not satisfy condition (4.11) is seen to become narrower the larger becomes  $!_{X}$ , and therefore it is rather restricted.

# 7.2 Expansion rate and e ective EOS

In Fig.5 we show the expansion rate H = H (z) of the XCDM model as a function of the redshift for given values of the parameters:  $!_X = 1.85$ ;  $^0 = +0.75$ ;  $= _0$ , where  $_0$  is de ned in (2.22). This selection of parameters corresponds to scenario VII in Section 5. Since Eq. (5.23) is fulled, there must be a stopping point ahead in time, which is indeed con med in Fig.5 where we see that H vanishes at some point in the future. As discussed in Section 5, the cause for the stopping in this case is actually attributed to the negative energy of the cosm on in the future (i.e. to the presence of \Phantom M atter" rather than to the e ect of a negative cosm ological term ). The presence of a stopping point

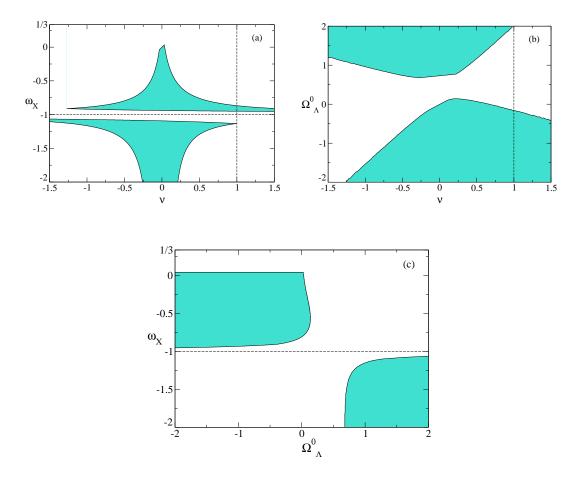


Figure 3: The projections of the 3D -dim ensional physical region of Fig.2 onto the three planes: (a)  $^{0} = const$ ; (b)  $!_{x} = const$ : and (c) = const:

in plies the existence of a maximum for the ratio between DE and matter densities, and this fact provides a natural explanation for the coincidence problem. In the present case the maximum exists because Eq. (5.24) is satisticed. Notice that the choice of parameters used in F ig.5 has the attractive property that the value of  $^{0}$  is very close to the current one in the standard CDM model. However, it should be remembered that in all numerical examples discussed in this section we have xed  $^{0}_{D}$  as in (7.2). This means that in the particular numerical example illustrated in F ig.5, the value of the cosm on density at present is rather small and negative:  $^{0}_{X} = 0.05$ .

Very in portant for the future program of cosm ological experiments [7, 8, 9] is the issue of the equation of state (EOS) analysis of the dark energy from the observational data. In the standard description of the DE, it is assumed that the DE consists of a self-conserved entity, or various entities of the same kind which produce a conserved total DE. As a particular case we have the standard CDM model, where the DE is just the constant . But we can also have simple quintessence models, with a single scalar eld or multicom ponent scalar elds [19, 27]. In the latter case one of the elds can be a (standard) phantom (cf. Fig.1) and this has been proposed as a mechanism to explain the crossing of

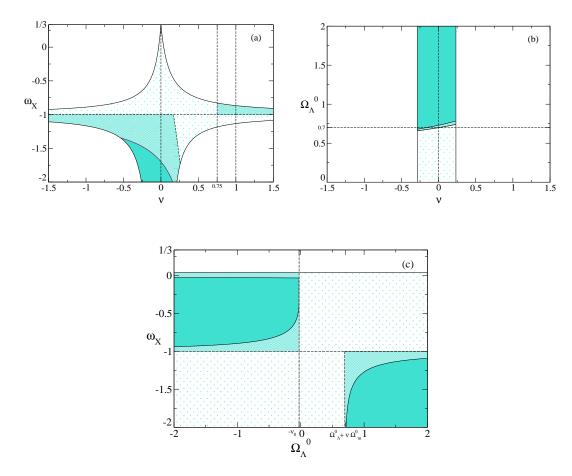


Figure 4: Dierent slices of the 3D volume representing the physical region, see Fig.2. The dotted areas full the nucleosynthesis condition. The shaded regions satisfy both the nucleosynthesis and stopping conditions. If we further require the condition (7.5) on the ratio  $r = _D = _m$ , we are left with the darkest shaded region. Slices shown in the gure: (a) Slice  $^0 = 0.75$ ; (b) Slice  $!_X = 1.85$ ; (c) Slice  $= _0$ , where  $_0$  is de ned in (2.22).

the cosm ological constant divide [15]. In practice the experim ental EOS

$$p_{D} = !_{exp D}$$
; (7.6)

has to be determ ined by observations. This equation will be confronted with the theoretical predictions of any given m odel. For the theoretical analysis it is convenient to consider the general notion of elective EOS of the DE [36], namely the EOS that describes dark energy as if it would be a single self-conserved entity without interaction with m atter. We write it as

$$p_{\rm D} = !_{\rm e}(z)_{\rm D};$$
 (7.7)

where  $!_e = !_e(z)$  is the theoretical EOS parameter or function in the elective DE picture, which is the one that should be compared with  $!_{exp}$  in (7.6). In the original model the DE could actually be a mixture of entities of very dilerent kind, as indicated in (2.1). This is indeed the case for the XCDM model where we have a non-barotropic mixture of cosm on and running cosm ological constant. From the explicit solution of the model obtained in

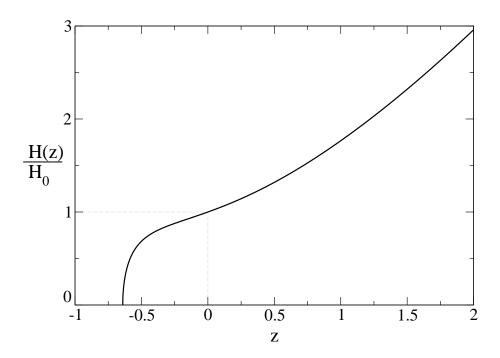


Figure 5: The Hubble function H = H (z) for the values of the parameters:  $!_X = 1.85$ ;  $^0 = 0.75$ ;  $= _0$ . This situation illustrates an example of Scenario VII (see Section 5). Condition (5.23) is satisfied and hence there is a stopping point in the future where H vanishes and the expansion of the Universe stops.

Section  $3 \text{ we can study the num erical behavior of the e ective EOS of the XCDM model, see Eq. (2.7).$ 

Before displaying our EOS results, we recall that the most recent W M A P data, in combination with large-scale structure and supernovae data, lead to the following interval of values for the EOS parameter [5]:

$$!_{\exp} = 1.06^{+0.13}_{-0.08} :$$
 (7.8)

This result is quite stringent, and it does not depend on the assumption that the Universe is at. However, it does depend on the assumption that the EOS parameter does not evolve with time or redshift. In this sense it is not directly applicable to the elective EOS of the

XCDM model. In general the experim ental EOS parameter  $!_{exp}$  need not be a constant, and one expects it to be a function of the redshift,  $!_{exp} = !_{exp}$  (z). Since this function is unknown, one usually assumes that it can be parametrized as a polynomial of z of given order. This is, how ever, inconvenient to t cosm ological data at high redshifts; say, data from the CMB. And for this reason other parametrizations have been proposed and tested in the literature [11, 12, 13]. As an example, consider the following one [13],

$$!_{e}(z) = !_{0} + !_{0}^{0} \frac{z}{(1+z)^{p}}; \quad (p = 1;2);$$
 (7.9)

where  $!_0^0 = (d!_e = dz)_{z=0}$ . The last parameter contemplates the possibility of a residual evolution of the DE even if  $!_0 = 1$ . Notice that the asymptotic behavior of  $!_e(z)$ 

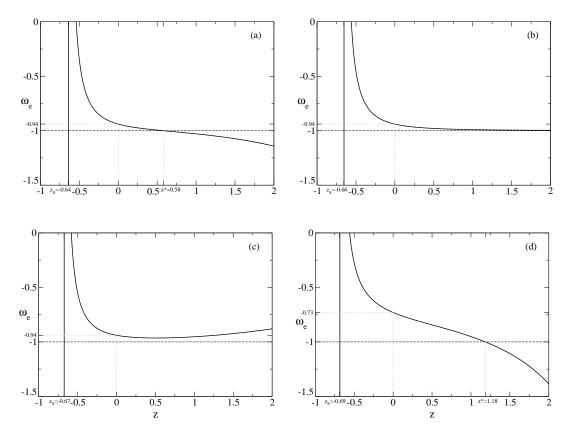


Figure 6: The elective EOS parameter of the XCDM model,  $!_{e}$  {de ned in Eq.(2.7) {, as a function of the cosm ological redshift, for di erent scenarios: (a)  $!_{X} = 1.85$ ;  $^{0} = 0.75$ ;  $= _{0}$ ; (b) As in (a) but for = 0; (c) As in (a), but for  $= + _{0}$ ; (d)  $!_{X} = 0.93$ ;  $^{0} = 2$ ; = +0.96.

in this parametrization is tamed: for p = 1 one has  $!_e(+1) = !_0 + !_0^0$ , and for p = 2,  $!_{c}$  (+1) =  $!_{0}$ . This kind of parametrizations can be useful for a simplified treatment of the data. However, in general one should not be misled by them . The underlying dark energy EOS can be more complicated and may not adapt at all to a given parametrization. In this respect it should be kept in m ind that there is also the possibility that the experimental EOS (7.6) is minicked by other form s of DE that look as dynamical scalar elds without being really so. This possibility has been demonstrated in concrete examples in [37] and further generalized in [38]. In particular, in the analysis of [37] it is shown that the \e ective EOS of a running cosm obgical model" can be analytically rather complicated; it does not adapt to the form (7.9) and nevertheless it provides a good qualitative description of the experimentally tted EOS from the data [11]. In the following we will show, with specic num erical examples, that the elective EOS of the XCDM model may account for the observed behavior of the DE in the redshift range relevant to supernovae experiments. In Section 7.4 we will show that even the asymptotic behavior of the XCDM model at very high redshifts (relevant to the CMB analysis) com pletely eludes the class ofm odels covered by simple parametrizations like (7.9). These parametrizations are, therefore, not modelindependent, and the ts to the dark energy EOS derived from them should be handled with care and due limitation.

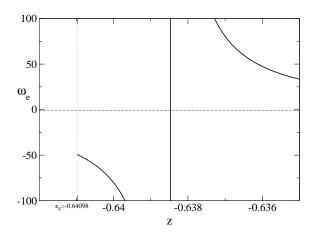


Figure 7: Detail of the discontinuity of the EOS function  $!_e = !_e(z)$  at a point  $z_0$ . 0:638 in the future, corresponding to case (a) of Fig. 6. At this point  $_D(z_0) = 0$ .

In Fig.6 we plot  $!_e = !_e(z)$  for the XCDM model as a function of z for some particular choices of the basic set of parameters (7.3) and within the typical accessible supernovae range [7]. On comparing these results with the experimental t (7.8) we should stress again that the latter is only valid for a strictly constant EOS parameter. Even so, scenarios (a)-(c) of Fig. 6 satisfy this bound already at 1 . Scenario (d) satis es it only at 2.5, but here  $!_e$  varies substantially with z.

All the plots in Fig. 6 exhibit a discontinuity at a certain point  $z_0$  in the future, before reaching the stopping point  $z_s$ . A magni ed view of this discontinuity for the case of Fig. 6a can be appreciated in Fig. 7. The discontinuity occurs when  $!_e$  changes sign at a point  $z_0$  where  $_D(z_0) = 0$ . At this point  $!_e(z_0)$  becomes unde ned, see Eq. (2.7). In a neighborhood  $z_0 = z_0$  "of the point  $z_0$  we have  $!_e(z_0) = 1$  for "! 0. The singularity is not a real one, because all density functions remain nite at that point, so its existence only reminds us that the description in terms of the EOS parameter is inadequate near that point.

Looking at Fig. 6 we can see diverse scenarios. For example, in Fig. 6a we have a concrete example of the scenario VII (with < 0) de ned in Section 5, the same one used in Fig.5, namely  $!_{\rm X} = 1.85$ ;  $^0 = 0.75$ ;  $= _0$ . It corresponds to have  $^0$  very near the standard CDM value with the parameter xed at the canonical value (2.22). At the same time the cosm on ekd, X, is phantom -like and it behaves as Phantom M atter in the future. We can also appreciate a mild transition of  $!_e$  from phantom to quintessence behaviour at some point z near past. This is the kind of possible transition we have foreseen analytically for the XCDM model in Section 6. We can check that the crossing condition (i) in Eq. (6.4) is satistically the transition is su ciently mild and the average of  $!_e$  around the transition point z is close to 1 (as it is indeed the case here) it cannot be excluded by the present data. Notice that the phantom regime starts to be signi cant only for z > 1.5 in this case. At the moment we do not have enough statistics on this region, and it is not obvious that we will ever have, at least using supernovae data alone. Recall

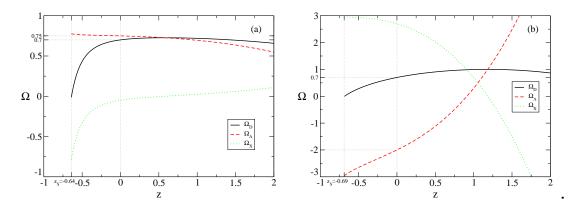


Figure 8: The total and individual DE densities,  $_{D} = _{D}(z)$ , = (z) and  $_{X} = _{X}(z)$  for two di event situations where the cosm on barotropic index is of phantom -type (!<sub>X</sub> < 1) and of quintessence-type (!<sub>X</sub> & 1) respectively: (a) !<sub>X</sub> = 1:85; <sup>0</sup> = 0:75; = <sub>0</sub>; (b) !<sub>X</sub> = 0:93; <sup>0</sup> = 2; = 0:96. The two examples correspond to cases (a) and (d) of Fig.6.

that SNAP [7] is scheduled to possibly reach up to z = 1:7, with a very m eager statistics foreseen around this high redhshift end. In this sense, a mild phantom behavior around that distant regions will be dicult to exclude; in particular, a kind of sm ooth transition of the type P hantom ! Quintessence (for increasing z) will always be a possibility to keep in mind. Notice that in all cases shown in Fig. 6 the value of  $!_e(z)$  at z = 0 is very close to 1, namely  $!_e(z) = 0.94$  in the rst three cases, and  $!_e(z) = 0.73$  in the last one. A swe have said, these values are su ciently close to 1 to be acceptable in the light of the recent data and the priors used to tit.

In Fig. 6b we display a situation corresponding to = 0. This is an example of scenario II in Section 5. In this case the cosm ological term remains strictly constant and the stopping of the Universe is due to the super-deceleration produced by the cosm on (mainly in the future time stretch). Again  $\frac{0}{x} < 0$ , but here the cosm on behaves as Phantom M atter for the entire span of the Universe lifetime. For = 0, we can see that in the past  $!_{e}$  approaches fast to 1 asymptotically. The reason for this can be seen e.g. in Eq. (5.26) { and more generally from (6.1) { which shows that in the asymptotic past the cosm on density  $_X$  (z) is proportional to . Figures 6c,d display other interesting situations. They constitute examples of scenarios V II and IV respectively (both with > 0). In particular, in Fig.6c the EOS parameter approaches  $!_e = 1$  for a long stretch of the accessible redshift range by SNAP, and therefore it m in ics a constant cosm ological term . This case is dierent from the one in Fig.6b, where is strictly constant but the DE is not; here the XCDM model behaves as the standard CDM model for su ciently large redshift. Finally, in 6d we have a situation where the cosm on is quintessence-like  $(!_X >$ 1) and nevertheless the e ective behavior of the total DE displays a transition from phantom to quintessence regime. Again we can check that the crossing condition (i) in Eq. (6.4) is satis ed.

## 7.3 Evolution of the DE density and its components

The behavior of the e ective EOS parameter ! e is related to that of the DE densities in

Eq. (2.7). The interaction of the cosm on and the cosm obgical term produces a curious e ect; namely, the evolution of the cosm on density,  $_X$ , does not follow the expectations that we would usually have for a uid X carrying a value  $!_X > 1$  or  $!_X < 1$  of its barotropic index. For a better understanding of the situation we have plotted in Fig.8a,b the total density  $_D$  (z), as well as the two individual components (z) and  $_X$  (z), for two particular cases: one with the same parameters as in Fig.6a (in which the cosm on has  $!_X < 1$  as if it were a standard phantom edd), and the other for the same e parameters as in Fig.6d (where the cosm on has  $!_X > 1$  as if it were a conventional quintessence edd). We can appreciate from these gures the sign changes of the various DE densities

with the Universe evolution. In particular, in Fig.8a the cosm on density appears to be

 $_{\rm X}$  > 0 in the intermediate past but it starts behaving as Phantom M atter (  $_{\rm X}$  < 0, cf. Fig.1) near our recent past and also at present, and this trend is enhanced in the future. In contrast, for the case of Fig.8b the X density changes fast from x < 0 to x > 0 at some point in the past (and stays so all the way into the future). Now, due to its interaction with the variable , the quintessence-type cosm on (!  $_{\rm X}$  & 1) of Fig.8b does not decay with the expansion; it actually grows fast as if it were a true phantom ! The overall result is that, thanks to the concomitant depletion of the density into the negative energy region (very evident in the gure), there is a net deceleration of the expansion and a nal arrival at the stopping point. Notice that, in contrast to the hectic evolution of the two (z) and  $_X$  (z), the total D E density  $_D$  (z) evolves quite slow ly. A di erent com ponent behavior is observed for the phantom -type cosm on  $(!_X < 1)$  in Fig.8a. In this case, rather than increasing rapidly with the expansion, the cosm on density actually decreases slow ly (it actually behaves for a while as standard quintessence) and then at som e future point near our time it \transmutes" into Phantom Matter and causes a fast deceleration of the expansion, with an eventual stopping of the Universe. In this case, the total DE density

 $_{\rm D}$  (z) again evolves very m iddly. The behaviors in Fig.8a,b are an immediate consequence of Eq.(2.18), which implies that the XCDM model electively behaves as quintessence if and only if  $_{\rm X}$  and  $_{\rm X}$  have the same signs, as it is indeed the case here.

Recall that in all cases considered in our numerical analysis the total DE density is normalized to (7.2) at z = 0, as can be checked in the examples presented in Fig.8. In this gure it is remarkable the stability of <sub>D</sub> (z) in the entire range relevant to SNAP experiments [7] both for small (Fig.8a) and large (Fig.8b). This is due to the nucleosynthesis constraint and to the small values of the cosm on parameters <sub>X</sub> and/or  $\frac{0}{X}$  in these examples. To see this, let us rst expand the total DE density (3.11) in the small parameter in rst order:

Next, expanding this equation linearly in z, the -dependence cancels and we nd a very simple result:

$$_{\rm D}$$
 (z) '  $_{\rm D}^{\rm 0}$  +  $_{\rm X}$   $_{\rm X}^{\rm 0}$  z : (7.11)

This expression coincides with the expansion, up to the linear term in z, of the function (5.12). The latter is the DE density for the = 0 case { see scenarios I and II of Section 5. Therefore, we arrive at the following remarkable result: due to the nucleosynthesis constraint, the DE density of the XCDM model behaves always (i.e. for any ) as in the

= 0 case in the region of small z < 1 (up to term s of order <sup>2</sup>). As a consequence the evolution of  $_{\rm D}$  with the redshift will be mild in this region provided  $_{\rm X}$  is small or  $_{\rm X}^0$ is small, or both. Since has dropped in the linear approximation (7.11), this result is independent of . Therefore, can be large (meaning j j 1) and still have a su ciently  $\land$  at" evolution of <sub>D</sub> (z) for z . 1<sup>8</sup>. We can appreciate particularly well this feature in the situation depicted in Fig.8a, where the cosm on energy density is very low (in absolute value) both in the interm ediate past and also near the present. Thus both the total DE density  $_{\rm D}$  (z) and the cosm ological term density, (z), remain virtually constant for a long period in our past and in our future – see the plateau  $_{\rm D}$  ' const: in Fig.8a. Although in this example the cosm on density,  $_{\rm X}$  , remains very small in our past and around our ), in the future  $\ _{\rm X}$  dives deeply into the P hantom M atter region and present (j<sub>x</sub> j eventually controls the fate of the Universe's evolution. So the cosm on density, which is negligible for the redshift interval relevant to SNAP measurements, does become important in the future and is nally responsible for the stopping of the Universe. Similarly, in Fig.8b we have a large value of around 1 and  $_{\rm D}$  stays also rather at. In this case the at behavior is due to x1. In both situations represented in Fig.8 the XCDM model m in ics to a large extent the standard CDM model.

Recall from Section 3 that in the limit of vanishingly small and  $^0_x$  the XCDM m odelboils down exactly to the standard CDM model. The result proven above, how ever, tells us som ething new : nam ely, if z is not too large (z. 1, still within m ost of the SNAP range), the coincidence between the two models can still be maintained under appropriate circum stances (sm all x and/or  $\frac{0}{x}$ ), even if  $\frac{1}{2}$  0, by virtue of the nucleosynthesis constraint on the parameter . Therefore, the following question is now in order. Under these circum stances, how can one possibly di erentiate between the two models in a practical way (e.g. using the future SNAP experiments)? The answer is straightforwardly simple: by looking closely at the EOS behavior which, contrary to the DE density, can be very sensitive to the value of ! In fact, the size and sign of can play a key role to m odulate the quintessence/phantom behavior e ectively developed by the XCDM model at moderate values of z accessible to experiment. The EOS behavior has been displayed in Fig.6, but the -sensitivity of this behavior can be much better appreciated in the comparative set of EOS curves shown in Fig.9, which have been performed for various values of (with both signs) and for xed values of the other parameters. For a cosm on of the  $\frac{1}{x} < 1$  type", we can see that a positive value of helps to lift the EOS curve into the quintessence region and, therefore, it helps to resemble m ore to some recent EOS analyses of the data, which seem to favor the existence of a mild quintessence regime in our recent past [11, 13]. For < 0 (and sm all), instead, the curve gently crosses the cosm ological constant divide and

<sup>&</sup>lt;sup>8</sup>This situation is in contradistinction to the RG model presented in Ref. [23], where the departure of the DE density ( density in that case) with respect to its constant value in the standard CDM model depends only on . In that model, we must have j j 1 if the DE evolution is to be mild.

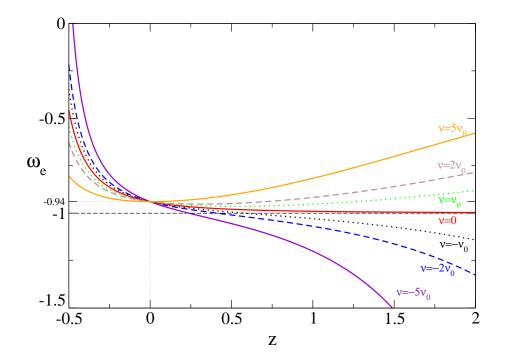


Figure 9: Comparison of the elective EOS parameter of the XCDM model,  $!_{e}$ , for xed values of  $!_{X}$  and  $^{0}$  ( $!_{X} = 1.85$ ,  $^{0} = 0.75$ , as in Fig.6a) and dimentivalues of in units of  $_{0}$ , Eq. (2.22). All curves give  $!_{e}(0) = 0.94$  at the present time.

plunges slow ly into the phantom regime at higher and higher z. For a  $\langle !_X \rangle = 1$  type" cosm on, instead, these features are opposite (cf. Fig.6d). Finally, for = 0 the curve stabilizes very rapidly (at increasingly high redshifts) along the at line  $!_e = 1$  and the XCDM model boks in this case essentially as the standard CDM both from the point of view of EOS behavior and constancy of the DE density. This is because  $_X < 0$  in Fig.9, meaning that  $_D(z)$ ! <sup>0</sup> for z su ciently deep in the past (see next section). But even in this case the elective EOS starts changing softly at some point near our past, and then steadily fast in the future, until it breaks into a singular (but spurious) behavior at a point  $z_0$  where  $_D(z_0) = 0$  and  $!_e(z_0)$  become sunde ned.

## 7.4 A sym ptotic regim e of the EOS in the past

Let us study the behavior of the e ective EOS in the asymptotic past, z = 1. This will help to substantiate the behavior of the num erical examples considered above and reveal additional features. From Eq. (6.1) we nd

$$x (z = 1) = \begin{cases} 8 \\ 0 \\ 0 \\ x \\ x \end{cases} (1 + z)^{x} for = 0; x < 0 \\ 0 \\ x \\ x \end{cases} (1 + z)^{x} for = 0; x > 0;$$
 (7.12)

where b is given by (6.2). Consider next the exact expression for  $_{\rm D}$  (z), given in (3.11). The asymptotic behavior of this expression in the past is

For com pleteness let us also quote

$$(z \quad 1) = \begin{cases} 8 \\ \gtrsim \frac{(! m \quad ! x)}{! m \quad ! x} & 0 \\ \vdots & 0 \end{cases} (1 + z)^{m} & (1 + z)^{m}; \text{ for } \neq 0 \\ m & (1 + z)^{m}; \text{ for } \neq 0 \end{cases}$$

$$(7.14)$$

We can indeed check out the predicted trends for the various DE densities on inspection of Fig.8. Substituting equations (7.12) and (7.13) into (2.7), and using (6.2), we not the corresponding asymptotic behavior of the elective EOS parameter in the past:

On the one hand the asymptotic results for  $!_e$  in the case = 0 were easily foreseeable from the structure of Eq. (2.7), because in this case (that is, in the absence of interaction between the cosm on and ) the growing and decreasing properties of the cosm on density strictly follow its canonical quintessence or phantom character in each case. In other words, for = 0 a cosm on carrying a phantom -type or quintessence-type  $!_X$  -label does properly behave as a standard phantom or quintessence, respectively. (Not so, how ever, when € 0, as we have seen!) On the other hand the asymptotic result for  $!_e$  in the case € 0 cam e a bit of a surprise. It im plies that at very high redshift the elective EOS of the DE in the XCDM model coincides with that of matter-radiation. This does not cause any harm to nucleosynthesis, for as shown by Eq. (7.13) the asymptotic DE density remains bounded by the constraint (4.10). This prediction of the XCDM opens the possibility that the CMB data could actually be blind to the EOS analysis of the DE. Indeed, as we have mentioned above the CMB ts usually assume parametrizations of the form (7.9) and the like. In general one replaces Eq. (2.16) into the expansion rate (3.10) to get (for  $\frac{0}{K} = 0$ )

$$H^{2}(z) = H_{0}^{2} \qquad \underset{m}{\overset{0}{}} (1+z)^{m} + \underset{D}{\overset{0}{}} \exp 3 \frac{Z^{2}}{_{0}} dz^{0} \frac{1+!_{e}(z^{0})}{1+z^{0}} \qquad : \qquad (7.16)$$

W hatever it be the \well-behaved" param etrization assumed for  $!_e$  at high redshift, if it leads to powers of 1 + z in the function H = H(z), the fact that z' 1100 for the CMB

analysis will unavoidably provide a t of  $!_e$  very close to 1. For example, in the case of Eq. (7.9) for p = 1, we nd

$$H^{2}(z) = H_{0}^{2} \qquad {}^{0}_{m}(1+z)^{m} + {}^{0}_{D}(1+z)^{3(1+!_{0}+!_{0}^{0})} \exp \qquad 3!_{0}^{0}\frac{z}{1+z} \qquad : (7.17)$$

This equation reduces to the standard CDM one for  $!_0 = 1; !_0^0 = 0$ , as expected. At the same time it is clear that thing data at very high redshift (e.g. CMB data) with (7.17) will naturally convey  $!_e' = 1$  { if one wants to match at the same time the LSS and supernovae data both suggesting that  $^0_D$  is of the same order as  $^0_M$ . Therefore, nding  $!_e' = 1$  from (7.17) can be an intrinsic bias or artifact of the parametrization itself.

In contrast, if the underlying theory of the DE would exhibit a behavior of the XCDM type (7.15), the CMB data could not be sensitive to the EOS parameter in its conventional form and the observations should be interpreted in a diement way. Namely, the canonical result  $!_e$  ' 1 could only be derived for \small" or intermediate redshift of the order of the distant Type Ia supernovae, where the XCDM model can resemble to a large extent the standard CDM. In the new scenario the result (7.15) for  $\frac{6}{3}$  0 could still be detected by observing a \mass renorm alization" e ect of the cosm ological parameter  $\frac{0}{m}$  when comparing the two sets of results for small and high redshifts, i.e. when comparing supernovae data ts with CMB ts. Indeed, substituting (7.13) in (3.10) one gets, at very high redshift (neglecting the curvature term) <sup>9</sup>:

$$H^{2}(z) ' H^{2}_{0} m^{0} (1+z)^{m}$$
 (7.18)

where the \renorm alized" cosm ological m ass param eter is:

$${}^{\circ}_{m}^{\circ} = {}^{\circ}_{m}^{\circ} 1 \frac{1}{!_{m} !_{X} + } :$$
 (7.19)

The relative di erence  $j_m^{0} = m_m^{0}$  between the two determ inations of  $m_m^{0}$  is just given by the nucleosynthesis constraint on the parameter  $r = m_{D} = m_{m}$ , see Eq. (4.10). Thus it could lead to a measurable 10% e ect that would provide a distinctive signature of the model. There is nothing odd in the DE behaving this way; the DE density (7.13) is still there all the time even though the conventional EOS analysis could m iss it. In this case one m ust resort to a di erent interpretation which m ay lead to its determ ination.

Let us also note that since  $!_m > 0$ , then in those ( $\le 0$ ) cases where there is a crossing point z from phantom into quintessence regime there must necessarily be a point in the past where  $_D$  becomes zero and changes sign. This produces another spurious singularity in the function  $!_e$ . (Recall from Section 6 that we cannot have more than one crossing point z .) In this case the evolution of  $!_e$  from the asymptotic regime  $!_e(z = 1)' !_m > 0$  up to the singularity, is such that  $!_e$  stays above 1. A fler the fake singularity is crossed towards z = z, the value of  $!_e$  emerging from it is smaller than 1, and remains so until reaching the crossing point z where again  $!_e$  becomes larger than 1.

 $<sup>^{9}</sup>$ W e note from the exact form ula (3.11) that the total DE density in the XCDM does not scale in general as matter-radiation  $(1 + z)^{m}$ , because of the additional term  $(1 + z)^{3} (1 + 1 \times z)^{m}$  which plays an important role for z 1. It is only at very high redshift that the aforem entioned scaling takes place.

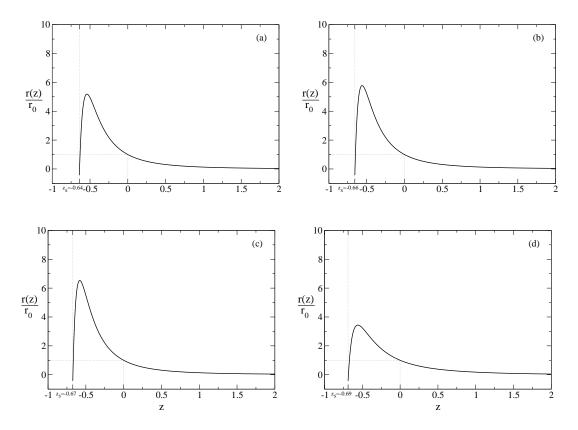


Figure 10: The ratio  $r = _{D} = _{m}$ , Eq. (4.1), as a function of the redshift (in units of the current ratio,  $r_{0}$ ), for the following values of the parameters: (a)  $!_{X} = 1.85$ ;  $^{0} = 0.75$ ;  $= _{0}$ ; (b) As before, but for = 0; (c) The same, but for  $= + _{0}$ ; (d)  $!_{X} = 0.93$ ;  $^{0} = 2$ ; = 0.96.

For experiments like SNAP [7] the relevant redshift range (a window of sm all and moderate redshifts up to z = 1:7) is far away from the asymptotic regime. Here the rich panoply of behaviors exhibited by the elective EOS of the XCDM model is very evident in e.g. Figs.6 and 9. Some of these traits should in principle be observable in these experiments and should be them ost conspicuous ones. However, as repeatedly emphasized, the elective EOS behavior of the XCDM model in that redshift range can approximate to a great extent that of the CDM model { either because it is very close to  $!_e = 1$  or because there is a gentle transition (from phantom -like behavior into quintessence one) while keeping an average value  $!_e = 1$ .

### 7.5 Evolution of the ratio r = D = m and the cosm ological coincidence problem

In Fig.10 we display the ratio r, Eq. (4.1), in units of the current ratio ( $r_0$  ' 7=3) as a function of the cosm ological redshift variable, for various values of the parameters. All the plots in Figs.10 and 12 exhibit a maximum below 10. However, let us clarify that there are regions of parameter space where the maxim a can be much higher, but in any case nite. Having a model where the ratio r = D = m is bounded for the whole Universe lifetime provides a natural explanation for the cosm ological coincidence problem. One may view the property  $r_0$  1 as a simple corroboration of the fact that we live at a cosm ic time near

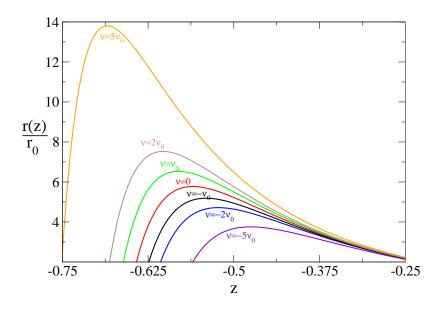


Figure 11: Comparison of the maximum of the ratio r = D = m for  $!_X = 1.85$ ,  $^0 = 0.75$  (as in Fig.10a) and di event values of .

the transition redshift zt where the Universe changed from decelerated expansion into an accelerated one. But this observation leaves the coincidence problem in the same place. For instance, in the standard CDM model, once the redshift  $z_t$  is trespassed by the evolution the ratio r(z) starts to grow without end. So it is a kind of puzzling \coincidence" that we just happen to live so near the transition point zt. This assertion should not be understood on anthropic grounds. W hen we say that it is a coincidence to \live near the transition point zt" we mean that the probability to nd a lapse of the Universe's lifetime where r(z) ' 1 should be essentially zero for a Universe (like the standard CDM) where this ratio is larger than any given number if we await enough time. In the XCDM model, instead, the situation is quite di erent. If the Universe would still be populated by some form of intelligent life in the rem ote future, say 5 10 billion years from now, and these beings would be curious enough to perform a new measurem ent of r(z) at their time, they m ight learn that r(z) is no longer  $r_0$ , as it is now, but m aybe som ething like  $2r_0$  or  $5r_0$ , or even back to  $r_0$  at some later time (where the Universe would in this case be decelerating rather than accelerating). There would be no correlation between the value r(z)1 and the state of acceleration of the Universe, and they would not be com pelled to conclude that they are living in a very peculiar spell of time. We can con m this picture by looking at som e num erical exam ples in Fig.10 and 11. In particular, in Fig.11 we dem onstrate the dependence of the maximum on the value of for xed values of the other parameters.

For a m ore physical grasp of the situation, we have also solved numerically the XCDM m odel in terms of the cosm ic time variable t (cf. Fig.12). In this case it is not possible to provide analytic expressions such as (3.8) or (5.7) in terms of the z and variables respectively. We limit ourselves to provide the numerical result for the expansion rate H = H (t) (Fig.12a) and the ratio r = r(t) (Fig.12b) in units of the present ratio  $r_0$  for the cases (a), (b) and (c) of Fig.10. We can see that in terms of the cosm ic time the distribution

of the relevant events in the future (such as the reaching of the maximum and the arrival at the turning point) is not as sharp and abrupt as it was in terms of the redshift variable. Indeed, one can see that in terms of the cosm ic time the maximum takes place far away in the future, typically at around 2 H ubble times (H  $_0^{-1}$ ) since the beginning of the expansion, i.e. roughly one H ubble time after our time, where H  $_0^{-1}$  ' 14G yr for  $h_0 = 0.7$ . The stopping point can typically lie at around  $t_s = (2.5 - 3) H_0^{-1}$ . To avoid cluttering, scenario (d) of F ig.10 is not included in F ig.12, but we have checked that it amounts to a lower maximum (r < 4), and the stopping point lies at  $t_s \& 3.5 H_0^{-1}$ .

From our detailed analysis of the ratio  $r = _{D} = _{m}$  we may assert that the XCDM model provides a possible solution (and in any case highly alleviates) the cosm ological coincidence problem. At the very least it o ers an alternative explanation to some other interesting proposals discussed in the literature [41, 42, 43, 55]. For example, in phantom dom inated universes one may compute the fraction of the lifetime of the Universe where the ratio (4.3) stays within given bounds before the doom sday [43]. Recall that these universes are threatened and eventually killed by a nall g R ip, so that the idea is to compute the tim e interval between the start of acceleration and the tim e when the Universe is dism antled to its ultimate fundamental components, and compare it with the total lifetime. If the fraction is not very small, one may feel satis ed with this explanation. However, we can see that a purely phantom Universe is just a very particular case of XCDM Universe, namely it corresponds to  $_{0} = = 0$  and  $_{X} < 0$ ;  $_{X}^{0} > 0$ . In a general XCDM Universe the range of possibilities is much larger, e.g. there can be a turning point rather than a B ig R ip, the ratio (4.3) can stay bounded during the entire span of the Universe lifetime, and nally the matter is not destroyed.

Recall from the analytical discussion in Sections 4 and 5 that we have three critical points in the future:  $z_s$  (stopping/turning point),  $z_0$  (point where the total DE density vanishes and  $!_e$  becomes singular), and  $z_{max}$  (point in the future where the ratio r(z) attains its maximum). They are ordered as follows:

$$z_{s} < z_{0} < z_{m ax}$$
: (7.20)

In correspondence we have the following values of the ratio (4.1):

$$r(z_s) = 1 < r(z_p) = 0 < r(z_{max}) . 10:$$
 (7.21)

At the same time we may compare the evolution undergone by r(z) from the nucleosynthesis time through the present time till the maximum. We have exemplied typical situations in which

$$\dot{\mathbf{r}}_{N}$$
 j' 0:1 <  $\mathbf{r}_{0}$  ' 1 <  $\mathbf{r}(\mathbf{z}_{max})$  . 10: (7.22)

N amely, the ratio of the DE density to the matter density undergoes a slow evolution within a few orders of magnitude. In this context it does not look bizarre that its present value is of order one. It should, however, be clear that the condition  $_{\rm D} = _{\rm m}$  1 is not guaranteed for any given point of the XCDM parameter space. In this paper we have not addressed the computation of the probability distribution for the two energy levels  $_{\rm D}$  and  $_{\rm m}$  to be comparable at a particular time of the cosm ic evolution. In the

XCDM model discussed here the complete solution, including the dynamics of the energy density levels at a particular time, depends determ inistically on the set of values of the free parameters in Eq. (7.3). If we would discretize the parametric space, i.e. dividing it into sm all 3D elements, and then calculate the dynam ics for every volum e element, it would be possible to num erically construct the pint probability distribution for the matter and (composite) dark energy density levels at some xed time. Since the volume of the param etric space is in nite, one would need to introduce additional constraints in order to select a nite volume of parametric space and make this calculation useful. Although an explicit construction of this distribution could indeed be performed after de ning these constraints, our presentation actually provided an alternative procedure which should serve equally well our purposes; namely, we explicitly computed that part of the total parameter space which results in the wanted dynamics (that is to say, the ratio r = D = m being bounded from above with the value of maximalr within an order of magnitude from the present one) and showing that it is non-negligible. This is patent in Fig.2, where the "physical region" (viz. the one satisfying the aforem entioned requirem ents) is exhibited. W hat we have found is that the dimensionality of the "physical region" is the same as the dim ensionality of the entire param etric space itself, in other words: the \physical region " is of non-zero measure in the space ( ${}^{0}$ ; !x; ). Not only so, the fractional volume (referred to the volum e of the region where the param eters stay within their \natural" values, see Fig.2) is sizeable, as shown by the various projections onto the di erent planes displayed in Fig. 3-4. This proves that no additional netunings are necessary to realize this scenario which is, in that sense, natural within the XCDM models. This fact, combined with the nice features of the elective EOS of dark energy (described in Section 7.2) at the redshifts am enable to distant supernovae observations (and the com patibility with the nucleosynthesis bounds), further reinforces the XCDM models as models with acceptable behavior of dark energy which at the same time provide an acceptable explanation (or substantial alleviation) of the coincidence problem .

#### 7.6 Transition from deceleration to acceleration

A precise m easurement of the transition redshift  $z_t$  from deceleration into acceleration could also help to restrict the parameters of a given model. The value of  $z_t$  is obtained theoretically by considering the change of sign of the deceleration parameter from q(z) > 0 to q(z) < 0, where

$$q(z) = \frac{aa}{a^2} = \frac{a}{aH^2(z; )} = \frac{1}{2}^{h} (1 + 3!_m) \sim_m (z) + (1 + 3!_e) \sim_D (z)^{i} : (7.23)$$

The cosm ological functions  $\sim_D (z)$  and  $\sim_m (z)$  are defined in (3.14). Since the the point  $z_t$  is reached during the matter epoch, where  $!_m = 0$ ;  $!_e < 0$ , we can define  $z_t$  as the point that satisfies  $q(z_t) = 0$ , hence

$$\frac{\tilde{z}_{\rm D}(z_{\rm t})}{\tilde{z}_{\rm m}(z_{\rm t})} = \frac{1}{3\,j!\,{\rm e}\,j-1}:$$
(7.24)

In the standard CDM model the corresponding relation reads  $\sim_D (z_t) = \sim_m (z_t)=2$ , which is recovered from (7.24) after setting  $!_e = 1$  and identifying  $_D$  with  $^0$ . Equivalently,

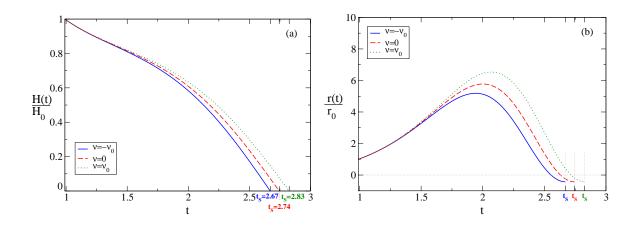


Figure 12: (a) The expansion rate of the XCDM model in terms of the cosm ic time, H = H (t), for the same parameter choices as in Fig.10a,b,c; (b) The ratio r = D = m, in units of its present value  $r_0$ , as a function of the cosm ic time for the same scenarios as in (a). In both cases the cosm ic time is measured in Hubble time units  $H_0^{-1}$ . The present time lies at  $t_0 = 13.7$  Gyr, i.e.  $0.98 H_0^{-1}$ 

the deceleration parameter can be computed from the expansion rate H (z) as follows,

$$q(z) = 1 + \frac{1}{2} (1 + z) \frac{1}{H^{2}(z)} \frac{dH^{2}(z)}{dz}; \qquad (7.25)$$

and  $z_t$  satis es  $q(z_t) = 0$ . For the standard CDM model and using the favorite values  $\frac{0}{M} = 0.3$  and  $\frac{0}{2} = 0.7$  of the cosm ological parameters in the state, one obtains

$$z_{t} = 1 + {}^{3} 2 \frac{0}{0} / 0.67:$$
 (7.26)

For the XCDM model the expansion rate H = H(z) is more complicated and is of course sensitive to the basic set of parameters (7.3) through the formula given in the rst expression in Eq. (3.8). However, due to the relatively wide experimental margin obtained for  $z_t$  (cf. Riess et al. in [2])

$$z_{t}^{exp} = 0.46 \quad 0.13;$$
 (7.27)

it is not possible at the moment to m by discriminate which value of is preferred. Notice that the range (7.27) excludes the standard model value (7.26) by a bit more than one standard deviation, but this is not very signi cant for the moment. We expect that this situation will substantially am eliorate in the future. In the meanwhile from Fig.13 we test the sensitivity of the transition redshift  $z_t$  to the value of in the XCDM. It seems to favor positive values of . It is interesting to note that the z sensitivity to is opposite in the XCDM as compared to the pure running model of Ref. [23]. In the latter the values < 0 are favored (see particularly Fig.4 of the second reference in [23]). This is an example of how the observables can discrim inate between two di erent realizations of a cosm ological RG model. Both models, the XCDM and the running model of [23] are based on a similar RG fram ework. However, in the latter matter is not self-conserved

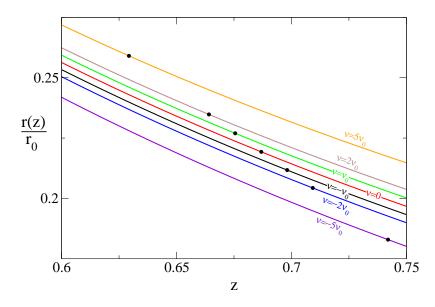


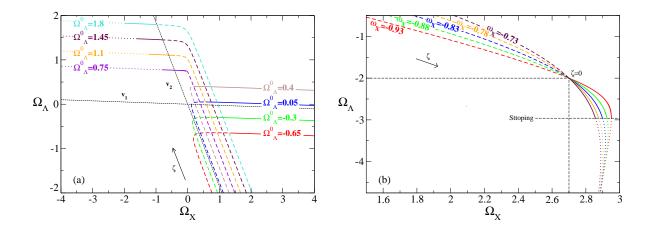
Figure 13: C om parison of the transition redshift  $z_t$  (deceleration-acceleration) for  $!_X = 1.85$ ,  $^0 = 0.75$ ) and di erent values of .

(there is exchange of energy between m atter and the running ) whereas in the present m odel m atter is self-conserved and the running can exchange energy only with the cosm on. O bviously, it will be necessary a comparison of several high precision observables (a task presum ably feasible thanks to the next generation of observational experiments) before we can discriminate between the two kinds of RG cosm ologies. A nother observable that should help to discriminate between m odels is the EOS itself and the existence of a transition point z where the m odelm ight electively change from quintessence to phantom – like behavior or vice versa. For example, the RG m odel of [23] m ay have transitions from quintessence into phantom, as was shown in Ref. [37], whereas the XCDM m odel can only have transitions of the opposite kind, or no transition whatsoever if stopping is required (cf. Section 6). Let us also add that the RG m odel of [23] does not have any clue, in contradistinction to the present XCDM m odel, as to nding an explanation for the cosm ological coincidence problem because the ratio (4.1) { which in that m odel just reads

(z)=  $_{M}$  (z) { is unbounded.

## 7.7 P hase trajectories of the cosm ological autonom ous system

Finally, in Fig.14 and 15 we show some phase trajectories of the autonom ous system (5.2) in two di erent planes and for particular scenarios covering the two types of situations (node and a saddle point). Due to the stopping conditions discussed in Section 5, in both of these cases the trajectories become eventually truncated and therefore either did not have a chance to reach the convergence node, or alternatively fail to escape away to in nity, respectively. In Figs.14a,b we display several phase trajectories in the (; x) plane covering these possibilities. In Fig.14a we have an example that the with scenario VII of Section 5. The trajectories that turn left and get stopped are those full ling the condition (5.23), whereas those turning right do not full lit and hence do not stop. In contrast, in



F igure 14: Phase trajectories of the autonom ous system (5.2) in the (; x) plane. D ashed lines show the parts of the curves corresponding to positive redshifts (i.e. our past), full lines indicate the parts between the present m on ent and the stopping (if there is stopping) and dotted lines denote the inaccessible part of the trajectory after the stopping. (a) E xam ple of scenario V II in Section 5 (saddle point case) corresponding to  $!_X = 1.85$ ,  $= _0$ . The eigenvector directions (5.5) are also marked. The various trajectories correspond to di erent choices of  $^0$  indicated in the gure; (b) E xam ple of scenario IV with a node determ ined by ( $; ^0$ ); in the gure  $^0 = 2$ , = 0.96. A ll trajectories are attracted towards the node (5.15), but they get stopped on the way to it. The point = 0 corresponds to the present. The cosm ic evolution is in the > 0 direction, see Eq.(5.1).

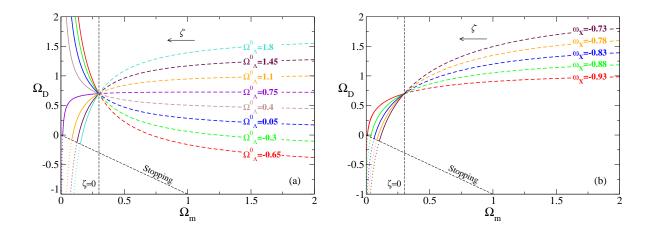


Figure 15: Phase trajectories of the autonom ous system (5.2) in the ( $_{\rm D}$ ;  $_{\rm m}$ ) plane. Cases (a) and (b) are respectively as in Figs.14a,b but here we plot the corresponding trajectories in the phase plane for the total dark energy density versus matter density, i.e. ( $_{\rm D}$ ;  $_{\rm M}$ ). The meaning of the lines is as in Fig.14.

Fig.14b we are dealing with scenario IV, where in the absence of stopping the trajectories would be attracted to the node (5.15) for all values of  $!_X$  in the quintessence range ( $!_X \&$ 

1). In this particular example, which illustrates a situation where <sup>0</sup> and are both

rather large, the xed point is wellout of the gure. Even so the trajectories show already a clear trend to get focused. The choice of the param eters does satisfy the stopping condition (5.16) and so the trajectories get stopped well before reaching the node. It can be clearly seen in the gure because the \stopped part" of the trajectories is partially shown.

In Figs.15a,b we represent respectively the same kind of scenarios as in Fig.14a,b except that we perform the representation in the plane of total DE density versus matter density. In Fig.15a the trajectories  $_{\rm D}$  satisfying the condition (5.23) are seen to get stopped when crossing the straight line  $_{\rm D} = _{\rm M}$  corresponding to r = 1. The trajectories that do not full (5.23) escape away into unbounded values of  $_{\rm D}$ . Similarly, in Fig.15b we have a situation with the presence of a \would be node" which focus all trajectories, but all of them get stopped because the condition (5.16) is fullled.

# 8.D iscussion and conclusions

In this paper we have explored the possibilities o ered to cosm ology by a non-trivial com posite m odel of the dark energy (XCDM).By composite m odel we mean that it contains at least two entities of entirely di erent nature, i.e. not just a replica of a given one (e.g. two orm ore scalar elds). By non-trivial we mean that these two components generally interact with one another. From our point of view it is perfectly conceivable that the observed DE is made out of a mixture of various components (perhaps som e scalar elds) stem ming from dierent sources of a fundam ental theory, e.g. string theory. However, in the most general case we have to contemplate the possibility that one of the ingredients of the DE could be a cosm ological term, , with its own dynam ics and interactions with the rest. In our model the DE components other than have been represented by X, the  $\cos m$  on". We should stress that the cosm on need not be a fundam ental eld, it could be an e ective representation of dynamical elds of various sorts, or even the elective behavior of higher order curvature terms in the e ective action. In this paper we have presented a composite DE model of this kind, which we have narrowed down to its simplest non-trivial form. The dynam ics of the variable cosm ological term, , is linked to the renorm alization group (RG) running in QFT, and the elective entity X interacts with , but not with matter, such that both the total DE and matter-radiation densities are separately conserved. In fact, the cosm on (whose ultim ate nature is not necessary to specify in our discussion) follows an evolution which is xed by the RG dynamics of itself through the requirem ent of conservation of the total DE. The particular modeling of the evolution that we have used follows the law  $H^2$ , which is well-motivated in the RG fram ework of Ref. [20, 23, 45]. The modeling could of course be di erent in other in plem entations of the RG in Cosm ology, or even without explicit reference to it. In this sense the class of XCDM models is surely more general. However, the non-trivial in plem entation presented here furnishes a \proof of existence" of promising scenarios of this kind, and suggests that the idea of having a \scaling " may constitute a fruitful interface between QFT and Cosm ology [20]. At the very least it gives a hint on the immense capability of the XCDM cosmologies to describe the next generation of high precision data, even without making explicit use of simple scalar eld models of the DE with particular form s of their potentials.

In the XCDM context the term has a very di erent status as compared to the CDM model. While the main observable quantity here is the total DE density  $_{\rm D}$  = +  $_{\rm X}$ , the XCDM model places in a fully dynamical context together with the cosm on. W ithin this approach the puzzling question, formulated within the standard CDM model, of why takes a particular value at present, and why this value is so close to the matter energy density, does no longer apply. The total DE is an evolving quantity through the entire history of the Universe, and under appropriate conditions it traces closely the matter density. This is so because in this model we can nd a large region of the parameter space where the expansion of the Universe stops at some point in the future. In contradistinction to the standard CDM model, here the ratio  $_{\rm D} = _{\rm m}$  is not divergent with the evolution, and it reaches a maximum at some point in our future before the Universe stops and reverses its motion. W e may view the present state of our Universe in this model as just being in transit to reach that maximum and the subsequent stopping/turning point. At present that ratio is of order 1, but at the maximum it can be, say, ten time s bigger.

0 by jourshy, this fram ework provides som e clue for understanding the cosm ological coincidence problem. From our point of view this problem is not so much the issue of why D = m is of order one at present, but rather of why D = m ! 1 in the asymptotic future regime (as within the standard CDM model). If that ratio is bounded, as it is the case in the model under consideration, then the Universe can be at any value below this maximum, and this feature certainly in proves the status of the purported cosm ological coincidence. W ithin the XCDM model the fact that D = m1 can be looked upon as a re ex of the present state of accelerated expansion of the Universe, which started som ewhere between z = 0:3 0:7, cf. Eq. (727). This interpretation is not possible in the standard CDM model because once the situation D = m1 is reached the ratio further increases without end, and so it is hard to understand why at present this ratio com es out to be of order one. It can only be if we adm it that we live in a very special moment, namely one rather close to the start of the acceleration. Sim ilar problem s are m et by the quintessence and phantom models in the literature. In the form er case we cannot understand why the (slow ly ever-decreasing) quintessence eld m atches up the (fast decreasing) m atter density precisely right now in the context of an eternal Universe, whereas in the latter we cannot gure out why the (slow ly ever-increasing) phantom eld just catches up with the matter density squarely around our time.

Quite in contrast, in the XCDM model, with non-vanishing , the ratio  $_{\rm D} = _{\rm m}$  remained relatively small in the remote past, being roughly proportional to j  $(1 + !_{\rm X})$  j. (We can easily provide values of the parameters for which  $_{\rm D} = _{\rm m}$  10% at the nucleosynthesis era.) Later on, it started to be of order 1 around the transition epoch (z = 0:3 0:7) where the Universe changed from a decelerated expansion into an accelerated one. From the early times up to the present day the ratio increased slow ly, and in the future it will continue increasing, but it will never surpass a nite number, e.g. of order 10, until the Universe will stop and reverse its motion (a few Hubble times after our time). The upshot is that from the time of primordial nucleosynthesis till the remote point in the future where the ratio  $_{\rm D} = _{\rm m}$  become esm axim um, it changed on ly mildly, say from 0:1 to 10, being currently

around 1, in contrast to the fantastic change predicted in the CDM case (viz. from 0 to 1 ) during its in nite lifetime. Therefore, once the XCDM Universe starts to accelerate, the probability to live at a time where r is of order 1 is essentially 1.0 by iously, this model can signi cantly am eliorate the situation with the cosm ological coincidence problem, and it may actually serve as a prototype example of how to reach an explanation for this \coincidence" through the addition of som e X to CDM.

Furtherm ore, we have shown that the elective EOS behavior of the XCDM model can m in ic to a high extent that of the standard CDM model (namely by providing an average value of the elective EOS parameter  $!_e$  near 1) in essentially the entire redshift interval where the SNAP experiment [7] is going to search for distant supernovae in the near future. Moreover, the possibility of interaction between the cosm on and the cosm ological term (which is gauged by the parameter ) allows to modulate the elective EOS of the XCDM model by giving it a tilt into the quintessence or phantom regime depending on the sign and size of and the value of the barotropic index of the cosm on,  $!_X$ . W ith no interaction ( = 0) between the two components of the DE, this would be impossible. This

shows that even though

and X may not be individually observable, the interaction

between and X can be detected through the elective EOS features that it gives rise to. We wish to stand out another in portant signature of the model that involves comparing the two main ranges of redshift observations. Remarkably, while the behavior of the elective EOS of the XCDM model at small and intermediate redshifts (relevant to the supernovae analysis) can be very close to the standard CDM model, it turns out that at the very high redshift range (relevant for CMB considerations) the elective EOS of the DE is similar to that of matter-radiation. In this range the DE physical elects of the XCDM model could be detected through a \renorm alization" correction of the cosm ological mass parameter  $\frac{0}{m}$  (which could be up to order 10%) as compared with the value tted from the supernovae data. It turns out that most of the parametrizations used in the literature to (simultaneously) the elective EOS of the DE at low and high z could be inadequate to describe the XCDM model and other promising RG cosm ological models whose EOS behavior exhibits this kind of features [37].

W e m ay wonder if an e ective description of the composite dark energy used in the XCDM model can be performed in terms of two or more interacting scalar elds. The problem essentially boils down to noting an appropriate potential for the scalar elds. Should the form of this potential be a very complicated or a contrived one, the elds. Should the form of this potential be a very complicated or a contrived one, the elds description in terms of scalar elds would not be very appealing. A simple example shows that the scalar eld description is not always attractive. Take the special case of the XCDM model in which = 0, i.e. the dark energy components do not mutually interact; in particular, we could think of one component being a negative and the other being e.g. a quintessence component X. In this case an eld excription in terms of two non-interacting scalar elds would not be especially useful since one of the elds would have to be non-dynam ical. If on the other hand they would be taken as interactive, this would lead to an unnecessarily more complicated scalar eld description of the DE as compared to the original XCDM one, and therefore it could not be considered as a better option. Furtherm ore, even if an elective scalar eld model is found which reproduces the

global expansion of the universe in the XCDM model, local properties such as grow th of perturbations might be di erent in these models. A swe stressed before, the cosm on entity need not be a fundamental eld. In this sense the XCDM model can be the e ective behavior of many possible constructions, which in all cases have in common the existence of a conserved total DE density. This warms us that we should be careful to avoid extracting too precipitated conclusions on the ultimate nature (e.g. scalar eld) of the DE.

Clearly, the XCDM model can encompass very general behaviors of the DE. Therefore, the fact that the standard CDM with a strictly constant seem s to be in fairly good agreement with the last round of high precision W MAP experiments [5] { with the possibility that future SNAP data could independently corroborate this result { in no way can be considered a de nitive con mation of the CDM .As shown in this paper, the XCDM model could do in principle a very similar jbb, with the bonus that it can o er a natural explanation for the cosm ological coincidence problem. It remains to study its im plications for the structure formation and CMB, but this is of course a task beyond the scope of the present paper. For the moment we have shown that the model can be perfectly tested by performing measurements at all accessible ranges of cosm ologically signi cant redshifts (both low and high), and therefore we expect that the next generation of high precision experiments [7, 8, 9] will allow to better pin down the features of the e ective EOS of the dark energy such that the XCDM parameters can be better determined.

We conclude with the following observation. The \addition" of a dynamical cosm on X to the standard CDM model can be viewed (or not) as a natural feature in DE model building. But in practice a cosm on-like entity (e.g. in quintessence regime) has thrived alone through the literature quite successfully (as a full substitute for ) for quite some time, following perhaps the courageous { and certainly longer { tradition of itself. On the other hand, one may ponder whether it is natural or not to allow a dynamical term. How ever, the running of , or of any other parameter, may be viewed as a natural property of Q uantum Field Theory applied to C osm ology [20]. At the end of the day it seems that other cosm ological problem s could be signi cantly sm oothed out if the DE is permitted to be neither pure nor pure X , but just som e more or less dem ocratic com bination of both, including som e peaceful interaction between them .

A cknow ledgm ents: This work has been supported in part by MECYT and FEDER under project 2004-04582-C 02-01, and also by DURSI Generalitat de Catalunya under project 2005SGR 00564. JG was also supported by project BES-2005-7803. The work of HS is nanced by the Secretar a de Estado de Universidades e Investigacion of the M inisterio de Educacion y Ciencia of Spain within the program Ayudas para la mobilidad de profesores, investigadores, doctores y tecnologos extranjeros en España. HS thanks the Dep. ECM of the Univ. of Barcelona for the hospitality.

### References

[1] P.J.E. Peebles, Astrophys. J. 284 (1984) 439.

[2] A.G. Riess et al., Astronom. J. 116 (1998) 1009; S. Perlmutter et al., Astrophys. J. 517

(1999) 565; R.A.Knop et al, Astrophys.J. 598 (2003) 102; A.G.Riess et al. Astrophys. J. 607 (2004) 665.

- [3] D.N. Spergelet al, A strophys. J. Suppl. 148 (2003) 175; See also the W M AP Collaboration: http://map.gsfc.nasa.gov/
- [4] M. Tegmark et al, Phys. Rev. D 69 (2004) 103501.
- [5] W M A P three year results: im plications for cosm ology, D N. Spergelet al, astro-ph/0603449.
- [6] M.S.Tumer, M.J.W hite, Phys. Rev. D 56 (1997) 4439, astro-ph/9701138.
- [7] See all the relevant inform ation for SNAP in: http://snap.lblgov/
- [8] See the relevant inform ation for PLANCK in: http://www.rssd.esa.int/index.php?project=Planck
- [9] The Dark Energy Survey Collaboration, astro-ph/0510346; see also the DES website http://www.darkenergysurvey.org/
- [10] J.K ratochvil, A.Linde, E.V.Linder, M.Shm akova, J.ofCosm ology and Astrop. Phys. JCAP 0407 (2004) 001, astro-ph/0312183.
- [11] U.Alam, V.Sahni, A.A. Starobinsky, JCAP 0406 (2004) 008; U.Alam, V.Sahni, T.D.Saini, A.A. Starobinsky, Mon. Not Roy. A stron. Soc. 354 (2004) 275.
- [12] S.Hannestad, E.M ortsell, JCAP 0409 (2004) 001.
- [13] H K. Jassal, J.S. Bagla, T. Padm anabhan, M on. Not. Roy. A stron. Soc. Letters 356 (2005) L11-L16, astro-ph/0404378; Phys. Rev. D 72 (2005) 103503, astro-ph/0506748.
- K.M.W ilson, G.Chen, B.Ratra, astro-ph/0602321; H.K.Jassal, J.S.Bagla, T.
   Padmanabhan, astro-ph/0601389; G.B.Zhao, J.Q.Xia, B.Feng, X.Zhang M on.NotRoy.
   Astron.Soc.367 (2006) 825-837, astro-ph/0603621; S.Nesseris, L.Perivolaropoulos, Phys.
   Rev. D 72 (2005) 123519, astro-ph/0511040.
- [15] R R. Caldwell, Phys. Lett. 545B (2002) 23, astro-ph/9908168; R R. Caldwell, M.
  K am ionkowski, N N. W einberg, Phys. Rev. Lett. 91 (2003) 071301, astro-ph/0302506; A.
  M elchiorri, L. Mersini, C J. O dm an, M. Trodden, Phys. Rev. D 68 (2003) 043509, astro-ph/0211522; H. Stefancic, Phys. Lett. 586B (2004) 5, astro-ph/0310904; Eur. Phys.
  J C 36 (2004) 523, astro-ph/0312484; Phys. Rev. D 71 (2005) 124036, astro-ph/0504518;
  S. Nojiri, S D. O dintsov, Phys. Rev. D 70 (2004) 103522; S. Capozziello, S. Nojiri, S D.
  O dintsov, Phys. Lett. 632B (2006) 597, hep-th/0507182; B. Feng, X. L. W ang, X. M.
  Zhang, Phys. Lett. 607B (2005) 35, astro-ph/0404224; B. Feng, astro-ph/0602156.
- [16] S.Weinberg, Rev.Mod.Phys. 61 (1989) 1.
- [17] See e.g. V. Sahni, A. Starobinsky, Int. J. of M od. Phys. A 9 (2000) 373; S.M. Carroll, Living Rev. Rel. 4 (2001) 1; T. Padm anabhan, Phys. Rep 380 (2003) 235.
- [18] T.Padm anabhan, Dark Energy: the Cosm obgical Challenge of the M illennium, C urrent Science, 88 (2005) 1057, astro-ph/0411044.
- [19] E J.Copeland, M. Sami, S.T sujikawa, Dynamics of dark energy, hep-th/0603057.
- [20] IL.Shapiro, J.Sola, J.ofHigh Energy Physics JHEP 0202 (2002) 006, hep-th/0012227;
   Phys.Lett. 475B (2000) 236, hep-ph/9910462.

- [21] J.Sola, Nucl. Phys. Proc. Suppl. 95 (2001) 29, hep-ph/0101134
- [22] JA.Gu, W -Y P.Hwang Phys. Rev. D 73 (2003) 023519 astro-ph/0106387; R.Cardenas,
   T.Gonzalez, O.Martin, I.Quiros Phys. Rev. D 67 (2003) 083501, astro-ph/0206315.
- [23] IL. Shapiro, J. Sola, C. España-Bonet, P.Ruiz-Lapuente, Phys.Lett. 574B (2003) 149, astro-ph/0303306; JCAP 0402 (2004) 006, hep-ph/0311171; IL. Shapiro, J. Sola, Nucl. Phys.Proc.Supp. 127 (2004) 71, hep-ph/0305279; I.L. Shapiro, J. Sola, JHEP proc. AHEP2003/013, astro-ph/0401015.
- [24] S.Hellerm an, N.Kaloper, L.Susskind, J.ofHigh Energy Physics JHEP 0106 (2001) 003, hep-th/0104180;W.Fischler, A.KashaniPoor, R.McNees, S.Paban, J.ofHigh Energy Physics JHEP 0107 (2001) 003, hep-th/0104181;T.Banks, M.D ine J.ofHigh Energy Physics JHEP 0110 (2001) 012, hep-th/0106276.
- [25] A D. Dolgov, in: The very Early Universe, Ed.G.G. Gibbons, SW. Hawking, S.T. Tiklos (Cambridge U., 1982); F.W ilczek, Phys.Rep 104 (1984) 143; T.Banks, Nucl. Phys. B 249 (1985) 332; L.Abbott, Phys.Lett.B 150 (1985) 427; S.M. Barr, Phys.Rev. D 36 (1987) 1691; L.H. Ford, Phys.Rev.D 35 (1987) 2339; T.P. Singh and T.Padm anabhan, Int. J. of M od. Phys. A 3 (1988) 1593.
- [26] R D. Peccei, J. Sola, C. W etterich, Phys. Lett. 195B (1987) 183; C. W etterich, Nucl. Phys. B 302 (1988) 668; J. Sola, Phys. Lett. 228B (1989) 317; Int. J. of M od. Phys. A 5 (1990) 4225.
- [27] B.Ratra, P.J.E. Peebles, Phys. Rev. D 37 (1988) 3406; C.W etterich, Nucl. Phys. B 302 (1988) 668.
- [28] R R. Caldwell, R. Dave, P.J. Steinhardt, Phys. Rev. Lett. 80 (1998) 1582; For a review, see e.g. P.J.E. Peebles, B. Ratra, Rev. Mod. Phys. 75 (2003) 559, and the long list of references therein.
- [29] C.De ayet, G R.D vali, G.G abadadze, Phys.Rev. D 65 (2002) 044023, astro-ph/0105068.
- [30] A.Yu.Kamenshchik, U.Moschella, V.Pasquier, Phys.Lett. 511B (2001) 265, gr-qc/0103004; N.Bilic, G.B.Tupper, R.D.Viollier, Phys.Lett.B 535 (2002) 17, astro-ph/0111325; J.C.Fabris, S.V.B.Goncalves, P.E.de Souza, Gen.Rel.Grav. 34 (2002) 53, gr-qc/0103083; M.C.Bento, O.Bertolami, A.A.Sen, Phys.Rev. D 66 (2002) 043507, gr-qc/0202064.
- [31] S.M. Barr, S.Ng, R.J. Scherrer, hep-ph/0601053.
- [32] IL. Shapiro, J. Sola, Phys. Lett. 475B (2000) 236, hep-ph/9910462.
- [33] C.G. Boehmer, T. Harko, gr-qc/0602081 (to appear in Mod. Phys. Lett. A).
- [34] R D. Peccei, Phys. Rev. D 71 (2005) 023527, hep-ph/0411137; R. Fardon, A E. Nelson, N.
   W einer, J. of Cosm ology and Astrop. Phys. JCAP 10 (2004) 005, astro-ph/0309800; P.Gu,
   X. W ang, X. Zhang, Phys. Rev. D 68 (2003) 087301, hep-ph/0307148; P.Q. Hung,
   hep-ph/0010126.
- [35] S.W. Hawking, G.F.R. Ellis, The Large Scale Structure of Space-Time (Cambridge Univ. Press, 1973); S.M. Carroll, M. Homan, M., Trodden, Phys. Rev. D 68 (2003) 023509, astro-ph/0301273.

- [36] V. Sahni, T.D. Saini, A.A. Starobinsky, U.A lam, JETP Lett. 77 (2003) 201, Pism a Zh. Eksp. Teor. Fiz. 77 (2003) 249, astro-ph/0201498; M on.NotRoy. Astron. Soc. 344 (2003) 1057, astro-ph/0303009; J.A. Friem an, D. Huterer, E.V. Linder, M.S. Turner, Phys. Rev. D 67 (2003) 083505, astro-ph/0208100; E.V. Linder, Phys. Rev. D 70 (2004) 023511, astro-ph/0402503; E.V. Linder, A. Jenkins, M on. NotRoy. Astron. Soc. 346 (2003) 573, astro-ph/0305286.
- [37] J.Sola, H.Stefancic, Phys.Lett. 624B (2005) 147, astro-ph/0505133.
- [38] J. Sola, H. Stefancic, Mod. Phys. Lett. A 21 (2006) 479, astro-ph/0507110; J. Phys. A 39 (2006) 6753, gr-qc/0601012; J. Sola, J. Phys. Conf. Ser. 39 (2006) 179, gr-qc/0512030.
- [39] B.Guberina, R.Horvat, H.Nikolic, astro-ph/0601598.
- [40] P.J. Steinhardt, in: Proc. of the 250th Anniversary Conference on Critical Problems in Physics, ed. V L. Fitch, D R. Marlow, M A E. Dementi (Princeton Univ. Pr., Princeton, 1997).
- [41] L.Am endola, Phys.Rev. D 62 (2000) 043511, astro-ph/9908023; L.Am endola, D.
   Toochini-Valentini, Phys.Rev. D 64 (2001) 043509, astro-ph/0011243; W.Zim dahl, D.
   Pavon, Phys.Lett. 521B (2001) 133, astro-ph/0105479; J.P.U zan, Phys.Rev. D 59 (1999) 123510, gr-qc/9903004.
- [42] S.Dodelson, M. Kaplinghat, E. Stewart, Phys. Rev. Lett. 85 (2000) 5276, astro-ph/0002360; B. Feng, M. Li, Y S. Piao, X. Zhang, Phys. Lett. 634B (2006) 101, astro-ph/0407432; K. Griest, Phys. Rev. D 66 (2002) 123501, astro-ph/0202052; E. V. Linder, A stropart. Phys. 25 (2006) 167, astro-ph/0511415; S. Nojiri, S. D. O dintsov, hep-th/0603062.
- [43] R.J.Scherrer, Phys. Rev. D 71 (2005) 063519, astro-ph/0410508.
- [44] IL.Buchbinder, S.D.Odintsov and IL.Shapiro, E ective Action in Quantum Gravity, IOP Publishing (Bristol, 1992); N.D.Birrell and P.C.W. Davies, Quantum Fields in Curved Space, Cambridge Univ. Press (Cambridge, 1982).
- [45] IL.Shapiro, J.Sola, H.Stefancic, JCAP 0501 (2005) 012, hep-ph/0410095.
- [46] A.Babic, B.Guberina, R.Horvat, H.Stefancic, Phys.Rev. D 65 (2002) 085002; B.
  Guberina, R.Horvat, H.Stefancic Phys.Rev. D 67 (2003) 083001; A.Babic, B.Guberina, R.Horvat, H.Stefancic, Phys.Rev. D 71 (2005) 124041, astro-ph/0407572; B.Guberina, R.
  Horvat, H.Stefancic, J.ofCosm ology and Astrop.Phys. JCAP 05 (2005) 001, astro-ph/0503495.
- [47] A.Bonanno, M.Reuter, Phys. Rev. D 65 (2002) 043508; E.Bentivegna, A.Bonanno, M. Reuter, J. of Cosm ology and Astrop. Phys. JCAP 01 (2004) 001.
- [48] F.Bauer, Class.Quant.Grav. 22 (2005) 3533, gr-qc/0501078; F.Bauer, gr-qc/0512007.
- [49] M.Reuter, C.W etterich, Phys.Lett. 188B (1987) 38; K.Fræse, F.C.Adam s, J.A.
  Friem an, E.M ottola, Nucl.Phys. B 287 (1987) 797; P.J.E.Peebles, B.Ratra, Astrophys.J.
  L17 (1988) 325; J.C.Carvalho, J.A.S.Lim a, I.W aga, Phys.Rev.D 46 (1992) 2404; O.
  Bertolam i 1986, Nuovo Cim. B 93 (1986)36.
- [50] See e.g. JM . Overduin, F. I. Cooperstock, Phys. Rev. D 58 (1998) 043506 and R.G. Vishwakama, Class. Quant. Grav. 18 (2001) 1159.
- [51] T.Barreiro, E.J.Copeland, N.J.Nunes, Phys. Rev. D 61 (2000) 127301

- [52] B.McInnes J. of High Energy Physics JHEP 0208 (2002) 029, hep-th/0112066.
- [53] J.Ren, X H.Meng, astro-ph/0602462.
- [54] P.G.Ferreira, M. Joyce, Phys. Rev. D 58 (1998) 023503, astro-ph/9711102.
- [55] S.Cameiro, Int.J. of M od. Phys. D 14 (2005) 2201, gr-qc/0505121.