Statistics of the Lyapunov exponent in 1-D random periodic-on-average system s

Lev I. Deych, ^y D. Zaslavsky,^z and A. A. Lisyansky^z

 $^{\mathrm{y}}$ D epartm ent of P hysics, Seton H all U niversity, South O range, N J 07079

^zDepartment of Physics, Queens College, CUNY, Flushing, NY 11367

(August 26, 2021)

By means of Monte C arb simulations we show that there are two qualitatively di erent modes of boalization of classical waves in 1-D random periodic-on-average systems. States from pass bands and band edges of the underlying band structure demonstrate single parameter scaling with universal behavior. States from the interior of the band gaps do not have universal behavior and require two parameters to describe their scaling properties. The transition between these two types of behavior occurs in an extrem ely narrow region of frequencies. When the degree of disorder exceeds a certain critical value the single parameter scaling is restored for an entire band-gap.

In this paper we numerically study localization properties of band gap states in a one-dimensional periodic-onaverage random system (PARS). These kinds of system were extensively studied in the past in the context of electron localization, where they were known as K ronig-P enny-like models (see, for example, Ref. [1{3} and references therein). C lassical wave versions of 1-D PARS also recently attracted a considerable attention [4{8]. Most of these studies focused upon localization properties of states from pass (conduction) bands of the respective initial periodic system s, or states at band edges of the original spectrum. They were found to behave similarly to the one-dimensional Anderson m odel, demonstrating single-parameter scaling (SPS) and universality [9].

D isorder, however, not only localizes states in the conduction bands of 1-D systems, it also gives rise to localized states inside band gaps of the original spectrum. This is well known in the physics of disordered sem iconductors, where a vast literature on properties of localized states arising within forbidden gaps of sem iconductors exists (see, for example, book [10]). In the case of one-dimensional models, how ever, these states have been studied surprisingly little. Particularly, statistical properties of the Lyapunov exponent (the inverse localization length), , for these states have not been studied at all. At the same time, it turns out that the variance, var(), of the Lyapunov exponent contains in portant inform ation about spectral properties of these systems. From the frequency dependence of the variance, we nd that the band gap states can be divided into two groups with qualitatively di erent localization properties separated by a sharp boundary. This means that though all states in 1-D system s are localized, there m ight be two qualitatively di erent regimes of localization. The rst regime corresponds to the band and band edge states, and has regular Anderson behavior (if disorder is locally weak). The second regime, associated with the gap states, does not obey SPS and is not universal. The regular tight-binding Anderson m odel also demonstrates violation of SPS, when disorder becomes locally strong [11,12]. It should be empasized, therefore, that in our case the absence of SPS is caused not by the strength of disorder, but by the di erent nature of the gap states. Studying how var() and the Lyapunov exponent (LE) itself depend upon the degree of disorder (m s uctuations of a random param eter,

) we nd that there exists a critical value, $_{\rm cr}$, at which the boundary between the groups of states with di erent localization properties disappears. At > $_{\rm cr}$ all the states have the regular Anderson-like behavior. It is interesting to note that in this situation SPS is restored when disorder becomes stronger, contrary to what one would expect in the Anderson model.

In the paper we deal with the classical wave version of PARS and consider localization properties of scalar waves in a 1-D superlattice composed of two alternating layers A and B with dielectric constants " $_A$ and " $_B$, respectively. The results, however, can also be applyed to K ronig-Penny-like models of electron localization. We introduce disorder in the system forcing the thickness d_B of the B layers to change random ly assuming that d_B is drawn independently from a uniform distribution.

The structure of the described model is periodic on average with the spatial period equal to $d = d_A + hd_B i$ and with random positions of the boundaries between di erent layers. The states of the model are characterized by a dimensionless wave number k = (!=c)d, where ! is the frequency and c is the vacuum speed of light.

We study the model by means of the transfer-matrix method. The state of the system is described by the vector u_n with components representing the wave eld, E_n ; and its spatial derivative, E_n^0 . The evolution of the vector u_n is

Phys. Rev. Lett. 81, 5390 (1998)

controlled by the matrix $X_n : u_{n+1} = X_n u_n$, where X_n is determined as follows:

$$X_{n} = \begin{pmatrix} 0 & & & 1 \\ & & \cos(k_{n} d_{n}) & \frac{1}{k_{n}} \sin(k_{n} d_{n}) \\ & & k_{n} \sin(k_{n} d_{n}) & \cos(k_{n} d_{n}) \end{pmatrix}$$
(1)

where $k_n = k^{p} \frac{1}{n}$. LE can be computed in accordance with the following de nition:

$$= \lim_{L \downarrow 1} \frac{1}{L} \ln \frac{k X^{(N)} u_0 k}{k u_0 k} ; \qquad (2)$$

where L is the length of the system, the matrix X $^{(N)}$ is a product of all X -matrices corresponding to each layer, X $^{(N)} = \frac{0}{1}^{N} X_{n}$, and u_{0} is a generic vector. LE determined according to Eq. (2) is a self-averaging quantity. For nite system s, however, it exhibits uctuations that are the main object of study of this paper.

In computer simulations we generated a sequence of random X -m atrices in accord with the model described above. The parameters of the model were chosen as follows: " $_{\rm A} = 1$, " $_{\rm B} = 12$; $d_{\rm A} = 1$ and the mean width of the B layers $hd_B i = 1$. The standard deviation of d_B is a measure of the disorder in the model. The results of the calculations are presented in qures below. Fig. 1 shows the frequency dependence of LE and its variance, var() = h^2 i h^2 , for frequencies covering one of the band-gaps. The behavior of coincides with the results reported previously in Ref. [4,5,8]. The variance of at the same time dem onstrates anom alous non-monotonic behavior with two maxim a inside the band. In the region between the maxima, var() changes oppositely to ; approaching its minimum value at the center of the gap. Such a behavior is clearly inconsistent with SPS, which dictates that var() = (2=L) [9,11,13]. W hen the dispersion of our random variable increases, the maxim a of var() moves toward the center of the gap, and the central minimum raises. At some critical value, $_{
m cr}$, double-peaked structure of var () dissapear, and at > $_{
m cr}$ the variance exhibits only one maximum and goes along with LE itself. The results presented in this gure show that localization properties of band and band-edge states are di erent from those of the gap states. This di erence sharply manifests itself in the dependence of LE upon shown in Fig. 2 for dierent k. This dependence undergoes a strong qualitative change when the wave num ber m oves tow and the center of the gap. The di erence in behavior of LE corresponding to the states from the pass band and the gap was previously discussed in R efs. [6,7,14]. Our results show that the change between di erent shapes of the function () occurs within a narrow frequency interval of the order of m agnitude of 0:01% suggesting existence of a well de ned boundary between di erent groups of state. It is remarkable that this boundary coincides with the position of the respective maximum of var(). For > cr, where cr corresponds to the transform ation between di erent types of behavior of var(), all functions () for di erent k m erge together dem onstrating behavior independent of frequency of the states.

Fig. 3 presents var() directly plotted versus . In order to obtain this gure, we combine frequency dependences of LE and its variance in the region covering several bands of the parent periodic system. This gure illustrates the violation of the SPS in our system. It is clear from comparison between this plot and the plot in Fig. 1 that anom alous non-linear dependence of var() versus is caused by the states from the inner region of the band gap between the two maxim a of var(). The multibranch structure of the plot shows the lack of universality in this dependence: it is di erent for di erent band gaps. Indeed, we checked that di erent branches originate from frequencies corresponding to di erent band-gaps. D ouble-lines, which form each of the branches, correspond to di erent halves of the same band gap. The insert in Fig. 3 presents one of the branches that was obtained by Itering out all the frequencies except those that belong to one half of a band-gap.

The nonuniversal behavior of states from di erent band-gaps and a violation of SPS are closely related phenom ena. The intim ate relationship between nonuniversality and SPS is dem onstrated in Fig. 4. These plots show the evolution of the dependence of var() versus with an increase of the value of the standard deviation, ; of the layers' thickness. One can observe that with an increase of , the variance of approaches a regular linear dependence upon

. And along with this, all the branches from the di erent band-gaps merge into one universal curve. It happens at approxim ately the same values of at which the maxim a on the frequency dependence of var() disappear, signaling about complete eroding of the initial band structure by the disorder. However, a destruction of the initial spectrum is not a uniform (in terms of frequencies) process - som e bands disappear at sm aller disorder than others. Therefore, di erent branches of the graph in Fig. 4 return to the universal behavior at di erent values of the disorder parameter,

The presented results suggest that the probability distribution function of LE, P (), in the case of the inner gap states, cannot be described by a single parameter. We nd, how ever, that in the asim ptotic lim it L ! 1, P () retains its gaussian form with var() / 1=L. That means that statistical properties of the gap states are characterized by two independent parameters. The sim ilar situation occurs in the Anderson model in the case of locally strong scattering

[11,12]. In our situation the local scattering, characterized by the m ism atch between the dielectric param eters of the layers, is weak. The considered system, therefore, presents an example when two-param eter scaling occurs due to properties of the initial spectrum of the system rather then due to the strength of the disorder.

To suggest a qualitative explanation of the results let us rst consider the nonmonotonic behavior of var(). It is more convenient to start with the states arising in the center of the forbidden band, which exhibit the smallest uctuations of . The reason for this behavior lies in the fact that states deep in the forbidden band can only arise due to a strong deviation from the initial periodic structure. The probability of such events is small, and such defect con gurations, occurring at di erent parts of the structure, are separated from each other by distances much greater than localization lengths of states emerging due to these deviations. The wave functions corresponding to di erent states do not overlap and such con gurations can be considered as isolated defects. It is wellknown (see, for exam ple, [2]) that the localization length in this case is determ ined solely by the initial spectrum of the system and the frequency of the corresponding local state. Therefore, uctuations of would be equal to zero in the idealized situation of isolated defects. In the real case, we have sm all uctuations due to overlap of exponential tails of di erent states, and rare occasions when two defects appears close to each other.

W hen k moves from the center of the band-gap toward the boundary, the density of the congurations responsible for the states at corresponding frequencies and their localization lengths increase. First this leads to an increase in the uctuation of LE because the localization length is determined now by complexes of several interacting defect congurations, and becomes sensitive to the uctuating structure of such complexes. However, as the band boundary is approached, the elect of self-averaging comes into play. W it has increase of spatial overlap between states localized at dilerent centers, self-averaging of LE becomes more elective, leading, therefore, to the decrease of var(). The interplay between these two tendencies generates nonmonotonic behavior of var() presented in Fig. 1.

A rgum ents sim ilar to that presented above can explain the di erence in the the -dependence of LE for states from the inner part of the band-gaps and boundary states. The behavior of LE for states from the pass-bands and states at the band edges is well understood: / ² for states from the pass bands, and / ²⁼³ at the band edges [4]. It is also clear that when ! 0; LE for states from the band-gap tends to a non zero value, which is just an inverse penetration length through the forbidden band. This penetration length obviously decreases when frequency approaches the center of the band-gap. D isorder results in em ergence of a sm all num ber of states with frequencies in the inner part of the gap. These states enhance propagation of waves due to a process sim ilar to resonant tunneling, reducing by this m eans LE. These argum ents cannot be applied to states at the band edge because their penetration length at = 0 is so large that even sm all disorder makes them indistinguishable from the states at the pass-band side of the edge.

It is clear from the presented results that the violation of SPS and the absence of universality in the considered system are due to nonmonotonic behavior of var(). It is interesting, however, to exam ine this behavior from the standpoint of general arguments leading to SPS [9]. According to these arguments, SPS is realized when the localization length $l_{loc} = 1$ is much greater than the phase random ization length l_{ph} . In the random phase model [9] it is assumed that phase random ization occurs at a microscopic scale, and, violation of the inequality l_{loc} l_{ph} m eans that the localization length also becom es of m icroscopic size. It is natural, therefore, not to expect universality in this case. In our situation, how ever, localization length remains macroscopical even for states deep inside the gap. Therefore, the absence of SPS is not related to the in uence of microscopic details of the system . At the same time one could expect the increase in lph in this spectral region, because the phase of a wave changes only when it crosses a localized state, which are very rare in this spectral region. One can assume, therefore, that for the state from the inner region of the band gap one can have $l_{\rm ph} > l_{\rm loc}$ even though both these lengths remain macroscopical. In order to check this assumption, we studied a distribution of the phase, and determ ined the phase random ization length using simple Neyman-Person² statistical tests to check the uniform ity of the distribution. We used the plane wave representation for the transferm atrix, and following Ref. [12], de ne the phase, as a relative phase responsible for the scaling behavior of LE. The results of the simulation con im that the phase random ization length increases inside the gap, and exceeds the localization length for the states between maxim a of var(). We also found that the transition from the inequality $l_{\rm bh}$ < $l_{\rm loc}$ to $l_{\rm oh}$ > $l_{\rm loc}$ occurs approximately in the same critical region, which separates the band-edge states from the inner states in Figs.1 and 2.

To conclude, M onte-C arb computer simulation of wave localization properties of a one-dimensional random periodic-on-average system shows that the spectrum of the system can be divided into two groups of states with qualitatively di erent statistical behavior of the Lyapunov exponent and a narrow critical region separating these groups. The rst group combines states from pass-bands of the parent periodic system and band edge states from the band-gaps. The statistical properties of this group are similar to the properties of the Anderson m odel and can be described by the single-parameter-scaling. The other group consists of states from the inner region of the band-gaps and demonstrate a number of anom alies. The variance of LE, for this group decreases when the frequency approaches

the center of a band-gap resulting in a strong deviation from single-param eter-scaling-like behavior. The dependence of var() upon LE is nonuniversal for these states and is di erent for di erent band gaps. The transition between the two groups is also accompanied by the reversal of the relationship between the localization length and phase random ization length: for a pass-band and band edge states $l_{\rm ph} < l_{\rm loc}$, and $l_{\rm ph} > l_{\rm loc}$ for inner band-gap states. An increase in the degree of random ness beyond a wellde ned critical value erodes the di erence between the groups and returns the system to the regular single-param eter-scaling mode of behavior. This can be interpreted as a complete destruction of the original band structure by disorder.

W e are pleased to acknow ledge stim ulating discussions with B L.A ltshuler. W e wish to thank S.Schwarz for reading and commenting on the manuscript. This work was supported by the NSF under grant No.DMR-9632789 and by a CUNY collaborative grant.

- [1] P.Erdos and R.C. Herndon. A dvances in Physics, 31, 65 (1982).
- [2] IM. Lifshits, SA. Gredeskul, LA. Pastur. Introduction to the theory of disordered systems. (A W iley-Interscience Publication, New York) 1988.
- [3] V M. Gasparian, B L. Altshuler, A G. A ronov and Z A. Kasamanian. Phys. Lett. A, 132 201 (1988).
- [4] B.A. van Tiggelen, A. Tip, J. de Phys. I (Paris), 1, 1145 (1991).
- [5] A R. McGum, K. T. Christensen, F. M. Mueller, A A. Maradudin, Phys. Rev. B 47, 13120 (1993).
- [6] JM. Frigerio, J. Rivory, P. Sheng. Optics Commun. 98 231 (1993).
- [7] V D. Freilikher, B A. Liansky, IV. Yurkevich, A A. Maradudin, A R. McGum, Phys. Rev. E 51 6301 (1995).
- [8] M. M. Sigalas, C. M. Soukoulis, C.-T. Chan, D. Turner, Phys. Rev. B 53, 8340 (1996).
- [9] P W .Anderson, D J. Thouless, E. Abraham s, and D S. Fisher. Phys. Rev. B, 22, 3519 (1980).
- [10] B J. Shklovskii and A L. E fros. E lectron properties of doped sem iconductors (Springer, New York, 1984).
- [11] A.Cohen, Y.Roth, and B.Shapiro.Phys.Rev.B, 38, 12125 (1988).
- [12] A.D.Stone, D.C.Allan, and J.D.Joannopoulos. Phys. Rev. B, 27 836 (1983).
- [13] A.D. Stone, P.A.Mello, K.A.Muttalib, and J.L.Pichard in: Mesoscopic phenomena in solids, ed.B.L.Altshuler, P.A. Lee, R.A.Webb, (Elseiver Science Publishers, Amsterdam) 1991.
- [14] L.I.Deych, D.Zaslavsky, and A.A.Lisyansky, Phys. Rev. E 56, 4780 (1997).

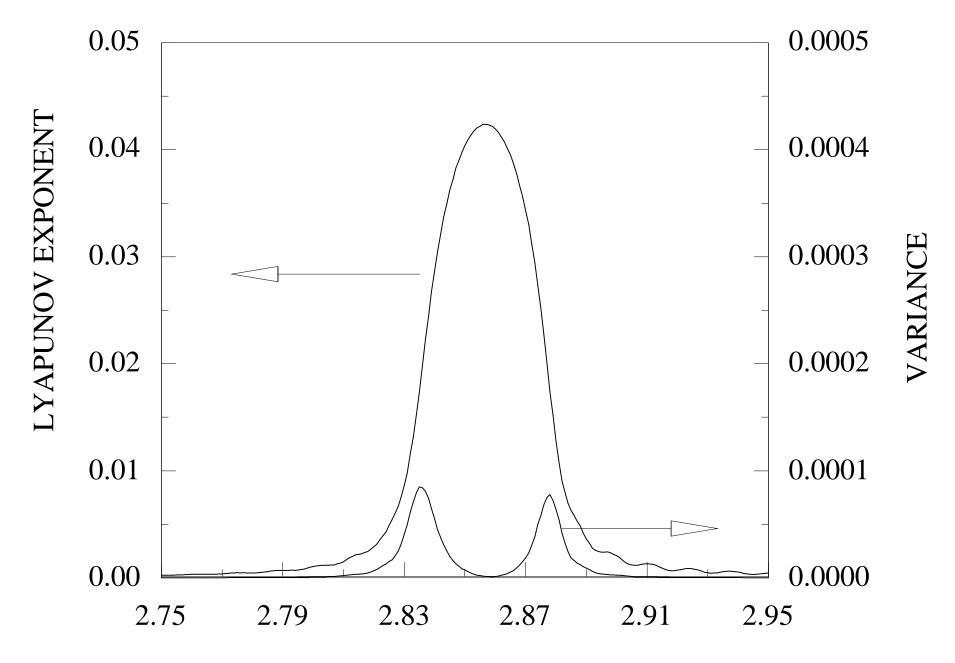
FIGURE CAPTIONS

Fig. 1. Frequency dependence of the Lyapunov exponent, ; and its variance, var(); for the frequencies covering a band-gap (2.83 < k < 2.88) and band edges of the underlying structure. The graph was obtained for a system with 200 layers, so that states with 2.82 < k < 2.89 have localization lengths shorter than the system 's size.

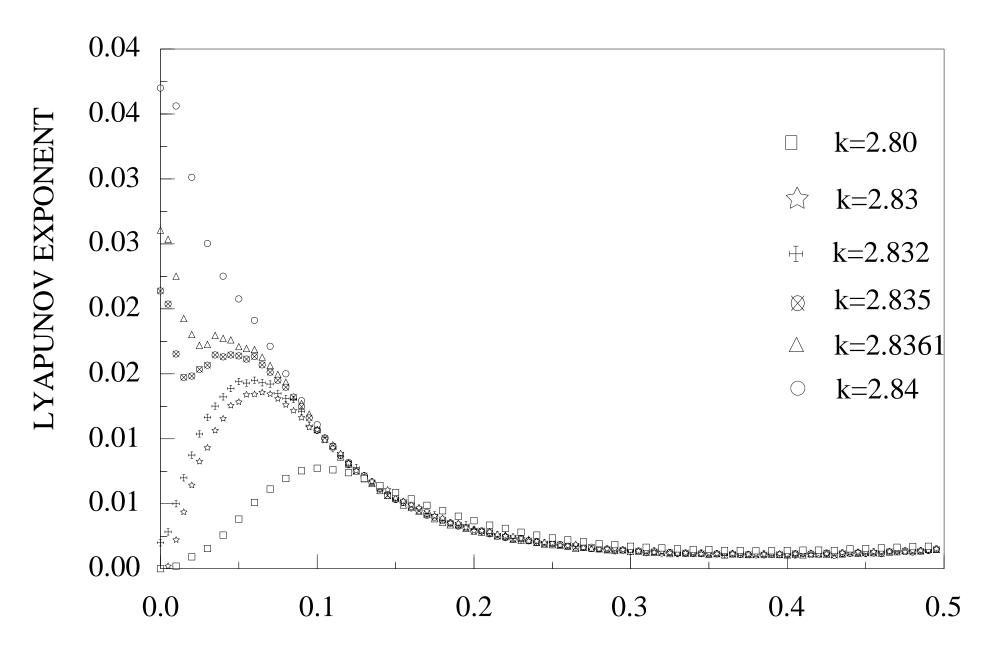
Fig. 2. The dependence of the Lyapunov exponent, ; upon the standard deviation, ; of the random layers' thicknesses for di erent k in the vicinity of k = 2.835, which approximately corresponds to the left maximum of var() shown in Fig. 1.

Fig. 3. Variance of versus . The graph was obtained by m eans of combining frequency dependencies of var() and for the frequency region covering four band-gaps of the parent periodic structure. The insert corresponds to frequencies from the left half of the second band-gap.

Fig. 4. Evolution of the graph from Fig. 3 with increase of . It is seen how di erent branches raise gradually and form the universal curve corresponding to the prediction of SPS. Note that = 0.08 on the second graph is close to, but still sm aller than, the critical value of that m arks the start of the universal behavior of the graphs in Fig. 2.

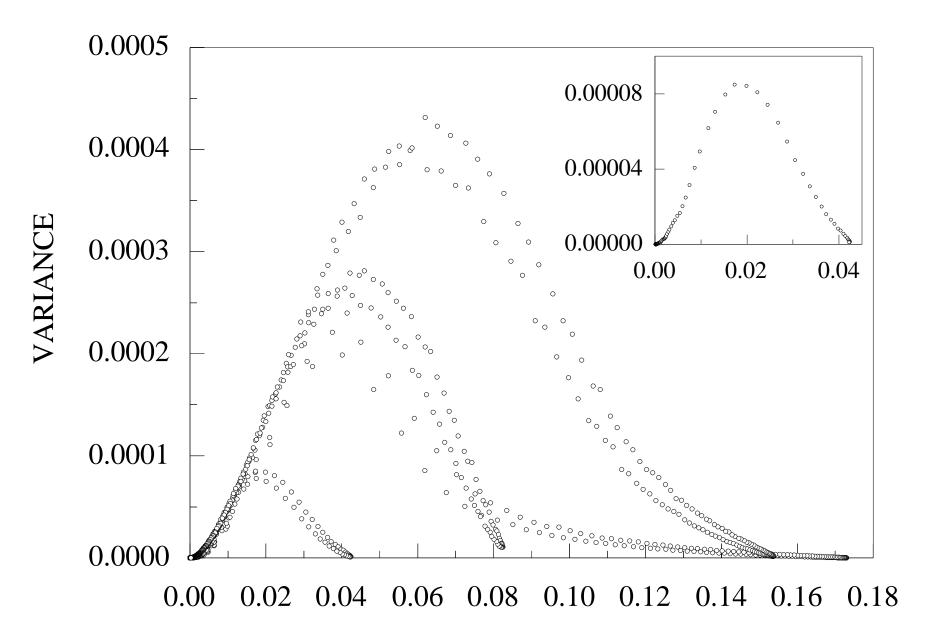


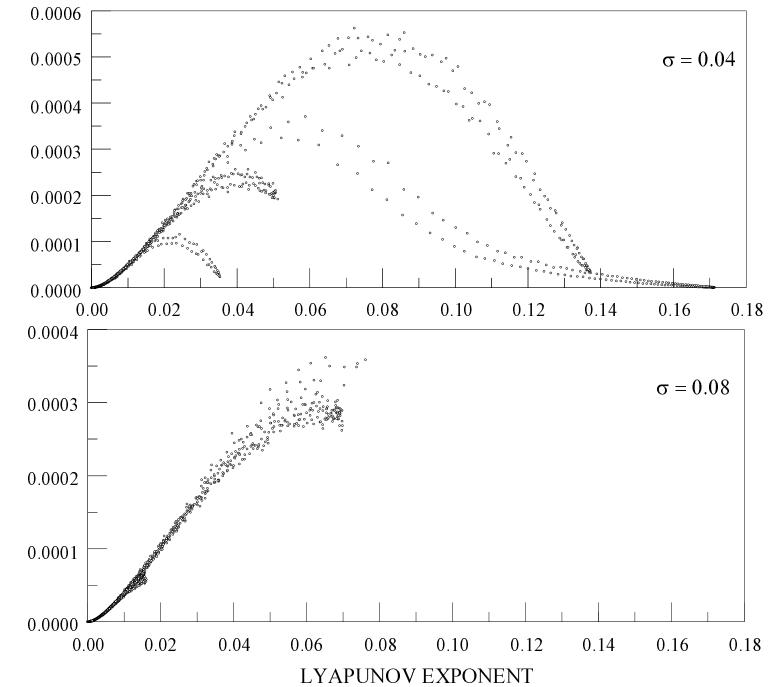
k



σ

LYAPUNOV EXPONENT





VARIANCE