N on Planck equilibrium radiation in plasm a model of early

Universe

S.A. Trigger

Joint Institute for High Temperatures, Russian Academy of Sciences, 13/19, Izhorskaia Str., Moscow 127412, Russia; em ail:strig@gm x.net

Consideration of the adiabatic character of radiation expansion in early Universe leads to the conclusion that equilibrium distribution of the primordial radiation in the presence of charged particles could be di erent from the Planck distribution in some regions of the spectrum. The equilibrium distribution of electrom agnetic radiation (the black body radiation) is generalized for the system containing an extrem ely dense fully ionized plasma. The conditions of the adiabatic expansion of radiation for the model of the early Universe are found.

PACS number(s): 42.50 Ar, 05.30.-d, 42.50 Ct, 52.25.-b

The equilibrium distribution of photons in the background cosm ic radiation [1, 2] obeys the P lanck law with high accuracy in the microwave region of the spectrum. However, the prim ordial radiation existed in the high density plasm a medium. The plasm a composition in early U niverse changed with time. Evolution of the composition of the elementary particles in this plasm a is not yet clear enough. However, it is possible to consider the changes of the tem perature and density in the adiabatically expanding plasm a of a xed composition.

The presence of the fully ionized plasm a leads to the distortion of the P lanck distribution of radiation in low-frequency limit, when the plasm a frequency $_{p}$ is of the same order with the current frequency. The therm odynam ic functions of such radiation are the functions of the dimensionless parameter h $_{p}$ =T. When h $_{p}$ =T 1, the therm odynam ic functions for radiation closely coincide with the ones obtained with the P lanck distribution. However,

in the case when h $_{p}$ =T 1 the situation dram atically changes. Realization of this latter condition in the early Universe seems possible. In this case our understanding of the history of the Universe is modiled.

A coording to the P lanck law [3, 4] the spectral energy distribution of the black radiation in volume V is equal

dE (!) =
$$\frac{V}{{}^{2}c^{3}} \frac{h!^{3}d!}{\exp(h!=T)}$$
; (1)

where c is the velocity of light. This formula implies that there is equilibrium between photons and m atter at temperature T. Interaction between the photons and m atter should be small enough as not to disturb ideality of the photon gas. The net absorption and creation of photons by m atter in the volum e V are absent, these processes are in a balance. A lso, interaction between the photons them selves is extrem ely weak. At the same time, to reach equilibrium in the photon gas, a weak photon-m atter interaction is necessary. These conditions are satis ed quite well in gases for all frequencies that lie far away from the frequencies of the absorption lines of m atter.

The P lanck law has been veri ed experimentally, e.g. by pumping laser radiation into the empty (or lled with a rare ed gas) cavity through a smallhole and then observing the spectral distribution of the radiation emitted through the hole. The spectral distribution of the emitted radiation is the P lanck distribution with high accuracy.

At the same time there exists a medium, plasma, in which the electrom agnetic radiation can exist without damping or with a weak damping, and it possesses a dimension than that in vacuum, where ! = ck.

Let us consider a fully ionized plasma in some volum e V. We suppose that the plasma itself is in the equilibrium state, and having the same temperature T as the surrounding matter. The condition of small damping of the transversalm ode $! = {}^{p} \frac{1}{c^{2}k^{2} + \frac{2}{p}}$ in plasma [5] is ! , where $_{p}$ is the plasma frequency of the electrons and is the characteristic collision frequency between the charged particles. The characteristic values of the collision frequency are equal to $= {}^{3=2}Ze^{4}nL=4^{p}\overline{2}T^{3=2}m^{1=2}$ for low frequencies, and to $_{!} = {}^{4} \frac{p}{2}\overline{2}Ze^{4}nL=3T^{3=2}m^{1=2}$ - for high frequencies. Here, ' , where n is the electron density and L is the Coulomb logarithm for the electron-ion collisions. In uence of the collisions on the radiation eld is small if $_{p}$, and ! . The condition of weak interaction

between the particles can then be written as

$$\frac{Z^{2}L}{4}$$
 ¹⁼³ 1; (2)

where we use the interaction parameter in the form $e^{2n^{1=3}}=T$. It needs to be mentioned that for one-component plasm a the damping of oscillations is entirely absent.

Below, we apply the general concept of stationary level of quasiparticle excitations (here – electrom agnetic waves) in plasm a: dam ping of electrom agnetic waves is compensated for by the perm anent creation of the new waves in the equilibrium plasm a at constant tem perature.

The number of oscillations in volum eV with the components of the wave vector k in the intervals dk = dk_xdk_ydk_z is equal V d³k=(2)³. Then, the number of oscillations with the modulus k = jk jequals V k²dk=2². Taking into account the existence of two independent polarizations of oscillations and the dispersion equation for the transversal oscillations in plasm a ! = $p \frac{p}{c^2k^2 + \frac{p}{p}}$, we not the number of oscillations with the frequency ! in the form

$$\frac{v^{p} \frac{1}{!^{2} \frac{p}{p}! d!}}{^{2}c^{3}};$$
(3)

N aturally, the Bose distribution by frequencies is valid for the transversalm odes in plasm as, which are the Bose quasiparticles. Therefore, the spectral distribution for electrom agnetic waves in plasm a has the form

dE (!)=d! =
$$\frac{Vh!^2}{{}^2c^3} \frac{p}{\exp(h!=T)} \frac{1}{1} (! p);$$
 (4)

where $(! _{p})$ denotes the unit-step function which rejects the fact that transversal oscillations with $! < _{p}$ are absent in plasma. By introducing the dimensionless variable q = h! = T and the parameter $a = h_{p} = T$, we can rewrite (4) in the form :

dE (q)=dq =
$$\frac{VT^4}{h^3 c^3} \frac{q^2}{exp(q)} \frac{q^2}{1} (q a)$$
: (5)

The changes in spectral curves as a function of q for various parameters a are given in the Fig. 1.

In the plasma, the position of maximum in the spectral distribution is a function of the parameter a (Fig. 2).

For a ! 0 the maximum value approaches the P lanck lim it $q_{max}^0 = 2;822$. For the case a 1 the position of maximum approaches $q_{max}^1 = a + \frac{1}{2a}$ (according to Eq. (5). Now, we have $q_{n ax} > a$ for any a, and not only for the asymptotically large values of the parameter a. In the classical limit, we nddE (!)=d! from Eq. (4)

dE (!)=d! =
$$\frac{V!T}{{}^{2}C^{3}} q \frac{1}{!^{2}} \frac{2}{p} (! p)$$
: (6)

Formula (4) is a generalization of the Rayleigh-Jeans classical result (e.g. [6]) for the case of fully-ionized plasma. Formally, Eq. (5) can be easily obtained by calculating the energy of electrom agnetic eld in a transparent medium [7]

$$= \frac{1}{4} \quad (E^{2})_{!} \frac{d[!"(!)]}{d!} + (H^{2})_{!} ; \qquad (7)$$

if we use for the frequency-dependent dielectric function "(!) in plasma (the case of a small damping, when Im "(!) ! 0) the expression " = 1 $_{p}^{2}$ =!² and take into account the expressions for the correlation functions of the electrical (E²)! and of the magnetic (H²)! elds

"(!) (E²)_! = (H²)_! =
$$\frac{2!^{3}h^{3=2}(!)}{c^{3}}$$
 coth $\frac{h!}{2T}$: (8)

It is necessary to stress here that for the ultra-relativistic tem peratures, when $T > mc^2$ (here m is the mass of the charged particles which determ ines the dom inating contribution in the current plasm a frequency of the primordial plasma), the spectrum of the transversal mode is diment from $! = \frac{p}{\frac{2}{p} + c^2k^2}$ and depends on the tem perature. The spectrum of the transversalm ode is determined by the dielectric function

$$\mathbf{u}^{tr} = 1 + \frac{e^2 n c}{! kT} \qquad \frac{2!}{ck} + 1 \qquad \frac{!^2}{c^2 k^2} \qquad \ln \frac{ck}{ck+1} \mathbf{j} ; \qquad (9)$$

where the charge e and the density n are related to the dom inant (for determ ination of the transversal plasm a mode) fraction of the plasm a, existing at any given moment. In general, the expression for the spectrum cannot be written in analytical form. For the region of frequencies $!^2 = 2 e^2 nc^2 = T$, the radiation distribution is close to the P lanck distribution, because the spectrum approximately is described by the form ula $!^2 \cdot 2 ne^2 c^2 = T + c^2 k^2 \cdot c^2 k^2$. The asymptotic behavior of the spectrum for a small k has the form

$$!^{2} = \frac{4 e^{2}nc^{2}}{T} + \frac{3}{2}c^{2}k^{2}$$
(10)

Therefore, the gap in the spectrum of radiation distribution and the deviation from the P lanck distribution are structurally sim ilar to Eq. (4). However, in the case of the ultra-relativistic tem peratures, the deviation appears near the value of $!^2 = \frac{4}{T} \frac{e^2 n c^2}{p}$, instead of $! = \frac{1}{p}$ being valid in the region of the tem peratures T m c^2 .

Let's now calculate the therm odynam ic properties of the equilibrium electrom agnetic radiation in plasm a (for simplicity we restricted the consideration below by the region of the non-relativistic tem peratures, where the analysis can be done in a more general form). Since the chem ical potential is equal to zero, the therm odynam ic potential coincides with the free energy F, which can be written in the form

$$F = \frac{8 \text{ VT}}{(2)^3 \text{c}^3} \int_{p}^{2} \frac{1}{p} \frac{q}{12} \frac{q}{p} \ln [1 \exp(h! = T)]; \quad (11)$$

We suppose that the quasiparticles in plasm a can be in rst approximation considered as an ideal gas. Then Eq. (11) can be rewritten as

$$F = \frac{V T^{4}}{3^{2} c^{3} h^{3}} \int_{h_{p}=T}^{Z_{1}} dx [x^{2} (h_{p}=T)^{2}]^{3=2} \frac{1}{exp(x) 1}$$
 (12)

Therefore, the free energy can be represented as

$$F = F_0 (h_p = T);$$
 (13)

where

$$(h_{p}=T) = \frac{15}{4} \int_{h_{p}=T}^{Z_{1}} dx [x^{2} (h_{p}=T)^{2}]^{3=2} \frac{1}{exp(x) 1}$$
(14)

The function $F_0 = V^2 T^4 = 45 (hc)^3$ is the free energy for the free photon gas for the case when plasma is absent. For small and large values of the ratio $h_p = T$, the function can be written as

$$(h_p=T ! 0) ' 1 \frac{5}{2^2} (h_p=T)^2;$$
 (15)

and

$$(h_p=T = 1)' = \frac{45^{p} \cdot \overline{3}}{4} (h_p=T)^{3=2} \exp(h_p=T);$$
 (16)

respectively. The function (a $h_p=T$) is shown on Fig. 3.

The entropy of radiation S = @F = @T is expressed as

$$S = \frac{4F_0}{T} \quad (h_p = T) + \frac{3(h_p)^2}{4T^2} \quad (h_p = T);$$
 (17)

where the function is determined by

$$(h_{p}=T) = \frac{15}{4} \int_{h_{p}=T}^{Z_{1}} dx [x^{2} (h_{p}=T)^{2}]^{1=2} \frac{1}{\exp(x)}$$
(18)

Since $(0) = 5=2^{2}$, the entropy for the case a 1 is equal:

$$S' = \frac{4F_0}{T} - 1 - \frac{5a^2}{8^2}$$
: (19)

It means that for a 1 the adiabatic expansion of the radiation eld is close to the case of the ideal photon gas TV 0 ¹, where $_{0} = 4=3$. The sm all correction 0 to the value of $_{0}$ ($_{0} + ^{0}$) is a function of the system's parameters 0 , $5a^{2}=24$ ² lnV.

For the opposite case, when a 1, taking into account that (a 1) = 15exp (a)= 4 , we not the entropy

$$S' = \frac{4F_0}{T} \frac{45a^2 \exp(a)}{4^4} = \frac{VT}{2} \frac{2}{p} \exp(h_p = T)}{2hc^3};$$
 (20)

Let us apply this theory to matter and radiation in the early Universe at the stage when them atter was still in the plasm a-like state (prim ordial plasm a), but the equilibrium between radiation and plasm a had already been reached. We will now determ ine the time-dependent plasm a frequency $_{\rm p}$ (t) = $_{\rm p}$ (t), which is the sum of the dimension time-dependent plasm a frequencies of the charged particles existing at the moment t. Time dependence is the consequence of the expansion of the Universe in time V = V (t) and, the connected with this expansion, transform ation of the number and species of particles N (t) in prim ordial plasm a. If one denotes, in the model, the moment of the prim ordial plasm a recombination as t₀, and uses the adiabatic relation for radiation eld V 1 T = const with = 4=3 (which follows from the conservation of the P lanck radiation entropy S_P), then

$$S_{\rm P} = \frac{4F_0}{T} = \frac{4^{-2}VT^3}{45\,(hc)^3} \,.$$
(21)

In reality, the recombination process took time which is small in comparison with the typical expansion time. Let us suggest, in accordance with the model of H ot Universe, that in the moment t_0 , the P lanck distribution for radiation was valid, as the density was too low to satisfy the inequality $h_p(t_0)=T(t_0)$ 1. The accepted estimation for the characteristic recombination temperature is $T(t_0)$ 4000K. Let us consider the behavior of parameter a (t) $h_p(t)=T(t)$ for earlier time t t_0 . Taking into account Eq. (21) we nd

$$a(t) = a(t_0) \frac{V(t_0)}{V(t)} = a(t_0) \frac{T(t)}{T(t_0)} = (22)$$

Therefore, for the model of the early Universe, the parameter a(t) decreases in time and for t_0 can be of the same order or bigger than unity. For simplicity we suggest that the

quantity of the lightest $(=_{0})$ charged particles is conserved, i.e. N₀ (t) = const. The more accurate condition for the decrease of the parameter a(t) in time, which takes into account the changing composition of the charged particles in primordial plasma, requires the increase in time of the ratio $_{p}(t)V^{1=3}(t) = _{p}(t_{0})V^{1=3}(t_{0})$. The condition a(t) 1 is attainable if the period of time between the set-up of the time-dependent equilibrium state for radiation eld in the primordial plasma and its recombination $_{0}$, is of the same order or bigger than $= t_{p}$ t_{p} , where t_{1} is the root of the equation $a(t_{1}) = 1$. If the condition a(t) 1 is full led, then, we have the isentropic process with the entropy determined by Eq. (20). In this case (if the number of the light charged particles is conserved) we not the time evolution of the parameter a(t) for $t < t^{0}$ t_{1} (in the region a(t) 1) in the form

$$a(t) = a(t^{0}) + \ln \frac{T(t)}{T(t^{0})}$$
 : (23)

Therefore, the parameter a(t) decreases in time for the region a 1, as well as for the region where a 1. If the state of the plasm a and the radiation eld at the moment of recombination are characterized by the parameter $a(t_0)$ 1 and this state of the system is the result of the adiabatic expansion of another state at the moment t t_0 with the parameter a(t) > 1, we arrive at

$$\frac{T(t_0)}{T(t)} = \frac{a^2(t_0)}{a^2(t)} \qquad (a(t)) + \frac{3a^2(t)}{4} \qquad (a(t)) :$$
(24)

The adiabat for the radiation eld is shown on the Fig.4.

It is easy to see that the process of adiabatic expansion of the prim ordial radiation with the parameter a(t) > 1 would lead to the dimension future scenarios of the Universe evolution, when the equilibrium radiation eld is described after P lanck, and by using the generalized (for the case of arbitrary h $_{p}$ =T) distributions.

A cknow ledgm ent

The author thanks to W. Ebeling, M.V. Fedorov, A.M. Ignatov, M.B. Pyshnov, A.A. Rukhadze and P.P.J.M. Schram for valuable discussions, and D. Montgomery who had attracted my interest to the problem of equilibrium radiation in plasma at extremal parameters. This work has been supported by The Netherlands Organization for Scientic Research (NW O) and the Russian Foundation for Basic Research.

- [1] G.Gamow, The Creation of the Universe, Viking, 1961
- [2] A A. Penzias and R W .W ilson, 1965, A strophysical Journal 142, 419-421.
- [3] M. Planck, Annalen der Phys. vol. 1, p. 719 (1900)
- [4] M Planck, Annalen der Physik, vol. 4, p. 553 (1901)
- [5] V P. Silin and A A. Rukhadze, Electrom agnetic properties of plasm a and plasm a-like m edium, Publishing "G osatom izdat", M oscow, 1961
- [6] M.Bom, Atom ic Physics, Dover, New York, 1969
- [7] E M . Lifshitz, L P. Pitaevskii, Statistical Physics, part 2, "Science" Publishing, M oscow, 1978

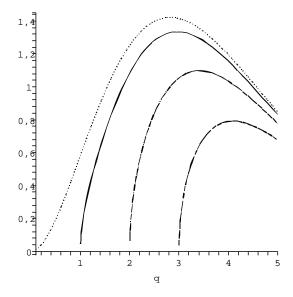


Figure 1: The dimensionless spectral distributions dE (q)/dq for a=0 (P lanck distribution), and a = 1;2;3 (non-P lanck equilibrium radiation, the curves are from the top down) as functions of the parameter q = h! = T. The parameter a equals $a = h_p = T$.

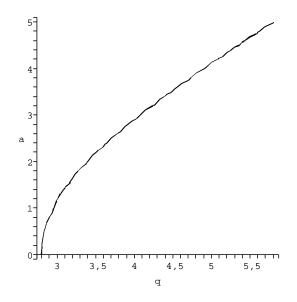


Figure 2: The positions of maximums q of the equilibrium radiation density in plasm a as function of the parameter a.

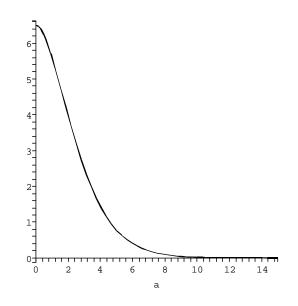


Figure 3: The function determining the free energy $F = F_0$ (a).

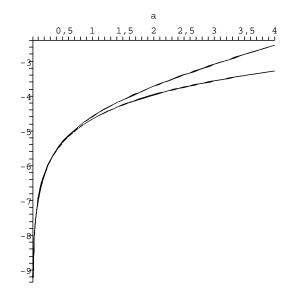


Figure 4: The ratio $a(t_0)$ as a function of the values of the parameter a(t) for the xed value of the parameter $T(t_0)=T(t) = 0.0001$. The upper curve: the arbitrary values of the parameter a; calculation based on non-P lanck distribution. The lower curve is calculated with the P lanck distribution extended to the region a > 1, where this distribution is not valid. The curves are plotted in the logarithm is scale.