Pairing and density-wave phases in Boson-Ferm ion mixtures at xed lling

F.D.Klironomos and S.W.Tsai

Physics Department, University of California, Riverside, CA 92521

(D ated: M arch 23, 2024)

We study a mixture of ferm ionic and bosonic cold atoms on a two-dimensional optical lattice, where the ferm ions are prepared in two hyper ne (isospin) states and the bosons have Bose-E instein condensed (BEC). The coupling between the ferm ionic atoms and the bosonic uctuations of the BEC has similarities with the electron-phonon coupling in crystals. We study the phase diagram for this system at xed ferm ion density of one per site (half-lling). We nd that tuning of the lattice parameters and interaction strengths (for ferm ion-ferm ion, ferm ion-boson and boson-boson interactions) drives the system to undergo antiferrom agnetic ordering, s-wave and d-wave pairing superconductivity or a charge density wave phase. We use functional renorm alization group analysis where retardation e ects are fully taken into account by keeping the frequency dependence of the interaction vertices and self-energies. We calculate response functions and also provide estim ates of the energy gap associated with the dom inant order, and how it depends on di erent parameters of the problem.

PACS num bers: 03.75 M n,05.10 C c,71.10 F d,71.10 H f

Recent advances in manipulating ultracold atoms in optical lattices have produced remarkable results spanning a variety of modern condensed matter physics phenomena such as the realization of the Mott-insulator transition [1], ferm ionic super uidity [2], the realization of the Tonks-Girardeau gas[3], and the Berezinskii(Kosterlitz-Thouless transition [4], just to name a few indicative ones. The experimental control over a wide range of parameters associated with these type of systems renders them a favorite physics playground both for experimentalists and theorists alike. In particular, a boson-ferm ion mixture (BFM) system can provide a fascinating testing ground for a large section of theoretical physics [5] furthering our understanding of condensed matter phenomena.

P revious work has explored part of the vast and rich phase space associated with this two-species system by em ploying mean-eld or variational type of approaches and allowing for uctuating occupation numbers for both ferm ions and bosons[6, 7, 8, 9, 10]. A sexpected, these approaches provide a good general picture of the rich phasespace but are unable to capture the delicate interplay and competition of correlation e ects in a quantitative manner which can be a useful reference for experimentalists. A more recent work, based on ourm ethodology of analysis[11], was the rst approach to study this type of system beyond mean-eld lim itations but (as in all previous studies) was applied only for the regime v_F Vs, where retardation e ects between the ferm ionic dynam ics dictated by the Ferm i velocity $v_{\text{F}}\,$ and the bosonic dynam ics dictated by the sound velocity v_s are not im portant. It is very important to investigate the physics beyond this regime since v_F v is experimentally accessible and in fact, retardation can play a crucial role in the interplay of orders. The above considerations have prom pted us to focus our attention on this type of system and com plem ent on the physical understanding of it by

applying our theoretical apparatus originally developed for the electron-phonon type of system [12].

The framework under which we work is based on functional renorm alization group (fRG) analysis for twodim ensional ferm ions [13] in the presence of phonons when full retardation is taken into consideration [14]. This approach has the important advantage of including all com peting ferm ionic processes under a given (one-loop) accuracy approximation in an unbiased way, so that all possible orders are studied on an equal basis, contrary to m ean eld theory for example which always presupposes a manifested order. The only necessary ingredient that is required for this study to work is the bosonic system to be in the Bose-Einstein condensation phase (BEC) which leads to an electron-phonon type of ferm ion-boson interaction (linear to rst order in the bosonic eld) [11]. This allows us to integrate the bosons out and build an e ective ferm ionic theory, and consequently apply the fRG analysis to investigate all possible orders of interest the ferm ions can undergo, while taking retardation e ects fully into account. W hat is interesting to realize is that our study can be generalized for any type of a two-component it inerant ferm ionic system on a square lattice in the presence of a gapless collective mode that renorm alizes attractively the ferm ionic interaction. All of our results will rem ain valid within that context.

The standard model used to study itinerant ferm ions and bosons on a lattice is the Hubbard model. For a typical BFM system consisting of neutral atoms (40 K for ferm ions and 87 Rb for bosons) that interact through short-range van der W aals forces a good approximation consists only of hardcore (onsite) intra-species (ferm ionferm ion U_{ff}, boson-boson U_{bb}) repulsive interactions and inter-species (ferm ion-boson U_{fb}(q)) repulsive or attractive interactions. A dditionally, the presence of a twocom ponent isospin quantum number among ferm ions relaxes Pauli's exclusion principle limitations for s-wave type of scattering events (lowest in energy) and opens up a large and rich phase space previously inaccessible for \spinless" ferm ionic atom s. This type of two-component ferm ionic system in the presence of a collective mode can e ectively map and simulate a large variety of correlated electronic system s in condensed matter physics[5]. The role of isospin in this case is played by di erent total angular momentum projection states for the 40 K atom s, which can additionally be exploited for Feshbach resonance type of tuning of the inter-species scattering strength U_{fb}[15].

The Ham iltonian for this system of itinerant ferm ions and bosons on a two-dimensional square lattice has the form

$$H = \frac{X}{k_{r}} f_{k_{r}}^{Y} f_{k_{r}} f_{k_{r}} + \frac{X}{q} B_{q}^{Y} B_{q}$$

$$+ \frac{1}{2V} \frac{X}{k_{r}^{k_{r}^{Y}} G_{q}^{Y}} U_{bb} B_{k+q}^{Y} B_{k} B_{k^{0} q}^{Y} B_{k^{0}}$$

$$+ \frac{1}{V} \frac{X}{k_{r}^{k^{0};q}} U_{fb}(q) f_{k+q}^{Y} f_{k_{r}} B_{k^{0} q}^{Y} B_{k^{0}}$$

$$+ \frac{1}{V} \frac{X}{k_{r}^{k^{0};q}} U_{ff} f_{k+q}^{Y} f_{k_{r}^{*}} f_{k_{0}^{*}} f_{k^{0};t_{r}}^{Y} f_{k^{0};t_{r}}^{$$

where f_k ; B_q are the ferm ion, boson operators respectively, $k = 2t_{f,b} (\cos k_x + \cos k_y)$ f,b are the corresponding dispersion relations dictated by the square lattice symmetry, with $t_{f,b}$ being the overlap integrals and f,b the chemical potentials for the ferm ions and bosons respectively.

For the purpose of this study we will focus our attention at half-lling for the ferm ions ($_{\rm f}$ = 0) where the pairing-related phases (s,d-wave) superconductivity (sSC, dSC) can compete with the nesting-related phases like charge density wave (CDW) and antiferrom agnetism (SDW), and a rich landscape of phase space becomes available for the ferm ionic system to explore[14]. This amounts to ferm ion numbers in the range $10^3 \{10^4 \text{ for typical optical lattice parameters a = 400 \text{nm on 2D optical harm onic traps of frequency } = 2$

is well within experimental capabilities. A dditionally, at half-lling besides the presence of nesting on the Ferm i surface there are van H ove singularities as well that can enhance the interplay and competition among all orders. Our assumption of BEC for the bosons allows us to expand the bosonic operators in Eq. (1) according to $B_q = \frac{1}{N_0} \frac{1}{q;0} + B_q$, where the creation (B_q^V) or destruction (B_q) of quasiparticles follows from uctuations (B_0) of the macroscopic num ber N₀ of condensate atom s. C onsequently we can perform the usual B ogoliubov transform mation and linearize the inter-species interaction introducing the gapless collective mode

$$q_{q} = \frac{q_{q}}{\mathbf{u}_{q}(\mathbf{u}_{q} + 2n_{b}U_{bb})};$$
 (2)

where $\mathbf{"}_{q} = {b \atop q; b= 4t_{b}}$ is the free-boson dispersion relation (chem ical potential exactly at the non-interacting ground state), and $n_{b} = N_{0}=V$ is the BEC density which for all practical purposes can be considered as the bosonic lling factor on the lattice.

This is the xed point of our theory as far as the stability of the bosonic system in the presence of ferm ions is concerned. It has been experim entally shown [16, 17, 18] that the BEC can be stable in the presence of ferm ionic atom s provided the two-species num bers do not exceed 10⁵ atom s in the optical trap in the absence of an optical lattice. The presence of an optical lattice will stabilize the system against phase separation or collapse to even higher densities, since both processes rely on the interspecies interaction U_{fb} dom inating over the kinetic energy scales associated with the weakly con ned atoms, and three-body recombination processes becoming relevant as well. The lattice will introduce experimentally tunable kinetic energy scales associated with the hopping of atom s from lattice point to lattice point (t_{f ib}) com peting with U_{fb} and consequently stabilizing the system .

Dynamical uctuations of the BFM around this xed point can be modeled in the Matsubara representation. After the bosonic elds associated with uctuations of the BEC are integrated out[11, 12] we arrive at the fully retarded e ective ferm ionic interaction given by

$$\mathfrak{P}_{ff}(k_1;k_2;k_3) = U_{ff} \frac{U_{fb}^2 = U_{bb}}{1+4^2 2^2 \cos(k_1 - k_3)_x + \cos(k_1 - k_3)_y} \frac{!_{k_1 - k_3}^2}{(!_1 - !_3)^2 + !_{k_1 - k_3}^2};$$
(3)

where k_i (i!_{n_i};k_i), $p!_{n_i}$ are the ferm ionic M atsubara frequencies, and = $t_b=2n_bU_{bb}$ is the healing length of the BEC. As we see, uctuations of the BEC renormalize U_{ff} with an attractive and frequency-dependent part which is not a ected by the attractive or repulsive

nature of the inter-species interaction U_{fb}[8]. The im – portance of retardation is determ ined by Eq. (2) which in the longwavelength lim it de nes the acoustic velocity $v_s = \frac{P}{2t_b U_{bb} n_b}$. For ferm ionic velocities (v_F ' $2t_f$) m uch sm aller than v_s one recovers the m ean- eld lim it

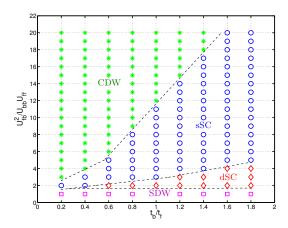


FIG.1: (Color online) P hase diagram for U_{ff} = $0.4t_f$, U_{bb} = $0.8t_f$, and n_b = 2.5. B lue circles indicate sSC, red rhom buses indicate dSC, m agenta squares SDW, and green stars CDW type of ordering. D ashed lines are guides to the eye.

for $\mathfrak{F}_{\mathrm{ff}}[B]$. On the other hand, retardation dominates ¥ and the competition of phases is enhanced. for v. This regime can be achieved experimentally since there are two tunable param eters (t_b, U_{bb}) that can be adjusted in situ for a given system con guration (n_b) . The healing length plays an important role in the competition of phases since it de nes the length-scale overwhich bosonic correlations are present [10]. If these correlations, which enter the attractive part of the ferm ionic interaction, are short-ranged 1 (in units of the lattice constant) this will favor CDW (at half-lling) competing with s-wave type of pairing. If on the contrary > 1, the lattice sym metry becomes visible and exotic pairing phases enter the competition [10, 11] along with SDW (at half-lling). This is re ected throughout our results as well as we discuss below .

Our fRG analysis for the ferm ionic system was applied at zero tem perature for the electron-phonon system at half-lling[14]. It involves the self-consistent integration of fast-m odes, determ ined by the energy cut-(') = $4t_f e$ (' is the RG-step in the integration process) which renormalizes the ferm ionic interaction until a divergence occurs as the limit '! 1 is approached. At half-lling the presence of van Hove singularities on the Ferm i surface allows us to focus our attention only on k-space processes around the singular points $Q_1 = (;0) + k$ and $Q_2 = (0;) + k$, called the two-patch approximak with jkj tion. As a result, a general ferm ion-ferm ion coupling $U_{ff}(k_1;k_2;k_3)$ reduces in m om entum -space to four nonredundant couplings associated with the scattering processes of g_1 $U_{ff} (Q_1; Q_2; Q_2), g_2$ $U_{ff} (Q_1; Q_1; Q_1),$ $U_{ff} (Q_1; Q_2; Q_1)$, where $U_{ff} (Q_1; Q_1; Q_2), g_4$ g₃ we have suppressed the frequency dependence for clarity. The di erent orders of interest are de ned in term s

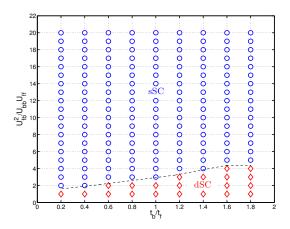


FIG. 2: (Color online) Phase diagram for $U_{ff} = 0.4t_f$, $U_{bb} = 0.8t_f$, and $n_b = 2.5$ in the lim it v_F v_s where retardation is not in portant. In this case, the whole CDW phase disappears. Symbols are same as in Fig. (1) and dashed line is guide to the eye.

of these couplings according to [19]

$$u_{(sd)SC} = 2(q_2 q_3);$$
 (4)

$$u_{SDW} = 2(g_4 + g_3);$$
 (5)

$$u_{CDW} = 2(2q + q_3 q_1);$$
 (6)

where the signs are chosen so that all orders diverge to positive values when they strongly renormalize. In this two-patch approximation the elective interaction of Eq. (3) reduces to the pairs of

$$g_{1;3} (!_{1}; !_{2}; !_{3}) = U_{ff} - \frac{U_{fb}^{2}}{U_{bb}} \frac{8t_{b}^{2} = 2}{(!_{1} - !_{3})^{2} + \frac{8t_{b}^{2}}{2}(1 + 8^{-2})}; (7)$$

$$g_{2;4}(!_{1};!_{2};!_{3}) = U_{ff} - \frac{U_{fb}^{2}}{U_{bb}}_{!_{1};!_{3}}; \qquad (8)$$

which are inherently anisotropic $(1_1;1_3)$ is the K ronecker delta). This inherent anisotropy can enhance d-wave pairing for example in the regime where $g_2 < 0; g_3 > 0$ with $\dot{g}_3 j > \dot{g}_2 j$ as Eq. (4) shows. Finally, in order to account for all frequency channels correctly one needs to evaluate the susceptibilities of the di erent orders and identify the most divergent one [14].

We have perform ed our fRG analysis and have investigated various parameter ranges associated with the experimentally tunable set of $fU_{ff}; U_{fb}; U_{bb}; t_b; t_f; n_bg$. As is reasonably expected, for $U_{fb}^2 = U_{bb}U_{ff} < 1$ the elective interaction of Eq. (3) remains repulsive and antiferrom agnetic ordering dominates throughout the range of param – eter space. Interesting physics arises when $U_{fb}^2 = U_{bb}U_{ff}$

1. In Fig. (1) we present the phase diagram our fRG analysis produces for $U_{ff} = 0.4t_f$, $U_{bb} = 0.8t_f$ and $n_b = 2.5$ and a range of $U_{fb}^2 = U_{bb}U_{ff} > 1$, $t_b = t_f$ values. We notice that even at half-lling a large region of the phase diagram is taken over by pairing related phases. This is the essential new result of this work and the di erence with

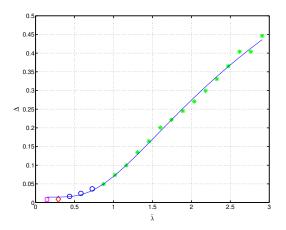


FIG. 3: (Color online) Evolution of the gap along $t_b=t_f=0.6$ of Fig. (1) with identical symbol scheme for the di erent orders. The blue line tting was according to $= 0.015 + 3.326 \exp((3.101 +)=)$.

previous studies, where mean-eld[10] and $v_F << v_s$ fRG [11] focused on di erent dopings for the ferm ionic system . Both were unable to capture at half-lling the rich interplay of orders and their strong dependence on $t_{\rm b}$. As $t_{\rm b}$ is strengthened, the bosonic correlation length (which is independent of U_{fb}) becomes larger allowing for boson-mediated attraction among the ferm ions to reach over many lattice sites increasing the Cooper pair sizes and allowing ferm ions to avoid on-site pairing and the associated energy cost of U_{ff}. For sm all U_{fb} values this mechanism is detrimental for CDW and only when the bosonic correlation length 1=2 can CDW win over s-w ave pairing. For larger values of U_{fb} charge order can survive over sSC in a region 1=2< 1. If the range of the attractive interaction exceeds the lattice constant value then pairing across di erent sites becom es energetically favorable and CDW becom es subleading.

At this point we should mention that the 1=2 condition for CDW to appear indicates that the BEC phase has weakened as a whole and long range order has been lost. In free space, the consequence of this is that our linear approxim ation of coupling ferm ions to only the bosonic density uctuationsm ight not be adequate, there will be lots of quasiparticle excitations. Nevertheless, we believe that even if those processes are taken into account the strong in uence of the lattice and the presence of nesting on the Ferm i surface will sustain the CDW order to be experimentally observed.

As we mentioned in the introduction, all previous works on this type of system have ignored retardation effects. This is an a priori assumption based on comparing the free-spacem asses of 40 K and 87 Rb[10]. When the lattice is turned on, one should be comparing band-masses related to $t_{\rm f}$, $t_{\rm b}$ which can be tuned to any range and consequently $v_{\rm F}$; $v_{\rm s}$ can be independently set experimentally. In Fig. (2) we show the same phase diagram as in Fig. (1) without retardation taken into consideration, which effects and the same phase diagram is the figure of the same phase diagram is the same phase diagram is the figure of the same phase diagram is the figure of the same phase diagram is the same phase diagram is the figure of the same phase diagram is the figure of the same phase diagram is the same phase diagram is the same phase diagram is the figure of the same phase diagram is the same phase diag

fectively amounts to setting $!_1 = !_3$ for all frequency channels in Eqs. (7-8). We have recovered the results at half-lling of the previous fRG study [11]. Antiferrom agnetism is expected to take over at the $U_{\rm fb}^2 = U_{\rm bb} U_{\rm ff} < 1$ region. As it can be clearly seen by contrasting the two phase diagram s, retardation is very in portant at tuning the ferm ionic phases.

O ur analysis has the additional advantage of qualitatively producing the energy gap associated with the dom – inant orders, = $4t_f e^{\circ}$, just by following the critical RG-step ('c) at which they diverge. We can de ne

$$= \frac{U_{fb}^{2}}{2U_{bb}} \frac{2+8}{1+8}^{2};$$
(9)

as the average anisotropic coupling strength of the ferm ion-boson interaction (easily derived from Eqs.(7-8)) and investigate the functional form of (). In Fig. (3) we show the evolution of the gap along the $t_b=t_f=0.6$ direction in Fig. (1), where the ferm ionic system passes through all four phases. The functional form we use for the tting is $= d_1 + d_2 \exp((d_3 + d_3)) + d_1 = 0.015, d_2 = 3.326, d_3 = 3.101.$

In conclusion we have applied functional renorm alization group method with full retardation for a bosonferm ion mixture system on an optical lattice when the ferm ions are at half-lling and the bosons have Bose-E instein condensed. We nd a rich phase diagram providing quantitative estim ates for the experim ental observation of the competing orders. Additionally, we have produced a functional dependence of the energy gap of the dom inant orders with the average boson-ferm ion coupling strength.

W e would like to acknow ledge fruitful discussions with K aryn Le H ur and Antonio C astro N eto.

E lectronic address: fkliron@physics.ucr.edu

- ^Y E lectronic address: swtsai@physics.ucr.edu
- [1] M . G reiner et al., Nature 415, 39 (2002)
- [2] M . G reiner et al., N ature 426, 537 (2003)
- [3] B. Paredes et al., Nature 429, 277 (2004)
- [4] Z.Hadzibabic et al., Nature 441, 1118 (2006)
- [5] M . Lew enstein et al., cond-m at/0606771
- [6] H.P.Buchler and G.Blatter, Phys. Rev. A 69, 063603
 (2004); H.P.Buchler and G.Blatter, Phys. Rev. Lett.
 91, 130404 (2003)
- [7] M. Lewenstein et al., Phys. Rev. Lett. 92, 050401 (2004)
- [B] F. Illum inati and A. A Ibus, Phys. Rev. Lett 93, 090406 (2004)
- [9] K. Sengupta, N. Dupuis, and P. Majumdar, cond-m at/0603162
- [10] D.-W. W ang, M. D. Lukin, and E. Dem ler, Phys. Rev. A 72, 051604 (R) (2005)
- [11] L.M athey et al, Phys. Rev. Lett. 97, 030601 (2006)
- [12] S.W .Tsaietal, Phys. Rev. B 72, 054531 (2005).
- [13] R.Shankar, Rev.M od. Phys. 66, 129 (1994)

- [14] F.D.K lironom os, S.W. Tsai, Phys.Rev.B 74, 205109
 (2006)
- [15] F.Ferlaino et al, Phys.Rev.A 73, 040702(R) (2006)
- [16] G . M odugno et al., Science 297, 2240 (2002)
- [17] G.Roatiet al, Phys.Rev.Lett.89, 150403 (2002)
- [18] C.Ospelkaus et al, Phys. Rev. Lett. 96, 020401 (2006)
- [19] H.J.Schulz, Europhys. Lett. 4, 609 (1987)