Antoine Georges

Centre de Physique Theorique, Ecole Polytechnique, 91128 Palaiseau Cedex, France

Lectures given at the Enrico Ferm i Sum m er School on "Ultracold Ferm i Gases" organized by M . Inguscio, W . K etterle and C . Salom on (Varenna, Italy, June 2006)

Sum m ary. Various topics at the interface between condensed m atter physics and the physics of ultra-cold ferm ionic atoms in optical lattices are discussed. The lectures start with basic considerations on energy scales, and on the regimes in which a description by an elective H ubbard m odel is valid. Q ualitative ideas about the M ott transition are then presented, both for bosons and ferm ions, as well as m ean-eld theories of this phenom enon. A ntiferrom agnetism of the ferm ionic H ubbard m odel at half-lling is brie y reviewed. The possibility that interaction elects facilitate adiabatic cooling is discussed, and the importance of using entropy as a therm on eter is emphasized. G eom etrical frustration of the lattice, by suppressing spin long-range order, helps revealing genuine M ott physics and exploring unconventional quantum m agnetism. The importance of m easurem ent techniques to probe quasiparticle excitations in cold ferm ionic systems is emphasized, and a recent proposal based on stim ulated R am an scattering brie y reviewed. The unconventional nature of these excitations in cuprate superconductors is emphasized. 1. { Introduction: a novel condensed m atter physics.

The remarkable recent advances in handling ultra-cold atom ic gases have given birth to a new eld: condensed matter physics with light and atom s. Arti cial solids with unprecedented degree of controllability can be realized by trapping bosonic or ferm ionic atom s in the periodic potential created by interfering laser beam s (for a recent review, see Ref. [5], and other lectures in this volum e).

Key issues in the physics of strongly correlated quantum systems can be addressed from a new perspective in this context. The observation of the M ott transition of bosons in optical lattices [18,23] and of the super uidity of ferm ionic gases (see e.g. [19,26,52,6]) have been in portant m ilestones in this respect, as well as the recent in aging of Ferm i surfaces [27].

To quote just a few of the many promising roads for research with ultra-cold ferm ionic atom s in optical lattices, I would emphasize:

the possibility of studying and hopefully understanding better som e outstanding open problems of condensed matter physics, particularly in strongly correlated regimes, such as high-temperature superconductivity and its interplay with M ott localization.

the possibility of studying these system s in regim es which are not usually reachable in condensed m atter physics (e.g under tim e-dependent perturbations bringing the system out of equilibrium), and to do this within a highly controllable and clean setting

the possibility of \engineering" the many-body wave function of large quantum system s by manipulating atom s individually or globally

The present lecture notes certainly do not aim at covering all these topics ! Rather, they represent an idiosyncratic choice re ecting the interests of the author. Hopefully, they will contribute in a positive manner to the rapidly developing dialogue between condensed matter physics and the physics of ultra-cold atom s. F inally, a warning and an apology: these are lecture notes and not a review article. Even though I do quote som e of the original work I refer to, I have certainly om itted in portant relevant references, for which I apologize in advance.

2. { Considerations on energy scales.

In the context of optical lattices, it is convenient to express energies in units of the recoil energy:

$$E_{R} = \frac{\sim^{2} k_{L}^{2}}{2m}$$

in which $k_L = 2 = L$ is the wavevector of the laser and m the mass of the atom s. This is typically of the order of a few m icro-K elvins (for a YAG laser with L = 1.06 m and ⁶Li

atom s, E_R ' 1:4 K). When venturing in the cold atom s community, condensed matter physicists who usually express energy scales in Kelvins (or electron-Volts...!) will need to remember that, in units of frequency:

The natural scale for the kinetic energy (and Ferm i energy) of atom s in the optical lattice is not the recoil energy how ever, but rather the bandwidth W of the B loch band under consideration, which strongly depends on the laser intensity V_0 . For a weak intensity $V_0 = E_R$, the bandwidth W of the lowest B loch band in the optical lattice is of order E_R itself (the free space parabolic dispersion $^{2}k^{2}=2m$ reaches the boundary of the rst B rillouin zone at $k = -d = k_L$ with d = -L = 2 the lattice spacing, so that W ' E_R for small $V_0 = E_R$). In contrast, for strong laser intensities, the bandwidth can be m uch smaller than the recoil energy (Fig. 1). This is because in this lim it the motion of atom s in the lattice corresponds to tunneling between two neighboring potential wells (lattice sites), and the hopping am plitude (¹) thas the typical exponential dependence of a tunnel process. Speci cally, for a sim ple separable potential in D (= 1;2;3) dimensions:

(1)
$$V(r) = V_0 \sum_{i=1}^{X^0} \sin^2 k_L r_i$$

one has [51]:

(2)
$$t=E_R = 4 \quad {}^{1=2} (V_0=E_R)^{3=4} e^{-2(V_0=E_R)^{1=2}}$$
; $V_0 = E_R$

The dispersion of the lowest band is well approximated by a simple tight-binding expression in this limit:

(3)
$$\mathbf{"}_{k} = 2t \operatorname{cosk}_{i}$$
$$\underset{i=1}{\overset{X^{0}}{=}}$$

corresponding to a bandwidth $W = 4D t E_R$. The dependence of the bandwidth, and of the gap between the rst two bands, on $V_0=E_R$ are displayed on Fig.1.

Since W is much smaller than E_R for deep lattices, one may worry that cooling the gas into the degenerate regime might become very di cult. For non-interacting atoms, this indeed requires T "_F, with "_F the Ferm i energy (energy of the highest occupied state), with "_F W for densities such that only the lowest band is partially occupied.

 $^(^{1})$ I could not force myself to use the notation J for the hopping amplitude in the lattice, as often done in the quantum optics community. Indeed, J is so commonly used in condensed m atter physics to denote the magnetic superexchange interaction that this can be confusing. I therefore stick to the condensed matter notation t, not to be confused of course with time t, but it is usually clear from the context.

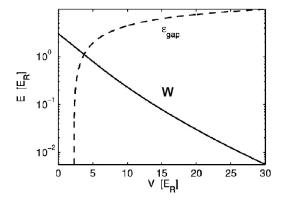


Fig.1. { W idth of the low est B loch band and gap between the st two bands for a 3-dimensional potential, as a function of laser intensity (in units of E_R) (adapted from R ef. [4]). Note that in 3 dimensions, the two low est bands overlap for a weak lattice potential, and become separated only for V₀ & 2:3E_R.

A diabatic cooling m ay however come to the rescue when the lattice is gradually turned on [4]. This can be understood from a very simple argument, observing that the entropy of a non-interacting Ferm i gas in the degenerate regime is limited by the Pauli principle to have a linear dependence on temperature:

S / T D (" $_{\rm F}$)

where D (") is the density of states. Hence, TD ("_F) is expected to be conserved along constant entropy trajectories. D ("_F) is inversely proportional to the bandwidth W (with a proportionality factor depending on the density, or band lling): the density of states is enhanced considerably as the band shrinks since the one-particle states all t in a sm aller and sm aller energy window. Thus, T=W is expected to be essentially constant as the lattice is adiabatically turned on: the degree of degeneracy is preserved and adiabatic cooling is expected to take place. For more details on this issue, see Ref. [4] in which it is also shown that when the second band is populated, heating can take place when the lattice is turned on (because of the increase of the inter-band gap, cf. Fig. 1). For other ideas about cooling and heating e ects upon turning on the lattice, see also Ref. [22]. Interactions can signi cantly modify these e ects, and lead to additional mechanisms of adiabatic cooling, as discussed later in these notes (Sec. 6).

Finally, it is important to note that, in a strongly correlated system, characteristic energy scales are in general strongly modi ed by interaction e ects in comparison to their bare, non-interacting values. The e ective mass of quasiparticle excitations, for example, can become very large due to strong interaction e ects, and correspondingly the scale associated with kinetic energy may become very small. This will also be the scale below which coherent quasiparticle excitations exist, and hence the e ective scale for

Ferm i degeneracy. Interaction e ects m ay also help in adiabatically cooling the system how ever, as discussed later in these notes.

3. { W hen do we have a H ubbard m odel?

I do not intend to review here in details the basic principles behind the trapping and manipulation of cold atoms in optical lattices. O ther lectures at this school are covering this, and there are also excellent reviews on the subject, see e.g. Refs. [5, 24, 51]. I will instead only summarize the basic principles behind the derivation of the elective ham iltonian. The focus of this section will be to emphasize that there are some limits on the range of parameters in which the elective ham iltonian takes the simple single-band Hubbard form [49, 48].

I consider two-com ponent ferm ions (e.g two hyper ne states of identical atom ic species). The ham iltonian consists in a one-body term and an interaction term :

$$H = H_0 + H_{int}$$

Let m e rst discuss the one-body part, which involves the lattice potential V_L (r) as well as the potential of the trap (or of the G aussian waist of the laser) V_T (r):

(5)
$$H_0 = \frac{X^2}{2m} r^2 + V_L(r) + V_T(r)$$
 (r) $H_{0L} + H_{0T}$

The trapping potential having a shallow curvature as compared to the lattice spacing, the standard procedure consists in nding rst the Bloch states of the periodic potential (e.g. treating afterwards the trap in the local density approximation). The Bloch functions $_{k}$ (r) (with an index labelling the band) satisfy:

(6)
$$H_{0L}j_{k} i = "_{k}j_{k} i$$

with $_k$ (r) = e^{ik} \tilde{u}_k (r) and u_k a function having the periodicity of the lattice. From the B loch functions, one can construct W annier functions w_R (r) = w (r R), which are localized around a speci c lattice site R :

(7) $w_{R}(r) = w(r R) = \sum_{k=k}^{X} e^{ik R} (r) = \sum_{k=k}^{X} e^{ik(r R)} u_{k}(r)$

In Fig. 2, I display a contour plot of the W annier function corresponding to the lowest band of the 2-dimensional potential (1). The characteristic spatial extension of the W annier function associated with the lowest band is l_1 d (the lattice spacing itself) for a weak potential V_0 E_R , while l_1 =d $(E_R = V_0)^{1=4}$ 1 for a deep lattice V_0 E_R . The latter estimate is simply the extent of the ground-state wave-function of the harm onic oscillator in the quadratic well approximating the bottom of the potential.

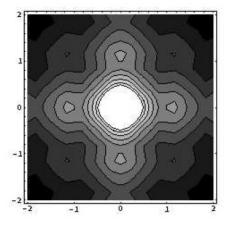


Fig. 2. { Contour plot of the W annier function corresponding to the lowest band in the twodimensional separable potential (1) with $V_0 = E_R = 10$. The function has the symmetry of the square lattice, and has secondary maxima on nearest-neighbor sites. The intensity of these secondary maxima control the hopping amplitude. From R ef [48].

The ferm ion eld operator can be decomposed on the localised W annier functions basis set, or alternatively on the B loch functions as follows:

(8)
$$Y(r) = \begin{cases} X & X \\ W & (r R) q_R^{Y} = \begin{cases} X \\ R & k \end{cases} (r) q_k^{Y}$$

This leads to the following expression for the lattice part of the one-particle ham iltonian:

(9)
$$H_{0L} = \begin{bmatrix} X & X & X \\ W_{k} & C_{k}^{y} & C_{k} \end{bmatrix} = \begin{bmatrix} X & X & X \\ T_{RR} & T_{RR} & C_{R}^{y} & C_{RR} \end{bmatrix} \begin{bmatrix} X & X & X \\ T_{RR} & T_{RR} & C_{RR} \end{bmatrix} \begin{bmatrix} X & X & X \\ T_{RR} & T_{RR} & T_{RR} \end{bmatrix} \begin{bmatrix} X & X & X \\ T_{RR} & T_{RR} & T_{RR} \end{bmatrix} \begin{bmatrix} X & X & X \\ T_{RR} & T_{RR} & T_{RR} \end{bmatrix} \begin{bmatrix} X & X & X \\ T_{RR} & T_{RR} & T_{RR} \end{bmatrix} \begin{bmatrix} X & X & X \\ T_{RR} & T_{RR} & T_{RR} \end{bmatrix} \begin{bmatrix} X & X & X \\ T_{RR} & T_{RR} & T_{RR} \end{bmatrix} \begin{bmatrix} X & X & X \\ T_{RR} & T_{RR} & T_{RR} \end{bmatrix} \begin{bmatrix} X & X & X \\ T_{RR} & T_{RR} & T_{RR} \end{bmatrix} \begin{bmatrix} X & X & X \\ T_{RR} & T_{RR} & T_{RR} \end{bmatrix} \begin{bmatrix} X & X & X \\ T_{RR} & T_{RR} & T_{RR} \end{bmatrix} \begin{bmatrix} X & X & X \\ T_{RR} & T_{RR} & T_{RR} \end{bmatrix} \begin{bmatrix} X & X & X \\ T_{RR} & T_{RR} & T_{RR} \end{bmatrix} \begin{bmatrix} X & X & X \\ T_{RR} & T_{RR} & T_{RR} \end{bmatrix} \begin{bmatrix} X & X & X \\ T_{RR} & T_{RR} & T_{RR} \end{bmatrix} \begin{bmatrix} X & X & X \\ T_{RR} & T_{RR} & T_{RR} \end{bmatrix} \begin{bmatrix} X & X & X \\ T_{RR} & T_{RR} & T_{RR} \end{bmatrix} \begin{bmatrix} X & X & X \\ T_{RR} & T_{RR} & T_{RR} \end{bmatrix} \begin{bmatrix} X & X & X \\ T_{RR} & T_{RR} & T_{RR} \end{bmatrix} \begin{bmatrix} X & X & X \\ T_{RR} & T_{RR} & T_{RR} \end{bmatrix} \begin{bmatrix} X & X & X \\ T_{RR} & T_{RR} & T_{RR} \end{bmatrix} \begin{bmatrix} X & X & X \\ T_{RR} & T_{RR} & T_{RR} \end{bmatrix} \begin{bmatrix} X & X & X \\ T_{RR} & T_{RR} & T_{RR} \end{bmatrix} \begin{bmatrix} X & X & X \\ T_{RR} & T_{RR} & T_{RR} \end{bmatrix} \begin{bmatrix} X & X & X \\ T_{RR} & T_{RR} & T_{RR} \end{bmatrix} \begin{bmatrix} X & X & X \\ T_{RR} & T_{RR} & T_{RR} \end{bmatrix} \begin{bmatrix} X & T_{RR} & T_{RR} & T_{RR} \\ T_{RR} & T_{RR} & T_{RR} & T_{RR} \end{bmatrix} \begin{bmatrix} X & T_{RR} & T_{RR} & T_{RR} \\ T_{RR} & T_{RR} & T_{RR} & T_{RR} \end{bmatrix} \begin{bmatrix} X & T_{RR} & T_{RR} & T_{RR} \\ T_{RR} & T_{RR} & T_{RR} & T_{RR} \end{bmatrix} \begin{bmatrix} X & T_{RR} & T_{RR} & T_{RR} \\ T_{RR} & T_{RR} & T_{RR} & T_{RR} \end{bmatrix} \begin{bmatrix} X & T_{RR} & T_{RR} & T_{RR} \\ T_{RR} & T_{RR} & T_{RR} & T_{RR} & T_{RR} \\ T_{RR} & T_{RR} & T_{RR} & T_{RR} & T_{RR} & T_{RR} \\ T_{RR} & T_{RR} & T_{RR} & T_{RR} & T_{RR} & T_{RR} & T_{RR} \\ T_{RR} & T_{RR} \\ T_{RR} & T$$

with the hopping parameters and on-site energies given by:

(10)
$$t_{RR^{0}}^{()} = \begin{cases} X \\ e^{ik} (RR^{0}) \\ k \end{cases} = drw (rR) = \frac{2^{2}r^{2}}{2m} + V_{L}(r) w (rR^{0}) \end{cases}$$

Because the B both functions diagonalize the one-body ham iltonian, there are no interband hopping terms in the W annier representation considered here. Furtherm ore, for a separable potential such as (1), close exam ination of (10) show that the oppings are only along the principal axis of the lattice: the hopping am plitudes along diagonals vanish for a separable potential (see also Sec. 7).

Let us now turn to the interaction ham iltonian. The inter-particle distance and lattice spacing are generally much larger than the hard-core radius of the inter-atom ic potential. Hence, the details of the potential at short distance do not matter. Long distance properties of the potential are characterized by the scattering length a_s . As is well known, and described elsewhere in these lectures, a_s can be tuned over a wide range of positive or negative values by varying the magnetic eld close to a Feshbach resonance. Provided the extent of the W annier function is larger than the scattering length (l_1 a_s), the following pseudopotential can be used:

(12)
$$V_{int}^{i}$$
 (r r^{0}) = g (r r^{0}); g $\frac{4 \sim^{2} a_{s}}{m}$

The interaction ham iltonian then reads:

(13)
$$H_{int} = g dr_{*}^{y}(r)_{*}(r)_{\#}(r)_{\#}(r)$$

which can be written in the basis set of W annier functions (assumed for simplicity to be real) as follows:

(14)
$$H_{int} = \bigcup_{\substack{R_{1}R_{2}R_{3}R_{4} = 1 \ 2 \ 3 \ 4}}^{X} U_{R_{1}R_{2}R_{3}R_{4}}^{1} C_{R_{1}}^{y} C_{R_{2}}^{y} C_{R_{3}}^{y} C_{R_{4}}^{y} C_{R_{4}}^{y} C_{R_{4}}^{y}$$

with:

(15)
$$U_{R_{1}R_{2}R_{3}R_{4}}^{1234} = g drw_{1} (r R_{1})w_{2} (r R_{2})w_{3} (r R_{3})w_{4} (r R_{4})$$

The largest interaction term corresponds to two atoms on the same lattice site. Furthermore, for a deep enough lattice, with less than two atoms per site on average, the second band is well separated from the lowest one. Nelecting all other bands, and all interaction terms except the largest on-site one, one obtains the single-band Hubbard model with a local interaction term:

(16)
$$H_{H} = \begin{array}{c} X \\ t_{R R} \circ c_{R}^{y} \quad c_{R} \circ + U \\ R R & R \end{array} \begin{array}{c} X \\ \hat{n}_{R} & \hat{n}_{R} \\ R \end{array}$$

with:

$$U = q \quad drw_1 (r)^4$$

Ζ

For a deep lattice, using the above estim ate of the extension l_1 of the W annier function of the lowest band, this leads to [51] (com pare to the hopping am plitude (2) which decays exponentially):

Ζ

(18)
$$\frac{U}{E_R} \prime \frac{r}{a_s k_L} \frac{V_0}{E_R}^{3=4}$$

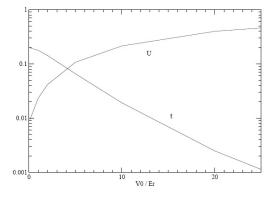


Fig. 3. { Hopping amplitude t and on-site interaction energy U, as a function of $V_0=E_R$, for the three-dimensional separable potential (1) corresponding to a cubic lattice. t is expressed in units of E_R and U in units of $100 E_R$ $a_s=d$, with a_s the scattering length and d the lattice spacing. From Ref [48].

The hopping am plitude and on-site interaction strength U, calculated for the low est band of a three-dimensional separable potential, are plotted as a function of $V_0 = E_R$ in Fig. 3.

Let us nally discuss the conditions under which this derivation of a simple singleband Hubbard model is indeed valid. We have made 3 assumptions: i) neglect the second band, ii) neglect other interactions besides the Hubbard U and iii) replace the actual interatom ic potential by the pseudopotential approximation. A ssumption i) is justi ed provided the second band is not populated (less than two ferm ions per site, and V_0 not too sm all so that the two bands do not overlap, ie V_0 $2:3E_R$ cf. Fig. 1), but also provided the energy cost for adding a second atom on a given lattice site which already has one is indeed set by the interaction energy. If U as given by (17) becomes $"_{k1}$) between the rst two bands, then it larger than the separation = k ("k2 is more favorable to add the second atom in the second band (which then cannot be neglected, even if not populated). Hence one must have U < . For the pseudopotential to be valid (assumption -iii), the typical distance between two atoms in a lattice well (which is given by the extension of the W annier function h) must be larger than the scattering length: 4 as. Am usingly, for deep lattices, this actually coincides with the and boils down to (at large V $_0 = E_R$): requirem ent U

(19)
$$\frac{a_s}{d} \cdot \frac{V_0}{E_R} = \frac{1-4}{2}$$

In order to see this, one simply has to use the above estimates of l_1 ($d(E_R = V_0)^{1=4}$) and $U = E_R$ ($a_s = d(V_0 = E_R)^{3=4}$) and that of the separation ' $(E_R V_0)^{1=2}$ in this limit. Eq. (19) actually shows that for a deep lattice, the scattering length should not be increased too much if one wants to keep a Hubbard model with an interaction set by the

scattering length itself and given by (18). For larger values of a_s , it may be that a oneband Hubbard description still applies (see how ever below for the possible appearance of new interaction term s), but with an elective U given by the inter-band separation rather than set by a_s . This requires a more precise investigation of the speci c case at hand $\binom{2}{}$.

Finally, the possible existence of other interaction term spesides the on-site U (-ii), and when they can be neglected, requires a more careful exam ination. These interactions must be smaller than U but also than the hopping twhich we have kept in the ham iltonian. In R ef. [49, 48], we considered this in more details and concluded that the most 'dangerous' coupling turns out to be a kind of 'density-assisted' hopping between two nearest-neighbor sites, of the form :

(20)
$$\begin{array}{c} X X \\ V_h \\ & \hat{n}_R ; \ c_R^y \ c_R \circ; + h \mathfrak{L} \\ & &$$

with:

where d denotes a lattice translation between nearest-neighbor sites, and the last form ula holds for a separable potential. The validity of the single-band Hubbard model also requires that V_h t; U. All these requirements insuring that a simple Hubbard model description is valid are summarized on Fig. 4.

4. { The M ott phenom enon.

Strong correlation e ects appear when atom s \hesitate" between localized and itinerant behaviour. In such a circum stance, one of the key di culties is to describe consistently an entity which is behaving simultaneously in a wave-like (delocalized) and particle-like (localized) manner. Viewed from this perspective, strongly correlated quantum systems raise questions which are at the heart of the quantum mechanical world.

The most dram atic example is the possibility of a phase transition between two states: one in which atoms behave in an itinerant manner, and one in which they are localized by the strong on-site repulsion in the potential wells of a deep lattice. In the M ott insulating case, the energy gain which could be obtained by tunneling between lattice sites (Dt'W) becomes unfavorable in comparison to the cost of creating doubly occupied lattice sites (U). This cost will have to be paid for sure if there is, for example, one atom per lattice site on average. This is the fam ous M ott transition. The proximity of a M ott insulating phase is in fact responsible for many of the intriguing properties of strongly correlated electron materials in condensed matter physics, as illustrated below in

 $[\]binom{2}{}$ This is rem in iscent of the so-called M ott insulator to charge-transfer insulator crossover in condensed m atter physics

rges

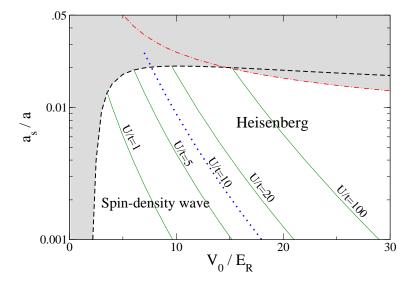


Fig. 4. { Range of validity of the simple one-band Hubbard model description, for a separable three-dimensional potential (1), as a function of lattice depth (normalized to recoil energy) $V_0=E_R$, and scattering length (normalized to lattice spacing) $a_s=d$. In the shaded region, the one-band Hubbard description is questionable. The dashed line corresponds to the condition U = 0.1, with the gap to the second band: above this line, other bands may have to be taken into account and the pseudopotential approximation fails, so that U is no longer given by (17). The dashed-dotted line corresponds to $V_h=t=0.1$: above this line, V_h becomes sizeable. These conditions may be somewhat too restrictive, but are meant to emphasize the points raised in the text. A lso indicated on the gure are: contour plots of the values of the Hubbard coupling U=t, and the regions corresponding to the spin-density wave and H eisenberg regimes of the antiferrom agnetic ground-state at half-lling (Sec.5). The crossover between these regimes is indicated by the dotted line (U=t=10), where $T_N = t$ is maximum. Figure from Ref. [49].

m ore details. This is why the theoretical proposal [23] and experim ental observation [18] of the M ott transition in a gas of ultra-cold bosonic atom s in an optical lattice have truly been pioneering works establishing a bridge between m odern issues in condensed m atter physics and ultra-cold atom ic system s.

41. Mean-eld theory of the bosonic Hubbard model. { Even though this school is devoted to ferm ions, I nd it useful to brie y describe the essentials of the mean-eld theory of the M ott transition in the bosonic Hubbard model. Indeed, this allows to focus on the key phenom enon (nam ely, the blocking of tunneling by the on-site repulsive interaction) without having to deal with the extra com plexities of ferm ionic statistics and spin degrees of freedom which com plicate the issue in the case of ferm ions (see below).

Consider the Hubbard model for single-component bosonic atom s:

(21)
$$H = \begin{array}{c} X \\ t_{ij}b_{i}^{y}b_{j} + \frac{U}{2} \\ i \end{array} \begin{array}{c} X \\ \hat{n}_{i}(\hat{n}_{i} \ 1) \\ i \end{array} \begin{array}{c} X \\ \hat{n}_{i} \end{array}$$

As usually the case in statistical mechanics, a mean-eld theory can be constructed by replacing this ham iltonian on the lattice by an elective single-site problem subject to a self-consistency condition. Here, this is naturally achieved by factorizing the hopping term [13, 43]: $b_i^y b_j$! const:+ $b_i^y i b_j + b_i^y h b_j i$ + uct:. A nother essentially equivalent form ulation is based on the Gutzwiller wavefunction [41, 31]. The elective 1-site ham iltonian for site i reads::

(22)
$$h_{e}^{(i)} = _{i}b^{y} _{i}b + \frac{U}{2}\hat{n}(\hat{n} 1) \hat{n}$$

In this expression, $_{i}$ is a \W eiss eld" which is determ ined self-consistently by the boson amplitude on the other sites of the lattice through the condition:

(23)
$$\begin{aligned} \sum_{i=1}^{X} t_{ij}hb_{ji} \\ j \end{aligned}$$

For nearest-neighbour hopping on a uniform lattice of connectivity z, with all sites being equivalent, this reads:

$$(24) = z thbi$$

These equations are easily solved numerically, by diagonalizing the elective single-site ham iltonian (22), calculating bia and iterating the procedure such that (24) is satisled. The boson amplitude bia is an order-parameter which is non-zero in the super uid phase. For densities corresponding to an integer number n of bosons per site on average, one nds that bia is non-zero only when the coupling constant U=t is smaller than a critical ratio $(U=t)_c$ (which depends on the lling n). For $U=t > (U=t)_c$, bia (and) vanishes, signalling the onset of a non-super uid phase in which the bosons are localised on the lattice sites. For non-integer values of the density, the system remains a super uid for arbitrary couplings.

It is instructive to analyze these m ean- eld equations close to the critical value of the coupling: because is then sm all, it can be treated in perturbation theory in the elective ham iltonian (22). Let us start with = 0. We then have a collection of disconnected lattice sites (i.e no elective hopping, offen called the \atom ic lim it" in condensed m atter physics). The ground-state of an isolated site is the number state jniwhen the chem ical potential is in the range 2 [(n 1)U;nU]. When is sm all, the perturbed ground-state becomes:

(25)
$$j_0 i = j_1 i \frac{p_n}{U(n-1)} j_1 i + \frac{p_{n+1}}{U_n} j_1 + 1i$$

so that:

(26)
$$h_{0} p j_{0} i = \frac{n}{U(n-1)} + \frac{n+1}{Un}$$

Inserting this in the self-consistency condition yields:

(27) =
$$zt \frac{n}{U(n-1)} + \frac{n+1}{Un} +$$

where \..." denotes higher order terms in . As usual, the critical value of the coupling corresponds to the vanishing of the coe cient of the term linear in (corresponding to the mass term of the expansion of the Landau free-energy). Hence the critical boundary for a xed average (integer) density n is given by:

(28)
$$\frac{zt}{U} = \frac{(n = U)(=U = n + 1)}{1 + =U}$$

This expression gives the location of the critical boundary as a function of the chem ical potential. In the (t=U; =U) plane, the phase diagram (Fig. 5) consists of lobes inside which the density is integer and the system is a M ott insulator. O utside these lobes, the system is a super uid. The tip of a given lobe corresponds to the the maximum value of the hopping at which an insulating state can be found. For n atom s per site, this is given by:

(29)
$$\frac{zt}{U}j_{c,n} = M \operatorname{ax}_{x^{2}[n-1,n]} \frac{(n-x)[x-n+1]}{1+x} = \frac{1}{2n+1+2} \frac{p}{n(n+1)}$$

So that the critical interaction strength is $(U=zt)_c$ ' 5.3 for n = 1, and increases as n increases $((U=zt)_c$ 4n for large n).

42. Incom pressibility of the M ott phase and \wedding-cake" structure of the density pro le in the trap. { The M ott insulator has a gap to density excitations and is therefore an incom pressible state: adding an extra particle costs a nite am ount of energy. This is clear from the mean-eld calculation above: if we want to vary the average density from in nitesim ally below an integer value n to in nitesim ally above, we have to change the chem ical potential across the M ott gap:

(30)
$$g(n) = + (n)$$
 (n)

where are the solutions of the quadratic equation corresponding to (28), i.e.

$$(31) \qquad (=U)^2 \quad [2n \quad 1 \quad (zt=U)](=U) + n(n \quad 1) + (zt=U) = 0$$

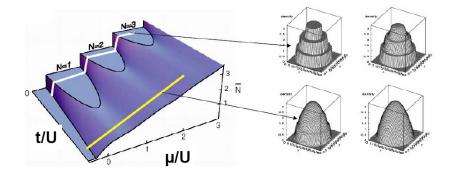


Fig.5. { Left: phase diagram of the Bose H ubbard m odel as a function of chem ical potential =U and coupling t=U. An incompressible M ott insulator is found within each lobe of integer density. Right: density pro les in a harm onic trap. The \wedding cake" structure (see text) is due to the incom pressibility of the M ott insulator (num erical calculations courtesy of H N iem eyer and H M onien, qure courtesy F G erbier).

yielding:

(32)
$$_{g}(n) = U \left(\frac{zt}{U}\right)^{2} 2(2n+1)\frac{zt}{U} + 1$$

The M ott gap is U at large U and vanishes at the critical coupling (/ p_{U} = U_c within m ean-eld theory).

The existence of a gap m eans that the chem ical potential can be changed within the gap without changing the density. As a result, when the system is placed in a trap, it displays density plateaus corresponding to the M ott state, leading to a \wedding cake" structure of the density pro le (Fig. 5). This is easily understood in the local density approximation, in which the local chem ical potential is given by: $(r) = m !_0^2 r^2 = 2$, yielding a maximum extension of the plateau: $(2 \ _g=m !_0^2)^{1=2}$. Several authors have studied these density plateaus beyond the LDA by numerical simulation (see e.g. [2]), and they have been recently observed experimentally [15].

4 3. Ferm ionic M ott insulators and the M ott transition in condensed m atter physics. { The discussion of M ott physics in the ferm ionic case is som ewhat com plicated by the presence of the spin degrees of freedom (corresponding e.g to 2 hyper ne states in the context of cold atom s). Of course, we could consider single com ponent ferm ions, but two of those cannot be put on the same lattice site because of the Pauli principle, hence spinless ferm ions with one atom per site on average sim ply form a band insulator. M ott and charge density wave physics would show up in this context when we have e.g one ferm ion out of two sites, but this requires inter-site (e.g dipolar) interactions.

The basic physics underlying the M ott phenom enon in the case of two-com ponent

ferm ions with one particle per site on average is the sam e as in the bosonic case how ever: the strong on-site repulsion overcom es the kinetic energy and makes it unfavorable for the particles to form an itinerant (m etallic) state. From the point of view of band theory, we would have a m etal, with one atom per unit cell and a half-led band. Instead, at large enough values of U=t, a M ott insulating state with a charge gap develops. This is purely charge physics, not spin physics.

O ne must how ever face the fact that the naive M ott insulating state has a huge spin entropy: it is a param agnet in which the spin of the atom localized on a given site can point in either direction. This huge degeneracy must be lifted as one cools down the system into its ground-state (N emst). How this happens will depend on the details of the m odel and of the residual interactions between the spin degrees of freedom. In the sim plest case of a two-component m odel on an unfrustrated (e.g. bipartite) lattice, the spins order into an antiferrom agnetic ground-state. This is easily understood in strong coupling U t by Anderson's superexchange mechanism : in a single-band m odel, a nearest-neighbor m agnetic exchange is generated, which reads on each lattice bond:

$$J_{AF} = \frac{4t_{ij}^2}{U}$$

This expression is easily understood from second-order degenerate perturbation theory in the hopping, starting from the lim it of decoupled sites (t = 0). Then, two given sites have a 4-fold degenerate ground-state. For small t, this degeneracy is lifted: the singlet state is favoured because a high-energy virtual state is allowed in the perturbation expansion (corresponding to a doubly occupied state), while no virtual excited state is connected to the triplet state because of the Pauliprinciples (an atom with a given spin cannot hop to a site on which another atom with the same spin already exists). If we focus only on low-energies, much smaller than the gap to density excitations (U at large U), we can consider the reduced H ilbert space of states with exactly one particle per site. W ithin this low-energy H ilbert space, the H ubbard m odel with one particle per site on average reduces to the quantum H eisenberg m odel:

$$H_{J} = J_{AF} S_{i} S_{i}$$

Hence, there is a clear separation of scales at strong coupling: for tem peratures/energies T. U, density uctuations are suppressed and the physics of a param agnetic M ott insulator (with a large spin entropy) sets in. At a much lower scale T. $J_{\rm A\,F}$, the residual spin interactions set in and the true ground-state of the system is eventually reached (corresponding, in the simplest case, to an ordered antiferrom agnetic state).

At this point, it is instructive to pause for a m on ent and ask what realm aterials do in the condensed m atter physics world. M aterials with strong electronic correlations are those in which the relevant electronic orbitals (those corresponding to energies close to the Ferm i energy) are quite strongly localized around the nuclei, so that a band theory description in term s of B loch waves is not fully adequate (and m ay even fail com pletely).

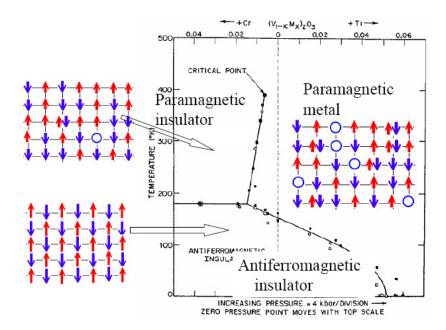


Fig.6. { Phase diagram of V $_2O_3$ as a function of pressure of C r-substitution, and tem perature. The cartoons illustrate the nature of each phase (param agnetic M ott insulator, param agnetic m etal, antiferrom agnetic M ott insulator).

This happens in practice for materials containing partially led d- and f-shells, such as transition m etals, transition-m etaloxides, rare earths, actinides and their com pounds, as well as many organic conductors (which have smallbandwidths). In all these materials, M ott physics and the proximity to a M ott insulating phase plays a key role. In certain cases, these materials are poised rather close to the localisation/delocalisation transition so that a small perturbation can tip o the balance. This is the case, for example, of a material such as V₂O₃ (vanadium sesquioxide), whose phase diagram is displayed in Fig. 6. The control parameter in this material is the applied pressure (or chemical substitution by other atom s on vanadium sites), which change the unit-cell volum e and hence the bandwidth (as well, in fact, as other characteristics of the electronic structure, such as the crystal-eld splitting). It is seen from Fig. 6 that all three phases discussed above are realized in this material. At low pressure and high tem perature, one has a param agnetic M ott insulator with uctuating spins. As the pressure is increased, this insulator evolves abruptly into a m etallic state, through a rst order transition line (which ends at a critical endpoint at T $_{\rm c}$ ' 450K). At low tem perature T < T $_{\rm N}$ ' 170K, the param agnetic M ott insulator orders into an antiferrom agnetic M ott insulator. N ote that the characteristic temperatures at which these transitions take place are considerably smaller than the bare electronic energy scales (1eV' 12000K).

On Fig. 6, I have given for each phase a (much oversimplied) cartoon of what the phase looks like in real space. The param agnetic M ott insulator is a superposition of essentially random spin con gurations, with almost only one electron per site and very few holes and double occupancy. The antiferrom agnetic insulator has Neel-like long range order (but of course the wavefunction is a complicated object, not the simple Neel classical wavefunction). The metal is the most complicated when looking at it in real space: it is a superposition of con gurations with singly occupied sites, holes, and double occupancies.

Of course, such a material is far less controllable than ultra-cold atom ic system s: as we apply pressure many things change in the material, not only e.g the electronic bandwidth. Also, not only the electrons are involved: increasing the lattice spacing as pressure is reduced decreases the electronic cohesion of the crystal and the ions of the lattice may want to take advantage of that to gain elastic energy: there is indeed a discontinuous change of lattice spacing through the rst-order M ott transition line. A tom ic substitutions introduce furtherm ore some disorder into the material. Hence, ultra-cold atom ic system s o er an opportunity to disentangle the various phenom ena and study these e ects in a much more controllable setting.

4'4. (D ynam ical) M ean- eld theory for ferm ionic system s. { In section.4'1, we saw how a very simple m ean- eld theory of the M ott phenom enon can be constructed for bosons, by using hbi as an orderparam eter of the super uid phase and m aking an e ective eld (W eiss) approximation for the inter-site hopping term. Unfortunately, this cannot be immediately extended to ferm ions. Indeed, we cannot give an expectation value to the single ferm ion operator, and hci is not an order param eter of the m etallic phase anyhow.

A generalization of the mean-eld concept to many-body ferm ion system s does exist how ever, and is known as the \dynam ical mean-eld theory" (DMFT) approach. There are many review articles on the subject (e.g. [17, 30, 16]), so I will only describe it very brie y here. The basic idea is still to replace the lattice system by a single-site problem in a self-consistent e ective bath. The exchange of atom s between this single site and the e ective bath is described by an amplitude, or hybridization function (³), (i! n), which is a function of energy (or tim e). It is a quantum -m echanical generalization of the static W eiss eld in classical statistical mechanics, and physically describes the tendancy of an atom to leave the site and wander in the rest of the lattice. In a metallic phase, we expect (!) to be large at low -energy, while in the M ott insulator, we expect it to vanish at low -energy so that motion to other sites is blocked.

The (site+ e ective bath) problem is described by an e ective action, which for the param agnetic phase of the Hubbard m odel reads:

(35)
$$S_e = \begin{pmatrix} X & X \\ C^{Y}(i!_{n})[i!_{n} + (i!_{n})]c(i!_{n}) + U \\ n \end{pmatrix} d n_{\#} n_{\#}$$

16

 $^(^3)$ Here, I use the M atsubara quantization form alism at nite temperature, with ! $_n$ = (2n + 1) = and = 1=kT

From this local e ective action, a one-particle G reen's function and self-energy can be obtained as:

(36)
$$G(^{0}) = hTc()e^{V}(^{0})i_{e}$$

(37)
$$(i!_n) = i!_n + (i!_n) G (i!_n)^{-1}$$

The self-consistency condition, which closes the set of dynam icalm ean- eld theory equations, states that the G meen's function and self-energy of the (single-site+ bath) problem coincides with the corresponding local (on-site) quantities in the original lattice m odel. This yields:

(38) G (i!_n) =
$$X_{k}$$
 1
 $i!_{n}$ + (i!_n) T_{k} = X_{k} 1
(i!_n) + G (i!_n) 1 T_{k}

Equations (35,38) form a set of two equations which determ ine self-consistently both the local G reen's function G and the dynamical W eiss eld . Numerical methods are necessary to solve these equations, since one has to calculate the G reen's function of a many-body (albeit local) problem. Fortunately, there are several computational algorithm s which can be used for this purpose.

O n Fig. 7, I display the schem atic shape of the generic phase diagram obtained with dynam ical mean-eld theory, for the one band Hubbard model with one particle per site. At high temperature, there is a crossover from a Ferm i liquid (metallic) state at weak coupling to a param agnetic M ott insulator at strong coupling. Below some critical temperature T_c , this crossover turns into a rst-order transition line. Note that T_c is a very low energy scale: T_c ' W =80, alm ost two orders of magnitude sm aller than the bandwidth. W hether this critical temperature associated with the M ott transition can be actually reached depends on the concrete model under consideration. In the sim plest case, ie for a single band with nearest-neighbor hopping on an unfrustrated lattice, long range antiferrom agnetic spin ordering takes place already at a temperature far above T_c , as studied in more details in the next section. Hence, only a nite-temperature crossover, not a true phase transition, into a param agnetic M ott insulator will be seen in this case. However, if antiferrom agnetism becomes frustrated, the N eel temperature can be strongly suppressed, revealing genuine M ott physics, as shown in the schem atic phase diagram of Fig. 7.

5. { G round-state of the 2-com ponent M ott insulator: antiferrom agnetism .

Here, I consider in more details the simplest possible case of a one-band Hubbard model, with nearest-neighbor hopping on a bipartite (e.g. cubic) lattice and one atom per site on average. The phase diagram, as determined by various methods (Q uantum M onte Carlo, as well as the DMFT approximation) is displayed on Fig. 8. There are

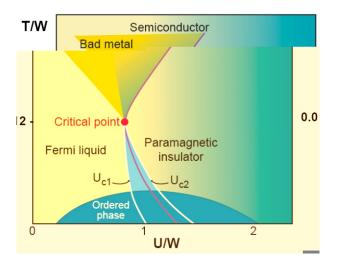


Fig. 7. { Schem atic phase diagram of the half-lled ferm ionic Hubbard model, as obtained from DMFT. It is depicted here for the case of a frustrated lattice (e.g. with next-nearest neighbour hopping), which reduces the transition temperature into phases with long-range spin ordering. Then, a rst-order transition from a metal to a param agnetic M ott insulator becomes apparent. For the unfrustrated case, see next section. A dapted from [29].

only two phases: a high-tem perature param agnetic phase, and a low-tem perature antiferrom agnetic phase which is an insulator with a charge gap. Naturally, within the high-tem perature phase, a gradual crossover from itinerant to M ott localized is observed as the coupling U=t is increased, or as the tem perature is decreased below the M ott gap (U at large U=t). Note that the m ean-eld estim ate of the M ott critical tem perature T_c 'W =80 is roughly a factor of two lower than that of the m axim um value of the N eel tem perature for thism odel (W =40), so we do not expect the rst-order M ott transition line and critical endpoint to be apparent in this unfrustrated situation.

Both the weak coupling and strong coupling sides of the phase diagram are rather easy to understand. At weak coupling, we can treat U = t by a Hartree-Fock decoupling, and construct a static mean-eld theory of the antiferrom agnetic transition. The broken sym metry into (A; B) sublattices reduces the Brillouin zone to half of its original value, and two bands are form ed which read:

(39)
$$E_k = \frac{q}{k} + \frac{2}{g} = 4$$

In this expression, is the M ott gap, which within this H artree approximation is directly related to the staggered magnetization of the ground-state m $_{s} = hn_{A} \cdot n_{A \cdot \#} i = hn_{B \cdot \#} n_{B \cdot \#} i = hn_{B \cdot \#} n_{B \cdot \#} i = hn_{B \cdot \#} i$

This leads to a self-consistent equation for the gap (or staggered m agnetization):

(41)
$$\frac{U}{2} \frac{X}{_{k2RBZ}} \frac{1}{\frac{1}{\frac{1}{k^2 + \frac{2}{g} = 4}}} = 1$$

At weak-coupling, where this H artree approximation is a reasonable starting point, the antiferrom agnetic instability occurs for arbitrary small U = t and the gap, staggered m agnetization and N celtem perature are all exponentially small. In this regime, the antiferrom agnetism is a \spin density-wave" with wavevector Q = (; ; ;) and a very weak m odulation of the order parameter.

It should be noted that this spin-density wavem ean-eld theory provides a band theory (Slater) description of the insulating ground-state: because translational invariance is broken in the antiferrom agnetic ground-state, the Brillouin zone is halved, and the ground-state amounts to fully occupy the lowest Hartree-Fock band. This is because there is no separation of energy scales at weak coupling: the spin and charge degrees of freedom get frozen at the same energy scale. The existence of a band-like description in the weak coupling limit is often a source of confusion, leading som e people to overlook that M ott physics is primarily a charge phenom enon, as it becomes clear at interm ediate and strong coupling.

In the opposite regime of strong coupling U t, we have already seen that the Hubbard model reduces to the Heisenberg model at low energy. In this regime, the Neel temperature is proportional to J_{AF} , with quantum uctuations significantly reducing $T_N = J_{AF}$ from its mean-eld value: numerical simulations [45] yield $T_N = J_{AF}$ '0:957 on the cubic lattice. Hence, $T_N =$ t becomes small (as t=U) in strong coupling. In between these two regimes, T_N reaches a maximum value (Fig.8).

On Fig.4, we have indicated the two regimes corresponding to spin-density wave and H eisenberg antiferrom agnetism, in the $(V_0=E_R;a_s=d)$ plane. In fact, the crossover between these two regimes is directly equivalent to the BCS-BEC crossover for an attractive interaction. For one particle per site, and a bipartite lattice, the H ubbard m odel with U > 0 m aps onto the same m odel with U < 0 under the particle-hole transform ation (on only one spin species):

(42)
$$c_{i''} ! e_{i''} ; c_{i\#} ! (1)^{i} e_{i\#}^{y}$$

with $(1)^{i} = +1$ on the A-sublattice and = 1 on the B-sublattice. The spin density wave (weak coupling) regime corresponds to the BCS one and the Heisenberg (strong-coupling) regime to the BEC one.

6. { A diabatic cooling: entropy as a therm om eter.

As discussed above, the N eel ordering tem perature is a rather low scale as compared to the bandwidth. Considering the value of T_N at maximum and taking into account the appropriate range of $V_0=E_R$ and the constraints on the Hubbard model description,

;eorges

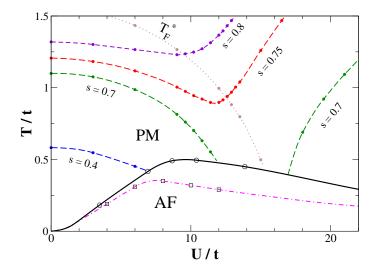


Fig.8. { Phase diagram of the half-led Hubbard model on the cubic lattice: antiferrom agnetic (AF) and param agnetic (PM) phases. Transition temperature within the DMFT approximation (plain curve, open circles) and from the QMC calculation of Ref. [45] (dot-dashed curve, squares). Dashed lines: isentropic curves (s= 0.4, 0.7, 0.75, 0.8), computed within DMFT.Dotted line: quasiparticle coherence scale T_F (U). See Ref. [49] for more details.

one would estim ate that tem peratures on the scale of 10^{2} E_R m ust be reached. This is at rst sight a bit deceptive, and one m ight conclude that the prospects for cooling down to low enough tem peratures to reach the antiferrom agnetic M ott insulator are not so promising.

In Ref. [49] how ever, we have argued that one should in fact think in term s of entropy rather than tem perature, and that interaction e ects in the optical lattice lead to adiabatic cooling m echanism s which should help.

Consider the entropy per particle of the hom ogeneous half-led H ubbard m odel: this is a function s(T;U) of the tem perature and coupling (⁴). The entropy itself is a good therm on eter since it is an increasing function of tem perature (@s=@T > 0). A ssum ing that an adiabatic process is possible, the key point to reach the AF phase is to be able to prepare the system in a state which has a sm aller entropy than the entropy at the N eel transition, i.e along the critical boundary:

(43)
$$s_N(U) = s(T_N(U);U)$$

It is instructive to think of the behaviour of this quantity as a function of U. At weak-

 $^(^{4})$ The entropy depends only on the ratios T=t and U=t: here we express for simplicity the temperature and coupling strength in units of the hopping amplitude t.

coupling (spin-density wave regime), s_N (U) is expected to be exponentially small. In contrast, in the opposite H eisenberg regime at large U=t, s_N will reach a nite value s_H , which is the entropy of the quantum H eisenberg model at its critical point. s_H is a pure number which depends only on the speci c lattice of interest. M ean- eld theory of the H eisenberg model yields $s_H = \ln 2$, but quantum uctuations will reduce this number. In [49], this reduction was estimated to be of order 50% on the cubic lattice, i.e s_H ' $\ln 2=2$, but a precise num erical calculation would certainly be welcom e. How does s_N evolve from weak to strong coupling ? A rather general argument suggests that it should go through a maximum $s_{max} > s_H$. In order to see this, we take a derivative of s_N (U) with respect to coupling, observing that:

(44)
$$\frac{@s}{@U} = -\frac{@p_2}{@T}$$

In this expression, p_2 is the probability that a given site is doubly occupied: p_2 $\ln_{i^n} n_{i\#} i$. This relation stems from the relation between entropy and free-energy: s = 25.07

 $@f=@T and @f=@U = p_2 Hence, one obtains:$

(45)
$$\frac{ds_N}{dU} = \frac{c(T_N)}{T_N} \frac{dT_N}{dU} = \frac{dp_2}{dT_N} \dot{J} = T_N$$

in which c(T;U) is the speci c heat per particle: c = T@s=@T. If only the st term was present in the rhs of this equation, it would imply that s_N is maximum exactly at the value of the coupling where T_N is maximum (note that $c(T_N)$ is nite (< 0) for the 3D H eisenberg m odel). P roperties of the double occupancy discussed below show that the second term in the rhs has a similar variation than the rst one. These considerations suggest that s_N (U) does reach a maximum value s_{max} at interm ediate coupling, in the same range of U where T_N reaches a maximum . Hence, s_N (U) has the general form sketched on Fig. 9. This gure can be viewed as a phase diagram of the half-led Hubbard model, in which entropy itself is used as a therm om eter, a very natural representation when addressing adiabatic cooling. Experim entally, one may rst cooldown the gas (in the absence of the optical lattice) down to a tem perature where the entropy per particle is lower than s_{max} (this corresponds to $T=T_F < s_{max} = 2$ for a trapped ideal gas). Then, by branching on the optical lattice adiabatically, one could increase U=t until one particle per site is reached overm ost of the trap: this should allow to reach the antiferrom agnetic phase. A ssum ing that the tim escale for adiabaticity is simply set by the hopping, we observe that typically ~=t 1m s.

The shape of the isentropic curves in the plane (U=t;T=t), represented on Fig.8, can also be discussed on the basis of Eq. (45). Taking a derivative of the equation de ning the isentropic curves: $s(T_i(U);U) = const$; one obtains:

(46)
$$c(T_{i}) \frac{\partial T_{i}}{\partial U} = T_{i} \frac{\partial p_{2}}{\partial T} \dot{J}_{=T_{i}}$$

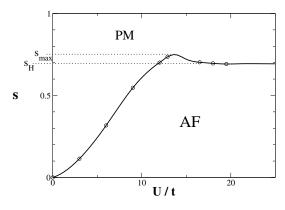


Fig.9.{ Schematic phase diagram of the one-band Hubbard model at half lling, as a function of entropy and coupling constant. The marked dots are from a DMFT calculation (in which case $s_H = \ln 2$), but the shape of the critical boundary is expected to be general (with $s_H < \ln 2$ reduced by quantum uctuations).

The temperature-dependence of the probability of double occupancy p_2 (T) has been studied in details using DMFT (i.e in the mean-eld limit of large dimensions). When U=t is not too large, the double occupancy rst decreases as tem perature is increased from T = 0 (indicating a higher degree of localisation), and then turns around and grow s again. This apparently counter-intuitive behavior is a direct analogue of the Pomeranchuk e ect in liquid Helium 3: since the (spin-) entropy is larger in a localised state than when the ferm ions form a Ferm i-liquid (in which s / T), it is favorable to increase the degree of localisation upon heating. Them inim um ofp2 (T) essentially coincides with the quasiparticle coherence scale $T_{F}^{?}(U)$: the scale below which coherent (i.e. long-lived) quasiparticles exist and Ferm i liquid theory applies (see section.8). M ott localisation in plies that T_{r}^{2} (U) is a rapidly decreasing function of U=t (see Fig. 8). The \Pom eranchuk cooling" phenom enon therefore applies only as long as $T_r^2 > T_N$, and hence when U=t is not too large. For large U = t, M ott localisation dom inates for all tem peratures T < Uand suppresses this e ect. Since $(p_2=0T < 0 \text{ for } T < T_F^2)$ (U) while $(p_2=0T > 0 \text{ for } T < T_F)$ $T > T_{F}^{2}(U), Eq.(46)$ in plies that the isentropic curves of the half-lled Hubbard model (for not too high values of the entropy) must have a negative slope at weak to interm ediate coupling, before turning around at stronger coupling, as shown on Fig. 8.

It is clear from the results of F ig. 8 that, starting from a low enough initial value of the entropy per site, adiabatic cooling can be achieved by either increasing U = t starting from a small value, or decreasing U = t starting from a large value (the latter requires how ever to cool down the gas while the lattice is already present). We emphasize that this cooling mechanism is an interaction-driven phenom enon: indeed, as U = t is increased, it allows to lower the reduced tem perature T = t, norm alized to the natural scale for the Ferm i energy in the presence of the lattice. Hence, cooling is not simply due here to the tunneling am plitude t becom ing smaller as the lattice is turned on, which is the e ect for

non-interacting ferm ions discussed in R ef. [4] and Sec. 2 above. At weak coupling and low tem perature, the cooling mechanism can be related to the elective mass of quasiparticles (/ $1=T_F^2$) becoming heavier as U=t is increased, due to M ott localisation. Indeed, in this regime, the entropy is proportional to $T=T_F^2$ (U). Hence, conserving the entropy while increasing U=t adiabatically from $(U=t)_i$ to $(U=t)_f$ will reduce the naltemperature in comparison to the initial one T_i according to: $T_f=T_i=T_F^2$ (U_i)= T_F^2 (U_i).

This discussion is based on the mean-eld behaviour of the probability of double occupancy p_2 (T;U). Recently [12], a direct study in three dimensions con rm ed the possibility of \P om eranchuk cooling", albeit with a som ew hat reduced e ciency as com - pared to mean-eld estimates. In two dimensions however, this e ect is not expected to apply, due to the rapid growth of antiferrom agnetic correlations which quench the spin entropy. A nalnote is that the e ect of the trapping potential has not been taken into account in this discussion, and further investigation of this e ect in a trap would certainly be worthwile.

7. { The key role of frustration.

In the previous section, we have seen that, for an optical lattice w ithout geom etrical frustration (e.g a bipartite lattice w ith nearest-neighbour hopping am plitudes), the ground-state of the half-lled H ubbard m odel is a M ott insulator w ith long-range antiferrom agnetic spin ordering. M ott physics has to do w ith the blocking of density (charge) uctuations how ever, and spin ordering is just a consequence. It would be nice to be able to em phasize M ott physics by getting rid of the spin ordering, or at least reduce the tem perature scale for spin ordering. O ne way to achieve this is by geom etrical frustration of the lattice, i.e having next-nearest neighbor hoppings (t⁰) as well. Indeed, such a hopping w ill induce a next-nearest neighbor antiferrom agnetic superexchange, which obviously leads to a frustrating e ect for the antiferrom agnetic arrangem ent of spins on each triangular plaquette of the lattice.

It is immediately seen that inducing next nearest-neighbour hopping along a diagonal link of the lattice requires a non-separable optical potential how ever. Indeed, in a separable potential, the W annier functions are products over each coordinate axis: $W(r = R) = \int_{i=1}^{D} w_i (r_i = R_i)$. The matrix elements of the kinetic energy $i \sim^2 r_i^2 = 2m$ between two W annier functions centered at next-nearest neighbor sites along a diagonal link thus vanish because of the orthogonality of the w_i 's between nearest neighbors. Engineering the optical potential such as to obtain a desired set of tight-binding parameters is an interesting issue which I shall not discuss in details in these notes how ever. A classic reference on this subject is the detailed paper by Petsas et al. [40]. Recently, Santos et al. [42] dem onstrated the possibility of generating a \trim erized" K agom e lattice, a highly frustrated two-dimensional lattice, with a tunable ratio of the intra-triangle to inter-triangle exchange (Fig. 10).

7 1.Frustration can reveal \genuine" M ott physics. { A sm entioned above, frustration can help revealing M ott physics by pushing spin ordering to lower tem peratures. O ne of

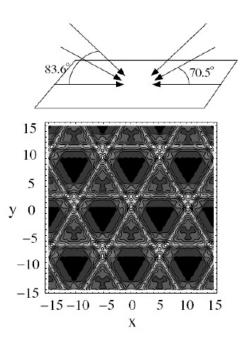


Fig. 10. { Laser setup (top) proposed in Ref. [42] to realize a trim erized kagom e optical lattice (bottom). Figure adapted from [42].

the possible consequences is the appearance of a genuine (rst-order) phase transition at nite tem perature between a metallic (itinerant) phase at smallerU =t and a param agnetic M ott insulating phase at large U =t, as depicted in F ig.7. Such a transition is indeed found within dynam icalm ean-eld theory (DMFT), i.e in the lim it of large lattice connectivity, for frustrated lattices. A rst-order transition is observed in realmaterials as well (e.g in V_2O_3 , cf. F ig.6) but in this case the lattice degrees of freedom also participate (although the transition is indeed electronically driven). There are theoretical indications that, in the presence of frustration, a rst order M ott transition at nite temperature exists for a rigid lattice beyond mean-eld theory (see e.g [39]), but no solid proof either. In solid-state physics, it is not possible to suppress the coupling of electronic instabilities to lattice degrees of freedom, hence the experimental demonstration of this is hardly possible. This is a question that ultra-cold atom ic system s m ight help answering.

The rst-order transition line ends at a second-order critical endpoint: there is indeed no symmetry distinction between a metal and an insulator at nite temperature and it is logical that one can then nd a continuous path from one to the other around the critical point. The situation is similar to the liquid-gas transition, and in fact it is expected that this phase transition is in the same universality class: that of the Ising model (this has been experimentally demonstrated for V_2O_3 [34]). A qualitative analogy with the

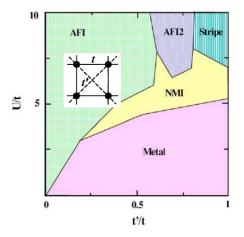


Fig. 11. { G round-state phase diagram of the two-dimensional Hubbard model with nearestneighbor and next nearest-neighbor hopping, as obtained in Ref. [38] from the \path-integral renorm alization group method". A non-magnetic M ott insulator (NM I) is stabilized for large enough frustration t⁰=t and intermediate coupling U=t. A similar model with nnn hopping along only one of the diagonals (anisotropic triangular lattice) was studied in Ref. [32] using a cluster extension of DMFT, and an additional d-wave superconducting phase was found in this study.

liquid-gas transition can actually been drawn here: the M ott insulating phase has very few doubly occupied, or empty, sites (cf. the cartoons in Fig. 6) and hence corresponds to a low-density or gas phase (for double occupancies), while the m etallic phase has m any of them and corresponds to the higher-density liquid phase.

O ne can also ask whether it is possible to stabilize a param agnetic M ott phase as the ground-state, i.e suppress spin ordering down to T = 0. Several recent studies of frustrated two-dimensional models found this to happen at intermediate coupling U=t and for large enough frustration t⁰=t, with non-magnetic insulating and possibly d-wave superconducting ground states arising (Fig. 11).

72. Frustration can lead to exotic quantum magnetism. { The above question of suppressing magnetic ordering down to T = 0 due to frustration can also be asked in a more radical manner by considering the strong-coupling limit U=t ! 1. There, charge (density) uctuations are entirely suppressed and the Hubbard model reduces to a quantum Heisenberg model. The question is then whether quantum uctuations of the spin degrees of freedom only, can lead to a ground-state without long-range order. Studying this issue for frustrated Heisenberg models or related models has been a very active eld of theoretical condensed matter physics for the past 20 years or so, and I simply direct the reader to existing reviews on the subject, e.g. Ref. [37, 33]. Possible disordered phases are valence bond crystals, in which translational symmetry is broken

and the ground-state can be qualitatively thought of as a speci c paving of the lattice by singlets living on bonds. Another, m ore exotic, possibility is that the ground-state can be thought of as a resonant superposition of singlets (a sort of giant benzene m olecule): this is the \resonating valence bond" idea proposed in the pioneering work of Anderson and Fazekas. There are a few examples of this, one candidate being the Heisenberg m odel on the kagom e lattice (F ig. 10). Naturally, obtaining such unconventional states in ultra-cold atom ic system s, and m ore im portantly being able to m easure the spin-spin correlations and excitation spectrum experim entally would be fascinating.

O ne last remark in this respect, which establishes an interesting connection between exotic quantum magnetism and Bose condensation. A spin-1/2 quantum Heisenberg model with a ground-state which is not ordered and does not break translational sym – metry (e.g. a resonating valence bond ground-state) is analogous, in a precise form al sense, to a speci c interacting model of hard-core bosons which would remain a norm al liquid (not a crystal, not a super uid) down to T = 0. Hence, som ewhat ironically, an unconventional ground-state means, in the context of quantum magnetism, preventing Bose condensation. To see this, we observe that a quantum spin-1/2 can be represented with a hard-core boson operator b_i as:

$$S_{i}^{+} = b_{i}^{y}$$
; $S_{i} = b_{i}$; $S_{i}^{z} = b_{i}^{y}b_{i}$ $\frac{1}{2}$

with the constraint that at most one boson can live on a given site $b_i^y b_i = 0;1$ (in nite hard-core repulsion). The anisotropic Heisenberg (XXZ) model then reads:

$$H = J_{?} \begin{bmatrix} X & X \\ b_{1}^{y}b_{j} + b_{j}^{y}b_{i}] + J_{z} & (b_{1}^{y}b_{i} = 1=2) (b_{j}^{y}b_{j} = 1=2)$$

Hence, it is an in nite-U bosonic Hubbard model with an additional interaction between nearest-neighbor sites (note that dipolar interactions can generate those for realbosons). The super uid phase for the bosons correspond to a phase with XY-order in the spin language, a crystalline (density-wave) phase with broken translational symmetry to a phase with antiferrom agnetic ordering of the S^z components, and a norm alBose uid to a phase without any of these kinds of orders.

8. { Q uasiparticle excitations in strongly correlated ferm ion system s, and how to m easure them .

81. Response functions and their relation to the spectrum of excitations. { Perhaps even more important than the nature of the ground-state of a many-body system is to understand the nature of the excited states, and particularly of the low-energy excited states (i.e. close to the ground-state). Those are the states which control the response of the system to a weak perturbation, which is what we do when we perform a measurement

without disturbing the system too far out of equilibrium (5). When the perturbation is weak, linear response theory can be used, and in the end what is measured is the correlation function of some observable (i.e of some operator \hat{O}):

(47)
$$C_{\circ}(r;r^{\circ};t;t^{\circ}) = h\hat{O}(r;t)\hat{O}^{\vee}(r^{\circ};t^{\circ})i$$

In this expression, the operators evolve in the H eisenberg representation, and the brackets denote either an average in the ground-state (m any-body) wave function (for a m easurement at T = 0) or, at nite temperature, a therm ally weighted average with the equilibrium B oltzm ann weight. How the behaviour of this correlation function is controlled by the spectrum of excited states is easily understood by inserting a complete set of states in the above expression (in order to make the time evolution explicit) and obtaining the following spectral representation (given here at T = 0 for simplicity):

(48)
$$C_{0}(\mathbf{r};\mathbf{r}^{0};\mathbf{t};\mathbf{t}^{0}) = \int_{n}^{X} e^{\frac{i}{2}(E_{n}-E_{0})(\mathbf{t}-\mathbf{t}^{0})} h_{0} \mathcal{D}(\mathbf{r}) j_{n} ih_{n} \mathcal{D}(\mathbf{r}^{0})^{y} j_{0} i$$

In this expression, $_0$ is the ground-state (m any-body) wave function, and the sum m ation is over all adm issible m any-body excited states (i.e. having non-zero m atrix elements).

A key issue in the study of ultra-cold atom ic system s is to devise measurement techniques in order to probe the nature of these many-body states. In many cases, one can resort to spectroscopic techniques, quite similar in spirit to what is done in condensed matter physics. This is the case, for example, when the observable \hat{O} we want to access is a local observable such as the local density or the local spin-density. Light (possibly polarized) directly couples to those, and light scattering is obviously the tool of choice in the context of cold atom ic system s. B ragg scattering [44] can be indeed used to measure the density-density dynamical correlation function h (r;t) (r^0 ;t⁰)i and polarized light also allow s one to probe [7] the spin-spin response hS (r;t)S⁰(r^0 ;t⁰)i. In condensed matter physics, analogous measurements can be done by light or neutron scattering.

O ne point is worth emphasizing here, for condensed matter physicists. In condensed matter physics, we are used to thinking of visible or infra-red light (not X -ray !) as a zeromomentum probe, because the wavelength is much bigger than inter-atom ic distances. This is not the case for atom s in optical lattices ! For those, the lattice spacing is set by the wavelength of the laser, hence lasers in the same range of wavelength can be used to sam ple the momentum -dependence of various observables, with momentum transfers possibly spanning the full extent of the Brillouin zone.

O ther innovative m easurem ent techniques of various two-particle correlation functions have recently been proposed and experim entally dem onstrated in the context of ultracold atom ic systems, some of which are reviewed elsewhere in this set of lectures, e.g. noise correlation m easurem ents [1, 14, 20], or periodic m odulations of the lattice [46, 28].

⁽⁵⁾ U ltra cold atom ic system s, as already stated in the introduction, also o er the possibility of perform ing measurements far from equilibrium quite easily, which is another -fascinating-story.

The simplest examples we have just discussed involve two-particle correlation functions (density-density, spin-spin), and hence probe at low energy the spectrum of particlehole excitations, i.e. excited states $_n$ which are coupled to the ground-state via an operator conserving particle number. In contrast, one may want to probe one-particle correlation functions, which probe excited states of the many-body system with one atom added to it, or one atom removed, i.e. coupled to the ground-state via a single particle process. Such a correlation function (also called the single-particle G reen's function G₁) reads:

(49)
$$hT_t$$
 (r;t) y (r⁰;t⁰)i iG₁ (r;r⁰;t;t⁰)

in which T_t denotes time ordering. The corresponding spectral decomposition involves the one-particle spectral function (written here, for simplicity, for a hom ogeneous system -so that crystalm om entum is a good quantum number- and at T = 0):

(50)
$$A (k;!) = \prod_{n=1}^{P} j_{n} \sum_{n=1}^{N-1} j_{n} (k_{n} j_{n} j_{$$

The spectral function is norm alized to unity for each momentum, due to the anticom - mutation of ferm ionic operators:

(51)
$$Z_{+1}$$

A (k;!) d! = 1

As explained in the next section, the momentum and frequency dependence of this quantity contains key inform ation about the important low energy excitations of ferm ionic systems (hole-like, i.e corresponding to the rem oval of one atom, for ! < 0, and particle-like for ! > 0). Let us note that, for B ose systems with a nite condensate density n_0 , the two-particle correlators are closely related to the one-particle correlators via terms such as $n_0 h^{-y}(r;t)$ ($r^0;t^0$)i. By contrast, in Ferm i systems the distinction between one-and two-particle correlators is essential.

A particular case is the equal-time correlator, $h^{y}(r;t)$ $(r^{0};t)i$, i.e. the one-body density matrix, whose Fourier transform is the momentum distribution in the ground-state:

(52) N (k) = h
$$_{0}j_{k}^{y}q_{k}j_{0}i = A(k;!)d!$$

For ultra-cold atom s, this can be measured in time of ight experiments. Conversely, rf-spectroscopy experiments [8] give some access to the frequency dependence of the one-particle spectral function, but not to its momentum dependence.

82. Measuring one-particle excitations by stimulated Raman scattering. { In condensed matter physics, angle-resolved photoem ission spectroscopy (ARPES) provides a direct probe of the one-particle spectral function (for a pedagogical introduction, see [9]). This technique has played a key role in revaling the highly unconventional nature of single-particle excitations in cuprate superconductors [10]. It consists in measuring the energy and momentum of electrons emitted out of the solid exposed to an incident photon beam. In the simplest approximation, the emitted intensity is directly proportional to the single-electron spectral function (multiplied by the Ferm i function and by som e matrix elements).

In Ref. [11], it was recently proposed to use stimulated Raman spectroscopy as a probe of one-particle excitations, and of the frequency and momentum dependence of the spectral function, in a two-component mixture of ultracold ferm ionic atoms in two internal states and ⁰. Stimulated Raman spectroscopy has been considered previously in the context of cold atom ic gases, both as an outcoupling technique to produce an atom laser [21] and as a measurement technique for bosons [25, 35, 3, 36] and ferm ions [47, 50]. In the Raman process of Fig. 12, atom s are transferred from into another internal state

f; ⁰, through an interm ediate excited state , using two laser beam s of wavectors $k_{1;2}$ and frequencies $!_{1;2}$. If $!_1$ is su ciently far from single photon resonance to the excited state, we can neglect spontaneous emission. The total transfer rate to state

can be calculated [25, 35, 3] using the Ferm igolden rule and eliminating the excited state:

$$R (q;) = \int j^{2} n_{1} (n_{2} + 1) dt dr dr^{0} e^{i[t q (r \frac{h}{2})]} g (r; r^{0}; t)h^{+} (r; t) (r^{0}; 0)i$$

Here $q = k_1$ k_2 and $= !_1 !_2 + w$ is the chemical potential of the interacting gas, and $n_{1,2}$ the photon numbers present in the laser beam s. A sum ing that no atom s are initially present in and that the scattered atom s in do not interact with the atom s in the initial ; ⁰ states, the free propagator for -state atom s in vacuum is to be taken: g (r;r⁰;t) h0 j (r;t) ^y (r⁰;0) j0 i. For a uniform system, the transfer rate can be related to the spectral function A (k;!) of atom s in the internal state by [35]:

(53) $R(q;) / dk n_F("_k) A(k q;"_k)$

in which the G reen's function has been expressed in terms of the spectral function and the Ferm i factor n_F . In the presence of a trap, the con ning potential can be treated in the local density approximation by integrating the above expression over the radial coordinate, with a position-dependent chemical potential. From (53), the similarities and di erences with ARPES are clear: in both cases, an atom is electively removed from the interacting gas, and the signal probes the spectral function. In the case of ARPES, it is directly proportional to it, while here an additionalm om entum integration is involved if the atoms in state remain in the trap. One the other hand, in the present context, one can in principle vary the momentum transfer q and regain momentum

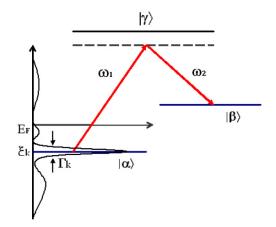


Fig.12. { Ram an process: transfer from an internal state to another internal state through an excited state . The momentum -resolved spectral function is schem atized, consisting of a quasiparticle peak and an incoherent background. From Ref. [11].

resolution in this manner. A lternatively, one can cut o the trap and perform a time of ight experiment [11], in which case the measured rate is directly proportional to n_F ("_k) A (k q; "_k), in closer analogy to ARPES.Varying the frequency shift then allows to sample di erent regions of the B rillouin zone [11].

83. Excitations in interacting Ferm i systems: a crash course. { Most interacting ferm ion systems have low energy excitations which are well-described by \Ferm i liquid theory" which is a low energy e ective theory of these excitations. In this description, the low energy excitations are built out of quasiparticles, long-lived (coherent) entities carrying the same quantum numbers than the original particles. There are three key quantities characterizing the quasiparticle excitations:

Their dispersion relation, i.e the energy $_k$ (m easured from the ground-state energy) necessary to create such an excitation with (quasi-) momentum k. The interacting system possesses a Ferm i surface (FS) de ned by the location in momentum space on which the excitation energy vanishes: $_{k_F} = 0$. C lose to a given point on the FS, the quasiparticle energy vanishes as: $_k V_F (k_F) (k_F k) + \ldots , w ith v$ the local Ferm i velocity at that given point of the Ferm i surface.

The spectral weight $\frac{7}{4}$ 1 carried by these quasiparticle excitations, in comparison to the total spectral weight (= 1, see above) of all one-particle excited states of arbitrary energy and xed momentum.

Their lifetime $_{k}^{1}$. It is nite away from the Fermi surface, as well as at nite temperature. The quasiparticle lifetime diverges however at T = 0 as k gets close to the Fermi surface. W ithin Fermi liquid theory, this happens in a speci c m anner

(for phase-space reasons), as $k = \frac{2}{k}$. This insures the overall coherence of the description in terms of quasiparticles, since their inverse lifetime vanishes faster than their energy.

Typical signatures of strong correlations are the following e ects (not necessarily occurring simultaneously in a given system): i) strongly renormalized Ferm i velocities, as compared to the non-interacting (band) value, corresponding e.g to a large interaction-induced enhancement of the e ective m ass of the quasiparticles, ii) a strongly suppressed quasiparticle spectral weight Z_k 1, possibly non-uniform along the Ferm i surface, iii) short quasiparticle lifetimes. These strong deviations from the non-interacting system can sometime be considerable: the \heavy ferm ion" materials for example (rare-earth compounds) have quasiparticle e ective masses which are several hundred times bigger than the mass from band theory, and in spite of this are mostly well described by Ferm i liquid theory.

The quasiparticle description applies only at low energy, below some characteristic energy (and tem perature) scale $T_F^{\,2}$, the quasiparticle coherence scale. C lose to the Ferm i surface, the one-particle spectral function displays a clear separation of energy scales, with a sharp coherent peak carrying spectral weight Z $_k$ corresponding to quasiparticles (a peak well-resolved in energy means long-lived excitations), and an <code>\incoherent"</code> background carrying spectral weight 1 Z_k . A convenient form to have in m ind (Fig. 12) is:

(54)
$$A(k;!) ' Z_{k} - \frac{k}{[(! k)^{2} + \frac{2}{k}]} + A_{inc}(k;!)$$

Hence, m easuring the spectral function, and m ost notably the evolution of the quasiparticle peak as the momentum is swept through the Ferm isurface, allows one to probe the key properties of the quasiparticle excitations: their dispersion (position of the peak), lifetime (width of the peak) and spectral weight (normalized to the incoherent background, when possible), as well of course as the location of the Ferm i surface of the interacting system in the Brilbuin zone. In [11], it was shown that the shape of the Ferm i surface, as well as some of the quasiparticle properties can be determ ined, in the cold atom s context, from the R am an spectroscopy described above. For the pioneering experimental determ ination of Ferm i surfaces in weakly or non-interacting ferm ionic gases in optical lattices, see [27].

W hat about the \incoherent" part of the spectrum (which in a strongly correlated system m ay carry m ost of the spectral weight...) ? C base to the M ott transition, we expect at least one kind of well-de ned high energy excitations to show up in this incoherent spectrum. These are the excitations which consist in rem oving a particle from a site which is already occupied, or adding a particle on such a site. The energy di erence separating these two excitations is precisely the H ubbard interaction U. These excitations, which are easier to think about in a local picture in real-space (in contrast to the wave-like, quasiparticle excitations), form two broad dispersing peaks in the spectral functions: the so-called H ubbard \bands".

In the mean-eld (DMFT) description of interacting ferm ions and of the M ott transition, the quasiparticle weight Z is uniform along the Ferm i surface. C lose to the M ott transition, Z vanishes and the e ective mass (m [?]=m = 1=Z in this theory) of quasiparticles diverges. The quasiparticle coherence scale is T_F^2 ' Z T_F , with T_F the Ferm i energy (bandwidth) of the non-interacting system : this coherence scale also becomes very small close to the transition, and Hubbard bands carry most of the spectral weight in this regime.

84.E lusive quasiparticles and nodal-antinodal dichotom y: the puzzles of cuprate superconductors. { The cuprate superconductors, which are quasitwo-dimensional doped M ott insulators, raise some fundamental questions about the description of excitations in strongly interacting ferm ion systems. In the \norm al" (i.e non-superconducting) state of these materials, strong departure from Fermi liquid theory is observed. M ost notably, at doping levels smaller than the optimal doping (where the superconducting T_c is maximum), i.e in the so-called \underdoped" regime:

Reasonably well-de ned quasiparticles are only observed close to the diagonals of the Brillouin zone, i.e close to the \nodal points" of the Ferm i surface where the superconducting gap vanishes. Even there, the lifetim es are shorter and appear to have a di erent energy and tem perature dependence than that of Ferm i liquid theory.

In the opposite regions of the Ferm i surface (\antinodal" regions), the spectral function shows no sign of a quasiparticle pleak in the normal state. Instead, a very broad lineshape is found in ARPES, whose leading edge is not centered at ! = 0, but rather at a nite energy scale. The spectral function appears to have its maximum away from the Ferm isurface, is the density of low -energy excitations is strongly depleted at low -energy: this is the \pseudo-gap" phenom enon. The pseudo-gap shows up in many other kinds of measurements in the under-doped regim e.

Hence, there is a strong dichotom y between the nodal and antinodal regions in the normal state. The origin of this dichotom y is one of the key issues in the eld. One possibility is that the pseudo-gap is due to a hidden form of long-range order which competes with superconductivity and is responsible for suppressing excitations except in nodal regions. A nother possibility is that, because of the proximity to the M ott transition in such low-dimensional systems, the quasiparticle coherence scale (and m ost likely also the quasiparticle weight) varies strongly along the Ferm i surface, hence suppressing quasiparticles in regions where the coherence scale is smaller than temperature.

This nodal-antinodal dichotom y is illustrated in Fig. 13. This gure has actually been obtained from a simulated intensity plot of the Raman rate (53), using a phenom enological form of the spectral function appropriate for cuprates. It is meant to illustrate how future experiments on ultra-cold ferm ionic atoms in two-dimensional optical lattices might be able to address some of the fundamental issues in the physics of strongly correlated quantum systems.

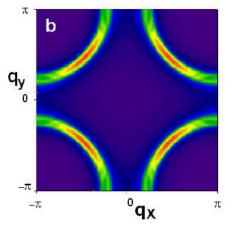


Fig. 13. { Illustration of the dichotom y between \nodal" and \antinodal" regions of the Ferm i surface, as observed in cuprate superconductors. Colour coding corresponds to increasing intensity of the quasiparticle peak. Such e ects could be revealed in cold atom ic systems by stimulated R am an spectroscopy m easurem ents, as proposed in R ef. [11].

I am grateful to Christophe Salom on, M assim o Inguscio and W olfgang K etterle for the opportunity to lecture at the wonderfulVarenna schoolon \U ltracold Ferm iG ases", to Jean D alibard and Christophe Salom on at the Laboratoire K astler-B rossel of E cole Norm ale Superieure for stim ulating m y interest in this eld and for collaborations, and to M assim o Capone, Iacopo C arusotto, Tung-Lam D ao, Syed H assan, O livier P arcollet and Felix W emer for collaborations related to the topics of these lectures. I also acknow ledge useful discussions with Imm anuel B loch, Frederic C hevy, E ugene D em ler, T ilm an E sslinger and T hierry G iam archi. M y work is supported by the C entre N ational de la R echerche Scienti que, by E cole P olytechnique and by the A gence N ationale de la R echerche under contract \G A SCOR ".

REFERENCES

- [L] E.Altman, E.Dem ler, and M.D.Lukin, Probing many-body states of ultracold atom s via noise correlations, Phys. Rev. A 70 (2004), no.1, 013603.
- [2] G.G.Batrouni, V.Rousseau, R.T.Scalettar, M.Rigol, A.Muramatsu, P.J.H.Denteneer, and M. Troyer, Mott domains of bosons con ned on optical lattices, Phys. Rev. Lett. 89 (2002), no. 11, 117203.
- [3] P. Blair Blakie, Raman Spectroscopy of M ott insulator states in optical lattices, ArX iv C ondensed M atter e-prints (2005).
- [4] P.B.Blakie and A.Bezett, Adiabatic cooling of Ferm ions in an optical lattice, Phys.Rev. A 71 (2005), 033616.

- [5] I.Bloch, Ultracold quantum gases in optical lattices, Nature Physics 1 (2005), 24.
- [6] T.Bourdel, L.K haykovich, J.Cubizolles, J.Zhang, F.Chevy, M. Teichmann, L.Tarnuell, S.J.K okkelmans, and C.Salomon, Experimental Study of the BEC-BCS Crossover Region in Lithium 6, Phys. Rev. Lett. 93 (2004), no. 5, 050401.
- [7] I.Carusotto, Bragg scattering and the spin structure factor of two-com ponent atom ic gases, J.Phys.B:AtM oLOptPhys. 39 (2006), S211.
- [B] C.Chin, M.Bartenstein, A.Altmeyer, S.Riedl, S.Jochin, J.H.Denschlag, and R.Grimm, Observation of the Pairing Gap in a Strongly Interacting Ferm i Gas, Science 305 (2004), 1128.
- [9] A.Dam ascelli, Probing the Electronic Structure of Complex Systems by ARPES, Physica Scripta Volum eT 109 (2004), 61.
- [10] A. Damascelli, Z. Hussain, and Z.-X. Shen, Angle-resolved photoem ission studies of the cuprate superconductors, Rev. M od. Phys. 75 (2003), 473.
- [11] T.-L. Dao, A. Georges, J. Dalibard, C. Salom on, and I. Carusotto, M easuring the oneparticle excitations of ultracold ferm ionic atoms by stim ulated Ram an spectroscopy, ArX iv Condensed M atter e-prints (2006).
- [12] A -M .D are, L.R aym ond, G.A Ibinet, and A.-M.S.Trem blay, Interaction-induced adiabatic cooling for antiferrom agnetism in optical lattices, preprint (2006).
- [13] M.P.A.Fisher, P.B.W eichman, G.Grinstein, and D.S.Fisher, Boson localization and the super uid-insulator transition, Phys. Rev. B 40 (1989), 546.
- [14] S.Folling, F.Gerbier, A.W idera, O.M andel, T.Gericke, and I.Bloch, Spatial quantum noise interferom etry in expanding ultracold atom clouds, Nature 434 (2005), 481.
- [15] S. Folling, A. W idera, T. Muller, F. Gerbier, and I. Bloch, Formation of Spatial Shell Structure in the Super uid to M ott Insulator Transition, Phys. Rev. Lett. 97 (2006), no. 6, 060403.
- [16] A. Georges, Strongly Correlated Electron M aterials: Dynam ical M ean-Field Theory and Electronic Structure, Lectures on the physics of highly correlated electron system s V III (A.Avella and F.M ancini, eds.), Am erican Institute of Physics, 2004, cond-m at/0403123.
- [17] A.Georges, G.Kotliar, W.Krauth, and M.J.Rozenberg, Dynamicalmean-eld theory of strongly correlated ferm ion systems and the limit of in nite dimensions, Reviews of M odem Physics 68 (1996), 13{125.
- [18] M. Greiner, O. Mandel, T. Esslinger, T. W. Hansch, and I. Bloch, Quantum phase transition from a super uid to a mott insulator in a gas of ultracold atoms, Nature 415 (2002), 39.
- [19] M.Greiner, C.A. Regal, and D.S. Jin, Emergence of a molecular bose-einstein condensate from a fermigas, Nature 537 (2003), 426.
- [20] M. Greiner, C. A. Regal, J. T. Stewart, and D. S. Jin, Probing pair-correlated ferm ionic atom s through correlations in atom shot noise, Phys. Rev. Lett. 94 (2005), no. 11, 110401.
- [21] E.W. Hagley, L.Deng, M. Kozuma, J.W en, K. Helmerson, S.L. Rolston, and W.D. Phillips, A well-collim ated quasi-continuous atom laser, Science 283 (1999), 1706.
- [22] W. Hofstetter, J. I. Cirac, P. Zoller, E. Dem ler, and M. D. Lukin, High-temperature super uidity of ferm ionic atoms in optical lattices, Phys. Rev. Lett. 89 (2002), no. 22, 220407.
- [23] D. Jaksch, C. Bruder, J. I. Cirac, C. W. Gardiner, and P. Zoller, Cold Bosonic Atom s in Optical Lattices, Phys. Rev. Lett. 81 (1998), 3108 (3111.
- [24] D.Jaksch and P.Zoller, The cold atom Hubbard toolbox, Annals of Physics 315 (2005), 52.
- [25] Y. Japha, S. Choi, K. Burnett, and Y. B. Band, Coherent Output, Stimulated Quantum Evaporation, and Pair Breaking in a Trapped Atom ic Bose Gas, Phys. Rev. Lett. 82 (1999), 1079(1083.

- [26] S. Jochim, M. Bartenstein, A. Altmeyer, HendlG., RiedlS., C. Chin, J. H. Denschlag, and R. Grimm, Bose-einstein condensation of molecules, Science 302 (2003), 2101.
- [27] M. Kohl, H. Moritz, T. Stoferle, K. Gunter, and T. Esslinger, Fermionic atoms in a 3D optical lattice: Observing Ferm i-surfaces, dynamics and interactions, Phys. Rev. Lett. 94 (2005), 080403.
- [28] C. Kollath, A. Iucci, T. Giam archi, W. Hofstetter, and U. Schollwock, Spectroscopy of ultracold atoms by periodic lattice modulations, Phys. Rev. Lett. 97 (2006), no. 5, 050402.
- [29] G.Kotliar, Driving the electron over the edge, Science 302 (2003), 67.
- [30] G.Kotliar and D.Vollhardt, Strongly correlated electron materials: insights from dynamical mean eld theory, Physics Today M arch 2004 (2004), 53.
- [31] W. Krauth, M. Ca arel, and J.P. Bouchaud, Gutzwiller wave function for a model of strongly interacting bosons, Phys. Rev. B 45 (1992), 3137 (3140.
- [32] B. Kyung and A.M. S. Tremblay, Mott transition, antiferrom agnetism, and d-wave superconductivity in two-dimensional organic conductors, Phys. Rev. Lett. 97 (2006), no.4, 046402.
- [33] C. Lhuillier, Frustrated Quantum Magnets, ArX iv Condensed Matter e-prints (2005).
- [34] P.Lin elette, A.G eorges, D.Jerom e, P.W zietek, P.M etcalf, and J.M. Honig, Universality and Critical Behavior at the Mott Transition, Science 302 (2003), 89{92.
- [35] D.L.Luxat and A.Grin, Coherent tunneling of atoms from Bose-condensed gases at nite temperatures, Phys. Rev. A 65 (2002), no. 4, 043618.
- [36] I. E. Mazets, G. Kurizki, N. Katz, and N. Davidson, Optically Induced Polarons in Bose-Einstein Condensates: Monitoring Composite Quasiparticle Decay, Physical Review Letters 94 (2005), no. 19, 190403.
- [37] G. M isguich and C. Lhuillier, Frustrated spin systems, ch. Two-dimensional quantum antiferrom agnets, W orld Scienti c, Singapore, 2003, cond-m at/0310405.
- [38] T.Mizusaki and M.Imada, Gapless quantum spin liquid, stripe, and antiferrom agnetic phases in frustrated hubbard models in two dimensions, Phys. Rev. B 74 (2006), no. 1, 014421.
- [39] O.Parcollet, G.Biroli, and G.Kotliar, Cluster dynamical mean eld analysis of the mott transition, Phys. Rev. Lett. 92 (2004), 226402.
- [40] K.I.Petsas, A.B.Coates, and G.G rynberg, Crystallography of optical lattices, Phys. Rev. A 50 (1994), no. 6, 5173 (5189.
- [41] D.S.Rokhsar and B.G.Kotliar, Gutzwiller projection for bosons, Phys. Rev. B 44 (1991), 10328.
- [42] L. Santos, M. A. Baranov, J. I. Cirac, H.-U. Everts, H. Fehrm ann, and M. Lewenstein, A tom ic quantum gases in kagom e lattices, Phys. Rev. Lett. 93 (2004), no.3, 030601.
- [43] K. Sheshadri, H. R. Krishnam urthy, R. Pandit, and T. V. Ram akrishnan, Super uid and insulating phases in an interacting-boson model: mean-eld theory and the RPA, Europhysics Letters 22 (1993), 257.
- [44] D.M. Stam per-Kum, A.P. Chikkatur, A.Gorlitz, S. Inouye, S.Gupta, D.E.Pritchard, and W.Ketterle, Excitation of phonons in a bose-einstein condensate by light scattering, Phys.Rev.Lett.83 (1999), no.15, 2876.
- [45] R. Staudt, M. D zierzawa, and A. M uram atsu, Phase-diagram of the three-dimensional hubbard m odel at half-lling, Eur. Phys. J. B 17 (2000), 411.
- [46] Thib Stoferle, Henning Moritz, Christian Schori, M ichael Kohl, and Tilm an Esslinger, Transition from a strongly interacting 1d super uid to a mott insulator, Phys. Rev. Lett. 92 (2004), no.13, 130403.
- [47] P.Tom a and P.Zoller, Laser Probing of Atom ic Cooper Pairs, Physical Review Letters 85 (2000), 487{490.

- [48] F. W emer, Antiferrom agnetism e d'atom es froids ferm ioniques dans un reseau optique, unpublished M aster report (2004).
- [49] F.Werner, O.Parcollet, A.Georges, and S.R.Hassan, Interaction-induced adiabatic cooling and antiferrom agnetism of cold ferm ions in optical lattices, Phys. Rev. Lett. 95, 056401.
- [50] W .Y iand L..D uan, D etecting the breached pair phase in a polarized ultracold Ferm i gas, A rX iv C ondensed M atter e-prints (2006).
- [51] W .Zwerger, M ott-H ubbard transition of cold atom s in optical lattices, Journal of Optics B: Quantum and Sem iclassical Optics 5 (2003), 9.
- [52] M.W. Zwierlein, C.A. Stan, C.H. Schunck, S.M. Raupach, S.Gupta, Z.Hadzibabic, and
 W. Ketterle, Observation of Bose-Einstein Condensation of Molecules, Phys. Rev. Lett.
 91 (2003), no. 25, 250401.