## Quantum phases in a doped M ott insulator on the Shastry-Sutherland lattice

Jun Liu,<sup>1</sup> Nandini Trivedi,<sup>2</sup> Yongbin Lee,<sup>1</sup> B.N. Harm on,<sup>1</sup> and Jorg Schmalian<sup>1</sup>

<sup>1</sup>D epartm ent of Physics and A stronom y and Am es Laboratory, Iowa State University, Am es, Iowa 50011, USA

<sup>2</sup>Department of Physics, Ohio State University, Columbus, Ohio 43210, USA

(Dated: April 15, 2024)

W e propose the projected BCS wave function as the ground state for the doped M ott insulator  $SrCu_2 (BO_3)_2$  on the Shastry-Sutherland lattice. At half lling this wave function yields the exact ground state. Adding m obile charge carriers, we nd a strong asym m etry between electron and hole doping. Upon electron doping an unusual m etal with strong valence bond correlations form s. Hole doped system s are d-wave RVB superconductors in which superconductivity is strongly enhanced by the em ergence of inhom ogeneous plaquette boi

The physics of doped M ott insulators is at the heart of som e of the m ost interesting and challenging problem s in condensed m atter physics [1]. In the extrem e \atom ic" lim it, the localization of electrons in the M ott insulating state leads to a m acroscopic degeneracy of their spin or orbital degrees of freedom . Lifting this degeneracy via non-local quantum uctuations gives rise to the rich variety of competing ground states in realmaterials. In m any cases m agnetic or orbital order prevails. In system s with geometric frustration and strong quantum uctuations the possibility of a ground state without such order exists. Strong quantum mechanical uctuations are also believed to induce unconventional superconductivity in doped M ott insulators and are related to the emergence of resonating valence bond (RVB) type uctuations[2]. The investigation of doped M ott insulators without long range m agnetic order at half lling is therefore the most direct way to uncover the nature of the strong local quantum uctuations and their in pact on the charge carrier dynam ics, including superconductivity. It allows one to address questions such as: Are all doped RVB states superconductors? W hat is the role of spatial inhom ogeneities? or W hat determ ines the stability of states such as the d-wave resonating valence bond?. By analyzing a specic example, doped SrCu<sub>2</sub> (BO<sub>3</sub>)<sub>2</sub> with Cu-spins on a Shastry-Sutherland lattice, we give answers to these interesting questions.

SrC u<sub>2</sub> (BO<sub>3</sub>)<sub>2</sub> is a M ott insulator with a low tem perature spin gap s' 30K [3, 4]. The Cu<sup>2+</sup> states with s =  $\frac{1}{2}$  spins interact predom inantly within two dimensional CuBO<sub>3</sub>-planes and form dimers along the bond with dom inant spin-spin interaction. The topology of the Cu-sublattice is shown in Fig. 1. The dom inant, intra-dimer exchange interaction J<sup>0</sup> is along the diagonal bonds, while the smaller inter-dimer exchange J is along the x- and y-axes. There are two remarkable aspects of this material. First, the exact ground state of the H eisenberg model, on the lattice shown in Fig. 1 was obtained by Shastry and Sutherland [5]. For su ciently large J<sup>0</sup> the exact ground state energy per site is E<sub>0</sub>=N =  $\frac{3}{8}J^{0}$ . The ground state wave function is an orthogonal dimer state j odi, i.e. a direct product of singlets along the bonds

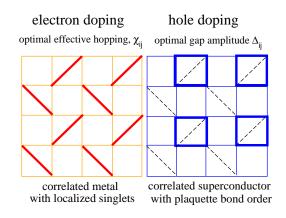


FIG.1: Shastry Sutherland lattice with e ective hopping ij (for electron doping) and local pairing strength ij (for hole doping). The width of each line determ ines the magnitude ij or ij, respectively. For electron doping, strong correlations along the diagonals occur, rem in iscent of the undoped valence bond crystal. For hole doping, the nature of the pairing state changes, leading to d-wave superconductivity and an inhom ogeneous plaquette pattern of the bond strength. P laquette states with large ij around the two di erent diagonal orientations are degenerate.

connected by  $J^0$ :  $j_{od}i = {}^Q_{hiji} j"#i_{ij} j#"i_{ij} = {}^P_2$ . Shastry and Sutherland demonstrated that this is the ground state for  $J^0=J > 2$ : More recent numerical results[6, 7, 8, 9, 10, 11] support a transition for  $J^0=J$  between 1:42 and 1:47. In the state  $j_{od}i$  singlets are b-calized, making this M ott insulator a valence bond crystal without long range magnetic order. The second interesting aspect of  $SrCu_2$  (BO<sub>3</sub>)<sub>2</sub> is that  $J^0=J + 1:57$  ( $J^0 + 85K$  and J + 54K [4]) is close to the regime where  $j_{od}i$  ceases to be the ground state. The valence bond crystal is comparatively fragile and competing states become relevant. Interesting proposals for competing phases at half lling include helical ordered states [12, 13], plaquette singlet states [8, 11, 13] and a decon ned spinon phase [13].

In this paper we investigate the stability of the valence bond crystal, and the emergence of superconductivity, ux phases and inhom ogeneous states in doped  $SrCu_2(BO_3)_2$ . We use a resonating valence bond variational wave function [2] that includes the exact ground state energy for the half lled parent compound, making the approach particularly well controlled for small doping. We dem onstrate that upon adding charge carriers, the system displays a strong asymmetry between electron and hole doping. For electron doping a nonsuperconducting but m etallic phase with strong valence bond correlations form s, while an unconventional superconductor em erges for hole doping. In the latter case a spontaneous breaking of the spatial sym metry occurs, where the paring gap forms a plaquette pattern, while the charge density remains uniform (see Fig. 1). We then show that for hole doping superconductivity of this inhom ogeneous state is strongly enhanced com pared to the hom ogeneous state.

In order to describe doped SrC  $u_2$  (BO  $_3$ ) $_2$  we start from the t-J m odel[14]:

$$H = \sum_{ij;}^{X} t_{ij} e_i^{y} e_j + \sum_{i;j}^{X} J_{ij} S_i S_j \frac{1}{4} n_i n_j ; \quad (1)$$

where  $e_i^{Y} e_i$  1, the tilde indicates that these operate in the projected H ibert space, and the remaining notation is standard. In addition to Eq.1 we also include three site hopping term s[15] (not shown explicitly) that are of same order in t=U and become relevant for larger doping. We include hopping elements t and t<sup>0</sup> for the bonds with exchange interaction J and J<sup>0</sup>, respectively.

Hole doping in the t-J model is achieved by taking out electrons. To describe electron doping we perform a particle-hole transform ation and take out holes. This transform ation changes the sign of t<sup>0</sup> but not of t. Thus, one sign of t<sup>0</sup> corresponds to hole, the other sign to electron doping. Since t<sup>0</sup> is the largest hopping element we expect an asymmetry between electron and hole doping. The electric lattice. A doped carrier is localized on the diagonals for t<sup>0</sup> < 0 and delocalizes for t<sup>0</sup> > 0. Experiments so far determine J<sup>0</sup>=J = (t<sup>0</sup>=t)<sup>2</sup> but not the sign of t<sup>0</sup>.

In order to determ ine the crucial sign of the diagonal hopping elements  $t^0$  we perform electronic structure calculations for SrC u<sub>2</sub> (BO<sub>3</sub>)<sub>2</sub>. In cuprate superconductors such calculations give the proper Ferm i surface and band dispersion [16] despite their problem s with the M ott insulating state and m ass renorm alization e ects. We assume the same e is true in our case. In Fig.2 we show our results in comparison with a tight binding m odel where we ignore correlation e ects, making the system a (sem i)m etal instead of a M ott insulator. In the LDA calculation we ignore m agnetic order. Except for the detailed behavior around the M -point the tight binding m odel gives a very reasonable description of the electronic structure. It also demonstrates that other bands, not included in the tight binding approach, are well separated in en-

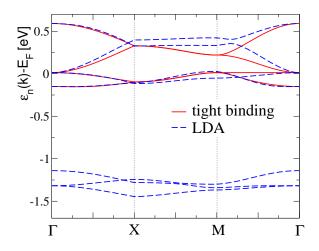


FIG.2: Bandstructure of SrC u<sub>2</sub> (BO  $_3$ ) $_2$  obtained using density functional theory in comparison with a tight binding t. Only the in-plane dispersion of the bands is shown. The bands close to E  $_{\rm F}$  are made of Cu-3d $_{\rm x^2}$   $_{\rm y^2}$  and O -2p states, while the well separated bands around 1.25eV consist of O -2p and Cu-3d $_{\rm xz}$  and 3d $_{\rm yz}$  states.

ergy. A t close to the -point yields t = 0:09eV and  $t^0 = 0:104eV > 0$ . The ratio  $t^{0}=t$  ' 1:15 is slightly smaller than the value 1:25, obtained from the ratio of the exchange constants. However, a t where one forces  $t^0=t=1:25$  still gives a very good description of the LDA band-structure. In what follows we measure energies in units of t, use  $t^0 = 1:25t$  for hole and electron doping and  $J_{ij} = 0:3 t_{ij}$ . The qualitative behavior of our results is unchanged if we use the experimental values for  $J_{ij}$  and the unrenormalized values for  $t_{ij}$  listed above.

We now include the e ects of strong correlation into the calculation by using a resonating valence bond ground state wave function [2, 15, 17, 18]

$$ji = P j_{BCS}i;$$
 (2)

where P projects out all doubly occupied states. j  $_{BCS}i$  is the BCS-ground state wave function. The RVB description is particularly appealing as it reproduces the exact ground state at half lling (see below). j  $_{BCS}i$  is the xed particle projection of the ground state of

$$H_{BCS} = \sum_{ijc_{1}^{v}c_{j}}^{v} c_{j} + \sum_{ijc_{1}^{v}c_{j}^{v}}^{v} c_{j}^{v} + hc: : (3)$$

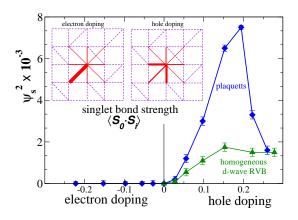


FIG. 3: Superconducting order parameter, signaling ODLR for hole doped system s. Even though the wave function for electron doped system s is characterized by a pairing strength  $_{ij} \notin 0$  in the BCS wave function, no superconducting order exists. From the analysis of the low energy D rude weight we conclude that the system is a metal. For hole doped systems d-wave superconductivity emerges. The superconducting order parameter is strongly enhanced in the inhom ogeneous plaquette phase. The inset shows the local spin correlations for electron and hole doping. The thickness of the line refers to the magnitude of  $hS_0S_1i$ . All nearest and next nearest neighbor correlations are antiferrom agnetic.

and ux quantization. To this end we analyze the pairing correlation function,  $F_{a;b}$  (r  $r^0) = b_{r;a}^y b_{r^0;b}^v$ , with  $b_{r;a} = \frac{1}{2} (c_{r+a;\#} c_{r''} c_{r+a;"} c_{r;\#})$  and a, b nearest neighbor vectors. j s  $j^2$  /  $F_{a;b}$  (R = r  $r^0$ ! 1) determines the superconducting order parameter  $_s$ .

Undoped system : At half lling, the variational wave function in Eq2 yields the exactly known ground state energy E<sub>0</sub> with an accuracy 10<sup>-7</sup>. We further obtain the expected spin correlations hS<sub>i</sub> Si which equals  $\frac{3}{4}$ for sites i and j on the same dimer bond and vanishes otherwise with error bars of 10<sup>-4</sup>. Thus, at half lling the RVB wave function, Eq2, reproduces the exact ground state of the Shastry-Sutherland m odel, m aking it an ideal starting point to investigate doped system s.

D oped valence bond crystal: At nite electron doping, we nd that the renorm alized diagonal hopping <sup>0</sup> that enters j<sub>BCS</sub> i as a variational parameter is signi cantly enhanced compared to the bare values. For doping values x ' 0:1 we nd <sup>0</sup>= ' 1:5t<sup>0</sup>=t, see also the left panel of Fig. 1. The spin correlations  $hS_i$  Si shown in the inset of Fig. 3, are large for sites i and j on the same diagonal bond and very sm all otherw ise and m in ic the behavior of the orthorgonal dimer state of the undoped parent com pound.

The pairing gap  $_{ij}$  is nite (for example, at electron doping x = 0:1, we obtain the gaps along diagonal bonds  $_{i;i+x}$  y 0:3t). It is remarkable that this many body state with nite local pairing gap does not show any indication for o diagonal long range order (see Fig. 3). The pairing correlation function  $F_{a;b}$  (R) rapidly vanishes be-

yond the nearest neighbor. We also determ ined the low energy contribution of the D rude weight[15] and found D<sub>D rude</sub> ' 3:18xt for sm allx. Despite the addition of mobile charge carriers, singlets form on diagonal bonds and the system remains in a non-superconducting but m etallic phase with strong valence bond correlations. The absence of superconductivity for  $t^0 > 0$  is consistent with the nding of Ref.[20].

Correlated Superconductor: The hole doped case, on the other hand, shows superconductivity (see Fig.3). The pairing gap has  $d_{x^2 \ y^2}$  symmetry with  $_{i;i+x} = _{i;i+y}$ . A loo its magnitude is larger for hole doping compared to the electron doped case (we nd  $_{i;i+x}$  't for hole doping x = 0:1). The magnetic correlations in this superconductor are very di erent from the valence bond crystal. As shown in the inset of Fig. 3, we nd hs\_i Si< 0 with rather comparablem agnitude for all neighbors, even when they are coupled via the exchange interaction J.

As pointed out above, the origin for the strong asym – metry between hole and electron doping is due to the constructive ( $t^0 > 0$ ) and destructive ( $t^0 < 0$ ) interference of hopping paths in the system. This leads to a delocalization of singlets and a true RVB state for hole doping while for electron doping the underlying valence bond crystal is only moderately a ected.

Inhom ogeneous Superconductor: So far we assumed that the system is fully hom ogeneous, i.e. that no spatial symmetry in the problem is broken. Next we allow for the local potentials ii, e ective hopping elements ii as well as pairing gaps it to vary in space. Speci cally, we allow for arbitrary values of these quantities inside the crystallographic unit cell, consisting of four Cu-sites. For electron doping no additional sym m etry is broken. In case of hole doping, we nd that the spontaneous em ergence of inhom ogeneous solutions leads to a reduction of the ground state energy (E ' 4:3 10  $^{3}$ t for x = 0:1 which is three times the energy gain of the hom ogeneous d-wave state compared to the  $_{ij} = 0$  state). While the charge is hom ogeneous, we nd large variations of the pairing gaps following the pattern indicated in the right panelofFig1.Forx ' 0:1 we nd for strong bonds a gap am plitude '2:3t com pared to '0:2t for weak bonds. The plaquette state with periodic variation of the pairing strength is driven by a gain in the kinetic energy.

In this plaquette state, the e ective hybridizations <sup>0</sup> on the diagonals also varies in space. <sup>0</sup> on diagonals surrounded by large pairing gaps is reduced compared to <sup>0</sup> on plaquettes with small gaps. At half lling, an analysis of the Shastry-Sutherland lattice with Sp(N)symmetry [13] led to several plaquette states, including one similar to ours, once strong quantum uctuations were taken into account. Doping with charge carriers is clearly one route to enhance quantum uctuations. Physically, d-wave RVB uctuations between the states j = iand j j i inside a plaquette seem strongest if the system is allowed to break up in a spatially inhom ogeneous pattem.

The most interesting aspect of this new plaquette ordered state is that long range superconducting order  $_{\rm s}$ is strongly enhanced in the plaquette state compared to the hom ogeneous state as seen in Fig.3. The pairing correlation function  $F_{a,b}$  (R) reaches its long distant lim it after several lattice constants. Strong pairing in plaquettes separated by less that this superconducting coherence length is therefore very e cient to boost a superconducting state [21]. For hole doping the m agnitude j  $_{\rm s}$  j<sup>2</sup> is approxim ately 10% of the value one obtains within BCStheory for the same pairing gap. For electron doping the e ect of quantum uctuations much more dram atic since j  $_{\rm s}$  j<sup>2</sup> = 0 even though a BCS theory with nite gap would always yield a nite order param eter.

A simple analytic approach that provides useful insight in case of other doped M ott insulators is the slave boson mean eld theory. The approach is closely related to the wave function, Eq2, with the key di erence that the projection P is done only on the average. Performing a slave boson calculation, we nd, in agreement with earlier work [14], that the strong asymmetry between electron and hole doping does not emerge. The plaquette state found in this paper does not follow from the slave boson calculation either. Finally, by using the full projection we searched unsuccessfully for a staggered ux phase with  $_{ij} = e^{-i}$ , found in a slave bosons calculation [22]. These results demonstrate that proper projection, which enters the slave boson theory via strong gauge eld uctuations, is crucial for the Shastry-Sutherland lattice.

In sum m ary, we have identi ed a doped M ott insulator with a very rich behavior as function of varying charge carrier concentration. Electron doped systems display m etallic phases with strong valence bond correlations and are the rst example for a doped M ott insulator where an RVB -wave function yields local pairing but no superconductivity. Hole doped system senter a d-wave RVB state, becom e superconducting and an inhom ogeneous bond order em erges spontaneously which enhances superconductivity. From the energy gain of the paired state and the values of the exchange energies J<sub>ij</sub> we estimate a superconducting transition temperature T<sub>c</sub> of several K elvin. Experimentally, attempts to dope  $SrCu_2$  (BO<sub>3</sub>)<sub>2</sub> have not led to m etallic behavior [23]. How ever, recent advances in the sam ple preparation of transition m etal oxides [24] give us every reason to be optim istic that the obstacles to dope thism aterial can be overcom e. W e hope that our results stimulate research in this direction.

W e are grateful to David C. Johnston who initially encouraged us to investigate this problem. In addition we are grateful to I.A eck, C.Batista and M.Randeria for helpful discussions. This research was supported by the Am es Laboratory, operated for the U.S.D epartm ent of E nergy by Iow a State U niversity under C ontract N o. D E – A C 02–07C H 11358 and by a Fellow ship from the Institute for C om plex A daptive M atter (JL).W e acknow ledge the use of com putational facilities at the Am es Laboratory.

- J.Zaanen, S.Chakravarty, T.Senthil, P.W. Anderson, P. A.Lee, J.Schm alian, M.Im ada, D.Pines, M.Randeria, C.Varma, M.Vojta, T.M.Rice, Nature Physics 2, 138 (2006).
- [2] P.W. Anderson, Science 235, 1196 (1987).
- [3] H.Kageyama, K.Yoshimura, R.Stem, N.V. Mushnikov, K.Onizuka, M.Kato, K.Kosuge, C.P.Slichter, T.Goto, and Y.Ueda, Phys. Rev. Lett. 82, 3168 (1999).
- [4] For a recent review, see: S.M iyahara and K.Ueda, J. Phys.: Condens. M atter 15, R 327 (2003).
- [5] B. S. Shastry and B. Sutherland, Physica B 108, 1069 (1981).
- [6] S. M iyahara and K. Ueda, Phys. Rev. Lett. 82, 3701 (1999)
- [7] Z.W eihong, C.J.Hammer, J.O im aa, PhysRev.B 60, 6608 (1999).
- [B] A.Koga and N.Kawakam i, Phys. Rev. Lett. 84, 4461 (2000).
- [9] E.Muller-Hartmann, R.R.P.Singh, C.Knetter and G. S.Uhrig, Phys. Rev. Lett. 84, 1808 (2000).
- [10] Z.W eihong, J.O itm aa, and C.J.Hammer, Phys.Rev. B 65, 014408 (2002).
- [11] A.Lauchli, S.W essel, and M.Sigrist, Phys. Rev. B 66, 014401 (2002).
- [12] M.Albrecht and F.Mila, Europhys. Lett. 34, 145 (1996).
- [13] C.H.Chung, J.B.M arston, and S.Sachdev, Phys. Rev. B 64, 134407 (2001).
- [14] B S. Shastry and B. Kum ar, Prog. Theor. Phys. Suppl. 145,1 (2002).
- [15] A. Param ekanti, M. Randeria, N. Trivedi, Phys. Rev. Lett. 87, 217002 (2001); ibid Phys. Rev. B 70, 054504 (2004).
- [16] W .E.Pickett, Rev.M od.Phys. 61, 433 (1989).
- [17] C.Gross, R.Joynt, and T.M.Rice, Z.Phys.B 68, 425 (1987); C.Gros, Phys.Rev.B 38, 931 (1988).
- [18] P.W. Anderson, P.A. Lee, M. Randeria, T.M. Rice, N. Trivedi, F.C. Zhang, J Phys. Cond. M at. 16 R 755 (2004).
- [19] D.M. Ceperley, G.V. Chester, M.H. Kalos, Phys. Rev. B 16, 3081 (1977).
- [20] P.W .Leung and Y.F.Cheng, Phys. Rev. B 69, 180403 (2004).
- [21] I.M artin, D.Podolsky and S.A.K ivelson, Phys. Rev. B 72,060502 (R) (2005).
- [22] C. H. Chung and Y. B. K in , Phys. Rev. Lett. 93, 207004 (2004)
- [23] G.T.Liu, J.L.Luo, N.L.W ang, X.N.Jing, D.Jin, T. Xiang, and Z.H.W u, Phys. Rev. B 71, 014441 (2005).
- [24] Y. Kohsaka, M. A zuma, I. Yamada, T. Sasagawa, T. Hanaguri, M. Takano, and H. Takagi, Journ.ofthe Amer. Chem. Soc. 124, 12275 (2002).