Quantum phase transitions in trim erized zig-zag spin ladders

H.D.Rosales, $^1.D.C.Cabra$, 1,2,3 M.D.Grynberg, $^1.G.L.Rossini$, and $T.Vekua^{2,4}$

¹D epartam ento de F sica, Universidad Nacional de La Plata, C.C. 67, 1900 La Plata, Argentina.

²Laboratoire de Physique Theorique, Universite Louis Pasteur,

3 Rue de l'Universite, 67084 Strasbourg, Cedex, France.

³Facultad de Ingenier a, Universidad Nacional de Lomas de Zamora,

Cno. de Cintura y Juan XXIII, (1832) Lomas de Zamora, Argentina.

⁴Laboratoire de Physique Theorique et Modeles Statistiques,

Universite Paris Sud, 91405 Orsay Cedex, France

(Dated: March 6, 2007)

We analyze the elects of a trimerized modulation in a quantum spin $S=\frac{1}{2}$ zig-zag ladder at the magnetization plateau M=1=3. Such periodicity is argued to be stemmed from lattice deformations by phonons. The interplay between frustration and exchange modulation is well described by an elective triple sine-Gordon eld theory close to the homogeneous ladder and by block-spin perturbation theory in the weakly coupled trimers regime. The characteristic triple degeneracy of the ground state for homogeneous ladders gives place to modulation driven quantum phase transitions, leading to a rich phase diagram including up-up-down, quantum plateau and gapless plateau states.

PACS numbers: $75.10 \, \text{Jm}$, $73.43 \, \text{Nq}$, $75.30 \, \text{-m}$

I. INTRODUCTION

Frustrated quasi one dimensional antiferrom agnetic spin S = $\frac{1}{2}$ systems have been extensively studied in the last years. One of the most discussed and paradigm atic m odels is the J_1 J₂ zig-zag ladder, which apart from the theoretical interest caused by the frustration is believed to be the relevant starting point for describing m agnetic excitations of a number of real quasi one dim ensionalm aterials¹. Am ong others, attention is focused on CuGeO3 where, along with frustration, spontaneous spin-Peierls exchange modulation caused by the coupling between spins and phonons plays a crucial role2. Due to the interest in the above material the interplay between exchange m odulation and frustration has stimulated considerable e orts in purely spin systems as well, with studies concentrating on the zero magnetization case^{3,4,5,6,7}.

Recently it was shown that phonons in frustrated zigzag ladders can open plateaus not only at zero magnetization but at other rational values M of saturation $(M = 1/3, 1/2...)^8$. Spontaneous exchange m odulations in such situations could also take place, with a spatial pattern associated to the (generally broken) ground state translational symmetry.

In this work we will concentrate on the interplay between exchange modulation and frustration in a pure zigzag spin ladder at the M = 1/3 plateau state. This system, in absence of modulation, is known to exhibit a magnetization plateau when the next nearest neighbour (NNN) coupling J_2 is large enough with respect to the nearest neighbour (NN) coupling $J_1^{9,10}$. Moreover, the ground state is three-fold degenerate and translation symmetry by one lattice spacing is spontaneously broken to an upup-down conguration. A natural elastic deformation is then given by a period three pattern

$$u_i = \sin \frac{2}{3} i \qquad _0); \tag{1}$$

where u_i is a relevant scalar coordinate describing the displacement of the ith ion sequentially numbered on a one dimensional chain. We will pay attention to the most symmetric situation $J_1=J_2$, and a deformation with amplitude >0 and phase $_0=\frac{1}{3}$, that causes site 1 and 3 to move closer to site 2 and so on. We assume that magnetic exchange couplings vary linearly with the relative displacement to estimate the modulation on both NN and NNN couplings. In this way, sites 1;2;3 are magnetically coupled by equally enhanced exchanges $J=J_1+$ forming equilateral triangular trimers as shown in Fig. 1. Couplings drawn with dashed lines are weaker

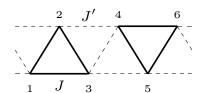


FIG. 1: Schem atic description of the trim erized zig-zag spin ladder. Both nearest and next nearest couplings are modulated.

than J_1 , which for simplicity we represent as $J^0 = J_1$

Notice that this deform ation selects triangles with stronger couplings as basic frustrated units, with weaker couplings between them; in a limiting situation, that we will also consider, the system is formed by weakly coupled triangular trimers where strong frustration enhances plateau formation and directly relates to high degeneracy of the ground state. On the other hand, a deformation with <0 (stronger couplings along dashed lines in Fig. 1) modiles the system towards a single homogeneous spin chain with modulated weaker couplings between non NN, up to fourth neighbours; the corresponding limiting situation

ation $(J=J^0=0)$ is just a usual spin chain running along the dashed line, where no plateau would be observed in the magnetization curve.

Guided by this quick analysis, in the present paper we will investigate the M = 1/3 ground state of the trim erized antiferrom agnetic spin S = $\frac{1}{2}$ zig-zag ladder. Specifically, we start with a hom ogeneous H eisenberg antiferrom agnetic zig-zag ladder with exchanges $J_1 = J_2$ at 1=3 m agnetization. This situation is well above the critical coupling $J_2 = 0.487J_1^{11}$, so that the system exhibits the magnetization plateau with a three-fold degenerate ground state. We then consider a lattice deformation of period three, giving rise to a modulation of the same order on NN and NNN exchange couplings. The Hamiltonian can be written as

$$H = X_{i} (J_{i} S_{i} S_{i+1} + J_{i} S_{i} S_{i+2}); \qquad (2)$$

where S_i denotes a spin $\frac{1}{2}$ operator at site i. The modulation is given by NN antiferrom agnetic couplings $J_i > 0$ form ing a sequence of period three with $J_1 = J_2 = J$, $J_3 = J^0$, and NNN antiferrom agnetic couplings $J_i > 0$ also form ing a sequence of period three with $J_1 = J$, $J_2 = J_3 = J^0$.

As we will see, the interplay between frustration and m odulation gives rise to a very rich ground state phase diagram involving a number of quantum phase transitions of dierent order, including up-up-down, quantum plateau and gapless chiral plateau states. In sum mary, our analysis will show that the system adopts a unique up-up-down ground state for $J^0=J > 1$ separated by a rst order transition at $_3$ = 1 from a $\rm Z_2$ degenerate ground state phase extending to slightly less than 1. At some nite distance $_2 < 1$ we nd a second order transition of Ising class to a unique quantum plateau state. These quantum phase transitions should be contrasted with the stability of the three-fold degenerate ground state against translation invariant modi cations of the zig-zag couplings $J_1; J_2^9$. Towards the strong frustration 1 we nd another transition at 0 < $_1$ < $_2$ regim e to a gapless chiral phase with uniform magnetization ground state. Thus we provide a phase diagram with J^0 starting from zero (decoupled triangular trimers) up to $J^0 > J$, schematically shown in Fig. 2. The analysis relies on bosonization, renormalization group and block-spin perturbations, supported by num erical diagonalization on nite size system s. A detailed know ledge of these transitions will ultimately help understanding the possibility of spin-Peierls-like phenomenon in magnetized m aterials.

The paper is organized as follows. In section II we study the regime of weak modulation J^0 J by bosonization, obtaining a triple sine-G ordon elective theory. In section III we study the strong frustration regime, where block-spin perturbation theory is applicable. Elective H amiltonians at list and second order are analyzed. In section IV we study numerically the ground state and low lying excitations in lite systems by exact diagonal-

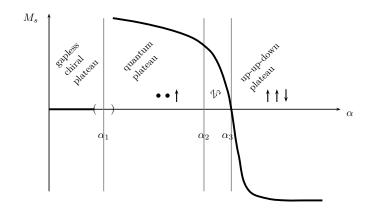


FIG .2: Schem atic description of the ground state phase diagram of the spin system shown in Fig. 1. M $_{\rm S}$ is a magnetization order parameter to be referred to in Eq. (22).

ization; this supports the sem i-quantitative bosonization results and provides a bridge between weak modulation and strong frustration regimes. In section V we present our conclusions and prospects for future work.

II. W EAKLY M ODULATED SYSTEM S

We stanalyze the stability of the zig-zag ladder plateau ground state at M = 1=3 against small modulated perturbations, as de ned in Eq. 2) for J^0 J. The microscopic Hamiltonian for the system can be conveniently written as

where = $2(J - J^2)=3$. The rst line describes a homogeneous zig-zag ladder with $J_1 = J$ = 2 and J = J in an external magnetic eld h, while the rest is a modulated perturbation of period three.

Once the magnetic eld is tuned to the plateau range, the homogeneous part is well-described 10,12 by bosonization with an elective massive sine-Gordon Hamiltonian

$$H_0 = \frac{v}{2}^Z dx \frac{1}{K} (\theta_x)^2 + K (\theta_x^2)^2 g \cos[3^2 \frac{p}{4}];$$
(4)

where is a real bosonic eld with $\underline{\mathfrak{sp}}\underline{\mathsf{in}}$ wave velocity v and compactication radius $R=1=\overline{4}$, and $\tilde{}$ is its dual eld de ned by $\mathfrak{g}^{\sim}=\mathfrak{G}_{t}$. The Luttinger parameter K takes into account renormalization due to spin interactions. The presence of the third harmonic of the bosonic eld arises from a triple Um klapp term, only allowed at the Fermin momentum $k_F=3$ xed by the

m agnetization M=1/3. M oreover, K has to be succiently small, K < 2=9, rendering this term a relevant conformal perturbation, and g has to be positive, in order to the numerical results.

Indeed, in a sempiclassical analysis, the relevant third harm onic $g\cos[3] \overline{4}$] is considered as a potential; it has three non equivalent m in in a for the compacticed boson eld (see Fig.3) signaling a three-fold degenerate ground state. The mapping to spin variables, following

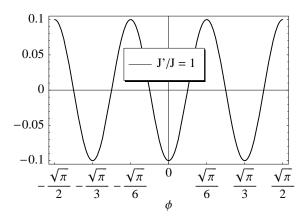


FIG. 3: Sem iclassical potential for the hom ogeneous system $J=J^0$ (in arbitrary units). There are three m inim a in the compacti ed range ($\frac{p}{2};\frac{1}{2}$), corresponding to the three non-equivalent up-up-down states.

the usual rule form agnetized system s^{13} , shows that each of the m inim a for corresponds to the so called \classical plateau states 12 , namely up-up-down states related by lattice translations i! i+1;i+2. This is just what numerical results show, a three-fold degenerate ground state with spontaneous Z_3 symmetry breaking to states with up-up-down local magnetization structure. The denomination of \classical plateau states indicates that these are essentially the states obtained in the Ising limit of the present spin system. Interestingly, this description is stable for a wide range of homogeneous variations of J_1 and J_2 couplings.

The second and third lines in Eq. (3) represent a modulated perturbation to the hom ogeneous zig-zag ladder described above. The key point in our presentation is that, after bosonization, these perturbations provide rst and second harm onics in the H am iltonian that are commensurate with the short scale oscillations given by $k_{\rm F} = -3$. Speci cally, these terms yield an elective contribution which can be recasted as

where C is a coe cient of order 3 (C = $1 + \frac{2}{3}$). These harm onics have smaller scaling dimension than the third one, thus providing relevant perturbations that will compete with it. The presence of the rst harm onic substantially modiles the theory. It is now the leading perturbation, and the elective eld theory $H_0 + H_{mod}$ is the

so called triple sine-G ordon model 14 . Extensive analysis of competition between harmonics has been presented in [15,16,17], mainly focused on the double sine-G ordon model. The three-frequency case has been recently discussed in detail in [18].

Regarding spin systems, a model similar to ours has been recently analyzed by Hida and A eck in [12], where a modulated perturbation on NN couplings of a zig-zag ladder was proposed as a way to diminish frustration and enforce singlet formation on the M=1/3 plateau ground state. The elective theory obtained by these authors contains instand third harmonics of the bosonic eld. In the present case, the second harmonics makes necessary an extension of the above mentioned results.

We will rst perform the semiclassical analysis of the ground state, using the bare coecients in Eq. (5). Thereafter, the Renormalization Group (RG) ow of the relevant perturbations will be discussed.

For $J^0 > J$ the basic harm onic dom inates the m inimum of the potential (see Fig. 4, upper panel), so that the perturbation selects only one con guration = 0 corresponding to one of the up-up-down states out of the three-fold degenerate ground state (the one with spins down on sites numbered by 3i + 2 in Fig. 1).

A richer scenario occurs for $J^0 < J$ when the set and second harm onics are in con ict with the triple harm onic term (see Fig. 4, lower panel). In this case triple degeneracy is transformed rst into double by an in nitesimal perturbation. From the three degenerate states at $J^0 = J$ it is precisely the state selected for $J^0 > J$ the one that now becomes excited, while the other two potentialm inim a are selected and shifted from their commensurate up-up-down positions. This phase is characterized by Z2 re ection sym m etry, spontaneously broken by each of the potentialm in im a. W hen J J^0 reaches some nite positive value these two m in in a collapse into a single one at =2, lifting the degeneracy completely. M oreover, the position of the minimum is shifted to a com m ensurate eld con guration which was a maxim um for the hom ogeneous ladder. In term sofspins, the system is pinned in a very di erent con guration, the so called \quantum plateau state"12. This con guration is characterized by spin singlets alternating with spin up sites (in our case, with spin up at sites numbered by 3i+ 2 on Fig. 1). G iven the sym m etries and degeneracy of the ground states on both sides of the critical point, one may con jecture that the transition belongs to the second order Ising universality class¹⁵.

The preceding discussion describes the competition between harm onics, depending on the signs and values of their bare coecients. The results are particularly sensitive to the relative coecients of rst and second harmonics. In order to describe the long distance elective theory, the RG ow of the coecients must be analyzed. To this aim, let us write the triple sine-Gordon Hamilto-

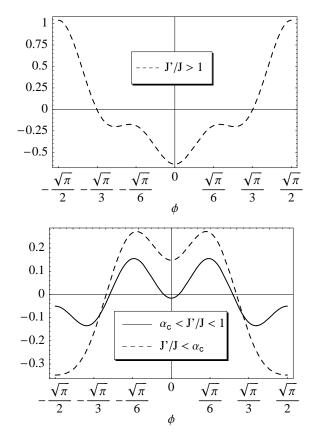


FIG. 4: M odi cation of the sem iclassical potential by relevant harm onics (in arbitrary units). For $J^0 > J$ (upper panel), the single centralm in im um pins the system in a particular up-up-down state. For $J^0 < J$ (lower panel), the m in im a structure takes the ground state rst to double degeneracy and then, at some nite critical value of $J^0 = J$, to a single m in im um shifted $J^0 = 0$ with respect to non-perturbed position. This shift selects a quantum plateau state out of the triple degenerate up-up-down states.

nian in a compact form

$$H = H_{LL} + g_1 \underset{p}{\text{cos}} \left[\begin{array}{c} p \\ 4 \end{array}\right] \quad g_1 \underset{p}{\text{cos}} \left[\begin{array}{c} p \\ 4 \end{array}\right]$$

$$g_1 \underset{p}{\text{cos}} \left[\begin{array}{c} q \\ 4 \end{array}\right]$$

$$(6)$$

where H $_{\rm LL}$ is the free boson H am iltonian (Luttinger liquid) with Luttinger parameter K . All the present cosine terms are relevant perturbations when K < $\frac{2}{9}$, and the signs have been chosen so as to represent the bare situation with positive coupling constants $g_1;g_2;g_3$. The region of parameters we are interested in corresponds to g_3 of order of unity, describing the hom ogeneous ladder Z_3 sym metric ground state, and small $g_1;g_2$ / describing the modulation elects. Up to second order in g_1,g_2

and g₃, the perturbative RG equations read

$$\frac{d}{dlK} = \frac{9}{2} g_3^2$$

$$\frac{dg_3}{dl} = \frac{9}{8} (2 \quad 9K)g_3$$

$$\frac{dg_1}{dl} = (2 \quad K)g_1 + \frac{13}{18} g_1 g_2 \quad \frac{5}{18} g_2 g_3$$
(7)
$$\frac{dg_2}{dl} = (2 \quad 4K)g_1 \quad \frac{4}{9} g_1 g_3;$$

where listhe length scale. The rst two equations are the well-known sine-G ordon RG equations 19 ; as expected, g_3 ows towards strong coupling and K decreases. The other two equations can then be solved using the solutions for K; g_3 . We performed a numerical analysis of Eqs. (7) in the region of interest. The typical form of the RG ow is shown in Fig.5. The salient features are that g_1 remains positive and grows faster than g_3 , allowing for the modication of the semiclassical potential, and that in the perturbative regime g_2 remains positive and smaller than g_1 . This analysis proves that the phase transitions depicted above are correct in the low energy (long distance) renormalized executive theory.

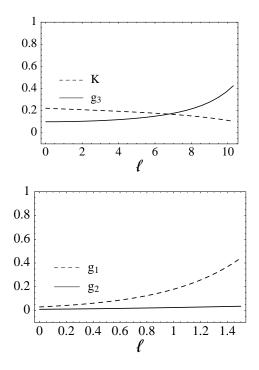


FIG. 5: Representative RG ow of triple sine-Gordon couplings in terms of the length scale. The region of interest is given by initial conditions K < $\frac{2}{9}$, g_3 g_2 ; g_1 and g_1 ' $3g_2$, corresponding to the bare H am iltonian in Eqs. (4,5). (a) C ouplings K and g_3 describing the hom ogeneous zig-zag ladder. (b) First and second harm onics couplings g_1 and g_2 associated to modulated perturbations.

We have then found that the bosonization analysis predicts a rst order phase transition at $J^0 = J$, as the

con gurations selected for ground states by the classical potential jump between dierent minima of the potential, and a second order phase transition of Ising class at some nite value of $_2 = J^0 = J$, where two degenerate minima merge continuously into a single one.

A natural question is now if the quantum plateau phase remains stable for $J^0=J<2$. It is easy to see that there should be a further phase transition, as for $J^0=J=1$ the system is described by almost decoupled triangular trimers. We investigate this phase in the following section.

III. STRONG FRUSTRATION

In order to analyze the ground state of the system beyond the weak modulation regime, we choose in this section a dierent starting point, namely the strong frustration regime. We consider the system as consisting of frustrated triangles of spin S = $\frac{1}{2}$ with antiferrom agnetic exchange coupling J, weakly coupled among them with exchange coupling J⁰ J. In this regime, the system

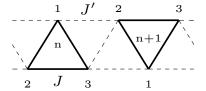


FIG.6: Schem atic description of the spin system in the strong frustration regime, with J^0 J as indicated by bold line trimers.

can be thought of as a quasione-dimensional weakly coupled chain of triangles. The topology of weak couplings has been chosen so as to recover the zig-zag chain in the lim it $J^0=J$! 1, but similar systems with more symmetric inter-triangle couplings have been considered in relation with spin tubes 20 . Notice that the M=1/3 plateau is very robust for $J^0=J$, as becomes apparent in the limit case $J^0=0$; we can then safely consider a plateau regime with M=1/3 even for small magnetic elds.

For convenience, in this section we enumerate the triangular trimers with an index n and rename spins as S_n^a (a = 1;2;3 inside each trimer, see Fig. 6) to write the Hamiltonian in Eq. (2) as

$$H = \begin{bmatrix} X \\ J & S_n^1 & S_n^2 + S_n^2 & S_n^3 + S_n^3 & S_n^1 \\ X^n \\ + & J^0 & S_n^1 & S_{n+1}^2 + S_n^3 & S_{n+1}^1 + S_n^3 & S_{n+1}^2 \end{bmatrix}$$
(8)

We perform a systematic block-spin perturbative analysis 21,22 around the highly degenerate exact ground state of the system of decoupled trimers ($J^0 = 0$) at zero magnetic eld. For low energy, the spin operators at each

vertex can be factorized in term softhe triangle total spin operator and a pseudo-spin chiral operator²³ as

$$S_n^a = \frac{2}{3} S_{n,T} (\frac{1}{2} T_n^a);$$
 (9)

where

$$S_{n:T} = S_n^1 + S_n^2 + S_n^3 \tag{10}$$

is the total spin operator of the n-th triangle projected onto the S = $\frac{1}{2}$ low energy sector. Operators $T_n^{\,a}$ act on a chiral sector as

$$T_n^1 = {}_n^+ + {}_n^-;$$
 $T_n^2 = {}_n^2 + {}_n^+ + {}_n^2;$
 $T_n^3 = {}_n^+ + {}_n^2;$
(11)

where \sim_n are generators of the $S=\frac{1}{2}$ pseudo-spin sector, with $_n^z=\frac{2^2}{3}S_n^1$ $S_n^2 \wedge S_n^3$, and $!=e^{i2}$ a primitive cubic root of unity.

In order to study the M = 1/3 plateau ground state, we consider the system under the action of an external magnetic eld h high enough so as to force totalmagnetization 1=3, but still low enough to discard excited spin states S = $\frac{3}{2}$ at any triangle. This regime is clearly available for small $J^0=J$. The trimer spin degree of freedom is then saturated to $S_{n,T}^{\,\,\rm z}=\frac{1}{2}$, leaving a pseudo-spin chain Ham iltonian describing non magnetic excitations. Notice that the magnetic eld couples only to the total spin and plays no role in the pseudo-spin sector.

At rst order in block-spin perturbations we get a sim - ple XY-like nearest trim ers H am iltonian,

$$H_{eff}^{(1)} = \frac{P_{\overline{3}}}{9} J^{0}^{X} \qquad e^{\frac{i}{6} \frac{+}{n}} + e^{\frac{i}{6} \frac{+}{n+1}} , \quad (12)$$

where we have dropped constant terms, including the magnetic eld. One can perform a gauge transformation

$$_{n}^{+}$$
 ! $e^{\frac{in}{6}}$ $_{n}^{+}$; $_{n}^{z}$! $_{n}^{z}$; (13)

that preserves SU(2) com m utation relations, to elim inate phases. Then the usual Jordan-W igner transform ation m aps non m agnetic chiral excitations onto a gapless theory of free spinless ferm ions. The ground state is thus described by a half-lled ferm ion band.

From this e ective model, one can also analyze the nonmagnetic excitations above the plateau ground state, which form a gapless continuum with non degenerate ground state. Using Eqs. (10,11,13) one can evaluate the ground state expectation value and correlations of spin operators. The spin density in the direction parallel to the applied eld is uniform and simply equals average magnetization,

$$hS_n^{za}i = 1=6;$$
 (14)

whereas in-plane averages vanish. Equal time spin-spin correlation function in the direction parallel to the applied eld behaves as:

$$hS_n^{za}S_m^{zb}i = \frac{1}{36} + \frac{const}{n m} cos((n m)_6 + \frac{2}{3} (a b));$$
(15)

with a; b = 1;2;3 and thus show long range order (each triangle being in a spin +1=2 state), plus algebraically decaying oscillations. The in-plane-X Y correlation functions decay exponentially. This picture is a consequence of the fact that non magnetic excitations are gapless, while magnetic excitations are gapped.

From the above discussion one can state that for J^0 J the spin system at M = 1=3 presents a gapless phase corresponding to non magnetic chiral degrees of freedom described by a Luttinger liquid with K = 1.

In order to look for a quantum phase transition towards the quantum plateau state, it is necessary to construct the block-spin elective H am iltonian at second order. This derivation requires a much longer calculation, and provides next nearest trimers interactions. Skipping details, once total spin is saturated to $\frac{1}{2}$ at each triangle we get for the second order correction

$$H_{eff}^{(2)} = J = \begin{pmatrix} 2 & X \\ \frac{2}{27} & \binom{n}{n} + \binom{n}{n} + \binom{n}{n} + \binom{n}{n} \end{pmatrix} + \begin{pmatrix} \frac{5}{162} & X \\ \frac{1}{162} & \binom{n}{n} & \binom{n}{n} & \binom{n}{n+1} + \binom{n}{2} & \binom{n}{n} & \binom{n}{n+1} + \binom{n}{2} & \binom{n}{n} & \binom{n}{n+1} + \binom{n}{n} & \binom{n}{n} & \binom{n}{n+1} & \binom{n}{n} & \binom{n$$

where again we have dropped constant contributions. Terms in the second line are similar to those appearing at $\ \,$ rst order in Eq. 12), so we propose a dierent gauge transform ation in order to eliminate the phase in XY terms

where () = $\arctan\left[\frac{p \over 3(5-18)}{5+54}\right]$, rendering the total ef-

fective H am iltonian written as

$$H_{eff}=J = X \left(\frac{1}{2} \left(\frac{1}{n} + \frac{1}{n+1} + \frac{1}{n+1} \right) + \frac{1}{2} \left(\frac{1}{n} + \frac{1}{n} + \frac{1}{n+1} + \frac{1}{n+1} \right) + \frac{1}{2} \left(\frac{1}{n} + \frac{1}{n} + \frac{1}{n+1} + \frac{1}{n$$

where
z
 () = $\frac{^{2}}{3}$ and () = $-81^{p} \frac{^{p}}{972 + 25^{-2}}$.

In Eq. (18) the second and third lines represent an extended Heisenberg X X Z modelwith NN and NNN interactions for pseudo-spin operators. NN interactions have acquired the anisotropy parameter z (), while NNN interactions are XY-like, with a shifted band (because of the phase in the couplings); inspection of the coe cients shows that 0 < z() < 1 and NNN couplings are small compared with NN ones. All the other terms include phases that depend on the position, and will generally cancelout in the continuum lim it, so that the continuous U (1) sym m etry broken by som e of them is recovered. The low energy behaviour of this pseudo-spin $\frac{1}{2}$ model is then appropriately described by bosonization, where it is most clearly seen that oscillatory terms are incomm ensurate and can be neglected. We are essentially left with a one-dimensional spin $S = \frac{1}{2}$ anisotropic Heisenberg m odel.

Applying the standard bosonization procedure we derive the low energy H am iltonian

$$H_{eff} = \frac{v}{2} \int_{Z}^{Z} dx \frac{1}{K} (\theta_{x}')^{2} + K (\theta_{x}')^{2}$$

$$dx \cos \left[\frac{p}{4}'\right]; \qquad (19)$$

where the Ferm i velocity, the Luttinger parameter and the coupling depend on $J^0=J$. For small $J^0=J$ the harmonic perturbation is strongly irrelevant, so that the effective theory still describes a gapless phase. As $J^0=J$ increases, the conformal dimension of the harmonic perturbation decreases and one expects from Eq. (19) a second order Brezinskii-Kosterlitz-Thouless (BKT) like phase transition to a massive phase. A detailed computation allows to estimate a critical value $J^0=J$ 0.5, a value that is possible beyond the validity of block-spin perturbation theory.

IV. NUMERICAL ANALYSIS

In order to support the analytical results in the preceding sections, and to explore the interm ediate regim e

of $J^0=J$ not covered by perturbations around $J^0=0$ and $J^0=J$, we perform ed exact diagonalization analysis on nite systems with 12, 18 and 24 spins using periodic boundary conditions. However, in attempting to avoid misleading results in the approximants and extrapolations referred to below, we discarded the 12 spin data.

We have set con smed the presence of the M = 1=3 m agnetization plateau, allover the range from $J^0=0$ to $J^0=2J$. The magnetic phase diagram showing the magnetic eld h necessary for level crossing between available magnetizations in several nite size systems is presented in Fig. 7. A noticeable nite increment in has parates magnetic excitations from the M = 1=3 ground state, indicating the magnetization plateau. This is interpreted to remain in the in nite size scaling limit.

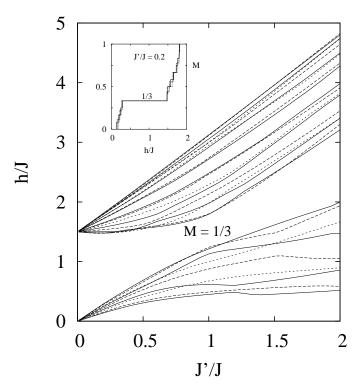


FIG. 7: M agnetic phase diagram obtained by exact diagonalization of nite system with 12 (doted line), 18 (dashed line) and 24 spins (solid line). Inset: a typicalm agnetization curve.

We have then computed the ground state and rst three excitation energies in the subspace ofm agnetization M=1=3 in a wide range of couplings $0<J^0=J<1.5$. In Fig. 8 we plot the gaps to excited energies in terms of $J^0=J$. The triple degeneracy of the zig-zag ladder ground state is, within nite size e ects, qualitatively observed at point $J^0=J=1$ in agreement with Ref. [9]. Moreover, assuming that the ground state will become degenerate in the them odynamic limit, our numerical data are compatible with the picture that the triple degeneracy is lifted to a unique ground state for $J^0=J>1$. It also seems to be partially lifted to double degeneracy for $J^0=J$. 1 where one level rapidly separates but another gets closer

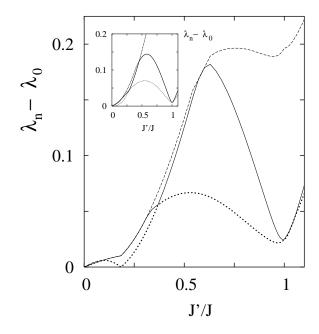


FIG. 8: Non magnetic excitations $_{\rm n}$ for 24 spins with periodic boundary conditions above the M = 1=3 ground state energy $_{\rm 0}$, for n = 1 (dotted line), 2 (solid line), and 3 (dashed line). The inset shows the corresponding results for 18 spins. Numerical data in all subsequent gures were also obtained xing M = 1=3.

to the ground state, and only then raises lifting the remaining degeneracy.

One can estimate the locations of the Ising and BKT transition critical points mentioned in sections II and III by considering the Callan-Symanzik—function developed in the context of phenomenological renormalization group by Roomany and Wyld [24]. This technique can handle situations in which the phase transition is not necessarily characterized by a power law decay of the spectrum gap, i.e. an ordinary second order transition, but also by a singular BKT form. In the former case the—function exhibits a simple zero whereas in the latter situation it vanishes with an algebraic singularity. This function can be estimated from—nite lattice data by the Roomany-Wyld (RW) approximant, which in our notation reads

$$\ln \frac{N+6}{N} = \ln \frac{N+6}{N} = \frac{N+6()}{N()} = (20)$$

$$\ln \frac{N+6}{N} = 1 + \frac{1}{2} = \ln [(N+6)]_{N+6()} = (30)$$

where $_{\rm N}$ is the spectrum gap per spin. Notice that whenever the phenom enological renormalization condition (N + 6) $_{\rm N+6}$ () = N $_{\rm N}$ () is satisfied, the function shows a zero. Furthermore, it behaves as () ($_{\rm c}$)= , from where the slope at $_{\rm c}$ is related to the exponent of the second order transition. Instead, in the vicinity of a singular transition of the form / exp ($_{\rm c}$) , one has ($_{\rm c}$) $_{\rm l}^{1+}$ which

ultim ately determines both $\,_{c}$ and $\,_{c}$ In Fig. 9 we plot

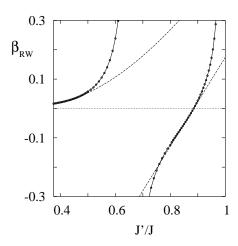


FIG. 9: The Room any -W yld approximant (N = 24;18) of the Callan-Symanzik -function (circles). The left and right curves are respectively consistent with a BKT phase transition at $_1$ 0:35 and with an Ising transition at $_2$ 0:88. Dashed curves the numerical data with the parameters referred to in the text.

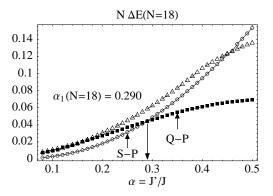
the RW approximant computed from 18 and 24 spins data. The leftmost curve characterizes a singular transition with $_1$ 0:35 and 0:7 (though not exhibiting a strict zero, possibly an artifact of our small lattice sizes) compatible with the BKT type, while the rightmost one typices a conventional transition at $_2$ 0:88 with 0:67 consistent with the Ising class.

The BKT transition can also be estimated from level crossing spectroscopy 25,26,27 of the low-lying states with dierent symmetries. In Fig.10, we show the size-scaled excitation energies N $\,$ E (N) as functions of J $^0\!=\!$ J for nite-size clusters with N = 18 and N = 24 spins. The intersection between the $\,$ rst and second excitations is interpreted 26 as the chiral $\,$ uid-quantum plateau transition critical point $\,_1$ (N) and occurs at $\,=$ 0.29 and $\,=$ 0.36 respectively. The $\,$ nite size scaling of $\,_1$ (N) is expected to follow 25

$$_{1}(N) = _{1}(1) + const N^{2};$$
 (21)

suggesting a crude extrapolation to $_1$ (1) 0:47.

These numerical estimates are thus consistent with the existence of a BKT transition at $_1$ in the range 0:3 0:5 and an Ising transition at $_2$ around 0:9. However, a level crossing, not predicted by the analytical treatment, is seen in Fig. 8 at $_2^0$ =J 0:18 in the 24 spins system but not in the 18 spins one. Its presence should be checked in larger systems, not currently available to us, as it may well be the consequence of highly oscillating terms in Eq. (18) which become particularly dominant for small lattice sizes. If con imed, it would indicate that the BKT transition separating the gapless phase described in the strong frustration regime from the quantum plateau described in the weak modulation regime could be replaced



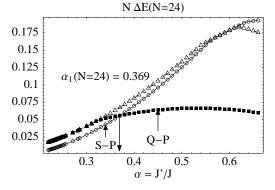


FIG. 10: Detail of scaled excited levels crossing used in the level spectroscopy analysis.

by a rst order one in the therm odynam ic lim it. We can not make a de nite distinction from our current num erical data.

In order to characterize the phases separated by the mentioned transition points, we also computed the localm agnetization prole for the ground state. We found three dierent periodic phases according to the generic $J^0=J$ values explored. As the prole is periodic, we report the conguration of a generic trimer, labelling sites a=1;2;3 in accordance with Fig. 6. A plot with local magnetization of the ground state for $J^0=J$ up to 1.4 is shown in Fig. 11 (upper panel). Notice that a=2;3 sites show the same magnetization.

In the strong frustration limit we observe for the 24 spins system an almost uniform magnetized ground state for $0 < J^0=J$. 0:18 (for instance $S^{z_1;2;3} =$ 0.018; 0.016; 0.016 at $J^0=J=0.1$). In contrast, at intermediate regimes we nd a quantum plateau like magnetization for 0:18 < J⁰=J . 1 (c.f. S^{z1;2;3} = 0:470; 0:015; 0:015 at $J^0=J=0:5$), as well as an upup-down magnetization for modulated regions J⁰=J & 1 (c.f. $S^{z_1;2;3} =$ 0.075; 0.288; 0.288 at $J^0=J=12$). We not clear signals of a level crossing at J=J=1: the ground state magnetization pro les correspond to a quantum plateau (S^z 0;1=2;0 at each trimer) for $0.18 < J^0 = J$. 1, and up-up-down states (sign (S^z) = -,+, at each trim er) for $J^0=J \& 1.0$ ne can also appreci-

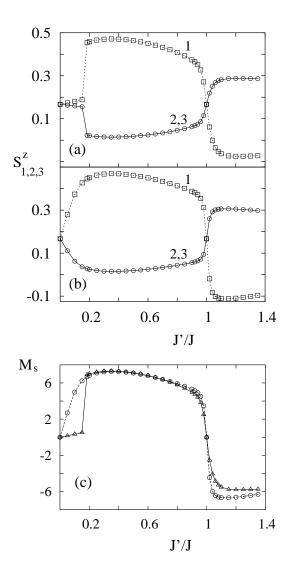


FIG. 11: Upper panel (a): local magnetization of the ground state of 24 spins as a function of the coupling parameter. Squares (circles) correspond to middle 1 (ending 2, 3) sites in trimers. Panel (b) displays respectively these results for 18 spins (here, the uniform phase is absent). Lower panel (c): order parameter in Eq. (22) describing modulated magnetizations for 18 (circles) and 24 (triangles) spins. From left to right it exhibits uniform magnetization, quantum plateau and up-up-down ground states.

ate a sudden m agnetization change at the level crossing point $J^0=J=0:18$; the ground state m agnetization pro-

le corresponds to uniform magnetization (S^z 0:166 at each site) for $0 < J^0 = J < 0:18$ and to the quantum plateau for 0:18 $< J^0 = J$. For the 18 spins system the magnetization pattern is similar, except for the smooth behavior between the uniform magnetization and quantum plateau phases; this corresponds to the above mentioned possibility of the transition being BKT-like instead of rst order.

The num erical results can be sum marized by an order

param eter

$$M_s = {X \atop i} cos({2 \over 3} (i - 2)) < S_i^z >$$
 (22)

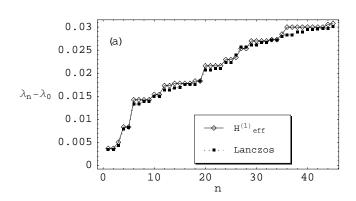
describing a modulated local magnetization with period three. As shown in Fig. 11 (lower panel), this parameter allows the identication of three dierent phases. Notice that the second order transitions, characterized by long range uctuations, are not expected to show up clearly in nite size systems. Thus the results around J=J. 1 are compatible with our previous semiclassical analysis.

As a separate issue, we have also tested the condence of the rst order block-spin perturbation results. To this end, we computed the spectrum of the Hamiltonian obtained in Eq. (12), adapted to a nite size system of 24 spins with periodic boundary conditions, through the Jordan-Wigner mapping to spinless fermions (care has to be taken in imposing periodic (antiperiodic) boundary conditions for odd (even) ferm ion lling to the resulting tight-binding Hamiltonian). The spectrum thus obtained can be compared with exact Lanczos diagonalization of the full spin system at dierent values $J^2=J$. As it is known, the convergence of this method to highly excited states becomes progressively slow. To avoid this problem we restarted the Lanczos procedure with an initial random state chosen orthogonal to each of the eigenlevels previously found. In Fig. 12 we plot in the upper panel the rst excitations for $J^0=J=0.05$, showing very good agreem ent both in values and degeneracy of the energy levels. In the lower panel the same is plotted for $J^0=J=0.2$, showing important deviations of the X Y picture from the exact results. This deviation is expected because of the level crossing found num erically at $J^{0}=J=0:18$ in the 24 spins system.

V. SUMMARY AND CONCLUSIONS

In the present note we have analyzed quantum phase transitions in zig-zag antiferrom agnetic spin $S=\frac{1}{2}$ ladders at M=1=3 driven by a trim erized modulation, as could be produced by adiabatic lattice deform ations in a spin-P eierls like transition.

Far from being stable, the triple degeneracy of the 1=3 m agnetization plateau in hom ogeneous ladders is lifted according to a triple sine-G ordon m echanism, giving place to several magnetic phases separated by rst and second order transitions. Numerical diagonalization results in nite systems support our conclusions. A further transition separates the weak modulation regime from the strong frustration regime. From weak trimer coupling to beyond the hom ogeneous zig-zag point, the phase diagram is schematically shown in Fig. 2: a phase with uniform magnetization described by non magnetic gapless chiral degrees of freedom, then a transition to a non degenerate quantum plateau state, then a second order transition, in the Ising universality class, to a two-fold degenerate state and nally a rst order transition at



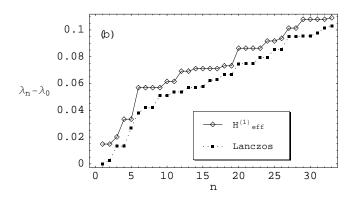


FIG. 12: Com parison of non magnetic excitations $_{\rm n}$ above the M = 1=3 plateau, obtained on a nite system from the rst order block-spin perturbation and from exact diagonalization: (a) ${\rm J^0}{=}{\rm J}=0.05$, (b) ${\rm J^0}{=}{\rm J}=0.2$. The horizontal and vertical axes are the excitation level (counting degeneracy) and $_{\rm n}$ 0 respectively.

the hom ogeneous point to a non degenerate up-up-down ground state. The nature of the transition between the chiral gapless phase and the quantum plateau is not resolved by our numerical data; we leave a blank in the phase diagram as an open question on this issue.

M otivated by the spin-Peierls transition usually studied at zero magnetization, it is interesting to investigate whether a lattice deformation like the one analyzed in this work could take place at low temperatures in magnetized systems because of the competition between magnetic energy gain and elastic energy loss. We hope that the knowledge of the ground state structure and non magnetic excitations presented here will be useful in such investigation. Related results will be published elsewhere.

A cknow ledgm ents: This work was partially supported by CONICET (A rgentina), ECOS-SudA rgentina-France collaboration (G rant A 04E 03), PICS CNRS-CONICET (G rant 18294), PICT ANCYPT (G rant 20350), and PIP CONICET (G rant 5037). T.V. also acknow ledges GNSF grant N 06-81-4-100.

See for instance table 1 in: M. Hase, H. Kuroe, K. Ozawa, O. Suzuki, H. Kitazawa, G. Kido, and T. Sekine, Phys. Rev. B 70, 104426 (2004).

M. Hase, I. Terasaki, and K. Uchinokura, Phys. Rev. Lett. 70, 3651 (1993).

³ I. A eck, Soliton Con nement and the Excitation Spectrum of Spin-Peierls Antiferrom agnets, in Dynamical Properties of Unconventional Magnetic Systems, NATO ASI Series E, Vol. 349 (Kluwer Academic Publishers, 1998).

⁴ E.Sorensen, I.A eck, D.Augier, and D.Poillolanc, Phys. Rev.B 58, R14701 (1998).

⁵ G.Bouzerar, A.P.Kampf, and G.J.Japaridze, Phys.Rev. B 58, 3117 (1998).

⁶ A.Dobry and D. Ibaceta, Phys. Rev. B 59, 8660 (1999).

 $^{^{7}}$ C.K netter and G.S.U hrig, Eur.Phys.J.B 13, 209 (1999).

⁸ T. Vekua, D.C. Cabra, A. Dobry, C. Gazza, and D. Poilblanc, Phys. Rev. Lett. 96, 117205 (2006).

⁹ K.O kunishi and T. Tonegawa, J. Phys. Soc. Jpn. 72, 479 (2003).

P. Lechem inant and E.O rignac, Phys. Rev. B 69, 174409 (2004).

¹¹ T. Tonegawa, K. O kam oto, K. O kunishi, K. Nomura, and M. Kaburaqi, Physica B 346-347, 50 (2004).

¹² K . H ida and I. A eck, J. Phys. Soc. Jpn. 74, 1849 (2005).

¹³ See for instance D.C. Cabra and P. Pujol, in Quantum Magnetism, Lect. Notes Phys. 645 (2004).

¹⁴ M .H ogh Jensen and P.S.Lom dahl, Phys. Rev. B 26, 1086 (1982).

¹⁵ G. Del no and G. Mussardo, Nucl. Phys. B 516, 675 (1998).

M. Fabrizio, A.O. Gogolin, and A.A. Nersesyan, Nucl. Phys. B 580, 647 (2000).

¹⁷ Z.Bajnok, L.Palla, G.Takacs, and F.Wagner, Nucl. Phys. B 601, 503 (2001).

¹⁸ G Z.Toth, J.Phys.A 37, 9631 (2004).

¹⁹ See for instance T. G iam archi, Quantum physics in one dim ension (C larendon P ress, O x ford, 2004).

J.B. Fouet, A. Lauchli, S. Pilgram, R. M. Noack, and F. Mila, Phys. Rev. B 73, 014409 (2006).

²¹ V.Subrahm anyam, Phys. Rev. B 52, 1133 (1995).

²² F.M ila, Phys.Rev.Lett.81, 2356 (1998).

²³ C.Raghu, I.Rudra, S.Ram asesha, and D.Sen, Phys.Rev. B 62, 9484 (2000).

- $^{24}~\mathrm{H.H.R\,oom}$ any and $\mathrm{H.W}$.W yld, Phys.Rev.D 21, 3341 (1980).
- K. O kam oto and K. Nom ura, Phys. Lett. A 169, 433 (1992).
- ²⁶ K.Okam oto and K.Nom ura, J.Phys.A 27, 5773 (1994).
- 27 K .N om ura, J.Phys.A 28,5451(1995).
- In our conventions, this ensures that the bosonized spin operators are single-valued, as the compactication radius sets + 2 R. See for instance [3].