## Spin W aves in U ltrathin Ferrom agnets: Interm ediate W ave

Vectors

A.T.Costa

Depto. de Ciências Exatas, Universidade Federal de Lavras, 37200-000 Lavras, Minas Gerais, Brazil

R.B.Muniz

Instituto de Fisica, Universidade Federal Flum inense, 24210-340 Niteroi, Rio de Janeiro, Brazil

D.L.Mills

Department of Physics and Astronomy, University of California, Irvine, California 92697 U.S.A.

#### Abstract

O ur earlier papers explore the nature of large wave vector spin waves in ultrathin ferrom agnets, and also the properties and dam ping of spin waves of zero wave vector, at the center of the two dimensional Brillouin zone, with application to FMR studies. The present paper explores the behavior of spin waves in such in s at interm ediate wave vectors, which connect the two regimes. For the case of Fe in s on Au (100), we study the wave vector dependence of the linewidth of the lowest frequency mode, to nd that it contains a term which varies as the fourth power of the wave vector. It is argued that this behavior is expected quite generally. We also explore the nature of the eigenvectors of the two lowest lying modes of the in , as a function of wave vector. Interestingly, as wave vector increases, the lowest mode localizes onto the interface between the in and the substrate, while the second mode evolves into a surface spin wave, localized on the outer layer. We infer sim ilar behavior for a Co in on Cu (100), though this evolution occurs at rather larger wave vectors where, as we have shown previously, the modes are heavily damped with the consequence that identi cation of distinct eigenmodes is problem atical.

#### I. IN TRODUCTION

The nature of spin m otions in ultrathin ferrom agnetic Im s and m ore generally in m agnetic nanostructures is a fundam ental topic, in portant also from the point of view of applications. It is the m otion of m agnetic m om ents within ultrathin Im s that allow giant m agnetoresistive read heads respond to the bits on hard discs, and m ore recently in the elements incorporated into prototype m agnetic random access m em ory (M RAM). Thus, issues such as the frequency of precession of m agnetic m om ents and the dam ping m echanism s operative in m agnetic nanostructures is a topic of interest from the perspective not only of fundam ental physics, but from the point of view of contem porary device technology as well. A s entities incorporated into devices become e m aller and sm aller, the physics of spin m otions with spatial gradients em erges as a central issue. W e see this from the discussions of the injection of spin polarized currents into ultrathin ferrom agnets through use of both point contact devices and spatially resolved optical excitation<sup>1</sup>. U seful insight into the inuence of nite wave vector e ects on the frequencies, character of spin wave eigenvectors, and dam ping m ay be obtained through the study of nite wave vector spin excitations in ultrathin ferrom agnetic Im s of in nite extent.

We have been engaged in theoretical studies of the nature of spin waves in ultrathin ferrom agnets, both free standing and adsorbed on m etal substrates, along with their dam ping. These calculations are based on use of an itinerant electron description of the ferrom agnetism in the lm, and a realistic electronic structure of the the lm/substrate combination. D etails of our approach m ay be found in our study of the Fe[110]m onolayer on W [110]<sup>2</sup>. We initially concentrated our e orts on the system atic features of these m odes, throughout the appropriate two dimensional B rillouin  $\text{zone}^{2,3,4,5}$ . A focus was placed on the strong intrinsic damping of these m odes, which increases dram atically as one moves from the center of the B rillouin zone out to large wave vectors. A striking prediction emerged from these studies. Very near the zone center, the lowest lying acoustical spin wave m ode has a very long lifetim e, whereas even the rst standing spin wave m ode su ers substantial damping. For an N layer lm, with N in the vicinity of six or eight, the higher frequency standing waves are so heavily damped they are barely perceptible, if at all, in our calculated spectral functions. A s one m oves out into the B rillouin zone, the damping become es so severe that one is left only with a single broad feature in the spin uctuation spectrum, whose peak displays dispersion

expected of a spin wave mode. This picture contrasts dram atically with that provided by a H eisenberg model of a lm with localized magnetic moments coupled together by exchange interactions. In such a picture, for each wave vector in the two dimensional B rillouin zone, one has N spin wave modes, and each mode has in nite lifetime. A discussion of the nature of the modes of such a H eisenberg lm has been given by one of the authors some decades  $ago^{6}$  and we refer the reader to a review article which covers early theoretical studies of spin waves at the surface of H eisenberg magnets, and in  $lm s^{7}$ . In regard to ultrathin m etallic ferrom agnets on m etallic substrates, we now have in hand beautiful spin polarized electron loss data which con rm our predictions regarding the nature of the dispersion with wave vector of the single, heavily dam ped feature found in the experiments, as well as its width and asymmetric lineshape<sup>5</sup>.

The damping mechanism operative in these analyses is, from the point of view of many body physics, a magnetic analogue to the well known Landau dam ping process responsible for the heavy damping experienced by plasm ons in simple metals. One sets up a coherent collective mode of the plasm a at time t = 0 (the plasm on of metal physics), and the am plitude of the collective mode decays with time as its energy is transferred to incoherent particle hole pairs. Interestingly, for the ideal, collisionless plasma, this transfer does not involve energy dissipation, and is reversible. Thus, one may observe plasm a echos in the presence of Landau dam ping<sup>9</sup>. In the case of  $\pm$  interant ferror agnets, the spin wave is a  $\infty$ lective oscillation whose nature is very similar to the plasm on in a metal, when viewed in the fram ework of m any body physics<sup>10</sup>. This m ode m ay also decay to particle hole pairs, very much as in the plasm on case. In the ferror agnet, conservation of spin angular m om entum in the decay process requires the particle hole pairs to be spin triplet excitations. These are commonly referred to as Stoner excitations in the literature on itinerant ferrom agnetism<sup>9</sup>. We pause to remark that an intriguing possibility which emerges from this analogy is that of observing FMR echoes which would be the FMR analogue of the plasm a echos just discussed. An ideal sample would be an ultrathin ferrom agnet deposited on a non magnetic substrate of nite thickness, with thickness small compared to the spin di usion length. An example of such a system would be a Ag Im grown on G a As (100), followed by an ultrathin Fe Im which is possibly capped with Aq.

W hen an ultrathin ferrom agnet is adsorbed on a metallic substrate, in our studies we

nd that the decay process is farm ore e cient than in a bulk ferrom agnet with the same atom ic constituents. Hence one nds very short lifetim es for the large wave vector modes. The decay of the collective spin wave to the Stoner excitation spectrum of the lm /substrate combination leads to a spin current which transports angular momentum from the ferrom agnetic lm into the substrate, hence leading to a decrease in the transverse m agnetization associated with the spin motion in the ferrom agnet. This same mechanism has been discussed and analyzed in the literature on the ferrom agnetic resonance linew idths; in essence one is discussing the lifetim e of the acoustic spin wave mode of zero wave vector. In the FMR literature, this is referred to as the spin pum ping contribution to the linew idth. Spin pum ping was proposed as an important source of FMR linewidths in ultrathin lms by Berger and Slonczewski, in sem in al papers<sup>11</sup>. These authors employed a simple model description of a Im of localized, Heisenberg like moments coupled to a bath of conduction electrons. Spin pumping was observed experim entally by W oltersdorf and his colleagues<sup>12</sup> and many others since that time. Subsequent theoretical studies provided a very good account of the data<sup>13</sup>. In a recent paper, we have explored the predictions which follow from our approach to spin wave damping. For Fe lm s grown on a Au (100) substrate, we obtain an excellent quantitative account of the data in ref. 14. We also obtain a very ne theoretical description of system atics of the linew idth found in trilayers grown on the Cu (100) surface<sup>15</sup>. Thus, our m ethod appears to provide a very satisfactory description of intrinsic linew idths observed in SPEELS studies of large wave vector spin waves in the Co/Cu (100) system, and also the linewidth found for the zero wave vector spin wave in FMR studies of Fe on Au (100).

The present paper presents studies which address the connection between the very small (zero, essentially) wave vector modes studied in FMR and the large wave vector regime addressed in the SPEELS study of the Co/Cu(100) system. Two issues are addressed here. First, in regard to the spin pum ping contribution to the linewidth, we explore its wave vector dependence. We also exam ine the nature of the eigenvectors of the low lying spin waves in the ln as one moves away from the zone center into the Brillouin zone. Here we nd behavior for the Fe/Au(100) system that is very striking. The two lowest lying spin wave modes evolve into waves in which one (the lowest) localizes on the interface between the substrate and the lm as wave vector increases, whereas the second mode localizes on the outer surface of the lm. We argue that a very sim ilar picture applies to the very di erent Co/Cu(100) system as well, though the physics is obscured by the heavier dam ping found in

the latter system, in the relevant regime of wave vector. If, then, one wishes to interpret the SPEELS data in terms of a simple picture of spin wave modes in the lm, the SPEELS loss spectrum would receive its dom inant contribution not from the lowest lying mode in the lm, as proposed by the authors of ref. 8, but rather the second mode in the hierarchy of spin wave modes of the lm. We note that we set forth this proposal in our earlier publication<sup>5</sup>, and the results presented in this paper reinforce this interpretation. The comparison we make between these two ultrathin lms of di erent crystal structure suggests in our mind that the behavior we nd may be expected rather generally in the ultrathin ferrom agnets.

The outline of this paper is as follows. In section II we provide the reader with a brief sum m ary of the early theoretical analyses of the nature of low lying spin wave m odes in Heisenberg lm s. These studies, very relevant to our present discussion, are not so well known in the present era so a rem inder of the concepts which follow from these papers will provide a setting for what emerges from the work reported here. We then present our results in section III, and concluding remarks are found in section IV.

### II. SURFACE SPIN WAVES ON HEISENBERG FERROMAGNETS

We begin by considering an ideal semiin nite Heisenberg ferrom agnet. The term ideal here describes a model system in which the strength of the underlying exchange interactions in and near the surface assume the same values as they do in the bulk material. In such a case, one may envision forming two semiin nite crystals by beginning with an in nitely extended crystal, and then cutting all exchange bonds which cross a mathematical plane between two atom ic planes.

Through study of one particular model surface, W allis and co workers<sup>16</sup> pointed out that such an ideal surface can support surface spin waves, with amplitude that decays exponentially as one moves into the crystal from the surface. The properties of the surface wave found by these authors di er strikingly from those of the more familiar Rayleigh surface phonons which propagate on crystal surfaces. In the bulk of the material, and in the long wavelength limit we know well that the frequency of spin waves varies quadratically with wave vector. We have h! (Q) = DQ<sup>2</sup> in cubic crystals. The surface spin wave studied in ref. 16 exists for all wave vectors in the surface B rillouin zone. If one considers the surface spin wave with two dimensional wave vector  $Q_{=}$ , its frequency lies below that of the manifold

of bulk spin waves whose wave vector projection onto the plane of the surface assumes the value  $Q_{=}$ . However, in the long wavelength lim it the frequency of the surface spin wave is  $h!_{s}(Q_{=}) = DQ_{=}^{2}$ , with D the bulk exchange sti ness. The binding energy of the surface spin wave in the long wavelength lim it arises from the term s quartic in the wave vector. In contrast, in the long wavelength lim it, the Rayleigh surface phonon propagates with velocity less that of any bulk phonon with the sam e wave vector parallel to the surface, so the surface wave and bulk wave dispersion curves di er to leading order in  $\mathcal{Q}_{=}$ . As noted earlier, the amplitude of the surface spin wave discussed in ref. 16 decays to zero exponentially as one penetrates into the bulk m aterial. If one describes this by the expression exp [  $(\mathcal{Q}_{\pm})]_{z}$ ] where  $l_z$  labels an atom ic plane, one nds ( $Q_{=}$ ) is proportional to  $Q_{=}^2$  in the long wavelength lim it, whereas for the Rayleigh surface phonon, the decay constant is linear in  $Q_{=}$ . W hile the authors of ref. 16 studied one speci c m odel of an ideal H eisenberg ferrom agnet surface, subsequent discussions showed that the features just discussed are robust and follow for a very wide range of models of the surface, including those in which exchange interactions near the surface di er substantially from those in the bulk  $^{6,7}$ . For the ideal surface, the criterion for the existence of surface spin waves is as follow  $s^6$ . When the surface is form ed by the bond cutting procedure described earlier, one must cut exchange bonds which are non-norm alto the surface.

W hile we are not concerned in the present paper with the nature of them also in uctuations at nite temperature in our model lm, interesting issues arise when one discusses the near surface behavior of therm also in uctuations. The surface spin waves are eigenmodes of the H eisenberg H am iltonian and thus are present as therm ally excited spin waves. However, if one calculates the amplitude of therm al uctuations in the magnetization near the surface, in the low temperature lim it the contribution from the surface spin waves is exactly and precisely cancelled by a decit in the density of bulk spin waves which results from the form ation of the surface wave; there is a hole in the density of bulk spin wave modes that leads to this cancellation. This was demonstrated rst for the model studied in ref. 16, and later shown to be robust<sup>6,17</sup> and insensitive to the microscopic details of the surface to be twice that deep in the bulk of the material, and one may derive an analytic expression for the dependence of the mean spin deviation as a function of distance into the material from the surface<sup>6,17</sup>, in the lim it of low temperatures.

We now turn our attention to  $\ln s$ . If we have an isolated  $\ln w$  ith two identical surfaces, then of course all the spin wave eigenvectors must have well de ned parity under rejection through the midpoint of the  $\ln s$ . Suppose we consider a wave vector  $Q_{\pm}$  in the surface B rillouin zone su ciently large that the quantity  $(Q_{\pm})$  introduced above satisfies  $(Q_{\pm})N > 1$ , with N the number of atom is layers within the  $\ln s$ . Then the two lowest lying modes of the  $\ln w$  with wave vector  $Q_{\pm}$  will have the character of surface spin waves. One mode (that with the highest frequency, for reasons to be given below) will be odd under rejection through the  $\ln w$  with a displacement pattern that decays exponentially as one moves into the interior of the  $\ln m$  from either surface, and the other will be even parity also with displacements localized near the surfaces. The frequency splitting between the two modes will be proportional to exp[2 ( $Q_{\pm}$ )].

Now suppose, for the lm just discussed, we let Q = ! 0. As we proceed with this limit, we enter the regime where (Q =)N < 1, and the two surface mode eigenvectors must continuously and smoothly evolve into the two lowest lying Q = 0 modes of the nite lm. The lowest of these has zero frequency (in the absence of an applied Zeem an eld), and is the uniform mode of the lm, wherein all spins precess rigidly and in phase. This is an even parity mode. The next highest mode is an odd parity standing wave mode whose eigenvector vanishes at the midpoint of the lm. The perpendicular wave vector assumes the value =N as Q = ! 0, so this mode has nite, non zero frequency. The odd parity mode thus has higher frequency throughout the surface B rillouin zone, though of course in principle one may have lm parameters in which a crossing of the dispersion curves occurs.

These comments provide us with a setting for the results we shall present below which, of course, are based on a fully itinerant electron description of the spin waves in our Im. One important di erence between the Im we consider here, and the Heisenberg Im with two identical surfaces is that in our case the two surfaces are inequivalent. One is the interface between the Im and the substrate upon which it is absorbed, and the second is the outer surface, with vacuum above. We shall see that at the center of the Brillouin zone, we nd the lowest mode to be the uniform mode, whose eigenvector is modiled how ever, by the enhanced moment at the Im vacuum interface. The next highest mode looks very much like the rst odd parity standing wave. As the wave vector increases, rather than

realize the even and odd parity surface waves, we shall see that the lower mode localizes near the  $\ln/substrate$  interface, whereas the second mode (not strictly odd parity for our  $\ln$ ), localizes on the outer surface. In our earlier study<sup>5</sup> of the Co  $\ln$  on Cu (100), we used adiabatic theory to calculate e ective Heisenberg exchange interactions between various nearest and next nearest neighbor m on ents. As one sees from Table II, at the outer surface, and in the layer against the substrate the nearest neighbor exchange interactions are enhanced substantially over the values deep in the  $\ln$ , with the elective exchange on the outer surface larger than that at the interface between the substrate. Such enhanced elective exchange plays an important role in binding the spin waves to the surface, and to the  $\ln/substrate$  interface.

# III. PROPERTIES OF INTERMEDIATE WAVE VECTOR SPIN WAVES FOR FE/AU (100) and for co/cu (100)

As remarked above, we have used the programs developed for our analysis of the spin pumping linewidth for the Fe lm on Au (100) to explore the nature of the spin waves in the Fe lm and their damping near the center of the Brillouin zone. We begin by presenting these results, and then we turn to our considerations for the Co lm on Cu (100). The rst mentioned system was used in the experimental studies of the spin pumping contribution to the FMR linewidth by Urban and collaborators<sup>12</sup>, and large wave vector spin waves in the second system were explored in the SPEELS experiments reported by Vollmer and co workers<sup>8</sup>.

The results below were extracted from studies of the wave vector and frequency dependent susceptibility  $+; (Q_{=}; ;l;1^{0})$  of four and eight layer Fe(100) In s adsorbed on the Au(100) surface. From this response function, we form the spectral density function A  $(Q_{=}; ;l_{?}) = \frac{1}{2} +; (Q_{=}; ;l_{?};l_{?})$ . From the spectral density function we may extract the dispersion relation of the spin wave modes by following the trajectory with wave vector of the resonant peaks in this response function, and the linewidth is obtained from the width of these structures. Information on the nature of the eigenvectors may be obtained from the transverse susceptibility itself through a procedure described below. We refer the reader to section II of ref. 14 for a discussion of the physical signi cance of these two quantities.

When we plot the dispersion curves of the two lowest lying spin wave modes for the Fe lm

near the center of the Brillouin zone, we nd a most interesting level crossing, as illustrated in Fig. 1. In Fig. 1(a), we show the dispersion relation of these two modes for the four layer Fe(100) Im on Au(100), for wave vectors along the [11] direction. W ith increasing wave vector, the lowest lying mode shows positive curvature, while the rst standing wave mode shows negative curvature. The two dispersion curves start to cross, and we see a hybridization gap. We note that the hybridization gap is a feature present by virtue of the fact that the two surfaces of the lm are distinctly di erent; at the outer surface of the lm, we have an interface with the vacuum, and the inner surface is the interface with the substrate. In a fire standing Im, the low frequency mode would have even parity, the rst standing wave would have odd parity, and symmetry would then prohibit the mixing that leads to the hybrization gap. We remark that, as in our earlier studies of the spin pumping contribution to the linewidth, we have added a Zeem an eld to our Hamiltonian which renders the frequency of the lowest frequency mode nite in the limit of zero wave vector. The eld we use is unphysically large, but as discussed earlier<sup>14</sup> so long as the spin wave frequencies are sm all compared to the energy scale of the one electron band structure, all the eld does is to shift all modes upward in frequency by the Zeem an energy. There are com putational advantages to introducing this shift. Linew idths are linear in frequency at zero wave vector, as we have shown earlier<sup>14</sup> so when we plot the ratio of the linew idth to the frequency of the mode, we have a ratio independent of applied eld so long as the spin wave frequencies are low. In Fig. 1 (b) we show dispersion curves for the eight layer lm. W e see, as expected, the exchange contribution to the frequency of the standing wave m ode is quite accurately four times less than that found for the four layer  $\,$  lm .

In Fig. 2, for the eight layer in we plot the spectral density function A ( $Q_{=}$ ; ;1<sub>?</sub>) as a function of frequency, for various layers in the lm. The layer labeled I at the top of each plot is the interface between the lm and the substrate, while the lowest layer labeled S is the outer surface layer. The leftm ost panel shows the spectral densities for zero wave vector, whereas the right m ost panel gives these for a reduced wave vector of 0.25. As explained earlier,<sup>14</sup> the integrated intensity of each peak can be interpreted as the square of the eigenvector of the m ode associated with the peak. In the leftm ost panel, we see that the low frequency m ode is indeed the uniform m ode of the lm. It is the case that the am plitude in the surface is som ewhat larger than in the inner layers. This is an e ect with origin in the enhanced surface m om ent at the surface/vacuum interface. The higher frequency m ode

is clearly a classical standing wave, with an eigenvector when squared has a cosine squared variation layer number, and a node in the center of the lm. The wavelength perpendicular to the lm is twice the lm thickness.

As wave vector increases, we we see from the rightmost panel in Fig. 2, the lower mode becomes a localized spin wave mode, with eigenvector localized at the lm/substrate interface. The high frequency mode evolves into a surface spin wave, localized on the outer surface. Interestingly, the higher frequency mode is narrower than the low frequency mode. Our previous studies suggest that the broadening at xed wave vector parallel to the surface increases with the gradient in the eigenvector in the direction norm al to the surface. The low frequency mode is considerably more localized than its higher frequency partner, which suggests it should indeed be broader.

In Fig. 3, we in (a) we show the wave vector dependence of the linewidth divided by the mode frequency for the four layer lm, and in (b) we show this for the eight layer lm. At zero wave vector, we have the spin pumping contribution to the linewidth we<sup>14</sup> and others<sup>11,13</sup> have discussed earlier. This falls o inversely with the thickness of the ferrom agnetic lm. The solid line in these gures assumes that the wave vector dependent portion of the linewidth scales as  $Q_{=}^4$ , and we see this to the data very well indeed over a rather wide range of wave vectors near the center of the B rilluoin zone.

A simple argument shows that the linewidth must vary as the fourth power of the wave vector, as we nd numerically. We illustrate this for a very simple case, spin waves in an in nitely extended ferrom agnet as described by the random phase approximation applied to the one band Hubbard model. It is our view that this conclusion applied to our much more complex system as well, but the form alanalysis will be very involved. We remark that the argument presented below is applicable to multi band descriptions of the spin waves in the bulk, if the Low de W indsor param terization<sup>18</sup> of the on site C oulom b interaction is employed.

For this simple case, the dynam ic susceptibility has the well know form

$$_{+;} (Q;) = \frac{_{+;}^{(0)} (Q;)}{1 + U_{+;}^{(0)} (Q;)} :$$
(1)

If we write  $_{+;}^{(0)}$  (Q; ) =  $_{+;}^{(0)R}$  (Q; ) + i  $_{+;}^{(0)I}$  (Q; ), then the spectral density function

which contains the spin wave signature is

$$A (Q; ) = \frac{1}{1 + U} \frac{\stackrel{(0)T}{+;} (Q; )}{1 + U} \frac{\stackrel{(0)R}{+;} (Q; )}{+;} \frac{\stackrel{(0)T}{+;} (Q; )}{+ U} \frac{\stackrel{(0)T}{+;} (Q; )}{+;} (Q; )$$
(2)

In the long wavelength lim it, the quantity  $1 + U_{+;}^{(0)R}(Q;)$  has a zero at the spin wave frequency  $(Q) = DQ^2$ . We then expand  $_{+;}^{(0)R}(Q;)$  as follows:

The in aginary part of  ${}^{(0)}_{+;}(Q; )$  vanishes at zero frequency, and this function is linear in frequency for small frequencies. Hence in the limit of small wave vector, we may write  ${}^{(0)I}_{+;}(Q; (Q)) = {}^{(0)I}_{+;}(Q; DQ^2) = DQ^2 {}^{(0)I}_{-+;}(Q; 0)$ . It is simple to show from the explicit expression for  ${}^{(0)}_{+;}(Q; )$  that  ${}^{(0)I}_{-+;}(0; 0)$  vanishes, and also that  ${}^{(0)I}_{-+;}(Q; 0)$  is an even function of wave vector. Hence, for small values of the wave vector one may write  ${}^{(0)}_{+;}(Q; Q)$  bb  $Q^4$ . We may then, in the low frequency long wavelength limit make the replacement  ${}^{(0)R}_{-+;}(Q; (Q))$   ${}^{(0)}_{-+;}(0; 0)$  in Eq. 3. The spin wave density can then be written, in the long wavelength low frequency limit as

A 
$$(Q; ) = \frac{m}{[DQ^{2}]^{2} + [Q^{4}]^{2}}$$
: (4)

Here  $m = n_{*}$ ,  $n_{\#}$ ,  $m U^{2}bD$ , and we have used  $\stackrel{(0)R}{\rightarrow}$ ;  $= 1=U^{2}m$ .

It follows from Eq. 4 that for the models of bulk spin waves encompassed by the above discussion the linewidth scales as the fourth power of Q very much as we nd for our numerical studies in the ultrathin lms. In the lm calculations, we obtain a nite linewidth at zero wave vector by virtue of the applied Zeem an eld. Even if a Zeem an eld is applied to the bulk, at zero wave vector the linewidth of the uniform mode must vanish by virtue of the G oldstone theorem applied to the Ham iltonian, which is form invariant under spin rotations. A swe have argued earlier<sup>14</sup>, in the ultrathin lms, the breakdown of translational symmetry normal to the surface allows a nite linewidth when the wave vector parallel to the surface is zero; the mode is not a uniform spin precession in the entire system of the line with substrate combination.

The spectral density plots shown in Fig. 2 provide information on the variation of the square of the eigenvector of a particular mode, as one scans through the layer number in the lm. We have devised a means for extracting the eigenvector itself from the function

+;  $(Q_{=}; ; l_{?}; l_{?}^{0})$ . We ist evaluate, for a selected value of  $Q_{=}$ , the response function at the frequency  $(Q_{=})$  of the mode of interest. This frequency is chosen to be the frequency of a selected peak in a spectral density plot such as those in Fig. 2. Then the eigenvector is generated from the eigenvalue problem

The eigenvectors generated by this scheme are in general complex, with an amplitude and a phase.

In Fig. 4, we show the amplitude and phase of the eigenvector associated with the lowest mode in the eight layer Fe lm on Au. The top two panels show the modulus and phase of the eigenvector at the center of the two dimensional Brillouin zone. We see the mode is indeed nearly uniform across the lm. The increased amplitude in the surface layer has its origin in the fact that in the outer layer, the moment is larger than it is in the middle of the lm. Notice the phase is zero across the lm, so the various layers precess in phase, as expected from simple phenomenology. The lower two panels show the amplitude and phase of the mode at the reduced wave vector of 0.25 in the [11] direction. The leftm ost layer labeled I is the interface with the substrate, and the rightm ost layer is the outer surface layer. We see the mode is quite localized near the interface.

We show the same information for the second mode of the lm in Fig. 5. At the center of the Brillouin zone, the amplitude and phase information show a mode whose prole is rather closely described by the simple standing wave pattern  $\cos[(l, 1)=7]$  expected for the lowest standing wave mode in the lm, with one half wavelength trapped between the surfaces. The prole is distorted a bit from this form by the an enhancem ent of the amplitude in the outer surface layer, as in the uniform mode. By the time the reduced wave vector is 0.25 (two lower panels), we see that the mode is localized on the outer surface.

We next inquire if sim ilar behavior is found for the Co lm on Cu (100) which we have studied earlier. When we explore this issue within the full dynam ical theory used above, we see very sim ilar trends. However, the hybridization between the two lowest spin wave modes and also their tendency to localize at the interface with the substrate or the surface appears to occur som ewhat farther out in the Brillouin zone. In this region, the dam ping has become su ciently severe that we have not been able to extract clear eigenvectors for the two modes utilizing the method we have employed for the case of Fe on Au (100). To exam ine this

question for this sytem, we have resorted to calculations based on the Heisenberg model for this lm. In our previous publication, in Table II we provide values for the exchange interactions between all nearest and next nearest neighbors, for the eight layer Co lm on Cu(100). Interestingly, we see strong enhancement of the exchange interactions between nearest neighbors in both the surface layer, and also those within the layer closest to the interface.

In Fig. 6, the left hand gure shows the eigenvector of the lowest mode at zero wave vector (open circles), and at a reduced wave vector of 0.6 (triangles). In the Heisenberg model, the eigenvectors are real, it should be remarked. We see that once again the lowest mode becomes localized onto the interface layer with increasing wave vector. The right hand panel shows the second mode at the center of the Brillouin zone (open circles) and its behavior at the reduced wave vector of 0.6 (triangles). We see behavior very similar to that found for Fe on Au (100). It is also the case here, for instance, that the lowest mode is localized more strongly to the interface than the second mode is to the surface. In Fig. 7, we show the dispersion curve calculated for these two modes, along the [11] direction in the zone. Despite the very di erent character of their eigenvectors, the splitting in frequency of the two modes is rather sm all throughout the zone. Thus, except near the zone center it is di cult for us to resolve these two modes in the full dynam ical calculations.

### IV. CONCLUDING REMARKS

We have presented studies of the nature of the spin wave modes, and the wave vector dependence of their dam ping for the two low lying modes of Fe lm s on the Au (100) surface. The mode excited in FM R, the uniform mode at the center of the two dimensional B rillouin zone, evolves into the mode localized at the interface between the lm and the substrate with increasing wave vector. The next highest mode in frequency, a standing wave spin wave at the center of the B rillouin zone, evolves into a surface spin wave with increasing wave vector. We remark that while there is an extensive literature on the nature of surface spin waves in H eisenberg magnets<sup>7</sup>, we are unaware of any other study of surface or interface spin waves within the fram ework of a discussion that employs a realistic electronic structure and an itinerant electron description of the ferrom agnet. We do wish to point out M athons very interesting studies of surface spin waves on the (100) surface of a one band H ubbard

m odel<sup>19</sup>. In his rst paper, he m akes explicit contact with properties of surface spin waves generated from H eisenberg m odels, and in the second paper a discussion is given in terms of adiabatically calculated exchange integrals, generated from the itinerant electron picture. To return to the results presented here, we see also that with increasing wave vector, the wave vector dependent contribution to the damping rate of the lowest m ode in the lm increases as  $Q^4$ . We nd very sim ilar behavior for the two lowest lying spin wave m odes for the eight layer Co lm on Cu (100), though since the localization phenom enon takes place farther out in the B rillouin zone, we have had to resort to a H eisenberg m odel description of these waves. These two examples for lm s with a very di erent structure suggests to us that this behavior may be expected for other system s as well.

There are two in plications of the results discussed above. First, in the SPEELS study of the spin waves for Co on Cu (100), Vollmer et al. suggested that their spectra received its dom inant contribution from the lowest lying spin wave mode of the lm. The results here suggest this is not so, since the lowest mode appears to localize at the lm/substrate interface with increasing wave vector, with the consequence that its am plitude in the surface layer sam ples by the SPEELS electrons is in fact very sm all. It is the second mode which appears to localize on the outer surface. Thus, if one wishes to interpret the spectra in term s of a single mode, the lowest lying mode of the lm is not the correct choice. O focurse, have em phasized earlier<sup>2,3,4,5</sup>, except rather near to the zone center, the dam ping of the spin wave modes in these ultrathin lm s is su ciently strong that it is di cult to assign the single very broad structure found in the spectral density to a selected mode.

A second in plication follows from the wave vector dependence we nd for the linewidth. In ref. 1, where nite wavelength spin waves were excited in an ultathin ferrom agnet, it was argued that the data indicates the damping to be strongly wave vector dependent. These authors argued that two magnon scattering<sup>20,21</sup> was responsible for the wave vector dependence inferred from this data. The lms in ref. 1 were grown on exchange biased substrates. We note that in earlier work, direct measurements of the wave vector dependence of the spin wave linewidth in such samples were reported and found to be in remarkable agreement with the theory of two magnon damping<sup>22</sup>. We show here that there is also a strong wave vector dependence to the spin pumping contribution to the linewidth of long wavelength spin wave modes in the itinerant ferrom agnetic lms. However, because of the Q<sup>4</sup> variation we have found, the elect is small until one reaches wave vectors in the range of

 $10^7$  cm<sup>-1</sup>. Thus, for the purposes of the data in ref. 1, which explore much longer wavelength modes, one can regard the spin pumping contribution to the wave vector dependence of the dam ping rate to be quite negligible. Our results thus reinforce the interpretation o ered in ref. 1.

#### A cknow ledgm ents

The research of D.L.M. was supported by the U.S.D epartment of Energy, through grant no.DE-FG 03-84ER-45083.A.T.C. and R.B.M. have received support for the CNPq, Brazil. A.T.C. also acknow ledges the use of computational facilities of the Laboratory for Scientic C omputation, UFLA, Brazil.

- <sup>1</sup> For an example of point contact excitation of spin waves in spin valves, see W . H. Rippard, M. R. Pufall, S. Kaka, S. E. Russek and T. J. Silva, Phys. Rev. Letters 92, 027201 (2004), and excitation of spin waves by focused laser beam shas been reported by G. W oltersdorf, M. Buess, B. Heinrich, and C. H. Back, Phys. Rev. Letters 95, 037401 (2005).
- <sup>2</sup> R.B.M uniz and D.L.M ills, Phys. Rev. B 66, 174417 (2002).
- <sup>3</sup> A.T.Costa, R.B.M uniz and D.L.M ills, Phys. Rev. B 68, 224435 (2003)
- <sup>4</sup> R.B.Muniz, A.T.Costa and D.L.Mills, Journal of Physics (Condensed Matter) 15, S495 (2003).
- <sup>5</sup> A.T.Costa, R.B.M uniz and D.L.M ills, Phys. Rev. B 70, 054406 (2004).
- <sup>6</sup> D.L.M ills, Phys. Rev.B 1, 264 (1970).
- <sup>7</sup> D.L.M ills, Chapter 3 of Surface Excitations, edited by V.M.Agranovich and R.Loudon, (North Holland Publishing Company, Am sterdam, 1984).
- <sup>8</sup> R.Vollmer, M.Etzkorn, P.S.Anil Kumar, H. Ibach and J.Kirschner, Phys. Rev. Letters 91, 147201 (2003).
- <sup>9</sup> R.W. Gould, T.M. ON eil and J.H. Malm berg, Phys. Rev. Letters 19, 219 (1967).
- <sup>10</sup> See, for instance, the structure of the m agnon wave function described by C. Herring, page 368 of M agnetism, Vol. IV, edited by G. R ado and H. Suhl, (A cadem ic P ress, N.Y. 1966).

- <sup>11</sup> L.Berger, Phys. Rev. B 54, 9353 (1996); J.Slonczewski, J.Magn. Magn. Mater. 195, L261 (1999).
- <sup>12</sup> R.Urban, G.Woltersdorf, and B.Heinrich, Phys. Rev. Letters 87, 217204 (2001).
- <sup>13</sup> Y.Tserkovnyak, A.Brataas, and G.E.W.Bauer, Phys.Rev.Letters 88, 117601 (2002); Phys.
  Rev.B 66, 224403 (2002), M.Zwierzycki, Y.Tserkovnyak, P.J.Kelly, A.Brataas, and G.E.
  W.Bauer, Phys.Rev.B 71, 064420 (2005).
- <sup>14</sup> A.T.Costa, R.B.M uniz and D.L.M ills, Phys. Rev. B 73, 54426 (2006).
- <sup>15</sup> K. Lenz, T. Tolinski, J. Lindner, E. Kosubek, and K. Baberschke, Phys. Rev. B 69, 144422 (2004).
- <sup>16</sup> R.F.W allis, A.A.M aradudin, I.P. Ipatova, and A.A.K lochikin, Solid State Communications 5,89 (1967).
- <sup>17</sup> A.A.M aradudin and D.L.M ills, J.Chem. Phys. Solids 28, 1855 (1967).
- <sup>18</sup> R.Low de and C.G.W indsor, Adv. Phys. 19, 803 (1970).
- <sup>19</sup> J.M athon, Phys. Rev. B 24, 6588 (1981); Phys. Rev. B 34, 1775 (1986).
- <sup>20</sup> R.Arias and D.L.M ills, Phys. Rev. B 60, 7395 (1999).
- <sup>21</sup> D.L.M ills and S.M. Rezende, page 27 of Spin D ynam ics in C on ned M agnetic Structures II, (Springer Verlag, Heidelberg, 2003).
- <sup>22</sup> S.M.Rezende, A.Azevedo, M.A.Lucena, and F.M. de Aguiar, Phys.Rev.B 63, 214418 (2001).

F igu res

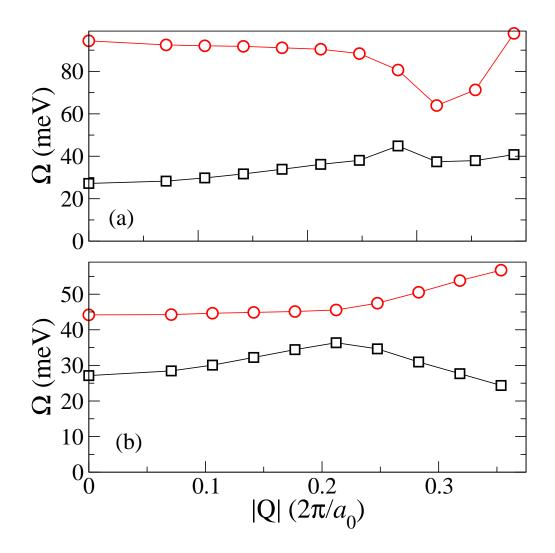


FIG.1: For the (a) four layer, and (b) the eight layer Fe lm on Au (100), we show the dispersion relation of the two lowest lying modes of the lm as a function of reduced wave vector, along the [11] direction in the Brillouin zone. As discussed in the text, a Zeem an eld has been in posed so the lowest mode has nite frequency at the zone center.

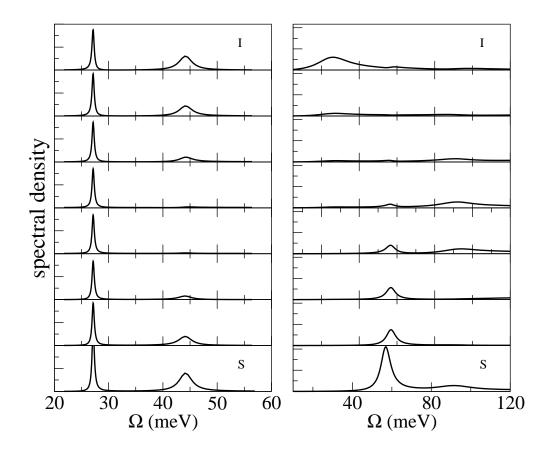


FIG.2: We plot the frequency variation of the spectral density A ( $Q_{=}$ ; ;1<sub>?</sub>) as a function of layer index  $l_{2}$ , for the eight layer Fe Im on Au (100) and for two selected wave vectors. In the left panel, we have zero wave vector, and in the right panel the reduced wave vector is 0.25 along the [11] direction. The top entries, labeled I, is the layer adjacent to the Au substrate, and the lowest entry labeled S is the outer surface layer of the Im.

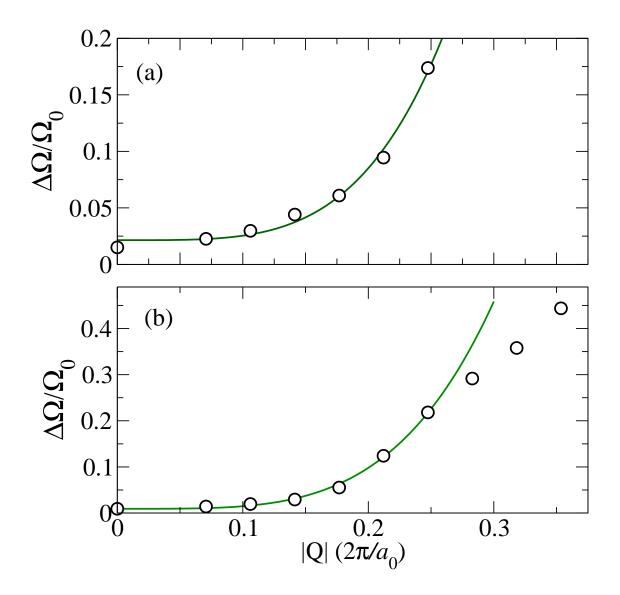


FIG.3: Linew idths of the lowest mode as a function of wavevector along the [11] direction in a 4 layer (a) and a 8 layer (b) Fe lm on Au (100). The solid curves are things to Q<sup>4</sup> functions.

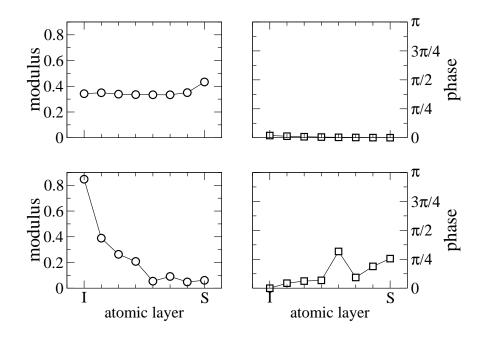


FIG. 4: The amplitude and phase of the eigenvector associated with the lowest frequency mode of the eight layer Fe lm on Au (100). The top two panels show the eigenvector of the mode at  $Q_{=} = 0$ , and the bottom two panels give the same for a reduced wave vector of 0.25 along the [11] direction in the two dimensional B rillouin zone. The layer labeled I is the Fe layer against the substrate, and the layer labeled S is the outermost surface layer of the lm.

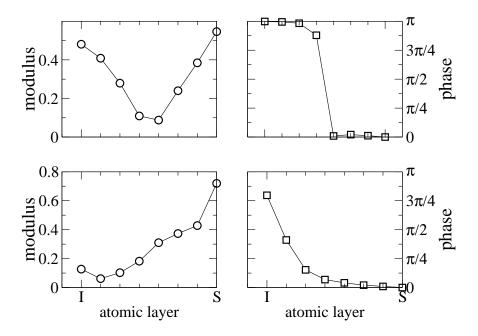


FIG.5: The same as Fig. 4, but now for the second mode of the lm.

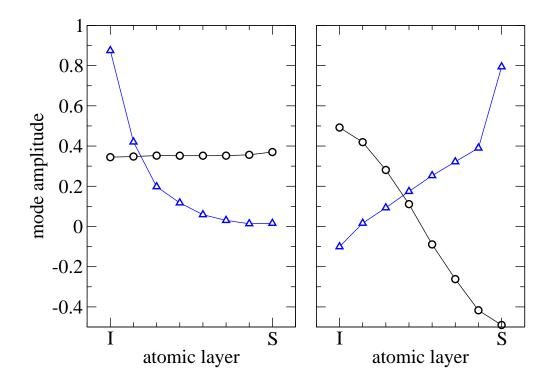


FIG. 6: We show eigenvectors for Co on Cu (100) calculated using the Heisenberg model, as described in the text. The left panel shows the behavior of the lowest mode at the center of the Brilluoin zone (open circles), and at the reduced wave vector of 0.6 along the [11] direction in the Brillouin zone. (triangles). The right panel gives the same information for the second mode. The layer labeled I is the layer of Co spins adjacent to the Cu (100) substrate, and the layer labeled S is the outer surface layer.

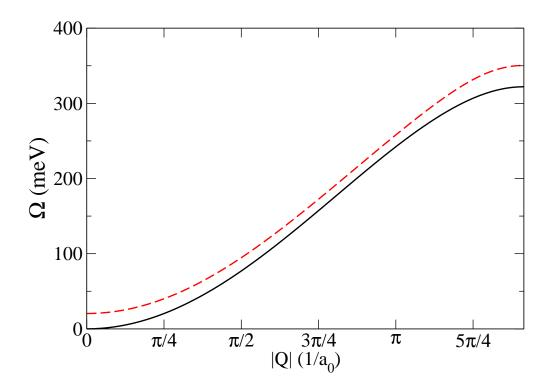


FIG. 7: The dispersion relation of the two lowest lying modes in the Co  $\,$  lm on Cu (100). The wave vector is directed along the [11] direction in the two dimensional Brillouin zone.