## Fast initialization of the spin state of an electron in a quantum dot in the Voigt con guration

C.Emary,<sup>1</sup> Xiaodong Xu,<sup>2</sup> D.G.Steel,<sup>2</sup> S.Saikin,<sup>1</sup> and L.J.Sham<sup>1</sup>

<sup>1</sup>Department of Physics, The University of California-San Diego, La Jolla, CA 92093

<sup>2</sup>The H.M. Randall Laboratory of Physics, The University of Michigan, Ann Arbor, MI 48109

(D ated: August 9th 2006)

We consider the initialization of the spin-state of a single electron trapped in a self-assembled quantum dot via optical pumping of a trion level. We show that with a magnetic eld applied perpendicular to the growth direction of the dot, a near-unity delity can be obtained in a time equal to a few times the inverse of the spin-conserving trion relaxation rate. This method is several orders-of-magnitude faster than with the eld aligned parallel, since this con guration must rely on a slow hole spin- ip mechanism. This increase in speed does result in a limit on the maximum obtainable delity, but we show that for InAs dots, the error is very small.

PACS num bers: 78.67 Hc, 03.67 Lx

In a recent experiment [1], A tature and coworkers demonstrated high delity spin-state preparation of an electron in a self-assembled InAs/GaAs quantum dot (QD). Their purifying mechanism coupled the resonant laser excitation of the QD with heavy-light hole mixing to induce a small, but nite, degree of spin- ip R am an scattering. These experiments were performed with the magnetic eld aligned in the growth direction of the QD (the Faraday con guration), and this was shown to be e ective in suppressing deleterious spin- ips caused by the nuclear hyper ne eld.

A lthough delities very close to unity ( 99.8%) were obtained through this mechanism, for quantum inform ation processing purposes one would also like state preparation to be fast. The speed of the scheme in Ref. [1] is limited by the rate of hole-mixing spin- ip trion relaxation, which was determined to have a characteristic time of 1 s, corresponding to the measured rate of 100 kHz. This is slow compared with the picosecond timescale on which it is hoped that quantum operations will be performed in such dots [2, 3, 4, 5, 6].

It is the purpose of this paper to show that a m agnetic eld aligned perpendicular, rather than parallel, to the grow th axis allows the puri cation of the spin to nearunity delities with a characteristic time-scale of 2 <sup>1</sup> 1 ns, where = 300 M Hz is the trion relaxation rate without spin- ip as m easured by A tature. This Voigt con guration is therefore som e three orders-ofm agnitude quicker than the Faraday con guration of R ef. [1].

The price paid for this dram atic speed-up is that now both ground states are optically coupled to the trion. This inevitably leads to a reduction in the maximum obtainable delity, as it provides a path back for the population localized in the desired level. However, as we will show, this e ect decreases with increasing eld strength such that, for a typical InA s QD, the maximum obtainable delity typically di ers from unity by only 0:3% at a eld of 1 T and 0:005% at 8 T.

W e consider a singly-charged self-assem bled InAsQD

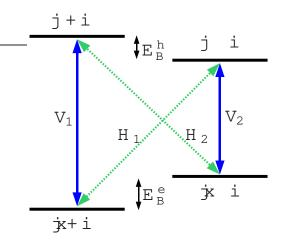


FIG.1: The four levels of the electron-trion system in the Voigt basis consists of two Zeem an-split single-electron ground states jx i with spins in the x direction, and two trion levels j i with heavy-hole spins also in the x direction. A rrows indicate allowed optical transitions with H, V denoting two orthogonal linear polarizations. State-preparation is achieved by resonantly pumping the V1 transition. This populates the trion level j + i, which subsequently relaxes with rate back to both ground states, resulting in a partial transfer of population from jx+i to jx i. This simple picture is complicated by the fact that the same laser also drives the V2 transition, albeit o -resonantly. This results in a small pumping of population in the opposite direction and hence a slight decrease in the maximum obtainable purity. We take the relaxation rate = 1.2 eV and g-factors  $g_x^e = 0.46$  and  $q_x^h = 0.29$ . For a eld of 1T, the Zeem an splitting are then 27 eV and  $E_{B}^{h} = 17$  eV.  $E_{B}^{e} =$ 

with growth direction z. Figure 1 shows our four-level m odel that describes the pertinent features of the system. With B - eld aligned in the x-direction, the Zeem an energy of a Q D electron is  $H_B^e = g_x^e \ _B B_x s_x^e \ _E_B^e s_x^e$ , where  $g_x^e$  is the electronic g-factor,  $_B$  is the B ohrm agneton,  $B_x$  is the magnitude of the eld, and  $s_x^e = 1=2$  corresponds to the electron spin. We have measured the magnitude of the electron g-factor to be  $jg_x^e j = 0.46$  [7], which is sim ilar to values in the literature [1, 8].

Our measurements also indicate that the behaviour of the heavy-hole component of the trion in this eld can be described with a Zeeman Hamiltonian  $H_B^h$  =

 $d_x^h \ _B B_x s_x^h \ _E_B^h s_x^h$ , where  $s_x^h = 1=2$  are the eigenvalues of a pseudo-spin, the components of which correspond to heavy-hole states aligned in the x-direction, and  $g_x^h$  is the hole g-factor, which we determ ine to have a magnitude of  $\dot{g}_x^h j=0.29$ . Our measurements do not give us access to the signs of these two g-factors, but here we take both to be negative as suggested by some recent results [1, 9]. Our scheme relies neither on this assumption about the signs, nor indeed even on  $g_x^h$  being non-zero.

The four levels of our model are then: the two electron ground states with spins in the x-direction, jx i 2<sup>1=2</sup> (j#i j"i), where j #i and j "i represent electron spins in the z direction; and the two trion levels, i i 2<sup>1</sup> (j#"i j"#i) (j+i j\*i), where j + i and j \* i denote heavy-hole states also aligned in the z direction. Figure 1 shows the allowed optical transitions between these levels. These transitions are linearly polarized and we have de ned the polarization vectors in circular polarizations as  $V = 2^{1=2} (+_{+})$ term s of and  $H = 2^{1=2}$  (  $_{+}$ ). We drive the system with a V-polarized laser tuned on resonance with the transition from  $j_x+i$  to  $j+i_r$ , which is denoted  $V_1$  in Fig. 1. This illum ination will also drive the V2 transition and this o resonant driving is the main source of non-ideality considered in our model. We elect to drive the V1 transition because, since we take the sign of both electron and hole gfactors to be the same, the detuning of  $V_2$  with respect to driving transition  $V_1$  is  $B = (g_x^e + g_x^h) B_x = E_x^e E_x^h$ . The magnitude of this detuning is greater than that of  $d_x^h$ ) <sub>B</sub> B<sub>x</sub> = E<sub>x</sub><sup>e</sup> + E<sub>x</sub><sup>h</sup>, which is the detun- $_{\rm B} = (q_{\rm x}^{\rm e})$ ing of transition H<sub>2</sub> with respect to transition H<sub>1</sub>. As we will show, the larger this detuning, the smaller the deleterious e ects of the o -resonant transition [10].

In the rotating frame then, the Hamiltonian of our system with driven  $V_1$  transition in the basis  $f_{jx}+i_{jx}i_{jx}i_{j}+i_{j}j$  ig is

$$H = \begin{bmatrix} 0 & 0 & 0 & 1 \\ B & 0 & 0 & 0 & e^{i_{B}t} C \\ 0 & 0 & 0 & 0 & A \end{bmatrix} ;$$
(1)

where is the Rabi frequency of the laser and we have set h = 1. As this H am iltonian shows, the laser drives not only the transition with which it is resonant, but also the unintended transition with term s oscillating with frequency <sub>B</sub>. In writing this H am iltonian, we have neglected hole-mixing since it is both expected to be sm all [1], and can in any case be incorporated into the current schem e without signi cant change [12]. We will determ ine the properties of this system through the master equation for the density matrix in the Lindblad form

$$= i[H;] + L_i[]; \qquad (2)$$

where the sum is over all trion relaxation channels, each of which is described by a Lindblad superoperator

$$L_{i}[] = D_{i} D_{i}^{y} \frac{1}{2} D_{i}^{y} D_{i} \frac{1}{2} D_{i}^{y} D_{i}$$
(3)

Since the trion can relax through all four optical transitions shown in Fig. 1, we need to consider the four independent jump operators;  $D_1 = jx+ih + j$ ,  $\underline{p}_2 = jx$  ih + j,  $D_3 = jx+ih$  j and  $D_4 = jx$  ih j. In writing these operators, we have assumed that the relaxation channels proceed incoherently. This is justified since we will work in a regime where the Zeem an splittings are large enough that  $j_B j j_B j >$ and the degree of spontaneously generated coherence [11] is negligible. We also assume for simplicity that the rate

is the same for all channels. On the time-scales considered here, the hole-mixing spin- ip relaxation, central to the mechanism of R ef [1], is negligible. Furtherm ore, since we will work at signi cant magnetic elds (> 1 T), the nuclear hyper ne interaction is frozen out and can also be neglected. Finally, we assume that the initial state of the spin is unpolarized with  $_{++} = = 1=2$ and all other elements of zero.

O ur elucidation of the properties of this system consists of two parts. Firstly, we derive the time taken for the system to reach its asymptotic limit. This we do by neglecting the e ects of the o -resonant transition. Secondly, we include the o -resonant e ects and derive a limit on the maximum delity obtainable in posed by this nonideality.

W ith a trion relaxation rate of = 1.2 eV and gfactors as stated, then even with a sm allapplied m agnetic eld, we work in a regime in which the detuning of the o -resonant transition j<sub>B</sub> j is much greater than both and the Rabi energy . In this lim it we can assume that the term s e <sup>i B t</sup> in the Ham iltonian of Eq. (1) oscillate su ciently rapidly that they approximate as selfaveraging to zero. In this case, the state j i decouples from the rest of the system and the Ham iltonian reduces to H = jx+ ih + j+ H c:. Physically this means that the o -resonant transition is so far o resonance that the laser induces no transitions from it. We will derive a correction to this behaviour later.

W ith this simplied Hamiltonian, there are only three independent non-zero density matrix elements to consider and these we organize into the vector  $v = (x_{+};x_{+}; x_{-}; x_{-}; Im_{x_{+}}; +)$ . We have utilized the normalization condition 1 = Tr to eliminate +; +.

The equation of motions for these components can then

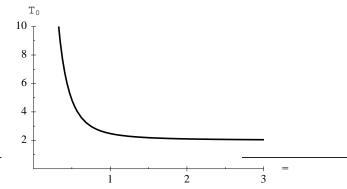


FIG.2: The characteristic time  $T_0$  describing the approach of the system to its asymptotic limit as a function of the Rabi frequency . When =  $^{>}$  1,  $T_0$   $_{2}$ = . Parameters as in Fig 1.

be rephrased in terms of this vector as

$$\underline{\mathbf{v}} = \mathbf{X} \qquad (\mathbf{v} \quad \mathbf{v}); \tag{4}$$

where

and  $v_1 = (0;1;0)$  is the stationary solution of this model, which represents the qubit population completely localized in state jx i and hence 100% puried.

The time taken to reach this lim it can be derived in the following way [13]. The solution of Eq. (4) is

$$v(t) = v_1 + e^{X t} (v_0 v_1)$$
 (6)

with initial vector  $v_0 = (1=2;1=2;0)$ . In the long time lim it this can be approximated as

$$v v_1 + (v_0 v_1) e^{t=T_0}$$
 (7)

with the characteristic time de ned through  $T_0^{1} = m \inf f \Re e(_i) jj$ , where  $f_i g$  are the eigenvalues of m atrix X, all of which have negative real parts. This characteristic time is found to be

$$\Gamma_0 = \frac{3^{1=3} h}{3^{2=3} (1 + 4r^2) + 3^{1=3} 2^{2=3} 3^{1=3} (8)$$

with =  $9r^2 + \frac{p}{192r^6} \frac{63r^4 + 36r^2}{63r^4 + 36r^2}$  3 and r = =. In Fig.2, we plot this characteristic time as a function of the laser R abi frequency in units of linewidth. Figure 3 shows a typical evolution of the system and shows how well the behaviour of the full system is approximated by Eq. (7) with T<sub>0</sub> as above.

The characteristic tim e  $T_{\rm 0}$  has the follow ing sim ple lim – its

$$T_0 = 2^{-2} \text{ if } ;$$
 (9)  
 $2^{-2} \text{ if } :$ 

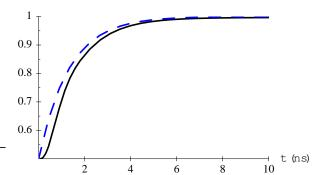


FIG. 3: The population of the state jx i as a function of time under continuous illum ination. The solid black line shows the result of num erical integration of the master equation, whereas the dashed blue line shows the analytic result of Eq. (7). Near-unity delity is approached with a characteristic time of  $T_0$  1 ns. The parameters here are the same as Fig. 1 and we have set = .

If the driving is weak then the time to reach the asymptotic population is slow. However, for laser am plitudes greater than the relaxation rate, the characteristic time saturates at a value twice that of the trion lifetime. Thism akes sense since, in this limit, the speed of the system is limited by trion relaxation, in which case, one half of the spin population is transferred to jx i in time <sup>1</sup>, whence  $T_0 = 2$  <sup>1</sup>. W ith the value = 1.2 eV we obtain  $T_0$  1:1ns, which is far shorter that the hole m ixing spin- ip transition time of <sup>1</sup> 1:6 s of Ref. [1]. Figure 2 also shows that this limit of  $T_0 = 2$  <sup>1</sup> is a good approximation for all = > 1.

W e now consider the inclusion of the o -resonant transition, which acts to reduce the asymptotic value of away from unity. The full H am iltonian of Eq. (1) depends on time, and therefore we cannot simply set  $\_= 0$ to nd the asymptotic solutions. Rather, we proceed by making the following Ansatz for the asymptotic density matrix elements [14]

$$_{ij}(t!1) = _{ij}^{(0)} + _{ij}^{X} + _{ij}^{()}e^{i_Bt};$$
 (10)

where the coe cients  ${}^{(0; )}_{ij}$  are stationary. We place this Ansatz into Eq. (2) and neglect terms oscillating as frequencies faster than  ${}_{\rm B}$ . This results in a set of algebraic equation for the coe cients  ${}^{(0; )}_{ij}$  which we simply solve. We obtain the following expressions for the steady-state coe cients

$$\begin{array}{rcl} {}^{(0)}_{x+;x+} &=& \frac{2+2}{D}; \\ {}^{(0)}_{x-;x} &=& 1 & \frac{2+3}{D}; \\ {}^{(0)}_{;} &=& \frac{(0)}{+;+} &=& 2 = D; \end{array}$$

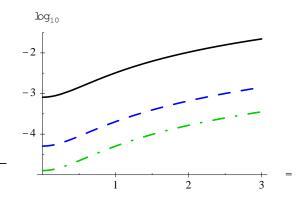


FIG.4: The logarithm of the error = 1 F, with F the delity, as a function of the laser Rabienergy . Results are shown for three di erent elds: 1 T (black solid), 4 T (blue dash), and 8 T (green dash-dot). O ther parameters as Fig 1.

$$_{x+;+}^{(0)} = i = D;$$
  
 $_{x+;+}^{()} = _{;x}^{(+)} = (i _{B}) = D;$  (11)

where the denom inator  $D = \frac{2}{B} + 2^{-2} + 4^{-2}$ , and all the other one cients are zero.

Let us de ne the delity of the state preparation as F = h j j i, where j i is the desired target state with population localized in the state jx i and is the actual density matrix of the nal states. This evaluates simply as  $F = {}_{x \ jx} = {}_{x \ jx}^{(0)}$  and starts with a value of 1/2 in the initial unpolarized state, and is unity for 100% puri cation [15]. Let us de ne as the amount by which F di ers from unity: = 1 F. From Eqs. (11), we therefore nd that the state-preparation error is

$$= \frac{2+3}{\frac{2}{B}+2} \frac{2+3}{2} \frac{2}{B} \frac{2}{B}; \qquad (12)$$

where we have made use of j  $_{\rm B}$  j  $\,$  ; .

In Fig. 4 we plot the full result for as a function of the Rabi frequency. The most salient point is that for a eld of the order of 1T, and with = = 1, the error

is of the order of 3  $10^3$ , which is very small, and of the order of the measurement threshold described in Ref. [1]. Increasing the eld, decreases the error and at a high laboratory eld such as 8 T the error is reduced to = 5  $10^5$ . These estimates agree very well with the results of numerical integration of the equations of motion. It should be noted that these values apply whilst the CW illumination is still in e.ect. Turning o the laser allows population trapped in the trion states to relax back to the ground-state sector with rate . Half of this population ends up in the required state jx i, reducing the error by a factor of 2/3.

In sum m ary then, we have considered the advantages of using the Voigt con guration for the preparation of the spin-state of an electron in a self-assem bled QD.Provided that the R abi frequency of the laser is greater than the trion relaxation rate, the state preparation is fast, proceeding with a time-scale of  $2^{-1}$ 1 ns, which is orders of magnitude faster than in the Faraday con guration. Use of the Voigt con guration does, how ever, impose an upper limit on the maximum obtainable delity, but this is small, with the deviation from unity  $(^{2} + 3^{2}) = \frac{2}{B}$  10<sup>3</sup> at 1T. This approach being therefore represents a fast way of initializing an electron spin to high delities for quantum information processing.

This work was supported by ARO/LPS and by grant NSF DMR 0403465. We are grateful to M. Atature for helpful discussions.

- M. Atature, J. D reiser, A. Badolato, A. Hogele, K. Karrai, and A. Im am oglu, Science 312, 551 (2006).
- [2] C. Pierm arocchi, Pochung Chen, L. J. Sham, and D.G. Steel, Phys. Rev. Lett. 89, 167402 (2002).
- [3] T.Calarco, A.Datta, P.Fedichev, E.Pazy, and P.Zoller, Phys. Rev. A 68, 012310 (2003).
- [4] B. W. Lovett, A. Nazir, E. Pazy, S. D. Barrett, T. P. Spiller, and G. A. D. Briggs, Phys. Rev. B 72, 115324 (2005).
- [5] P.Chen, C.Pierm arocchi, L.J.Sham, D.G am mon, and D.G.Steel, Phys. Rev. B 69, 075320 (2004).
- [6] C.Em ary and L.J.Sham, (unpublished).
- [7] X iaodong X u et al., (unpublished).
- [8] I. Hapke-W urst, U. Zeitler, R. J. Haug, K. Pierz, Physica E 12, 802 (2002).
- [9] M. Bayer, O. Stern, A. Kuther, and A. Forchel, Phys. Rev. B 61, 7273 (2000).
- [10] If the g-factors had opposite signs, we would have j  $_{\rm B}$  j> j  $_{\rm B}$  j and therefore driving one of the H transitions instead would be the best strategy to m in in ise initialisation error.
- [11] S.E.E.conomou, R.B.Liu, L.J.Sham, and D.G.Steel, Phys. Rev. B 71, 195327 (2005).
- [12] The dom inant hole mixing here is between heavy hole  $\frac{13}{2}$ ;  $\frac{3}{2}$ i and light hole  $\frac{13}{2}$ ;  $\frac{1}{2}$ i. By adjusting the relative phase between circular-polarized components of the applied laser, the e ect of this mixing can be reduced to only altering the Ham iltonian of Eq. (1) through a rescaling of the Rabi frequency.
- [13] B.M ichaelis, C.Em ary, and C.W.J.Beenakker, Europhys.Lett. 73, 677 (2006).
- [14] T.H.Stoof and Yu.V.Nazarov, Phys. Rev. B 53, 1050 (1996).
- [15] In the lim it that  $1 \times x$ , 1, this delity is approximately the same as the denition  $F = 1 \times x + x + x = x + x$ , used in Ref. [1] (M. Atature, private communication).