Two-Point Entanglem ent Near a Quantum Phase Transition

Han-Dong Chen

Department of Physics, University of Illinois at Urbana-Champaign, Urbana, IL 61801

In this work, we study the two-point entanglement S (i; j), which measures the entanglement between two separated degrees of freedom (ij) and the rest of system, near a quantum phase transition. Away from the critical point, S (i; j) saturates with a characteristic length scale $_{\rm E}$, as the distance ji jj increases. The entanglement length $_{\rm E}$ agrees with the correlation length. The universality and nite size scaling of entanglement are demonstrated in a class of exactly solvable one dimensional spin model. By connecting the two-point entanglement to correlation functions in the long range limit, we argue that the prediction power of a two-point entanglement is universal as long as the two involved points are separated far enough.

PACS num bers: 03.67 M n, 75.30 K z, 89.75 D a

Quantum phase transition happens at zero tem perature when physical parameters are changed¹. Just like the classical critical phenom ena², a diverging length scale dom inates the physics near a quantum phase transition. Quantum criticality also exhibits scaling law and universality class. M eanwhile, quantum system contains a new physics, entanglem ent³. Entanglem ent is a unique property of quantum system and measures quantum correlations. It is thus natural to ask if entanglem ent possesses the dom inating correlations near a quantum phase transition. Trem endous interests and work have been invested along this line. In particular, entanglem ent of formation between two separate spins after tracing out the rest has been studied widely4,5,6,7,8,9. It is shown that this quantity shows pronounced behaviors such as scaling law and universality class^{6,9}. However, this quantity vanishes as two spins are separated by several lattice constants. Thus, it does not contain the dom inating long-range feature between two separated spins possessed by the system . The entanglem ent between a block of spins and the rest of system is also studied in various models^{10,11????}. However, there is no direct relation between it and the long range correlation of the system either¹². Recently, Verstraete et al¹² studied the average entanglem ent that can be localized between two separated spins by performing local measurements on the other individual spins. The typical length scale at which the localizable entanglem ent decays is de ned as the entanglem ent length. All classical correlation functions provide lower bounds for localizable entanglem ent. However, the entanglem ent length de ned for localizable entanglem ent can be in nite even for a gapped system 22 . Therefore, an entanglem ent m easure describing the correct long range physics near a continuous phase transition has yet to be studied. It is the purpose of this work to identify and study such a m easure of entanglem ent near a quantum phase transition.

W e start by noticing that two-point correlation functions can be essential in the study of quantum phase transitions. It is also convenient to organize correlation functions into a reduced density matrix. W e will thus focus on the possible entanglements encoded in a reduced density matrix. The reduced density matrix of two separated points i and j contains at least three types of entanglement. The rst type is the entanglem ent between i (or i) and the rest of system . It can be measured by the Von Neum ann entropy of the reduced density matrix of single point i, which in turn can be obtained from the two-point reduced density matrix by partial tracing out j. This quantity has been studied near quantum phase transition⁷ and does not contain an explicit length scale. The second type is the entanglem ent between i and j and can be measured by concurrence for spin-1/2 system s. It shows beautiful scaling law but does not contain a diverging entanglem ent length scale near a quantum phase transition⁶. In this work, we shall focus on the behavior of the third type of entanglem ent, the entanglem ent between (ij) and the rest of system. At zero temperature, the whole system is described by a pure state. It is thus justi ed to use the Von Neum ann entropy of the two-point reduced density matrix to measure the entanglement between the two points (ij) and the rest of system . We shall call this type of entanglem ent as twopoint entanglement. It is shown that two-point entanglem ent is dom inated by a diverging length scale in the vicinity of a quantum critical point. We show the entanglem ent length diverges as approaching a quantum phase transition and agrees with the correlation length in an exactly solvable spin model. We also demonstrate that two-point entanglem ent exhibits beautiful scaling law and universality^{7,17}. The non-analyticity of the twopoint entanglem ent for two nearest-neighboring points has been successfully utilized to e ciently identify possible phase transitions^{13,14,15,16,17}. Because of the nice scaling properties, phase transition point can be determined from small systems with considerable accuracy w ithout pre-assum ed order param eters¹⁷. How ever, studies along this line are so far limited to speci cm odels and it is not clear how universal its prediction power of a possible phase transition is. By connecting the two-point entanglem ent to correlation functions, we shall argue that the prediction power of a two-point entanglem ent is universal as long as the two involved points are separated far enough. The tow-point entanglem ent has great advantages in predicting possible phase transitions. Although it does not provide extra inform ation beyond cor-

relation functions, two-point entanglem ent autom atically picks out the most dom inant non-analyticity of all possible correlation functions. Therefore, one single quantity is enough to distinguish phase transitions between di erent orders. Pre-assum ed order param eters are thus not needed. This is particularly convenient when studying system s with complicated phase diagram, for instance, strongly correlated systems such as Hubbard model¹⁵. W e also want to point out that two-point entanglem ent is di erent from the entanglem ent entropy of block spins studied widely in literature. The reduced density matrix of two spins at i and j contains only a subset of the information encoded in the reduced density matrix of a block of spins with size of the block L ji ji Because of the non-additive nature of the entanglem ent entropy, the behavior of two-pint entanglem ent studied in this work can be very di erent from the one of block spins. The entanglem ent entropy of a block of spins contains more inform ation than our two-point entanglem ent does. How ever, it is one of our main results that the two-point entanglem ent bears enough inform ation to e ciently identify possible quantum phase transitions. The two-point entanglem ent is also closely related to the mutual information recently studied by Gu et al? . In a translationally invariant system, two-point entanglem tn and m utual information share the same range-dependence and thus bare the sam e characteristic length scale. How ever, twopoint entanglem ent has an advantage that it is a better measurement of quantum information in the sense that the mutual information shared by two systems may be larger than the entropy in either part.

As an example, let us study the two-point entanglement in an spin-1/2 ferrom agnetic chain with an exchange J and a transverse eld h,

$$H = \sum_{i=1}^{X^{N}} \frac{J(1+i)}{2} \sum_{i=1}^{X} \sum_{i=1}^{X} + \frac{J(1-i)}{2} \sum_{i=1}^{Y} \sum_{i=1}^{Y} + h \sum_{i=1}^{Z} (1)$$

where ^x; ^y; ^z are Paulim atrices, N is the number of sites and is the anisotropy in the xy plane. Thism odel belongs to the Ising universality class when 0 < 1 and N = 1. It can be solved exactly and the correlation functions are given in Ref.^{18,19,20,21}.

The two-point entanglem ent S (i; j) is de ned as the entropy entanglem ent between two separate spins, i and j, and the remaining spins in the system. From the full density matrix of the whole system, we can obtain the reduced density matrix for i and j by partial tracing out the rest spins. Based on the sym metry of the Ham iltonian, we know that is real and symmetric⁶. The nonzero elements are 11; 22 = 33; 44; 14 and 23 if we choose the basis jli = j""i; j2i = j"#i; j3i = j#"i; j4i = j##i. These elements can be related to the correlation functions p (i; j) = h_i j i h_i ih_j i for = x; y; z and m agnetization M (i) = h_i^zi⁷. We can then de ne the two-point entanglem ent as the entropy of

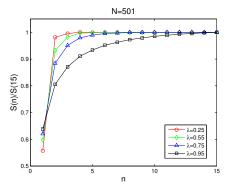


FIG.1: S (n) as a function of distance n for di erent values of in the Ising limit where = 1. As starts from small value and approaches the critical value 1, it takes longer and longer distance for S (n) to saturate. A length scale, entanglement length $_{\rm E}$, can be de ned to measure how fast the two-point entropy saturates.

S (i; j) m easures the entanglem ent between two separated spins, i and j, and the rest spins. Since the system is translationally invariant, we know p and S only dependent on the distance n = ji jjand M is site-independent.

U sing the results of R ef.^{18,19,20,21}, we can calculate the reduced density matrix and thus S exactly. Let us introduce the dimensionless tuning parameter = J=h. There is a quantum phase transition at $_{\rm c} = 1$ for an in nite spin chain. For > 1, the system is ferror agnetically ordered and kinks start to condense at = 1 which drives the system into a quantum paramagnetic state in < 1 region.

In Fig.1, we show S (n) as a function of distance n for di erent values of in the Ising limit where = 1.S (n) increases as n increases. This is opposite to the decaying of correlation functions. We want to emphasize that S m easures the entanglement between two spins (ij) and the rest spins while correlation function m easures the correlation between i and j. C nudely speaking, S can be taken as an accumulation of the correlation attached to i or/and j. C onsequently, the two-point entanglement S (n) is expected to increase and reach a constant as n increases. Fig.1 reveals a more important m essage. As

starts from a small value and approaches the critical value $_{\rm c}$ = 1, it takes longer and longer distance for S (n) to reach the long-range lim it S (1). One can thus de ne a length scale which m easures how fast the two-point entanglement S saturates. This can be shown by examining the long range behavior of S (n) for = $_{\rm c}$ (N) near $_{\rm c}$ (N). In the therm odynamic lim it N ! 1, the long range behavior of correlation functions has been studied in R ef. 19,20,21 . From R ef. 21 , the asymptotic forms of correlation functions for < 1 and large n are

$$p^{x}(n) n \frac{1-2}{2} n$$
 (3)

$$p^{y}(n) n \frac{3=2}{2} n$$
 (4)

$$p^{z}(n) n^{2} \frac{2n}{2}$$
 (5)

$$S(i;j) = Tr \log :$$
 (2)

with

$$_{2} = \frac{1}{1} \frac{p}{1} \frac{1}{1} \frac{1}{1} \frac{2}{1} \frac{1}{1} \frac{2}{1} \frac{1}{1} \frac{2}{1} \frac{1}{1} \frac{1}{$$

In the limit of ! 1, we have $_2$! . Near the critical point $_c = 1$, $_2$ 1 + (1)= to the rst order of 1. Since p^y and p^z vanish faster than p^x as n goes to

in nity, it is safe to set them to zero for large enough n. The eigenvalues of the reduced density matrix are thus

$$_{1,2} = 1 M^2 p^x (n) = 4$$
 (7)

$$_{3;4} = 1 + M^2 \xrightarrow{P} \overline{4M^2 + [p^x(n)]^2} = 4:$$
 (8)

It follows that

S(n) S(1) /
$$[p^{x}(n)]^{2}$$
 / n⁻¹eⁿ⁼ (9)

where the entanglem ent length $_{\rm E}$ is given by

$$_{\rm E} = \frac{=2}{1}$$
: (10)

Eq.(9) directly relates the entanglem ent to the correlation function. The expression Eq.(9) is essentially a Taylor expansion of S (n) in term softhe correlation functions and thus holds as long as the correlation functions are small, i.e., when n is longer than the correlation length. In Fig.2 (a), we compare the exact results of S (n) and the scaling relation given by Eq.(9) for = 0.9. The plot of $\ln(S(n) - S(1))$ vsn for = 0.9 con m s the entanglem ent length given by Eq.(10) directly. It is interesting to notice that $_{\rm E}$ is directly related to the correlation length. The critical exponent = 1 is also independent of the anisotropy , in agreem ent with the universality hypothesis. Similarly, from the asymptotic form s for > 11) 1 given in Fig.1 of Ref.²¹, we again obtain $_{\rm E}$ / (with critical exponent = 1. Eq.(10) suggests that the entanglem ent length diverges at the critical point = 1 and the two-point entanglem ent should approach S (1) through a power law. We shall now dem onstrate that this is indeed the case. For = 1 and large n, we have²¹

$$p^{x}(n) / n^{1=4}$$
 (11)

$$p^{y}(n) / n^{9=4}$$
 (12)

$$p^{z}(n) / n^{2}$$
: (13)

The two-point entanglem ent can be shown to follow

$$S(n) S(1) / n^{1=2};$$
 (14)

where the exponent 1=2 is related to the anomalous dimension of ^x. In Fig.2 (b), we compare the exact results of S (n) and the scaling relation given by Eq.(9) for = 1. The plot of ln (S (n) S (1)) vs ln n for = 0.9 con rm s the exponent 1=2 in the scaling law Eq.(4) directly.

We thus arrive at the main result of this work. The two-point entanglem ent S (n) contains a length scale, the

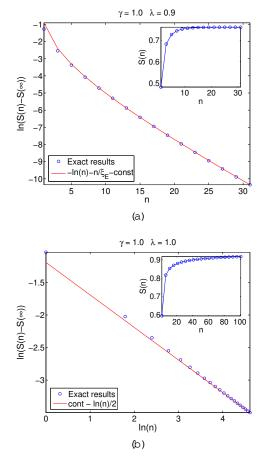


FIG. 2: (a) The comparison between exact results of S (n) for = 0.9 and Eq.(9) and Eq.(10). The ln (S (n) S (1)) vs n plot directly con m s the entanglement length de ned in Eq.(10). Inset is the plot of S (n) as a function of n. (b) The comparison of S (n) for = 1 and Eq.(14). The plot of ln (S (n) S (1)) vs ln n for = 0.9 con m s the exponent 1=2 in the scaling law Eq.(14) directly. Inset is the plot of S (n) vs n.

entanglement length $_{\rm E}$ that agrees with the correlation length.For 0 <1, S (n) reaches S (1) exponentially over the length scale E. E diverges as approaches the critical value $_{c} = 1$ with an exponent = 1. At = 1, S (n) follows a power law given by Eq.(14) with an exponent 1=2. Therefore, the two-point entanglem ent bears the same dom inating long range physics about the phase transition as correlation functions do. This is not surprising since the reduced density matrix and consequently the two-point entanglem ent S (n) are sm ooth functions of correlation functions. We also notice that the entanglement length $_{\rm E}$ de ned in this work is closely related to the one de ned in Ref.², where it is de ned as the measure of how fast the localizable entanglem ent between two separated spins decays as the distance increases. In a very crude model, as we mentioned previously, the two-point entanglem ent S (i; j) can be taken as an accumulation of entanglement. Only those spins that are entangled with one or both of i and j can contribute.

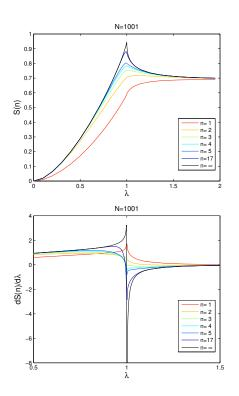


FIG.3: Top: S(n); bottom : dS(n)=d as functions of for di erent n. For nite n, the maximum of S does not correspond to a phase transition while sharp dip or peak in dS=ddoes. W hen n ! 1 the maximum of S shifts to the critical point and displays a -like anom aly. The anisotropy is set to 1 in this plot.

Therefore, through the study of the distance dependence of the two-point entanglement, we learn how the entanglem ent is shared out am ong spins. If the localizable entanglem ent attached to either spin decays exponentially with a length scale , one then expects S (n) increases as n increases but still shorter than $\$. A fler n >> S (n) stays at a constant as further separation no longer introduces extra localizable entanglem ent. How ever, the contribution of localizable entanglem ent to the two-point entanglem ent is in general not greater than the optim ized one de ned in Ref.². Thus, the two de nitions of entanglem ent length can be very di erent in som e cases. For instance, it has been shown that the decay length of localizable entanglement can be in nite in a gapped system²². In contrast, the entanglem ent length de ned in this work is expected to follow the correlation length which is nite.

To further explore the connection between two-point entanglement and quantum phase transition, we plot S (n) and dS (n)=d as functions of for di erent n in Fig.3. As shown previously^{6,17}, the maximum of S (n) for nite n does not signal a possible phase transition. The sharp peak (n = 1) or dip (n > 4) in dS= does correspond to a phase transition. M ore interestingly, when n increases, the maximum starts to shift towards the critical point and develops a -like cusp at the crit-

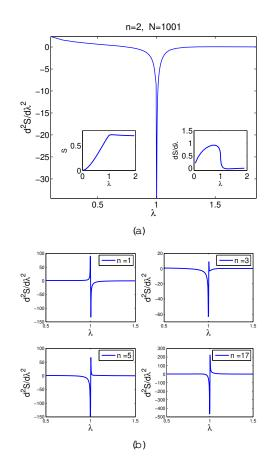


FIG. 4: (a) The second derivative of S (2) with respect to . This plot con m s the kink of S (2) near = 1, although the anomaly in this case is much weaker than S (1). Left inset is S and right inset is the rst derivative. (b) The second derivative of S (n) for n = 1;3;5;17. The non-analyticity near = 1 is evident in this plot.

ical point when n becomes in nity. Another interesting point is that as n increases, the anomaly becomes stronger and stronger as suggested by the larger and larger jds=d $j_{=}$. This is another evidence that the two-point entanglem ent catches the important long range physics near a phase transition. The short range twopoint entanglem ents also exhibit anom aly near the criticalpoint. In particular, the curve with n = 1 displays a peak at critical point while long range ones have a dip. For n = 2;3 the anomalies near the critical point are very weak showing crossover from strong peak of n = 1to strong dip for n > 4. W e also want to em phasize that S (2) is non-analyticity at = 1 although it is not as apparent as S (1) in the rst derivative plot. To show this, we plot the second derivative in Fig.4 (a), which con ms a kink near = 1. In Fig.4(b), we also plot the second derivative for di erent n. It is straightforward to see the non-analyticity near = 1 in this plot. With this plot, the di culty of identifying phase transition from n = 2;3 is circum vented. The entanglem ent S (1) involves the correlation function $h_{i}^{x} t_{i+1}^{x}$, which is coincidently the expectation value of the coupling term in

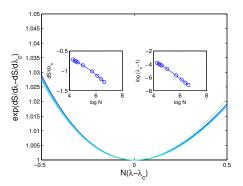


FIG.5: Finite size scaling of dS (7)=d with exponent = 1. The calculation was carried out for system sofdi erence sizes, varying from N = 61 to N = 601. Left inset: The rst derivative at $_{\rm c}$ (N) diverges logarithm ically; R ight inset: The position of the dip m oves tow and the true critical point $_{\rm c}$ = 1 as the system size N increases. Again, = 1 in this plot.

the H am iltonian¹⁷. This implies that the peak anomaly of dS (1)=d is dominated by short range interactions of the H am iltonian. One thus might expect that its predicting power of a possible phase transition is limited and depends on the details of interactions. On the other hand, we have argued that the non-analyticity in long range two-point entanglements is dominated by a diverging length scale $_{\rm E}$ and is expected to be universal.

Typical nite size scaling for dS (n)=d is shown in Fig.5. The data of dS (7)=d collapse onto a universal line for di erent sample sizes N and di erent coupling strength . The plot contains data from system size varying from N = 60 up to N = 701. The critical exponent extracted from the scaling is again = 1, in agreement with our previous discussion that the two-point entanglement S (n) contains the correct physics dom inated by a diverging length scale near the critical point. In the left inset of Fig.5, we also plot the dip value dS (7)=d c which diverges logarithm ically. The position of the dip m oves tow ard the true critical point c = 1 as the system size N increases. It has been shown recently that dS (1)=d also bears beautiful nite size scaling with exponent = $\frac{1}{7}^7$. We have also veri ed that sim ilar scaling law holds with

for = 0.5 in Fig.6. In summary, we study the two-point entanglement S (n) which measures the entanglement between two sec-

critical exponent = 1 when 0 < < 1 is considered.

As an example, we plot the nite size scaling of dS (3)=d

S (n) which m easures the entanglem ent between two separated degrees of freedom and the rest ones of the system . We introduce the entanglem ent length $_{\rm E}$ that m easures how fast the entanglem ent saturates as the distance increases. Two-point entanglem ent autom atically picks out the most dom inant non-analyticity of all possible two-point correlation functions. Consequently, its entanglem ent length $_{\rm E}$ agrees with the correlation length of the most dom inant correlation functions. The universality and nite size scaling of entanglem ent are also studied in a class of exactly solvable spin model.

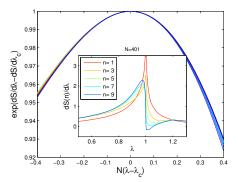


FIG.6: Finite size scaling for dS (3)=d with = 0.5. The size N varies from 61 up to 1001. Inset plots dS (n)=d for di erent n with N = 401.

W e would like to acknow ledge useful discussions with E.Fradkin and Y.W ang. This material is based upon work supported by the US.Department of Energy, Division of Materials Sciences under Award No.DEFG 02-91ER 45439, through the Frederick Seitz Materials Research Laboratory at the University of Illinois at Urbana-Cham paign.

N ote added: A fter the subm ission of this work, we notice an alternative and very sim ilar proposal? .

- ¹ S. Sachdev, Quantum Phase Transition (Cambridge University Press, Cambridge, 2000).
- ² J. Cardy, Scaling and Renormalization in Statistical Physics (Cambridge University Press, Cambridge, 1996).
- ³ M. Nielsen and I. Chuang, Quantum computation and quantum communication (Cambridge University Press, Cambridge, 2000).
- ⁴ M.C.A mesen, S.Bose, and V.Vedral, Phys.Rev.Lett. 87,017901 (2001).
- ⁵ K.M.O'Connor and W.K.W ootters, Phys. Rev. A 63, 052302 (2001).
- $^{\rm 6}$ A .O sterloh, L .A m ico, G .Falci, and R .Fazio, N ature 416,

608 (2002).

- ⁷ T.J.O sborne and M.A.Nielsen, Phys. Rev. A 66, 032110 (2002).
- ⁸ P.Zanardiand X.W ang, J.Phy.A 35, 7947 (2002).
- ⁹ S.Dusueland J.V idal, Phys. Rev. Lett. 93, 237204 (2004).
- ¹⁰ G.Vidal, J.I.Latome, E.Rico, and A.Kitaev, Phys. Rev. Lett. 90, 227902 (2003).
- ¹¹ G.Refael and J.E.Moore, Phys. Rev. Lett. 93, 260602 (2004).
- ¹² F.Verstraete, M. Popp, and J. I.C irac, Phys. Rev. Lett. 92, 027901 (2004).
- ¹³ L.W u, M. Sarandy, and D. Lidar, Phys. Rev. Lett. 93,

250404 (2004).

- ¹⁴ P.Zanardi, Phys. Rev. A 65, 042101 (2002).
- ¹⁵ S.J.Gu, S.S.Deng, Y.Q.Li, and H.Q.Lin, Phys. Rev. Lett. 93, 086402 (2004).
- ¹⁶ O. Legeza and J. Solyom, Phys. Rev. Lett. 96, 116401 (2006).
- ¹⁷ J.Cao, W.Lu, Q.Niu, and Y.W ang, cond-m at/0605460 (2006).
- ¹⁸ E. Lieb, T. Schultz, and D. M attis, Ann. Phys. 16, 407

(1961).

- ¹⁹ B.M.McCoy, Phys. Rev. 173, 531 (1968).
- ²⁰ P.P feuty, Ann. Phys. 57, 79 (1970).
- ²¹ E.Barouch and B.M. McCoy, Phys. Rev. A 3, 786 (1971).
- ²² F.Verstraete, M.A.Martin-Delgado, and J.I.Cirac, Phys. Rev.Lett. 92, 087201 (2004).
- ²³ Y.W ang, private com munication.