$G \cdot V idal^1$ 

<sup>1</sup>School of Physical Sciences, the University of Queensland, QLD 4072, Australia (D ated: A pril 15, 2024)

Invariance under translation is exploited to e ciently simulate one-dimensional quantum lattice systems in the limit of an in nite lattice. Both the computation of the ground state and the simulation of time evolution are considered.

PACS num bers:

Num erical renorm alization group (RG) m ethods obtained a rst remarkable success with W ilson's solution of the K ondo problem [1] and, ever since the irruption of W hite's density matrix renormalization group (DMRG) algorithm [2], are solidly established as the dominant computational approach to quantum lattice systems in one spatial dimension (1D) [3]. Recently, progress in our understanding of quantum entanglem ent has prompted a series of new developm ents [4, 5, 6, 7, 8, 9] that extend the domain of RG methods in two main directions. On the one hand, still in the context of 1D lattice system s, the time-evolving block decimation algorithm (TEBD) allows for the simulation of time evolution [4]. On the other, Verstraete and C irac [5] have introduced projected entangled-pair states (PEPS) to address the simulation of quantum lattice systems in two and higher spatial dimensions.

In this work we propose an algorithm, based on TEBD, to simulate 1D quantum lattice systems in the therm odynam ic lim it. Bulk properties of matter are best studied in an in nite system, where they are not contam inated by nite-size corrections or boundary e ects. However, for most algorithms the cost of a simulation grows with the system size, and the therm odynam ic lim it can only be reached by extrapolating results for increasingly large system s. Here we exploit two facts, namely invariance under translations of the system and parallelizability of local updates in TEBD, to obtain a noticeably sim ple and fast algorithm, referred to as in nite TEBD or iTEBD, to simulate in nite systems directly, without resorting to costly, less accurate extrapolations. W e describe the ITEBD algorithm and test its perform ance by computing the ground state and time evolution for a quantum spin chain in the therm odynam ic lim it. In addition to o ering a very competitive alternative to DMRG for in nite system s, iTEBD plays a key role in entanglem ent renormalization techniques [10] and in the extension of PEPS [5] to in nite 2D lattices [11].

W e consider an in nite array of sites in 1D, where each site r, r 2 Z, is described by a complex vector space  $V^{[r]} = C^{d}$  of nite dimension d. Let vector j i,

denote a pure state of the lattice and operator H,

$$H = h^{[r;r+1]};$$
(2)

a H am iltonian with nearest neighbor interactions, and let j i and H be invariant under shifts by one lattice site [12]. G iven an initial state j  $_0$  i, our goal is to simulate an evolution according to H, both in realtime

$$j_t = \exp(iHt)j_0i;$$
 (3)

and in imaginary time [13],

$$j \quad i = \frac{\exp(H)j_0i}{\ker(H)j_0ik}:$$
(4)

The TEBD algorithm represents j i through a matrix product state (M P S) [14]. See [4] for details on this structure, that we brie y review for an in nite 1D lattice. Let [C r] and [r+1B] denote the sem i-in nite sublattices made of sites f 1; ;rg and fr+1; ;1 g. If the Schm idt decom position of j i according to this bipartition reads

$$j i = \begin{cases} X & & \\ & [r] j & [C r] i & j & [r+1B] i; \\ & & = 1 \end{cases}$$
(5)

where we assume the Schmidt rank to be nite, then the spectral decomposition of the reduced density matrices for [Cr] and [r + 1B] are

$$\mathbf{C}^{[\mathbf{r}]} = \begin{bmatrix} X \\ (\mathbf{f}^{[\mathbf{r}]})^2 \mathbf{j} \end{bmatrix}^{[\mathbf{C}^{\mathbf{r}}]} \mathbf{h}^{[\mathbf{C}^{\mathbf{r}}]} \mathbf{j}$$
(6)

$$\sum_{[r+1B]}^{[r+1B]} = \sum_{i=1}^{X} (\sum_{[r]}^{[r]})^2 j^{[r+1B]} h^{[r+1B]} j;$$
 (7)

We use a three-index tensor <sup>[r]</sup> to relate the Schmidt bases for two left (respectively right) sublattices:

$$j^{[C r+1]}i = \begin{array}{ccc} X & X^{d} & {}_{[r] \ i}r+1] \ j & {}_{[C r]}iji^{[r+1]}i; \quad (8) \\ & = 1 \ i = 1 \\ j^{[rB]}i = \begin{array}{ccc} X & X^{d} & \\ & & i \\ & & i \end{array} \begin{array}{c} [r+1] \ [r+1] \ ji^{[r]}ij & {}_{[r+1B]}i: \quad (9) \\ & & i \end{array}$$

In particular, j i can be expanded in the local basis

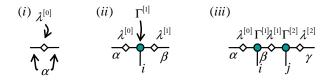


FIG.1: Diagram matic representation of several decom positions of j i in term s of a network of tensors, see [8] for more details. Each led circle represents a tensor and each edge represents an index, such as or i. Hanging from an open side of an edge there is an (om itted) orthonorm albasis, such as j <sup>[C 0]</sup> i or ji<sup>[1]</sup> i. An empty diam ond on top of an edge represents a set of weights (Schmidt coe cients) for the corresponding index. (i) Schmidt decom position, Eq. (5), according to sem i-in nite sublattices [C 0] and [IB]. The bases j <sup>[C 0]</sup> i and j <sup>[IB]</sup> i are linked through index with weights <sup>[0]</sup>. (ii) Expansion of j i in term s of the Schmidt bases for the sem i-in nite sublattices [C 0] and [2B] and an orthonorm al basis for site 1, see Eq. (10). (iii) Expansion of j i in term s of orthonorm al sets of vectors for sublattices [C 0] and [B] and sites 1 and 2.

 $j^{[r]}$  i for site r and in terms of [r] [r+1] [r+1] as

$$j i = \begin{array}{ccc} X & X^{d} & & \\ j i = & & & \\ & & i & \\ & & i & \\ & & & i & \end{array} j \stackrel{[C r]}{=} i j i \stackrel{[r+1B]}{=} i; \quad (10)$$

or for sites fr; r+ 1g in term sof [r] [r+1] [r+2] [r+2], and so on, see Fig.(1). We also recall that in the TEBD algorithm the evolution operator exp( iH t) in Eq.  $\beta$ ) is expanded through a Suzuki-Trotter decomposition [15] as a sequence of sm all two-site gates

$$U^{[r;r+1]} \exp(ih^{[r;r+1]}t); t 1; (11)$$

which we arrange into gates  $U^{AB}$  and  $U^{BA}$ ,

$$U^{AB} \qquad \begin{array}{c} O \\ U^{[2r;2r+1]}; \\ r^{2Z} \\ \end{array} \qquad \begin{array}{c} U^{[2r]} & U^{BA} \\ U^{[2r]}; \\ r^{2Z} \\ \end{array} \qquad \begin{array}{c} O \\ U^{[2r]}; \\ r^{2Z} \\ \end{array} \qquad (12)$$

Because state j i is shift invariant, it could be represented with a MPS where <sup>[r]</sup> and <sup>[r]</sup> are independent of r. However, we will partially break translational symmetry to simulate the action of gates (12) on j i. A coordingly, we choose a MPS of the form

$$[2r] = A;$$
  $[2r] = A;$   
 $[2r+1] = B;$   $[2r+1] = B;$  r 2 Z: (13)

As in the nite n case [4], the simulation of the time evolution, see Eq. (3), is achieved by updating the MPS so as to account for the repeated application of gates  $U^{AB}$ and  $U^{BA}$  on j i. But for n = 1, the action of the gates preserve the invariance of the evolved state under shifts by two sites, see Fig. (2), and only tensors  $^{A}$ ;  $^{B}$ ;  $^{A}$ and  $^{B}$  need to be updated { a task that is achieved through simple matrix manipulations, see Fig. (3). In other words, whereas for n sites the TEBD algorithm

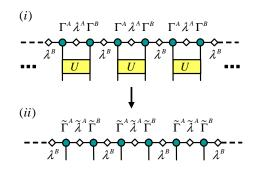


FIG. 2: Two diagram m atical representations (see also Fig. (1) and ref. [8]) for state  $U^{AB}$  j i: (i) tensor network representation containing both an MPS for j i and two-site gates U acting on each pair of sites f2r;2r + 1g, 8r 2 Z; (ii) new MPS for  $U^{AB}$  j i. Notice that both structures are invariant under shifts by two lattice sites and are com pletely speci ed by a sm all num ber of tensors, in spite of the fact that they represent a state of an in nite 1D lattice.

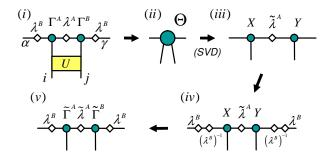


FIG.3: In order to update the MPS after gate U has been applied, see Fig. (2), we rst contract the tensor network (i) into a single tensor  $_{ij}$  (ii). We then compute the singular value decomposition of according to the index bipartition [i]: [j], namely =  $\sum X_{[i]} \stackrel{\text{A}}{} Y_{[j]}$  as in (iii). We introduce <sup>B</sup> back into the network (iv) and form tensors  $\stackrel{\text{A}}{}$  and  $\stackrel{\text{B}}{} \stackrel{\text{I}}{}$  in (iv) by attaching to X and Y the inverse of the Schm idt coe cients <sup>B</sup>. All such matrix manipulations are achieved with O (d<sup>2</sup>) space and O (d<sup>3</sup>) and need to be perform ed only once in order to update the MPS for the whole in nite chain.

requires O (nd <sup>2</sup>) space to store an MPS and O (nd<sup>3</sup> <sup>3</sup>) time to simulate a small evolution exp( iH t) 4], for n = 1 sites the iTEBD requires computational space and time that scale just as O (d<sup>2</sup> <sup>2</sup>) and O (d<sup>3</sup> <sup>3</sup>). Key to such dram atic cost reduction by a factor n is the fact that, in contrast to other approaches [6], we use a MPS based on the Schmidt decomposition, allowing for a parallelized, local update of tensors and .

Finally, evolution in imaginary time, Eq. (4), is also simulated with iTEBD by simply replacing the two-site unitary gates exp( ih t) in Eq. (1) with non-unitary gates exp( h), 16].

We have tested the perform ance of iTEBD by com puting the ground state and by simulating time evolution for the 1D quantum Ising chain with transverse magnetic

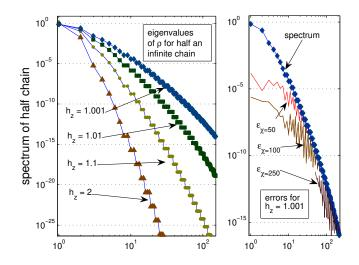


FIG. 4: Left: spectrum  $p = ()^2$  of the density matrix for half of the in nite chain, see Eq. (6), for di erent values of the magnetic eld  $h_z$ . For  $h_z$  1 the eigenvalues p decay very fast with . As  $h_z$  approaches the critical value  $h_z = 1$ , the decay is less pronounced and the computation of the spectrum becomes more demanding. Right: how ever, for  $h_z = 1:001$  we still obtain the 50, 100 and 250 rst eigenvalues with remarkable accuracy, the error on p being typically several orders of magnitude smaller that its value.

eld, as de ned by the Ham iltonian

$$H = \frac{X}{x^{2} Z} \left( \begin{array}{c} [r] & [r+1] \\ x & x \end{array} + h_{z} & [r] \\ h_{z} \end{array} \right):$$
(14)

This model is exactly solvable [17], allowing for a direct comparison of num erical results with the exact solution.

Firstly, by simulating an evolution in imaginary time, Eq. (4), we have obtained an approximate MPS representation of the ground state  $j_{g}i$  for several values of  $h_z$  1. We assess the accuracy of the result by focussing on the following: (i) the spectrum  $p = ({}^{[r]})^2$  of the reduced density matrix for half the in nite lattice, Eq. (6), which characterizes entanglement accross the boundary of two halves of the chain; and (ii) the two-point correlator

$$C_{2}(\mathbf{r}) \quad h_{g}j_{z}^{[0]} \sum_{z}^{[r]}j_{g}i \quad (h_{g}j_{z}^{[0]}j_{g}i)^{2};$$
 (15)

which quanti es the strength of correlations between two spins that are r lattice sites apart.

In both cases, we obtain quantitative agreement with the exact solution up to several signi cant digits, see Figs. (4) and (5). Computing the ground state  $j_{gi}$  is particularly fast and accurate for large values of  $h_z$ (say  $h_z$  1:1) and, as expected, becomes more resource intensive as  $h_z$  approaches the critical value  $h_z = 1$  [19]. We nd, however, that for values very close to the critical point, such as  $h_z = 1$ :001, we still obtain accurate

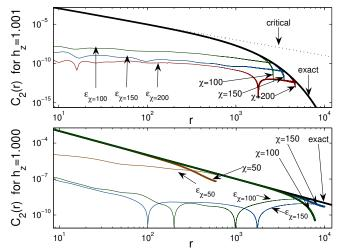


FIG.5: Two point correlator  $C_2$  (r) of Eq. (15). Up: for  $h_z = 1:001$ , when the distance r between spins is up to several hundred sites,  $C_2$  (r) seem s to decay as a power law (as in the critical case) but for r of the order of 1000 the exponential character of the decay becomes manifest. Down: even though iTEBD is unable to properly reproduce the spectrum p of half an in nite chain at criticality,  $h_z = 1$ , (see Fig. (4)), we still obtain a very accurate approximation to the correlator  $C_2$  (r) when r is of the order of several thousands of spins.

approximations to the half-chain spectrum fp g and the correlator  $C_2$  (r) through a ordable simulations, see Fig. (5). And, most remarkably, reliable results for  $C_2$  (r) are obtained even at the critical point  $h_z = 1$  by using a MPS with a reasonably small , in spite of the fact that such a MPS is no longer able to reproduce fp g.

Secondly, by switching to real time, we have simulated the evolution of the in nite system, prepared in the ground state of H in Eq. (14) for  $h_z = 10$ , when the magnetic eld is abruptly modiled from its initial value to  $h_z^0 = 3$ . Fig. (6) shows the evolution in time of the magnetization

$$m_z(t) h_g j_z^{[1]} j_g i;$$
 (16)

which after several oscillations becomes stable at some value di erent from the initial one.

Sum m arizing, with m odest computational resources the iTEBD is able to analyze an in nite 1D system, near to and at a quantum critical point, for which it obtained accurate results for quantities involving up to several thousands of sites. C om parable results with previous approaches [2, 4, 6] would require computations that are, to the best of our know ledge, una ordable. Indeed, simulating a 1D lattice of, say, n = 10;000 sites, would have a time and m em ory cost proportional to n, and would still include O (1=n) errors due to the nite size of the system, in addition to m ore in portant deviations near the boundaries of the lattice.

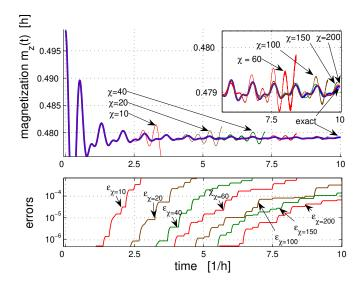


FIG.6: Simulation of the evolution in time of  $m_z$  (t) in Eq. (16). The in nite chain is initially in the ground state of H with  $h_z = 10$ . At t = 0 the magnetic eld is changed to  $h_z = 3$ . Up: the magnetization, originally at a value  $m_z$  (0) 0:5, oscillates in time until it stabilizes around a lower value  $m_z$  (1) 0:48. By considering increasingly large values of we are able to simulate the evolution of  $m_z$  (t) for long times with remarkable accuracy.

W ork in progress considers a range of applications of the iTEBD, including the characterization of quantum critical points and cross-over between quantum phases, and the study of the response of 1D systems to external probes. O riginally developed to help in the context of entanglem ent renorm alization [10], them ethod is also the key to extend 2D PEPS [5] to in nite systems [11].

The author acknow ledges support from the Australian Research Council through a Federation Fellow ship.

- [2] S.R.W hite, Phys. Rev. Lett. 69, 2863 (1992), Phys. Rev.B 48, 10345 (1993).
- [3] U. Schollwoeck, Rev. Mod. Phys. 77, 259 (2005), cond-m at/0409292.
- [4] G. Vidal, Phys. Rev. Lett. 91, 147902 (2003), quant-ph/0301063; ibid. Phys. Rev. Lett. 93, 040502 (2004), quant-ph/0310089. S. R. W hite and A. E. Feiguin, Phys. Rev. Lett. 93, 076401 (2004). A. J. Daley et al, J. Stat. M ech.: Theor. Exp. (2004) P04005, cond-m at/0403313.
- [5] F. Verstraete, J.I. Cirac, cond-m at/0407066.
- [6] F. Verstraete, J. J. G arcia-R ipoll, J. I. C irac, Phys. Rev. Lett. 93, 207204 (2004), cond-m at/0406426. B. Paredes, F. Verstraete, J. I. C irac, cond-m at/0505288; F. Verstraete, D. Porras, J. I. C irac Phys. Rev. Lett. 93, 227205 (2004); D. Porras, F. Verstraete, J. I. C irac, cond-m at/0504717;

- [7] M. Zwolak, G. Vidal, Phys. Rev. Lett. 93, 207205 (2004), cond-m at/0406440.
- [8] Y.Y.Shi, L.M. Duan and G.Vidal, quant-ph/0511070.
- [9] T. O sborne, quant-ph/0601019; ibid. quant-ph/0603137; ibid. cond-m at/0605194.
- [10] G.Vidal, cond-m at/0512165; quant-ph/0610099.
- [11] J. Jordan et al, in preparation.
- [12] Simple extensions of the algorithm include: (i) interactions h<sup>[r;s]</sup> with longer range, jr sj> 1, (ii) interactions involving m ore than just two sites (e.g. h<sup>[r;s;t:::]</sup>), (iii) time-dependent ham iltonians and (iv) systems invariant under shifts by m sites, with m > 1.
- [13] For a nite lattice with n sites and a ham iltonian H with gap > 0, simulating imaginary time evolution as in Eq. (4) for large yields a good approximation j i to the ground state j giofH, since one can show that

$$h j_g ij > 1 \quad O\left(\frac{e^2}{2}\right); \quad h_0 j_g ij; \quad (17)$$

Notice that Eq. (17) may become smeaningless in the limit n ! 1, where typically ! 0, or for a gapless ham iltonian, = 0. Here we will not provide a justi - cation for the validity of TEBD, as a method to approximate  $j_{gi}$ , in the n ! 1 and/or = 0 regimes, but refer instead to successful benchmark calculations.

- [14] M. Fannes, B. Nachtergaele and R. F. Wemer, Comm. Math.Phys.144, 3 (1992), pp.443–490. S. Ostlund and S. Rommer, Phys. Rev. Lett. 75, 19 (1995), pp.3537.
- [15] M. Suzuki, Phys. Lett. A 146, 6 (1990) 319–323; J.M ath Phys. 32, 2 (1991) 400–407. For third and forth order expansions see also A.T. Somborger and E.D. Stewart, quant-ph/9809009.
- [16] Non-unitary gates destroy the Schm idt decom position and a parallelized, local update of tensors (13) should no longer be possible. For sm all , how ever, gate exp( h ) is close to the identity, and proceeding with a local update introduces only sm all errors that vanish as ! 0. An accurate MPS for the ground state j<sub>g</sub>i is then achieved by simulating in aginary time evolution with decreasingly sm all values of .
- [17] P.Pfeuty, Ann.Phys.57 (1970) 79.E.Barouch and B. M.McCoy, Phys.Rev.A 3 (1971) 786-804.
- [18] G. Vidal, J.I. Latome, E. Rico, A. Kitaev, Phys. Rev. Lett. 90 (2003) 227902, quant-ph/0211074. B.-Q Jin, V E Korepin, J Stat. Phys. 116, 79-95 (2004). P. Calabrese and J. Cardy, J. Stat. Mech. 0406 (2004) P002.
- [19] The simulations were performed using matlab code in a laptop with a 2 GHz processor and 1 GB of RAM. An approximation to the ground state of H in Eq. (14) was computed through an evolution in imaginary time until convergence of the spectrum fp g.W e used a fourth order Suzuki-Trotter expansion [15], with decreasing values of 2 f0:1;0:01;0:001; g.For h:l with = 50, convergence of the spectrum was achieved after just a few seconds, whereas the case  $h_z = 1:01$  with = 100 required a few minutes and the case  $h_z = 1:01$  with = 200 required a few hours. At criticality,  $h_z = 1$  and = 150, no convergence of the spectrum was achieved
  - after a few days. However, just after a few hours, the resulting M PS was able to accurately reproduce the correlator  $C_2$  (r) for r 5000 sites.

<sup>[1]</sup> K.W ilson, Phys. Rev. B 4 3184 (1971).