### First-order phase transitions in superconducting lm s: A Euclidean model

C.A. Linhares

Instituto de F sica, Universidade do Estado do Rio de Janeiro, Rua Sao Francisco Xavier, 524, 20559-900 Rio de Janeiro, RJ, Brazil

> A P.C. Malbouisson, Y W . Milla and I. Roditi Centro Brasileiro de Pesquisas F sicas, Rua Dr. Xavier Sigaud, 150, 22290-180 Rio de Janeiro, RJ, Brazil

In the context of the G inzburg{Landau theory for critical phenom ena, we consider the Euclidean  $^4$  +  $^6$  m odel bounded by two parallel planes, a distance L separating them. This is supposed to describe a sample of a superconducting material undergoing a rst-order phase transition. We are able to determ ine the dependence of the transition temperature  $T_c$  for the system as a function of L.We show that  $T_c$  (L) is a concave function of L, in qualitative accordance with some experimental results. The form of this function is rather di erent from the corresponding one for a second-order transition.

PACS number(s): 03.70.+ k, 11.10.-z

I. IN TRODUCTION

In the last few decades, a large amount of work has been done on the Ginzburg [Landau phenom enological approach to critical phenom ena. An account on the state of the subject and related topics can be found, for instance, in Refs. [1, 2, 3, 4, 5, 6, 7, 8, 9, 10]. Questions concerning the existence of phase transitions m ay also be raised if one considers the behavior of eld theories as a function of spatial boundaries. The existence of phase transitions would be in this case associated to some spatial param eters describing the breaking of translational invariance, for instance, the distance L between planes bounding the system . A nalyses of this type have been recently perform ed [11, 12, 13]. In particular, if one considers the G inzburg {Landau m odel con ned between two parallel planes, which is assumed to describe a lm of som e m aterial, the question of how the critical tem perature depends on the lm thickness L can be raised.

Studies on eld theory applied to bounded systems have been done in the literature for a long time. In particular, an analysis of the renorm alization group in nitesize geom etries can be found in [14, 15]. These have been perform ed to take into account boundary e ects on scaling laws. In another related topic of investigation, there are system s that present dom ain walls as defects, created for instance in the process of crystal grow th by som e prepared circum stances. At the level of e ective eld theories, in many cases, this can be modeled by considering a Dirac ferm ionic eld whose mass changes sign as it crosses the defect, meaning that the dom ain wall plays the role of a critical boundary separating two di erent states of the system [16, 17]. Under the assumption that inform ation about general features of the behavior of system s undergoing phase transitions in absence of external in uences (like magnetic elds) can be obtained in the approximation which neglects gauge eld contributions

in the G inzburg {Landau m odel, investigations have been done with an approach di erent from the renorm alization group analysis. The system con ned between two parallel planes has been considered and using the form alism developed in Refs. [11, 12, 13], the way in which the criticaltern perature is a ected by the presence of boundaries has been investigated. In particular, a study has been done on how the critical tem perature  $T_c$  of a superconducting Im depends on its thickness L [13, 18, 19]. In the present paper we perform a further step, by considering in the same context an extended model, which besides the quartic eld self-interaction, a sextic one is also present. It is well known that those interactions, taken together, lead to a renorm alizable quantum eld theory in three dimensions and which is supposed to describe rst-order phase transitions.

W e consider, as in previous publications, that the system is a slab of a material of thickness L, the behavior of which in the critical region is to be derived from a quantum eld theory calculation of the dependence of the renorm alized m ass parameter on L. We start from the e ective potential, which is related to the renorm alized m ass through a renorm alization condition. This condition, how ever, reduces considerably the number of relevant Feynm an diagram s contributing to the mass renormalization, if one wishes to be restricted to rst-order terms in both coupling constants. In fact, just two diagrams need to be considered in this approximation: a tadpole graph with the 4 coupling (1 loop) and a shoestring" graph with the <sup>6</sup> coupling (2 loops) (see Fig.1). No diagram with both couplings occur. The Ldependence appears from the treatment of the loop integrals, as the material is con ned between two planes a distance L apart from one another. W e therefore take the space dimension orthogonal to the planes as nite, the other two being otherwise in nite. This dimension of nite extent is treated in the momentum space using the formalism of Ref. [12].

The paper is organized as follows. In Section II, we present the model and the description of a bounded system through an adaptation of the M atsubara form alism suited for our purposes. The contributions from the two relevant Feynm an diagram s to the elective potential are established, as well as an expression showing the L-dependence of the critical tem perature. In Section III, as we wish to compare our theoretical result with some experimental data, we need institute on the analogous derivation made by G orkov for the  $^4$  constant. The comparison with m easurem ents is discussed in Section IV . Finally, in Section V we present our conclusions.

# II. THE EFFECTIVE POTENTIAL IN THE GINZBURG {LANDAU MODEL

W e start by stating the G inzburg{Landau H am iltonian density in a Euclidean D -dimensional space, now including both <sup>4</sup> and <sup>6</sup> interactions, in the absence of external elds, given by (in natural units,  $h = c = k_B = 1$ ),

$$H = \frac{1}{2} jr' j^{2} + \frac{1}{2} m_{0}^{2} j' j^{2} - \frac{1}{4} j' j^{4} + \frac{1}{6} j' j^{6}; \quad (1)$$

where we are taking the approximation in which > 0and > 0 are the renorm alized quartic and sextic selfcoupling constants. Near criticality, the bare mass is given by  $m_0^2 = (T = T_0 \quad 1)$ , with > 0 and  $T_0$  being a parameter with the dimension of temperature. Recall that the critical tem perature for a rst-order transition described by the ham iltonian above is higher than  $T_0$ [20]. This will be explicitly stated in Eq. (21) below. We consider the system con ned between two parallel planes, norm al to the x-axis, a distance L apart from one another and use Cartesian coordinates r = (x;z), where z is a (D 1)-dimensional vector, with correspond $ingmomenta k = (k_x;q);q being a (D)$ 1)-dimensional vector in m om enta space. The generating functional of Schwinger functions is written in the form

with the eld '(x;z) satisfying the condition of con nement along the x-axis, '(x 0;z) = '(x L;z) = const. Then the eld should have a mixed series-integral Fourier representation of the form

$$\mathbf{x}^{i} = \begin{bmatrix} x^{i} & Z \\ C_{n} & d^{D-1} q b(q) e^{i!_{n} x i q z} \sim (!_{n};q); \\ n=1 \end{bmatrix}$$
(3)

where  $!_n = 2$  n=L and the coe cients  $c_n$  and b(q) correspond respectively to the Fourier series representation over x and to the Fourier integral representation over the (D 1)-dimensional z-space. The above conditions

of con nem ent of the x-dependence of the eld to a segment of length L allow us to proceed, with respect to the x-coordinate, in a manner analogous as is done in the imaginary-time M atsubara form alism in eld theory and, accordingly, the Feynman rules should be modi ed following the prescription

<sup>Z</sup> 
$$\frac{dk_x}{2}$$
 !  $\frac{1}{L}$   $\frac{X^{i}}{n=1}$ ;  $k_x$  !  $\frac{2n}{L}$  !  $n$ : (4)

We emphasize, however, that we are considering an Euclidean eld theory in D purely spatial dimensions, so we are not working in the framework of nite-temperature eld theory. Here, the temperature is introduced in the mass term of the Ham iltonian by means of the usual G inzburg{Landau prescription.

To continue, we use som e one-loop results described in [11, 12, 21], adapted to our present situation. These results have been obtained by the concurrent use of dim ensional and zeta-function analytic regularizations, to evaluate form ally the integral over the continuous m om enta and the sum m ation over the frequencies ! n . W e get sum s of polar (L-independent) terms plus L-dependent analytic corrections. Renorm alized quantities are obtained by subtraction of the divergent (polar) terms appearing in the quantities obtained by application of the modi ed Feynm an rules and dimensional regularization form ulas. These polar terms are proportional to -functions having the dimension D in the argument and correspond to the introduction of counterterm s in the original H am iltonian density. In order to have a coherent procedure in any dimension, those subtractions should be performed even for those values of the dimension D for which no poles are present. In these cases a nite renorm alization is perform ed.

In principle, the e ective potential for system s with spontaneous symmetry breaking is obtained, following the Colem an {W einberg analysis [22], as an expansion in the num ber of loops in Feynm an diagram s. A coordingly, to the free propagator and to the no-loop (tree) diagram s for both couplings, radiative corrections are added, with increasing num ber of bops. Thus, at the 1-bop approximation, we get the in nite series of 1-loop diagram swith all num bers of insertions of the <sup>4</sup> vertex (two external legs in each vertex), plus the in nite series of 1-loop diagram s with all num bers of insertions of the <sup>6</sup> vertex (four external legs in each vertex), plus the in nite series of 1-loop diagram s with all kinds of mixed numbers of insertions of <sup>4</sup> and <sup>6</sup> vertices. A nalogously, we should include all those types of insertions in diagram s with 2 loops, etc. How ever, instead of undertaking this com putation, in our approximation we restrict ourselves to the lowest terms in the loop expansion. We recall that the gap equation we are seeking is given by the renorm alization condition in which the renorm alized squared m ass is de ned as the second derivative of the e ective potential U ( $'_0$ ) with respect to the classical eld  $'_0$ , taken at zero

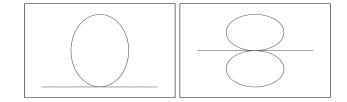


FIG.1: D iagram s contributing to the renorm alized m ass at lowest order in the coupling constants.

eld,

$$\frac{(e^2 U ('_0))}{(e'_0)^2} = m^2:$$
 (5)

W ithin our approximation, we do not need to take into account the renormalization conditions for the interaction coupling constants, i.e., they may be considered as already renormalized when they are written in the Ham iltonian. At the 1-bop approximation, the contribution of bops with only <sup>4</sup> vertices to the elective potential is obtained directly from [12], as an adaptation of the C oleman {W einberg expression after compactication in one dimension,

$$U_{1}(;L) = {}^{D} p_{a} \frac{X^{a}}{2s} \frac{(1)^{s+1}}{2s} g_{1}^{s} g_{1}^{s}$$

In the above form ula, in order to deal with dimensionless quantities in the regularization procedure, we have introduced parameters  $c^2 = m^2=4^{2}2^2$ ,  $a = (L)^2$ ,  $g_1 = =16^{2}4^{D}$  and  $_0 = \prime_0 = D^{-2}1$ , where  $\prime_0$  is the normalized vacuum expectation value of the eld (the classical eld) and is a mass scale. The parameter s counts the number of vertices on the loop.

It is easily seen that only the s = 1 term contributes to the renorm alization condition (5). It corresponds to the tadpole diagram . It is then also clear that all <sup>6</sup>-vertex and mixed 4-and 6-vertex insertions on the 1-loop diagram s do not contribute w hen one com putes the second derivative of sim ilar expressions with respect to the eld at zero eld: only diagram swith two external legs should survive. This is impossible for a <sup>6</sup>-vertex insertion at the 1-loop approximation, therefore the rst contribution from the <sup>6</sup> coupling must come from a higher-order term in the loop expansion. Two-loop diagram swith two external legs and only <sup>4</sup> vertices are of second order in its coupling constant, and we neglect them , as well as all possible diagram s with vertices of mixed type. However, the 2-loop shoestring diagram, with only one  $^{6}$  vertex and two external legs is a rst-order (in ) contribution to the e ective potential, according to our renorm alization criterion.

Therefore the renorm alized mass is de ned at rst order in both coupling constants, by the contributions of radiative corrections from only two diagrams: the tadpole and the shoestring diagrams. The tadpole contribution reads (putting s = 1 in Eq. (6)),

$$U_{1}(_{0};L) = {}^{D} {}^{P} \frac{1}{a_{2}^{2}} g_{1} {}^{2} \int_{n=1}^{X^{1}} \frac{Z}{k^{2} + an^{2} + c^{2}} (7)$$

The integral on the D 1 non-com pacti ed m om entum variables is perform ed using the dim ensional regularization form ula

$$\frac{Z}{k^{2} + M} = \frac{1 \frac{d}{2} \frac{d}{d^{2}}}{M^{1} \frac{d}{d^{2}}};$$
(8)

for d = D 1, we obtain

$$U_{1}(_{0};L) = {}^{D} \frac{p}{a} \frac{}{2} g_{1} {}^{2}_{0} \frac{3}{2} \frac{D}{2}$$

$$\frac{x}{a} \frac{1}{(an^{2} + c^{2})^{(3 D)=2}}; \qquad (9)$$

The sum in the above expression may be recognized as one of the Epstein (Hurwitz zeta-functions,  $Z_1^{c^2} (\frac{3 D}{2};a)$ , which may be analytically continued to [23]

$$Z_{1}^{c^{2}}(;a) = \frac{2^{\frac{2+1}{2}} \frac{4-1}{2}}{P\overline{a}()} 2^{3=2} \frac{m}{2} \frac{12}{2} \frac{1}{2}$$

$$+ 2 \frac{x^{4}}{n=1} \frac{m}{2Ln} K_{1=2}(m nL);$$
(10)

where the K are Bessel functions of the third kind. The tadpole part of the elective potential is then

$$U_{1}(_{0};L) = \frac{D_{1}}{(2)^{D}=2} \frac{2}{2} \frac{D_{1}+1}{2} \frac{m}{2} \frac{D_{2}}{2} \frac{1}{2} \frac{D_{2}}{2} \frac{D_{2}}{2} \frac{1}{2} \frac{D_{2}}{2} \frac{D_{2$$

W e now turn to the 2-loop shoestring diagram contribution to the e ective potential, using again the Feynm an rule prescription for the com pacti ed dimension. It reads

$$U_{2}(;L) = {}^{2D} {}^{2} a \frac{1}{2} g_{2} {}^{2}_{0}$$

$$\frac{3}{2} {}^{D} {}^{(D-1)=2} Z_{1}^{c^{2}} \frac{3}{2} {}^{D};a {}^{2};$$
(12)

where  $g_2 = =128^{4} 6^{2D}$ . A fler subtraction of the polar term coming from the rst term of Eq. (10) we get

$$U_{1}^{(\text{Ren})}('_{0};L) = \frac{\binom{2}{0}}{4(2)^{D-2}} X^{\text{A}} \frac{\text{m}}{^{2}nL} K_{D=21} \text{(mnL)}$$
(13)

and

$$U_{2}^{(\text{R en)}}('_{0};L) = \frac{\binom{2}{0}}{4(2)^{D}} \frac{\overset{\text{w}}{X^{\text{d}}}}{\overset{\text{m}}{nL}} \frac{\overset{\text{D}=2}{1}}{\overset{\text{D}=2}{1}} K_{\text{D}=2} \underset{\text{m}}{1} (\text{m nL}) \overset{\text{O}}{:}$$
(14)

Thus the full renorm alized e ective potential is given by

$$U('_{0};L) = \frac{1}{2}m_{0}^{2} U_{0}^{2} + \frac{1}{4}U_{0}^{4} + \frac{1}{6}U_{0}^{6} + U_{1}^{(Ren)} + U_{2}^{(Ren)} : (15)$$

The renorm alized m ass with both contributions then satis es an L-dependent generalized Dyson{Schwinger equation,

$$m^{2}(L) = m_{0}^{2} \frac{X^{i}}{2(2)^{D-2}} \prod_{n=1}^{m} \frac{m}{nL} \sum_{n=2}^{D-2} (m nL) + \frac{4(2)^{D}}{\pi} \prod_{n=1}^{X^{i}} \frac{m}{nL} \sum_{n=2}^{D-2} (m nL) + \frac{4(2)^{D}}{\pi} \prod_{n=1}^{X^{i}} \frac{m}{nL} \sum_{n=2}^{D-2} (m nL) + \frac{4(2)^{D}}{\pi} \prod_{n=1}^{X^{i}} ($$

Thus, the e ective potential (15) is rew ritten in the form

$$U('_{0}) = \frac{1}{2}m^{2}(L)'_{0}^{2} - \frac{1}{4}'_{0}^{4} + \frac{1}{6}'_{0}^{6}; \qquad (17)$$

where it is assumed that ; > 0, a necessary condition for the existence of a rst-order phase transition associated to the potential (17). Then, a rst-order transition occurs when all the three minim a of the potential are  $2 \sin u$  taneously on the line U ( $'_0$ ) = 0. This gives the condition

$$m^{2}(L) = \frac{3^{2}}{16}$$
: (18)

Notice that the value m = 0 is excluded in the above condition, for it corresponds to a second-order transition. For D = 3, which is the physically interesting situation of the system con ned between two parallel planes em – bedded in a 3-dimensional Euclidean space, the Bessel functions entering in the above equations have an explicit form,  $K_{1=2}(z) = \frac{1}{2} e^{z} = 2z$ , which replaced in Eq.(16), performing the resulting sum, and reminding that  $m_0^2 = (T=T_0 - 1)$ , gives

$$m^{2}(L) = \frac{T}{T_{0}} + \frac{1}{8} \frac{1}{L} \ln (1 e^{m(L)L}) + \frac{h}{8(2)^{3}L^{2}} \ln (1 e^{m(L)L})^{\frac{1}{2}}:$$
(19)

In Eq.(18) m (L) m ay have any strictly positive value and this condition ensures that we are on a point on the criticalline for a rst-order phase transition. Then introducing the value of the m ass, Eq.(18), in Eq.(19), we obtain the critical tem perature

$$T_{c}(L) = T_{c} 1 \qquad 1 + \frac{3^{2}}{16} \qquad 1 \qquad p = \frac{p_{\frac{3^{2}}{16}L}}{8 \qquad L} \ln(1 \qquad e^{p_{\frac{3^{2}}{16}L}}) + \frac{p_{\frac{3^{2}}{16}L}}{64^{2} \ L^{2}} \ln(1 \qquad e^{p_{\frac{3^{2}}{16}L}}) \qquad 2^{\#}) \qquad (20)$$

where

$$T_c = T_0 \quad 1 + \frac{3}{16}$$
 (21)

is the bulk (L ! 1) critical temperature for the rstorder phase transition.

# III. PHENOMENOLOGICALEVALUATION OF THE CONSTANT

Our aim in this section is to generalize Gorkov's [24, 25, 26] microscopic derivation done for the '<sup>4</sup> m odel in order to include the additional interaction term '<sup>6</sup> in the free energy. Here, our interest is to determ ine the phenom enological constant as a function of the microscopic parameters of the material, in an analogous way as it has been done for the constant in the  $'^4$  m odel. Using G orkov's equations combined with the self-consistent gap condition [25] the free energy density m ay be written in term s of the gap energy (x) as

$$f() = N(0) \quad {}^{2}_{0}jr \quad j^{2} + \frac{T}{T_{0}} \quad 1 \quad j \quad j^{2} \\ + \frac{3 \; {}^{2}_{0}}{h^{2}v_{F}^{2}} j \quad j^{4} + \frac{1674 \; (5) \; {}^{4}_{0}}{147 h^{4}v_{F}^{4} \; {}^{2}(3)} j \quad j^{6} ;$$
(22)

where N (0) is the density of states at the Ferm isurface,  $_0$  is the coherence length,  $v_F$  the Ferm ivelocity, and (x) is the R iem ann zeta-function. N (0) and  $_0$  are given by

N (0) = 
$$\frac{1}{4^{-2}k_{\rm B}T_{\rm F}} \frac{p_{\rm F}}{h}^{-3}$$
; 0  $13\frac{hv_{\rm F}}{k_{\rm B}T_{\rm 0}}$ ; (23)

where  $T_F$  is the Ferm i temperature and  $k_B$  is Boltzm ann's constant.  $T_0$  is the temperature parameter introduced in Eq. (1) that can be obtained from the rst-order bulk critical temperature by m eans of Eq. (21). Introducing the order parameter  $' = \frac{p}{2N} \frac{1}{(0)}_{0}$  in Eq. (22) we obtain

$$f(') = \frac{1}{2}jr'\frac{p}{2} + \frac{1}{2\frac{p}{0}} \frac{T}{T_0} - 1 - j'\frac{p}{2} + \frac{3}{4h^2v_F^2 - \frac{p}{0}N(0)j'}\frac{q}{2} + \frac{1}{6}\frac{1674(5)}{196N(0)^2h^4v_F^4 - 2(3)\frac{p}{0}}j'\frac{q}{2} + \frac{1}{6}\frac{1}{6}\frac{1}{10}\frac{1}{6}\frac{1}{10}\frac{1}{6}\frac{1}{10}\frac{1}{6}\frac{1}{10}\frac{1}{6}\frac{1}{10}\frac{1}{6}\frac{1}{10}\frac{1}{6}\frac{1}{10}\frac{1}{6}\frac{1}{10}\frac{1}{6}\frac{1}{10}\frac{1}{6}\frac{1}{10}\frac{1}{6}\frac{1}{10}\frac{1}{6}\frac{1}{10}\frac{1}{6}\frac{1}{10}\frac{1}{6}\frac{1}{10}\frac{1}{6}\frac{1}{10}\frac{1}{6}\frac{1}{10}\frac{1}{6}\frac{1}{10}\frac{1}{10}\frac{1}{10}\frac{1}{10}\frac{1}{10}\frac{1}{10}\frac{1}{10}\frac{1}{10}\frac{1}{10}\frac{1}{10}\frac{1}{10}\frac{1}{10}\frac{1}{10}\frac{1}{10}\frac{1}{10}\frac{1}{10}\frac{1}{10}\frac{1}{10}\frac{1}{10}\frac{1}{10}\frac{1}{10}\frac{1}{10}\frac{1}{10}\frac{1}{10}\frac{1}{10}\frac{1}{10}\frac{1}{10}\frac{1}{10}\frac{1}{10}\frac{1}{10}\frac{1}{10}\frac{1}{10}\frac{1}{10}\frac{1}{10}\frac{1}{10}\frac{1}{10}\frac{1}{10}\frac{1}{10}\frac{1}{10}\frac{1}{10}\frac{1}{10}\frac{1}{10}\frac{1}{10}\frac{1}{10}\frac{1}{10}\frac{1}{10}\frac{1}{10}\frac{1}{10}\frac{1}{10}\frac{1}{10}\frac{1}{10}\frac{1}{10}\frac{1}{10}\frac{1}{10}\frac{1}{10}\frac{1}{10}\frac{1}{10}\frac{1}{10}\frac{1}{10}\frac{1}{10}\frac{1}{10}\frac{1}{10}\frac{1}{10}\frac{1}{10}\frac{1}{10}\frac{1}{10}\frac{1}{10}\frac{1}{10}\frac{1}{10}\frac{1}{10}\frac{1}{10}\frac{1}{10}\frac{1}{10}\frac{1}{10}\frac{1}{10}\frac{1}{10}\frac{1}{10}\frac{1}{10}\frac{1}{10}\frac{1}{10}\frac{1}{10}\frac{1}{10}\frac{1}{10}\frac{1}{10}\frac{1}{10}\frac{1}{10}\frac{1}{10}\frac{1}{10}\frac{1}{10}\frac{1}{10}\frac{1}{10}\frac{1}{10}\frac{1}{10}\frac{1}{10}\frac{1}{10}\frac{1}{10}\frac{1}{10}\frac{1}{10}\frac{1}{10}\frac{1}{10}\frac{1}{10}\frac{1}{10}\frac{1}{10}\frac{1}{10}\frac{1}{10}\frac{1}{10}\frac{1}{10}\frac{1}{10}\frac{1}{10}\frac{1}{10}\frac{1}{10}\frac{1}{10}\frac{1}{10}\frac{1}{10}\frac{1}{10}\frac{1}{10}\frac{1}{10}\frac{1}{10}\frac{1}{10}\frac{1}{10}\frac{1}{10}\frac{1}{10}\frac{1}{10}\frac{1}{10}\frac{1}{10}\frac{1}{10}\frac{1}{10}\frac{1}{10}\frac{1}{10}\frac{1}{10}\frac{1}{10}\frac{1}{10}\frac{1}{10}\frac{1}{10}\frac{1}{10}\frac{1}{10}\frac{1}{10}\frac{1}{10}\frac{1}{10}\frac{1}{10}\frac{1}{10}\frac{1}{10}\frac{1}{10}\frac{1}{10}\frac{1}{10}\frac{1}{10}\frac{1}{10}\frac{1}{10}\frac{1}{10}\frac{1}{10}\frac{1}{10}\frac{1}{10}\frac{1}{10}\frac{1}{10}\frac{1}{10}\frac{1}{10}\frac{1}{10}\frac{1}{10}\frac{1}{10}\frac{1}{10}\frac{1}{10}\frac{1}{10}\frac{1}{10}\frac{1}{10}\frac{1}{10}\frac{1}{10}\frac{1}{10}\frac{1}{10}\frac{1}{10}\frac{1}{10}\frac{1}{10}\frac$$

In order to be able to compare our results with some experimental observation, we should restore SI units (remember that so far we have used natural units,  $c=h=k_B=1$ ) [26]. In SI units, the exponent in the partition function (2) has a factor  $1{=}k_B\,T_0$ . Then, we must divide by  $k_B\,T$  the free energy density in Eq. (24). Moreover, we rescale the elds and coordinates by  $'_{new}=\overset{P}{\phantom{10}0}=k_B\,T_0'$  and  $x_{new}=x=_0$ , which gives the dimensionless energy density and, comparing with Eq. (1), we can identify the phenom enological dimensionless constants ,, and  $m_0,$  with =1 [26],

111:08 
$$\frac{T_0}{T_F}^2$$
; 0:04257 <sup>2</sup>;  $m_0^2 = \frac{T}{T_0}$  1:  
(25)

By replacing the above constants in Eq. (20), we get the critical temperature as a function of the lm thickness and in terms of m icroscopic tabulated parameters for speci c m aterials.

## IV. COMPARISON W ITH EXPERIMENTAL DATA

We remark that Gorkov's original derivation of the phenom enological constants is valid only for perfect crystals, where the electron mean free path 1 is in nite. However, we know that in many superconductors the attractive interaction between electrons (necessary for pairing) is brought about indirectly by the interaction between the electrons and the vibrating crystal lattice (the phonons). Considering that this interaction will be greater if we have in purities within the crystal lattice, consequently the electron mean free path is actually – nite. The G inzburg (Landau phenom enological constants

and and the coherence length are somehow related to the interaction of the electron pairs with the crystal lattice and the inpurities. A way of taking these facts into account preserving the form of the G inzburg {Landau free energy is to modify the intrinsic coherence length and the coupling constants. A ccordingly [26], \_0 !  $r^{1=2}$  \_0, !  $2r^{3=2}$  and !  $4r^3$ , where r 0:18R <sup>1</sup>, with R = \_0=1. Then, Eq. (20) becomes

$$T_{c}(L) = T_{c} (L) = T_{c} (L) = T_{c} (L) + \frac{3}{16} \int_{-1}^{2} \frac{2R}{0.18 + 8} \frac{0}{L} \ln (1 + e^{\frac{L}{0} \frac{p}{3} \frac{2}{16} \frac{R}{0.18}}) + \frac{4R^{2}}{0.18^{2} 32^{-2}} \frac{0}{L} \int_{-1}^{2} \ln (1 + e^{\frac{L}{0} \frac{p}{3} \frac{2}{16} \frac{R}{0.18}})^{2^{\#}}$$
(26)

W e consider that other e ects, such that of the substrate over which the superconductor lm is deposited, should be taken into account. In the context of our model, however, we are not able to describe such e ects at a m icroscopic level. W e therefore assume that they will be translated in changes on the values of the coupling constants and . So, we propose as an Ansatz the rescaling of the constants in the form ! a and !  $a^2$  . We may still combine both parameters R and a as r = aR. Eq. (26) is then written as

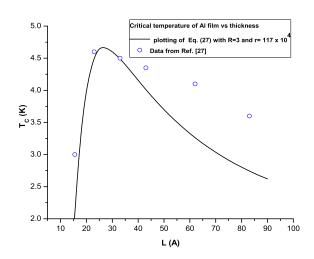


FIG.2: Critical temperature  $T_{\rm c}$  (K) as function of thickness L (A), from Eq.(27) and data from Ref. [27] for a superconducting lm made from alum inum .

In Fig. 2 we plot Eq. (27) to show the behavior of the transition temperature as a function of the thickness for a lm made from alum inum. The values for A lof the Ferm item perature and the bulk critical temperature are  $T_F = 13.53 \ 10^4$  K and  $T_c = 1.2$  K, respectively. We see from the gure that the critical temperature grows from zero at a nonnull minimal allowed lm thickness above the bulk transition temperature  $T_c$  as the thickness is enlarged, reaching a maximum and afferwards starting to decrease, going asymptotically to  $T_c$  as L ! 1. We also plot for comparison som e experimental data obtained from Ref. [27]. We see that our theoretical curve is in qualitatively good agreement with measurements, especially for thin lm s.

The experimental evidence showing that in some superconducting Im s the transition temperature is well above the bulk one has been reported in the literature since the 1950s and 60s [28, 29, 30, 31]. On the theoretical side, a formula for the transition temperature was written within BCS theory in terms of the electron-phonon coupling constant, the D ebye temperature and the C oulom b coupling constant [32]. This formula was used to explain observed increases in the critical tem – perature of thin composite Im s consisting of alternating layers of dissimilar m etals [29]. In Ref. [33] a m olecular-dynamic technique was applied to obtain the phonon frequency spectrum which led to the same results. M echanism s accounting for the sharp drop in  $T_c$  (L) for very

thin Im s were also discussed in Ref. [27]. The authors conclude that the most important in uence on  $T_c$  (L) was the interaction of the Im with the substrate, described by a model in Ref. [34].

It is interesting that in recent reports on copper oxide high-transition-temperature superconductors, the criticaltem perature depends on the number of layers of CuO<sub>2</sub> in a similar way as above: rst it rises with the number of layers and, after reaching a maximum value, then declines. See [35] and references therein.

This behavior may be contrasted with the one shown by the critical tem perature for a second-order transition. In this case, the critical tem perature increases m onotonically from zero, again corresponding to a nite minimal In thickness, going asymptotically to the bulk transition temperature as L ! 1. This is illustrated in Fig. 3, adapted from Ref. [36], with experim ental data from [37]. (Such behavior has also been experim entally found by som e other groups for a variety of transition-m etalm aterials, see R efs. [38, 39, 40].) Since in the present work a rst-order transition is explicitly assumed, it is tempting to infer that the transition described in the experiments of Ref. [27] is rst order. In other words, one could say that an experim entally observed behavior of the critical tem perature as a function of the lm thicknessm ay serve as a possible criterion to decide about the order of the superconductivity transition: a m onotonically increasing critical tem perature as L grows would indicate that the system undergoes a second-order transition, whereas if the critical tem perature presents a maximum for a value of L larger than the minim al allowed one, this would be signalling the occurrence of a rst-order transition.

### V. CONCLUSIONS

As seen in previous works, a superconducting system con ned in some region of space may be its characteristics if the dimensions of this region become su ciently small. This is due to the fact that the critical temperature depends on these dimensions in such a way that it vanishes below some niteminimal size. This has been veried in a eld-theoretical framework for a Ginzburg{ Landau model describing a second-order phase transition. In the present paper, we have studied the criticaltem perature behavior of a sam ple of superconducting material in the form of a lm, but we have included in the model a <sup>6</sup> self-interaction term, thus in plying that we are now dealing with a rst-order transition. In the case we have treated, a sharply contrasting behavior of the critical tem perature, as a function of the lm thick-

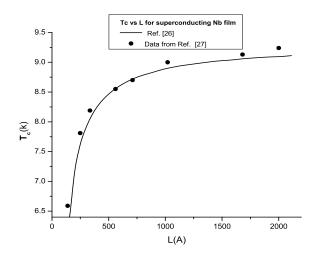


FIG.3: Critical tem perature  $T_c$  (K) as a function of the thickness L (A) for a second-order transition, as theoretically predicted in Ref. [36]. Dots are experimental data taken from Ref. [37] for a superconducting lm made from niobium.

ness, was obtained with respect to the corresponding one for a second-order transition. This possibly indicates a way of discerning the order of a superconducting transition from experim ental data, according to the prole of the curve  $T_{\rm c}$  vs L .

A lso importantly, for our derivation of the rstorder transition critical tem perature curve, we needed to phenom enologically evaluate the  $^6$  coupling constant, which, as far as we know, is not present in the literature.

Finally, we also remark that in D = 3, for second-order transitions, one considers m = 0 and that leads to the need of a pole-subtraction procedure for the mass [10]. In our case such a procedure is not necessary, as a rst-order transition must occur for a non-zero value of the mass. This fact, together with the closed form ula for the Bessel function for D = 3, allow s us to obtain the exact expression (20) for the critical temperature.

#### A cknow ledgm ents

This work has received partial nancial support from CNPq and P ronex.

- [1] L.Halperin, T.C.Lubensky, S.K. Ma, Phys. Rev. Lett. 32, 292 (1974).
- [2] I.A eck and E.Brezin, Nucl. Phys. 257, 451 (1985).
- [3] ID.Lawrie, Phys.Rev.B 50, 9456 (1994).
- [4] ID.Lawne, Phys.Rev.Lett. 79, 131 (1997).
- [5] E.Brezin, D.R.Nelson and A.Thiaville, Phys.Rev.B 31,7124 (1985).
- [6] L.Radzihovsky, Phys. Rev. Lett. 74, 4722 (1995).
- [7] M A.Moore, T J.Newman, A J.Bray and S.K. Chin
- [B] C. de Calan, A P.C. M albouisson and F.S. Nogueira, Phys. Rev. B 64, 212502 (2001).
- [9] A P.C. Malbouisson, F.S. Nogueira and N.F. Svaiter, Eur. Phys. Lett. 41, 547 (1998).
- [10] L M . Abreu, A P C . M albouisson, I. Roditi, Physica A 331, 99 (2004).
- [11] A P.C. M albouisson and JM C. M albouisson, J. Phys. A:M ath.Gen.35, 2263 (2002).
- [12] A P.C.M albouisson, JM C.M albouisson and A E.Santana, Nucl. Phys. B 631, 83 (2002).
- [13] A P C. M albouisson, JM C. M albouisson, A E. Santana and F C. K hanna, M od. Phys. Lett. A 20, 965 (2005).
- [14] J.Zinn-Justin, Quantum Field Theory and Critical Phenom ena (Clarendon Press, Oxford, 1996), chapter 36.
- [15] J.L. Cardy (ed.), Finite-Size Scaling (North Holland, Am sterdam, 1988).
- [16] C D .Fosco and A .Lopez, Nucl. Phys. B 538, 685 (1999).
- [17] L.Da Rold, C D. Fosco and A P.C. Malbouisson, Nucl. Phys. B 624, 485 (2002).
- [18] L M. Abreu, A P C. M albouisson, J M C. M albouisson, A E. Santana, Phys. Rev. B 67, 212502 (2003).
- [19] A P.C.M albouisson, Phys. Rev. B 66, 092502 (2002).
- [20] M. Le Bellac, Quantum and Statistical Field Theory, Oxford University Press, Oxford, 1991.

- [21] G N J. Amaros, A P.C. M albouisson and N F. Svaiter, Nucl. Phys. B 547, 221 (1999).
- [22] S. Colem an and E. W einberg, Phys. Rev. D 7, 1888 (1973).
- [23] A. E lizalde and E. Romeo, J. Math. Phys. 30, 1133 (1989).
- [24] L.P.Gorkov, Sov. Phys. JETP 9, 636 (1959).
- [25] A A . A brikosov, L.P.G orkov, and I.E.D zyaloshinskii, M ethods of Q uantum Field Theory in Statistical Physics, 1963.
- [26] H.K Leinert, Gauge Fields in Condensed Matter, Vol. 1: Super ow and Vortex Lines, World Scientic, Singapore, 1989.
- [27] M. Strongin, R S. Thom pson, O F. K am m erer and JE. Crow, Phys. Rev. B 1, 1078 (1970).
- [28] V.Buckeland R.Hilsch, Z.Phys. 132, 420 (1952); 138, 109 (1954); N.V.Zavaritsky, Dokl.Akad.Nauk SSSR 86, 501 (1952).
- [29] M. Strongin, O F. K am m erer, JE. Crow, R D. Parks, D H. D ouglass, Jr. and M. A. Jensen, Phys. Rev. Lett. 21, 1320 (1968).
- [30] M .Strongin and O F .K am m erer, J.Appl.Phys. 39, 2509 (1968).
- [31] M. Strongin, O F. Kammer, D H. Douglass, Jr. and M H. Cohen, Phys. Rev. Lett. 19 121 (1967).
- [32] W L.M cM illan, Phys. Rev. 167, 331 (1968).
- [33] JM . D ickey and A . Paskin, Phys. Rev. Lett. 21, 1441 (1968).
- [34] L N. Cooper, Phys. Rev. Lett. 6, 689 (1961); W . Silvert and L N. Cooper, Phys. Rev. 141, 336 (1966).
- [35] M.V. Ram alb, Eur. Phys. Lett. 65, 249 (2004); S. Chakravarty, H.-Y. Kee and K. Volker, Nature 428, 53 (2004).

- [36] LM. Abreu, APC. Malbouisson and I. Roditi, Eur. Phys.J.B 37, 515 (2004).
- [37] J. Kodam a, M. Itoh and H. Hizai, J. Appl. Phys., 54, 4050 (1983).
- [38] H.Ra y, R.B. Laibow itz, P.Chaudhariand S.M aekawa, Phys. Rev. B 28, 6607 (1983).
- [39] M S.M. M inhaj, S. M eepagala, J.T. Chen and L.E. W enger, Phys. Rev. B 49, 15235 (1994).
- [40] A.V. Pogrebnyakov, JM. Redwing, JE. Jones, X X.Xi, S.Y. Xu, QiLi, V. Vaithyanathan and D.G. Schlom, Appl.Phys.Lett. 82 (2003) 4319.