J.Plasm a Physics (2005), vol.\*, part \*, pp.1{4. c 2005 C am bridge U niversity Press D 0 I:10.1017/S000000000000000 Printed in the U nited K ingdom 1

# M olecular D ynam ics Sim ulation of C ollisions between H ydrogen and G raphite

# ATSUSHI ITO<sup>1</sup> and HIROAKI NAKAMURA<sup>2</sup>

<sup>1</sup>D epartm ent of physics, G raduate School of Science, N agoya U niversity, C hikusa, N agoya 464-8602, Japan

<sup>2</sup>N ational Institute for Fusion Science, O roshi-cho 322-6, Toki 509-5292, Japan

(Received 29 August 2005 and accepted 16 December 2005)

A bstract. Hydrogen adsorption by graphite is exam ined by classical molecular dynam ics simulation using a modil ed Brenner REBO potential. Such interactions are typical in chemical sputtering experiments, and know ledge of the fundamental behavior of hydrogen and graphene in collisional conditions is essential form odeling the sputtering mechanism. The hydrogen adsorption rate is found to be dependent on the incident hydrogen energy and not on graphene temperature. Rather than destroying the graphene, hydrogen incidence at energies of less than 100 eV can be classiled into three regimes of adsorption, rejection and penetration through one or more graphene layers. Incidence at the lowest energies is shown to distort the graphene structure.

#### 1. Introduction

In chem ical sputtering experiments, such as experiments using the diver tor of a nuclear fusion device, plasma (carbon interactions have been reported to yield hydrocarbon molecules of small number of atoms[1]. However, the mechanism of hydrocarbon generation has not been elucidated yet. In the present study, this mechanism is examined in detail through simulation of the collision of hydrogen atoms with graphene as one of the fundam ental processes in plasma (carbon interaction.

A classical molecular dynamics (CMD) simulation scheme is adopted in the present study to allow the dynamics of a many-particle system to be simulated over an adequate length of time given limited computer resources. Quantum mechanical simulations could not be performed for the same time of interaction using the resources available. A new model potential between hydrogen and graphene is introduced for these simulations in order to incorporate B renner's REBO potential [2] as the basis for the chemical reaction. The carbon wall is treated as graphene layers which are minimal structure of both a graphite and a carbon ber. How ever, for simplic cation, they do not inter-layer interaction. The kinetic energy of incident hydrogen is set to less than 100 eV to facilitate comparison with the results of divertor experiments.

#### 2. Sim ulation m odel

The interaction potential in CMD has been developed through contributions by many theorists [2-5]. The Brenner's original REBO potential [2] has the following form :

$$U = \bigvee_{\substack{i;j (>i) \\ i \neq j > i}}^{X} V^{R} (r_{ij}) \quad b_{ij} (frg) V^{A} (r_{ij}) ; \qquad (2.1)$$

where  $r_{ij}$  is the distance between atom s i and j, V<sup>A</sup> is an attractive term, V<sup>R</sup> is a repulsive term, and the function  $b_{ij}$  (frg) includes all the e ects of m olecular orbitals. How ever, if them ical reactions occur, the REBO potential breaks energy conservation. To dealwith them ical reactions, new functions expressing conjugation e ects are thus proposed:

$$N_{ij}^{\text{con j}} = 1 + \int_{k \text{ (6 } i;j)}^{c \text{cxbon}} f^{c}(\mathbf{r}_{ik}) C_{N} (N_{ki}^{t}) + \int_{l(6 \; j;i)}^{c \text{cxbon}} f^{c}(\mathbf{r}_{jl}) C_{N} (N_{lj}^{t}); \qquad (2.2)$$

where f<sup>c</sup> is a cut-o function for the distance between atom s, and

$$C_{N}(x) = \begin{bmatrix} 1 & \text{if } x \ 6 \ 2; \\ [1 + \cos((x \ 2))] = 2 & \text{if } 2 < x \ 6 \ 3; \\ 0 & \text{if } x > 3; \end{bmatrix}$$
(2.3)

$$N_{ki}^{t} = \begin{cases} X & X \\ f^{c}(n_{kj}) & f^{c}(n_{ki}) = \\ i(6 k; i) & i(6 k; i; i) \end{cases}$$
(2.4)

In contrast to B renner's original form ulation [2], the second and third term sofN  $_{ij}^{con j}$  are not squared. The tricubic spline functions F and T in Ref. 2 are rede ned, as the original functions have N  $_{ij}^{con j}$  as a variable. D enoting a new function of F by F<sup>0</sup>, we obtain F<sup>0</sup>(i; j; 4) = F (i; j; 6), F<sup>0</sup>(i; j; k 6 5) = F (i; j; 9) and F<sup>0</sup>(i; j; k) = F (i; j; k) for the other cases. The spline T (i; j; k) in Ref. 2 is rede ned in a similar way. The above m odi cations of N $_{ij}^{con j}$ , F<sup>0</sup> and T<sup>0</sup> provide di erentiability at the cut-o point, conserving the total energy in the chem ical reaction. Thism odi ed potential is em played in the present CM D simulations.

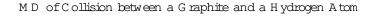
G raphenes are set parallel to the x y plane in z < 0 region. Each graphene is comprised of 160 carbon atom s with a periodic boundary condition. The velocities of all atom s in the graphene are distributed according to a M axwell's distribution at the graphene tem perature. Incident hydrogen atom s arrive norm alto the graphenes from the z = 4 A. The simulation continues until the incident atom is rejected, the atom leaves the graphenes into the z > 0 region, or until the atom becomes trapped by the graphenes.

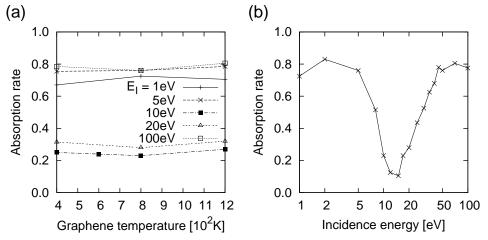
A total of 200 simulations was performed for each graphene temperature and incident energy, with the initial position of the hydrogen atom on the z = 4 A plane varied random ly to obtain statistical information. The present CMD simulation satis es the constant-volume-energy (NVE) condition.

### 3. Results and D iscussion

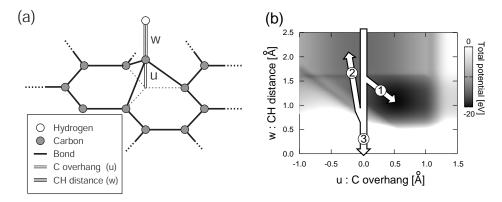
In the present simulations of incident hydrogen energies  $E_{\rm I}$  of less than 100 eV, the hydrogen atom swere found to be absorbed (or relected) by the graphenes without destroying the graphenes. As shown in Fig. 1(a), the simulations suggest that the

2





F igure 1. (a) Hydrogen adsorption rate vs.graphene tem perature, and (b) incidence energy at 800 K



F igure 2. (a) Schem atic of a hydrogen atom xed above a carbon atom showing the overhang from at graphene (x) and the distance between the carbon atom and the incident hydrogen atom (y). (b) Schem atic of reaction paths in the hydrogen {graphene collision process in total potential energy space. The white regions denote higher potential energy than 0 eV. A dsorption, re ection and penetration are denoted by arrows 1, 2 and 3, respectively.

hydrogen adsorption rate on graphene is independent of the graphene tem perature. This result is not consistent with experim ental facts[6, 7]. However, the tem perature de ned in this simulation ( $T_s$ ) is not the same as the tem perature measured in experiments ( $T_e$ ) due to the om ission of inter-layer interaction in the present sim – ulation. The graphenes form a domain structure by the inter-layer interaction in the carbon wall. The experimental tem perature  $T_e$  therefore includes all the kinetic energy of the relative motion of each domain, each layer, and each atom, whereas  $T_s$  accounts solely for the kinetic energy of atom s.

Figure 1 (b) shows that the hydrogen adsorption rate is dependent on  $E_{I}$ . The mechanism of adsorption can be classified into the following three types of processes:

A dsorption at  $E_I < 5 \text{ eV}$ : As the incident hydrogen atom approaches the graphene, the nearest carbon atom overhangs spontaneously from the at graphene (Fig. 2 (a)). Because, this deform ation of the graphene leads the total potential

3

# A .Ito and H .N akam ura

energy to the m inimum point (arrow 1, Fig. 2(b)). The kinetic energy converted from potential energy is di used into the entire atom s in the graphene through the overhanging carbon atom. The incident atom thus loses kinetic energy and is trapped.

R e ection at 5 eV < E $_{\rm I}$  < 50 eV : The velocity of the incident atom is so high under high-energy conditions that spontaneous overhanging of the carbon atom can not occur, and the total potential does not pass through the m inim um point. The incident atom bounces o this potential barrier (arrow 2, Fig. 2 (b)) and the incident atom is re ected. The adsorption rate under such conditions is therefore low .

P enetration at  $E_I > 50 \text{ eV}$ : W hen the energy  $E_I$  is greater than the potential barrier, the incident atom penetrates the graphene (arrow 3, Fig. 2(b)). The incident atom gradually loses kinetic energy by repulsion of the carbon atom as it penetrating several graphene layers. The reaction thus eventually changes into a re ection process. A fler repeated bouncing between graphene layers, the incidence atom is trapped.

# 4. Conclusions

The collision processes between incident hydrogen and graphene at energies of less than 100 eV were investigated by CMD simulations using a modil ed REBO potential. It was found that hydrogen does not destroy the graphene at these energies, but is instead absorbed or relected by the graphene. The rate of hydrogen adsorption was shown to be dependent on the incident energy and not on the graphene tem – perature. The collision behavior was classiled into the three processes; absorption of hydrogen in graphene (E  $_{\rm I}$  < 5 eV), relection by graphene (5 eV <  $E_{\rm I}$  < 50 eV), and penetration through one or more graphenes (E  $_{\rm I}$  > 50 eV).

#### References

- Nakano, T., Kudo, H., Higashijima, S., Asakura, N., Takenaga, H., Sugie, T. and Itami, K. 2002 Nucl. Fusion 42, 689.
- Brenner, D.W., Shenderova, O.A., Harrison, J.A., Stuart, S.J., Ni, B. and Sinnott, S.B. 2002 J. Phys. Condens. Matter 14, 783.
- [3] Morse, P.M. 1929 Phys. Rev. 34, 57.
- [4] Abell, G.C. 1985 Phys. Rev. B 31, 6184.
- [5] Terso , J. 1987 Phys. Rev. B 37, 6991.
- [6] Mech, B.V., Haasz, A.A. and Davis, J.W. 1997 J. Nucl. Mater. 241 {243, 1147.
- [7] Roth, J., and Garcia-Rosales, C. 1996 Nucl. Fusion 36, 1647.

4