Condensation of m agnons and spinons in a frustrated ladder

J.B. Fouet

Institut Rom and de Recherche Num erique en Physique des Materiaux (IRRMA), PPH-Ecublens, CH-1015 Lausanne, Switzerland

F.Mila

Institute of Theoretical Physics, Ecole Polytechnique Federale de Lausanne, CH-1015 Lausanne, Switzerland

D. Clarke, H. Youk, and O. Tchemyshyov Department of Physics and Astronomy, Johns Hopkins University, 3400 North Charles Street, Baltimore, Maryland 21218, USA

P. Fendley

Department of Physics, University of Virginia, Charlottesville, Virginia 22904-4714, USA

R.M.Noack

Fachbereich Physik, Philipps Universitat Marburg, D-35032 Marburg, Germany (Dated: May 21, 2022)

M otivated by the ever increasing experimentale ort devoted to the properties of frustrated quantum magnets in a magnetic eld, we present a careful and detailed theoretical analysis of a onedimensional version of this problem, a frustrated ladder with a magnetization plateau at m = 1=2. We show that even for purely isotropic H eisenberg interactions, the magnetization curve exhibits a rather complex behavior that can be fully accounted for in terms of simple elementary excitations. The introduction of an isotropic interactions (e.g., D zyaloshinskii-M origa interactions) modiles signi cantly the picture and reveals an essential di erence between integer and fractional plateaux. In particular, an isotropic interactions generically open a gap in the region between the plateaux, but we show that this gap closes upon entering fractional plateaux. A ll of these conclusions, based on analytical arguments, are supported by extensive D ensity M atrix R enorm alization G roup calculations.

I. IN TRODUCTION

Q uantum phase transitions¹ occur when the variation of an external param eter (pressure, chem ical com position etc.) produces a singular change of a system's ground state. If the transition is continuous, the properties of the system in the vicinity of the quantum critical point are dom inated by universal features, which can be described in eld-theoretic language.¹ Q uantum phase transitions and related critical behavior are observed in a variety of physical system s, from heavy-ferm ion com pounds² to quantum m agnets³ and cold atom ic gases.⁴

In antiferrom agnets the external parameter is typically an applied magnetic eld H = (0;0;H). If the longitudinal component of the total spin, S^{z} , is a good quantum number, the magnetic moment of the ground state $M = g_{B} hS^{z}i$ as a function of H may exhibit several plateaux, on which dM = dH = 0, separated by regions of continuously varying magnetization. The ends of a plateau are quantum critical points separating an incom – pressible ground state with an energy gap from a com – pressible state with gapless excitations. A eck ⁵ noted in the context of spin 1 chains that such a phase transition is similar to the condensation in a system of interacting bosons, a point of view reem phasized and extended in the context of coupled spin 1/2 ladders.⁶ The magnetic eld and magnetic moment play the roles of the chem ical potential and particle number. The condensing objects are m agnons, the quasiparticles carrying spin S^z = 1. The eld theory describing the bosons near the Bose-condensation point⁷ is equally applicable to the end points of a m agnetic plateau.

N ot every m agnetization plateau ends in a simple condensation of m agnons. If the plateau state breaks a sym m etry of the lattice while the gapless state does not, the transition m ust restore the broken lattice sym m etry. The universal properties of such a transition are expected to be di erent. In one spatial dimension, the picture based on the m agnon condensation is generally applicable to \integer" m agnetization plateaux de ned as follow s:⁸ the spin per unit cell di ers from the m axim al value by an integer. A fractional m agnetization plateau m ay end in a phase transition belonging to a di erent universality class. Exam ples of such behavior were recently discussed by a num ber of authors.^{9,10,11}

In this paper, we present a theoretical study of quantum phase transitions in a one-dimensional model antiferrom agnet exhibiting both integer and fractional magnetization plateaux. We employ numerical methods to observe critical behavior and compare the results to predictions of the appropriate eld theories. The outcome of our work stresses the importance of anisotropic interactions in the vicinity of quantum critical points, a point raised previously by O shikawa and A eck.¹² E ven

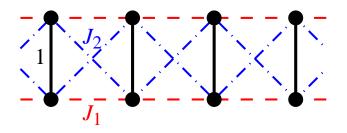


FIG.1: The frustrated ladder. The exchange couplings are set to 1 on the vertical rungs, $J_1 = 0.55$ on horizontal legs, and $J_2 = 0.7$ on the diagonals.

a weak anisotropy makes a signi cant impact on the quantum phase transitions in question and, furtherm ore, the e ects vary substantially between di erent universality classes.

The paper is organized as follows. The model system and details of the numerical method are described in Sec. II. In Sec. III we discuss the ground states and phase transitions in the modelw ith isotropic interactions. The in uence of an isotropy is the subject of Sec. IV, and a summary of the results is given in Sec.V.

II. DESCRIPTION OF THE MODEL

A. Ham iltonian and ground states

O urm odel system is the fustrated ladder with spin-1=2 spins and with Heisenberg exchange.¹³ The largest exchange couplings, of strength 1, are on the rungs, with som ewhat weaker couplings J_1 along the legs and J_2 along plaquette diagonals, see Fig. 1. The Ham iltonian is

$$H = \begin{bmatrix} X^{L} \\ S_{n,1} \\ n=1 \end{bmatrix}$$

$$H = \begin{bmatrix} S_{n,1} \\ N_{2} \end{bmatrix} H \begin{bmatrix} S_{n,1} \\ S_{n,1} \end{bmatrix} + \begin{bmatrix} S_{n,1} \\ S_{n,1} \end{bmatrix} + \begin{bmatrix} S_{n,1} \\ N_{2} \end{bmatrix} + \begin{bmatrix} S_{n,2} \\ S_{2} \end{bmatrix} + \begin{bmatrix} S_{2} \\ S_{2$$

A ladder without diagonal links $(J_2 = 0)$ was exam ined in Ref. 14. The point $J_1 = J_2$ is special: the spin of each rung is a conserved quantity and the ground state is known exactly.¹⁵ C onditions for the existence of a m = 1=2 plateau in the general case were given in Ref. 13.

In this work, we study the case where the interrung couplings J_1 and J_2 are nonvanishing and sim ilar in strength. Proximity to the exactly solvable model $J_1 = J_2$ suggests a partition of the Ham iltonian into an exactly solvable part plus a small perturbation. To that end, it is convenient to introduce the operators of the total spin of a rung $S_n = S_{n;1} + S_{n;2}$ and the spin

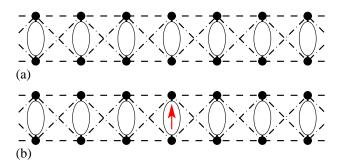


FIG. 2: (a) A sketch of the ground state at low magnetic elds: all of the rungs are in the S = 0 state. (b) E lem entary excitations out of this state are magnons carrying spin S^z = +1.

di erence $D_n = S_{n,1}$ S_{1,2}. The exchange part of the H am iltonian is then a sum of three term s:

$$H_{0} = \frac{X^{L}}{(S_{n})^{2}=2} H S_{n}^{z};$$

$$H_{1} = J S_{n} S_{n} S_{+1};$$

$$H_{2} = \frac{J^{\frac{L}{X}}}{2} D_{n} D_{n} D_{+1};$$
(2)

where $J = (J_1 + J_2)=2$ and $J = J_1$ J. The algebra of D operators is discussed in Appendix A.

The physics of the model is rather simple when the energy scales are well separated,

The dom inant term H_0 favors a spin singlet on every rung at low elds H < 1 as depicted in Fig. 2(a). In high elds, H > 1, the state of lowest energy is the $S^z = +1$ component of the triplet. (The other two components of the triplet are high-energy states in any magnetic eld.) The all-singlet and all-triplet states are the origins of the two integer magnetization plateaux with the spin per rung m = $S^z = L = 0$ and 1, respectively.

The next term H_1 represents a repulsion between triplets on neighboring rungs. This repulsion does not allow the triplets to condense on all rungs at once and introduces an interm ediate, fractional magnetization plateau with a triplet on every other rung and spin per rung m = 1=2. A coordingly, there are two ground states breaking the translational sym m etry, illustrated in Figs. 3 (a) and (b), which we refer to as the N eel states. The fractional plateau exists in the range of ekds 1 < H < 1 + 2J.

Finally, the smallest term H_2 endows the triplets with mobility: unlike the total spin of the rung S_n , the spin di erence D_n does not commute with the dominant term H_0 . The triplets acquire a kinetic energy of the order J. As a result, the fractional and integer plateaux become separated by gapless phases with a constantly varying

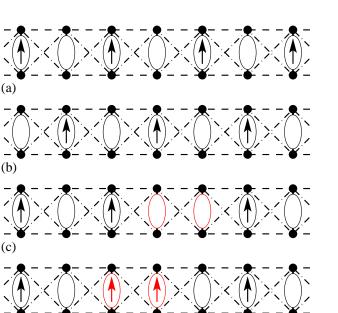


FIG. 3: (a) and (b) depict the two ground states of the fractional plateau with Z_2 translational order. Elementary excitations are domain walls carrying $S^z = 1=2$ at (c) the low - eld end of the plateau and $S^z = +1=2$ at (d) the high end.

(d)

m agnetization and with spin correlations that decay as a power of the distance between sites.

B. Elem entary excitations

At the end of the m = 0 plateau, the elementary excitations are individual triplets carrying spin S^z = +1 Fig.2(b)]. Sim ilarly, low-energy excitations near the end of the m = +1 plateau are isolated singlets in the background of S^z = +1 triplets. They carry spin S^z = 1. W e refer to both of these excitations as m agnons.

The low-energy excitations near the ends of the fractionalplateau are dom ain walls with spin S^z = 1=2 at the lower-eldend and S^z = +1=2 at the high-eld end [Figs. 3 (c) and (d)]. They will be referred to as spinons.

The quantum phase transitions between the plateaux and gapless phases are triggered by the condensation of these elementary excitations.

C. M apping onto an XXZ spin chain, hard-core bosons, and ferm ions

In regime (3), each rung can be found either in the singlet or in the $S^{z} = +1$ triplet state. E ectively, we can treat this as a system with only two states per site, using perturbation theory in J to de ne a H am iltonian that acts on this reduced H ilbert space.

By identifying the singlet and the $S^{z} = 1$ triplet states

with the spin-up and spin-down states, respectively, we map the ladder onto a spin-1=2 XXZ antiferrom agnetic chain with an easy-axis anisotropy.¹³ D e ning the usual spin-1/2 m atrices s^x ; s^y and s^z acting on the reduced H ilbert space, one has

$$H_{xxz} = \prod_{n=1}^{K} [j_x (s_n^x s_{n+1}^x + s_n^y s_{n+1}^y) + j_z s_n^z s_{n+1}^z]$$

$$H_{edge} (s_1^z + s_L^z) = 2 H_{xxz} s_n^z; \quad (4)$$

where

$$j_x = J + O (J^2); \quad j_z = J + O (J^2);$$

 $H_{xxz} = H \quad 1 \quad J + O (\hat{J}):$ (5)

The additional magnetic eld H_{edge} = J at the chain endsbreaks the sym metry between the two N œlstates of thise ective spin chain. The edge eld plays a role in the form ation of the ground state at the fractional plateau, where singlets and $S^z = +1$ triplets have comparable energies.

The XXZ chain is gapped for $j_z = j_x < 1$ and $H_{xxz} =$ 0, with zero magnetization in the ground state.¹⁶ The presence of the energy gap means that the magnetization remains exactly zero in a nite range of elds $H_{m in}$ < H_{xxz} < $H_{m in}$. At $H_{m in}$ the energy gap vanishes and the spinons condense. (The corresponding elds in the ladder corresponds to the edge of the M = 1=2 plateau and are called H $_{\rm c3}$ and H $_{\rm c2}$, respectively). As H_{xxz} j is increased further, the ground state becomes a sea of spinons with a growing magnetization. The system in this regime is a Luttinger liquid with continously varying critical exponents.¹⁷ F inally, at $H_{m ax}$ the magnetization of the XXZ chain sat- $H_{xxz} =$ urates (in the ladder, this corresponds to the saturation eld H $_{c4}$ and to the eld H $_{c1}$ at the end of the m = 0 plateau). The critical elds of the XXZ chain are known exactly:¹⁶

$$H_{max} = j_z + j_x; H_{min} = j_x \sinh g_{n=1} \frac{\chi^2}{\cosh ng};$$
 (6)

where $\cosh g = j_z = j_x j_x$

The system can also be viewed as a one-dimensional hard-core Bose gas: the singlet state of a rung is mapped onto an empty site, and a $S^z = +1$ triplet becomes an occupied site. The bosons have hopping am plitude J=2, strong nearest-neighbor repulsion J, and chem icalpotential H_{xxz} .

In one dimension, the hard-core constraint can be removed by replacing the bosons with spinless fermions. This representation is particularly convenient when the Bose system is nearly empty $(m \ 1)$ or nearly lled $(1 \ m \ 1)$. In these limits, the short-range repulsion between the fermions is largely suppressed by the Pauli principle. Near the fractional plateau, when jn 1=2j 1, it is convenient to represent the domain walls as spinless fermions.

D. Numericalwork

W hen the energy scales do not form the hierarchy of Eq. (3), one m ust resort to num ericalm ethods. Nonetheless, the general picture painted above remains largely intact and, furtherm ore, the critical behavior near the quantum phase transitions is expected to be universal. To verify this, we have num erically determ ined the ground state, its magnetization, and the energy gap in a ladder w ith coupling constants $J_1 = 0.55$ along the legs and $J_2 = 0.7$ along the plaquette diagonals. The ground and rst excited states were determ ined by the DM RG m ethod.¹⁹ W e have worked w ith ladders w ith up to 200 rungs, and have used the so-called \setminus nite algorithm " version of the DM RG m ethod.²⁰ The use of open boundary conditions allows us to study oscillations of m agnetization KS_n^2 i induced by the presence of the ends.

For the model with isotropic interactions, we have carried out two sweeps and have retained m = 600 states in the system block. The typical weight of discarded density-matrix eigenvalues is of order 10¹². We have performed a few calculations with 6 sweeps and m = 1000 states; the energy di erence was of the order of 10⁷. We have calculated the ground state in each S_z sector in zero magnetic eld for sizes up to N = 400 and by comparing energies in a eld have deduced the global ground state as a function of magnetic eld.

For the model with a staggered eld, S_z is no longer a good quantum number, and we need to make a calculation for each value of the magnetic eld H. Fortunately, due to the opening of the gap, far few er states are needed: carrying out two sweeps and keeping only m = 200 states for up to N = 200 sites and m = 400 for larger systems, the typical discarded weight was of order 10¹¹.

The other subtle issue when perform ing DMRG sim – ulations is the choice of boundary conditions. Since one cannot access all excited states with the DMRG, choosing the appropriate boundary conditions can be crucial to obtaining relevant information about the excitation gap.

In the case of an isotropic chain, for which the gap is not an issue, we have worked with open boundary conditions. As a result, in the m = 1=2 plateau the ladder with an even number of rungs L has a single spinon in the ground state (see section IIIB 2 for details). The sm all magnetization step in the middle of the fractional plateau occurs when the spinon changes its spin from S^z = 1=2 to + 1=2.

For system s with a staggered eld, however, we have used asymmetric boundary conditions, in posing dierent values of the rung couplings at the edge: J = 1.8 for the rst rung and J = 0.2 for the last one. These boundary conditions are necessary for the determ ination of the energy gap in the form erly gapless regime between H_{c1} and H_{c2} [Fig. 4]. With open boundary conditions, the system has two nearly degenerate ground states. A litering the end rungs as described above lifts this near-degeneracy and pushes one of the ground states well above the rst

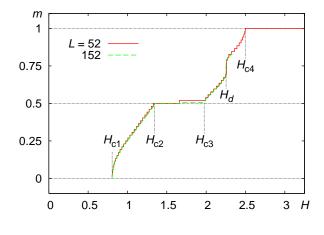


FIG.4: M agnetization per rung $m = hS^{z}i=L$.

excited state.

III. LADDER W ITH ISOTROPIC INTERACTIONS

In this section, we present a detailed analysis of the properties of the frustrated ladder without anisotropic interactions. The basic properties of this system have been described before.^{13,14,15} In particular, the magnetization curve is expected to have plateaux at m = 0, m = 1=2, and m = 1, to increase m onotonically between the plateaux, and to have square-root singularities at all plateau ends. In practice, the magnetization curve differs from the naive expectations in a number of ways. For example, the square-root singularity in the magnetization near the fractional plateau is barely detectable; a jump in magnetization is seen in the gapless region between the m = 1=2 and m = 1 plateaux; the magnon mass near H_{c1} diers signi cantly from the prediction of perturbation theory. W e discuss the main features of the m agnetization curve below .

A. Critical points

The results for L = 52 and 152 rungs are shown in Fig. 4. As expected, the magnetization curve has three plateaux at m = 0, 1/2, and 1. The m = 0 plateau ends at $H_{c1} = 0.806$, the m = 1=2 plateau lies between $H_{c2} = 1.345$ and $H_{c3} = 1.974$, and a fully polarized state with m = 1 begins at $H_{c4} = 2.500$. A nite jump in the magnetization m = 0.099 is observed in a compressible regime at $H_d = 2.254$. We next discuss the critical elds.

1. Magnon condensation at H $_{\rm c4}$

It is straightforward to calculate the end point of the fully polarized state m = 1. When the energy scales

separate well, i.e., in regine (3), the excitations with the lowest energies are singlets with the dispersion

$$_{0;0}$$
 (k) = H 1 2J + J cosk: (7)

The singlets are gapped in elds $H > H_{0,0} = 1 + 2J + jJj = 2.4$ for our choice of couplings. However, the numerics show that the condensation occurs at a somewhat higher eld. This discrepancy can be traced to a poor separation of energy scales: J = 0.625 is not that small. As a result, the rst excitations to condense are the $S^{z} = 0$ components of the triplet, whose energy dispersion is

$$_{1:0}$$
 (k) = H 2J + 2J cosk; (8)

and the condensation eld H $_{1;0} = 4J = 2.5$, in perfect agreem ent with the num erics.

2. Spinon condensation at H $_{\rm c2}$ and H $_{\rm c3}$

To lowest order in J, the end points of the fractional plateau m = 1=2 can be obtained in a similar way. The spinons carrying $S^{z} = 1=2$ have energies

$$_{1=2} (k) = (H \quad 1)=2 + J \cos 2k + O (J); \quad (9)$$
$$_{+1=2} (k) = (1 \quad H)=2 + J + J \cos 2k + O (J):$$

These spinons condense at

$$H_{c2}$$
 1+2jJj=1:3 and (10)
 H_{c3} 1+2J 2jJj=1:95;

respectively, which are not that far o from the values H $_{\rm c2}$ = 1:345 and H $_{\rm c3}$ = 1:974 obtained from the DM RG .

To improve the lowest-order estimate, we have expanded the parameters of the XXZ chain (5) and its critical eld H m in (6) to O (J^2). The physical origin of these corrections can be traced to quantum uctuations of spins in the ground and excited states of the m = 1=2 plateau and its excitations. The term H₂ in the H am iltonian connects the S^z = 1=2 spinon [two adjacent singlets, see F ig. 3 (c)] to high-energy states, shifting its energy by an amount C $J^2 < 0$. The energy of the S^z = +1=2 spinon [F ig. 3 (d)] is una ected by quantum uctuations at this order.

The energy shift of the S^z = 1=2 spinon can be taken into account by adding the following term to the H am iltonian of the XXZ chain:

$$H_{XXZ} = (1=2 \quad s_{n}^{z}) (1=2 \quad s_{n+1}^{z})C \quad J^{2} \quad (11)$$

= const C $J^{2} \quad s_{n}^{z} + C \quad J^{2} \quad s_{n}^{z}s_{n+1}^{z}$:

It can be seen that the added term a ects both the Ising coupling and the e ective eld of the XXZ chain:

$$j_x = J + O(J^3); \quad j_z = J + C J^2 + O(J^3);$$

 $H_{xxz} = H \qquad 1 \qquad J + C \qquad J^2 + O(J^3):$ (12)

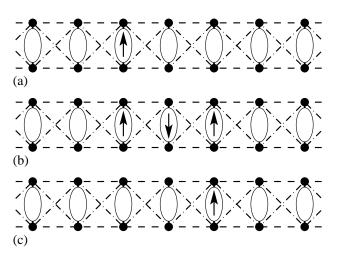


FIG.5: Connections to the kinetic energy of a m agnon at the order $\mbox{ J}^2$.

Expansion of Eq. (6) in powers of J yields the lower critical eld of the XXZ chain

$$H_{min} = J \quad 2j Jj + (C + 1 = 2J) J^{2} + O(J^{3});$$
 (13)

The resulting condensation point of the $S^z = +1=2$ spinons

is now very close to the DMRG value of 1.974.

The critical eld of the S^z = 1=2 spinons is sensitive to the energy shift C J². The function C (J) is computed in Appendix B. For J = 0.625 we obtain C = 2.026 and thus

$$H_{c2}$$
 1+2jJj (2C + 1=2J) \hat{J} = 1:374: (15)

C om paring it to the DM RG value of 1.345, we see only a modest in provement over the rst-order result (10). The apparent reason for the slow convergence of the perturbation series for H_{c2} is the fairly small energy gap (= 0.255) separating the S^z = 1=2 spinons from higher-energy states (see Appendix B).

3. Magnetization jump at $H_d = 2:254$

Between H_{c3} and H_{c4}, the ground state switches from a mixture of S^z = +1 triplets and singlets to one of S^z = +1 and S^z = 0 triplets. This transition is accidental in the sense that it is not accompanied by any change in symmetry. It is therefore not surprising that the change is accompanied by a discontinuity in the magnetization.

4. M agnon condensation at H $_{\rm c1}$

The energy of an isolated S z = 1 excitation at the m = 0 plateau is

$$_{1;1}(k) = 1$$
 H + J cosk + O (f): (16)

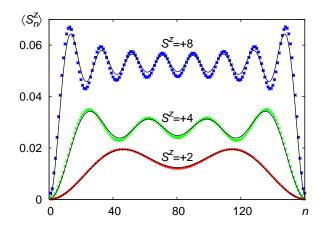


FIG.6:D istribution of spin hS_n^z i as a function of rung position n in the ground state o of the m = 0 plateau. The symbols are the numerical results at $S^z = 2$, 4, and 8. The curves are spin distributions for 2, 4, and 8 m agnons treated as free fermions carrying spin $S^z = +1$. Calculations are on a ladder with L = 160 rungs.

Thus, to rst order in J, the m agnon condensation is expected at $H_{c1} = 1$ j J j= 0.85, not very far from the DMRG result 0.806.

At O (J^2) quantum uctuations not only lower the energy of the magnon but also change its hopping am – plitude (Fig. 5). The magnitude of the second-order correction is rather large, again thanks to a small energy gap (= 0:125) between the magnon and higher-energy states. See Appendix C for details.

B. M agnetization patterns

Thanks to the presence of an energy gap, both the total spin S^z and the average spin of an individual rung $hS_n^z i$ remain exactly zero in the bw - eld regime $\frac{1}{H} j < H_{cl}$. A sthe eld increases beyond H_{cl} , both the local and the total spin begin to increase. In a nite ladder, the local m agnetization $hS_n^z i$ is distributed in a nonuniform way, revealing interference patterns.

1. m 1: dilute m agnons

At low concentrations, the magnetization is carried by individual magnons which can be viewed as hard-core bosons or, more conveniently, as free ferm ions with spin S^z = +1. (The nearest-neighbor repulsive potential acting between magnons is rendered irrelevant by the Ferm istatistics.) Treating the magnons as ideal ferm ions one obtains a magnetization distribution

$$hS_{n}^{z}i = \int_{k=1}^{k^{2}} j_{k}(n) j'; \qquad (17)$$

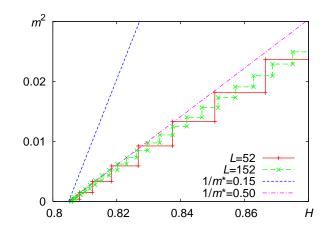


FIG.7: The square of magnetization density m o the m = 0 plateau.

where, in the continuum approximation, $_{k}(n) = \frac{1}{2-L} \sin(kn=L)$ is the wavefunction of a nonrelativistic ferm ion in a box of length L + 1. This simple model agrees well with the magnetization distribution obtained numerically at small values of the magnetization $m = S^{z}=L$ (Fig. 6). Deviations already become noticeable when m reaches 1/20.

The free-ferm ion approach predicts a fast initial growth of magnetization m = S^z =L:

m
$$S^{z}k_{F} = = {}^{1}jS^{z}j^{3=2}P^{T} 2mjH H_{cl}j$$
 (18)

where the inverse mass 1=m j J j. We have found numerically that m² indeed rises linearly with H (Fig.7). However, the slope dm²=dH is less than a third of the calculated value of 2 ² j J j¹.

To track down the source of the discrepancy, we have computed the contribution of higher-order processes to the magnon dispersion. The O (J^2) term turns out to be larger than the rst-order result. This can be understood on a qualitative level by considering a typical O (J^2) contribution to the kinetic energy of the magnon in which two additional magnons are created and destroyed (Fig. 5). The lowest-lying 3-magnon state has an energy of = 2 3J above that of a single magnon. For J = 0:625, this energy gap = 0:125 is comparable to the small parameter J = 0:15, meaning that the lowest-order perturbation theory in J may not give reliable results. See Appendix C for details.

2. jn 1=2j 1: dilute spinons

The numerically determ ined distribution of magnetization $hS_n^z i$ exactly at m = 1=2 (S^z = 80 in a ladder with L = 160 rungs) is shown in Fig. 8(a). Contrary to our initial expectations, the plateau state is not a sim – ple N eel state with a constant staggered magnetization on top of a constant background $1=2 + (1)^n = 2$. The staggered magnetization is highly nonuniform.

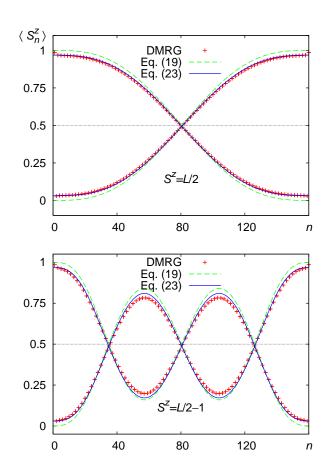


FIG. 8: D istribution of m agnetization $hS_n^z i$ in a ladder with L = 160 rungs (a) Exactly at the m agnetization plateau m = 1=2, or $S^z = L=2$, the ladder contains one spinon. (b) At $S^z = L=2$ 1, three spinons are present.

To understand this result, consider the m = 1=2 plateau state in a nite ladder with an even number of rungs L. To O (J⁰), its ground states are con gurations with L=2 triplets with no two triplets next to each other. There are only two such states in a ladder with periodic boundary conditions. In contrast, for open boundary conditions there are L=2+1 such con gurations: two N eel states and L=2 1 states with a singlet-singlet domain wall (Fig. 9). The term H₂ delocalizes the domain walland is ultimately responsible for the strong modulation of the staggered magnetization.

The mapping onto the XXZ chain provides an alternative perspective. Ordinarily, the two N eel states of the XXZ chain are degenerate even in the presence of a uniform magnetic eld. However, our system (4) has an extra magnetic eld of strength J=2 at the ends, so that both end spins prefer the + 1=2 state. In a chain of even length, this inevitably leads to the form ation of a dom ain wall. The cost of the wall (+ J=2) is exactly o set by the reduction of the energy of the end spin (J=2); a negative delocalization energy of the dom ain wall (j J j) lowers the energy of this state relative to the N eel state. Thus the e ective XXZ chain always has spins + 1=2 at

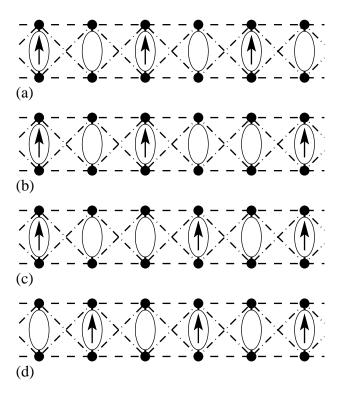


FIG.9: Low energy states of a ladder with an even number of rungs at magnetization density m = 1=2.

the ends in this regime. A coordingly, the end rungs of the ladder are in the triplet state and thus there must be a single dom ain wall som ewhere in the chain.

The strong m odulation of the staggered m agnetization evident in Fig. 8(a) can be traced to the delocalization of the spinon. Rung n is in the state with spin S = 1=2 (1^h)=2 if the dom ain wall is on its right, otherwise it has spin S = 1=2+ (1^h)=2. For a rung near the left edge, the dom ain wall is alm ost always on the right and vice versa. Thus we expect

$$hS_n^z i = \frac{1}{2} - \frac{(1)^n E(n)}{2}$$
: (19)

where the sm ooth envelope E (n) interpolates between +1 and 1 and has a node in the m iddle.

To evaluate the envelope E (n), we adopt the continuum approximation and treat the spinon as a nonrelativistic particle in a one-dimensional box. Doing so yields

$$E(n) = \int_{0}^{L} sgn(x n) j_{1}(x) j^{2} dx = 1 \frac{2n}{L} + \frac{sin(2 n=L)}{(20)};$$

where $_{1}(n) = \frac{p}{2=L} \sin(n=L)$ is the ground-state wavefunction of a spinon. The result is shown in Fig.8(a) as a dashed curve. W hile the agreem ent is already rather good, further improvements can be made, as explained below.

Just to the left of the m = 1=2 plateau, the ladder contains a few spinons with spin S^z = 1=2 each. Because the rst and last rungs still remain in the triplet state, the ground state of a ladder with an even num ber of rungs L and spin $S^{z} = L=2$ p contains r = 2p + 1 spinons. At low concentrations r=L the spinons can be treated as ideal ferm ions.¹⁸ The envelope of the staggered m agnetization E (n) is the expectation value h($1)^{S(n)}$ i, where s(n) is the num ber of spinons to the left of rung n. The average is taken over the ground state of nonrelativistic ferm ions occupying the rst r levels with wavefunctions $k(n) = 2E \sin(kn=L)$. The result for r spinons is

$$E(n) = det S(n)$$
: (21)

The r r m atrix S (n) has elements Z_{r}

$$S_{ij}(n) = \int_{0}^{1} sgn(x n)_{i}(x)_{j}(x) dx;$$
 (22)

where $_{i}(x)$ are the spinon wavefunctions of the occupied states: i = 1 ::: r. See Appendix D for a derivation. The num ericaldata and the theoretical curve for $S^{z} = L = 2$ 1 (3 spinons) are shown in Fig. 8(b).

The agreem ent between the theoretical curve and the numerical data can be further improved by taking into account the spin S^z = 1=2 carried by the domain walls,

$$hS_{n}^{z}i = \frac{1}{2} \quad \frac{(1)^{r}E(n)}{2} \quad \frac{1}{2} \sum_{k=1}^{X^{r}} j_{k}(n)j_{j}^{2}; \quad (23)$$

and by guring in the reduction of staggered magnetization by quantum uctuations. The leading e ect is a virtual exchange of a singlet and triplet on neighboring rungs. This process increases the energy by J (the strength of triplet repulsion), has the matrix element J=2 J, and thus can be treated as a small perturbation. To a leading order in J=J we nd a simple reduction of the envelope E (n) by the factor 1 ($J=J^{\circ}_{T}$. See Appendix E for details.

C lose to the plateau when the spinon gas is dilute, the deviation of the magnetization density from 1=2 is ex- $H_{c2} f^{=2}$, in complete pected to be proportional to H analogy to the m agnon case (18). How ever, the m agnetization curve (Fig. 4) evidently remains linear alm ost all the way to H $_{\rm c2}$, with only a hint of an uptum right next to the plateau. A possible reason for this behavior could be the narrow ness of the critical region near H $_{c2}$ where the spinons can be treated as noninteracting ferm ions. One argument in favor of this interpretation is the relative sm allness of the square-root term whose am plitude is ¹ j S ^z $j^{3=2}$ $j^{2}m$ $j^{1=2}$. In comparison to the magnons, the spinons have a reduced spin S^z and a sm aller mass (by a factor of 4 to leading order in J). We also note that magnetization curves of an easy-axis XXZ chain¹⁶ show a sim ilar trend: the square-root term near the Neelordered state is relatively sm all.

3. 0 < m < 1: a Luttinger liquid

The gapless phase in the eld range H $_{c1}$ < H < H $_{c2}$ is a Luttinger liquid¹⁷ with continuously varying critical

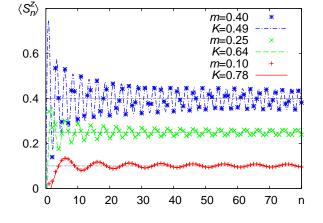


FIG.10: Friedel oscillations of the local magnetization $hS_n^z i$ i for three values of average magnetization m. The lines are best to the theoretical curves (24). The tswere performed in the range n_0 n L + 1 on with $n_0 = 5$.

indices. The critical properties of the ladder are expected to be similar to those of the easy-axis X X Z chain in the gapless regime $H_{min} < \frac{1}{2}H_{xxz} j < H_{max}$ in which the com – pressibility exponent K decreases monotonically between 1 (dilute m agnons) and 1/4 (dilute spinons).²¹

The compressibility exponent can be determined by examining the Friedel oscillations in local magnetization $hS_n^{\,z}i$ induced by the presence of the ends.²² In a ladder of length L, the leading behavior of magnetization away from the ends is

$$hS_n^z i \quad const + \frac{a \cos (2 m n +)}{[L \sin (n=L)]^K}; \quad (24)$$

where m is the concentration of m agnons and is a phase shift. Fits of the numerical data to this form are shown in Fig. 10 for a ladder of length L = 160. The extracted exponent K is shown in Fig. 11 as a function of the m agnetization m. W hile there is a weak dependence on the short-range cuto n_0 , the trend is consistent with a m onotonic decrease of K from 1 to 1/4.

IV. INFLUENCE OF AN ISOTROPY

Experimentally accessible spin systems are almost inevitably anisotropic. While an anisotropy may be small numerically, it may induce qualitative changes in the system's behavior because it lowers the symmetry. This is particularly important in the vicinity of a critical point or phase: the presence of a symmetry-breaking term can change the nature of a phase transition or even completely eliminate it. While the physical causes of anisotropies can vary, close to a critical point their inuence on the system can be expressed in terms of a few relevant physical variables. A well-known example is the breaking of the axial 0 (2) symmetry of a spin chain under an external magnetic eld by the anisotropic

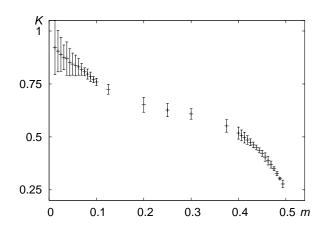


FIG.11: The compressibility exponent K as a function of magnetization m in the gapless phase between elds H $_{\rm c1}$ and H $_{\rm c2}$. The error bars re ect the range of K values obtained for di erent choices of the short-range cuto $~n_{\,0}.$

D zyaloshinskii-M oriya (DM) interaction. The action of the DM term is equivalent to that of a weak staggered eld transverse to the applied one. 12,23

A staggered eld is uniquely de ned in bipartite antiferrom agnets. A frustrated antiferrom agnet can be partitioned into two sublattices in more than one way. A ccordingly, several staggered elds can be introduced in such cases.²⁴ Three staggered elds are potentially relevant to our ladder:

$$V = \int_{n=1}^{X^{L}} [h_{0}(1)^{n} S_{n}^{x} + h_{0} D_{n}^{x} + h (1)^{n} D_{n}^{x}]$$
(25)

(The elds are labeled by their Fourier indices.) The most relevant perturbation at a phase transition is that which couples directly to an order parameter. In our case $(J_1 < J_2 < J)$, the \condensate" at H_{cl} has the wavevector (0;). The staggered eld h₀ coupled to it breaks down the O (2) symmetry completely. In its presence, the quantum phase transition at H_{cl} is expected to become a crossover. The other two staggered elds couple to the square of the order parameter, generating an easy-axis anisotropy along either x or y directions and thus low ering the symmetry from O (2) down to Z₂. In the absence of the more relevant staggered eld h₀, the critical point at H_{cl} will be preserved, but the universality class is expected to change from commensurate-incommensurate to Ising.

O ur numerical work is focused on the in uence of the staggered eld h_0 . (In what follows we drop the wavevector index.) We choose its am plitude to be proportional to the m agnitude of the external eld, as happens with the D zyaloshinskii-M oriya interaction: 12,23 h = cH . The anisotropy coe cient c is varied between 0 and 0.1. Fig. 12 shows the m agnetization m (H) and energy gap (H) for c = 0.03 for several lengths of the ladder L.

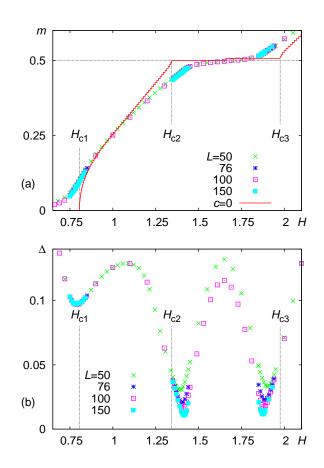


FIG.12: Finite-size e ects on m agnetization (a) and energy gap (b) in the presence of a small anisotropy c = 0.03. The solid line shows m (H) for c = 0 and L = 150. The dotted lines m ark the critical elds H $_{c1}$, H $_{c2}$, and H $_{c3}$. L is the length of the ladders.

The introduction of the transverse eld destroys the magnetization plateaux: the spin projection S^z is no longer conserved. However, the fate of the quantum critical points is di erent for the transitions out of the integer (H_{cl}) and fractional (H_{c2} and H_{c3}) magnetization plateaux. A complete lack of nite-size e ects near H_{c1} is a good indication that the magnon condensation point H_{c1} has become a crossover. In contrast, near the points of spinon condensation, H_{c2} and H_{c3}, the energy gap is still sensitive to the system size, indicating that the critical points survive the introduction of anisotropy.

A. Anisotropy and m agnon condensation

As noted above, the introduction of even a weak staggered eld (h = 0.03H) completely suppresses nite-size e ects in ladders of length L = 50 and more. This is fully consistent with the scaling theory of Bose condensation in the presence of a sym metry-breaking transverse eld.^{7,25} A nite transverse eld h = cH generates a nite correlation length / 1 / c $^{4=5}$. Evidently, for

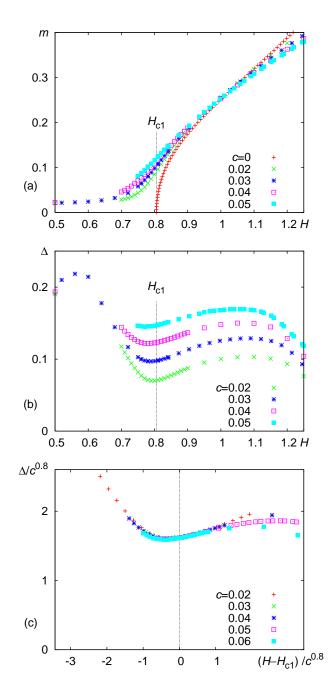


FIG.13: M agnetization (a) and energy gap (b) near H $_{\rm cl}$ for several values of the anisotropy parameter c (see text). (c) Scaling of the energy gap near H $_{\rm cl}$. The dotted line shows the location of the critical eld.

c = 0.03 we have < 50, so that ladders with L 50 are already in the therm odynam ic lim it.

The magnetization and energy gap for several values of anisotropy c are shown in Figs. 13(a) and (b). The data are in agreement with the scaling theory.²⁵ As shown in Fig. 13(c), the energy gap obeys the scaling law

$$(H H_{c1}; c) = c^{4=5} ((H H_{c1})c^{4=5}): (26)$$

Exactly at H $_{\rm c1}$ the energy gap is proportional to $c^{4=5}$,

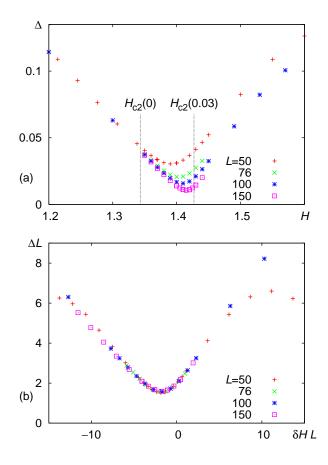


FIG.14: Finite-size scaling of the energy gap near the critical eld H $_{\rm c2}$ in the presence of nite anisotropy c = 0.03. The dotted line marks the location of H $_{\rm c2}$ in the absence of anisotropy.

while the magnetization m (H $_{\rm c1})$ / $c^{2=5}$.

B. A nisotropy and spinon condensation

In contrast, for the same value of anisotropy, strong nite-size e ects are observed near the spinon condensation points H $_{\rm c2}$ and H $_{\rm c3}$ (Fig. 12). This indicates that the quantum phase transitions survive the introduction of the staggered transverse eld h_0 .

The more robust nature of the spinon transitions can be traced to the spontaneous breaking of a discrete lattice symmetry at the fractional plateau: the two ground states (Fig. 3) break any symmetry transformation that exchanges even and odd lattice rungs. The addition of the staggered eld h_0 keeps some of these symmetries intact (e.g., the translation by one lattice spacing), so that the Hamiltonian remains more symmetric than the ground states. In other words, the Z_2 translational order remains in what used to be the fractional plateau. Restoration of the Z_2 symmetry at H_{c2} (and H_{c3}) requires a phase transition, whether the transverse eld h_0 is present or not.

The di erence can also be understood by looking at the e ect of the staggered eld on the elementary excitations of the integer and fractional plateaux. By coupling to operators D_n^+ and D_n , the staggered eld adds or subtracts angular momentum 1. As a result, it creates or destroys single m agnons (spin 1) at H_{c1} and H_{c4} but pairs of spinons (spin 1/2) at H_{c2} and H_{c3}. A plausible e ective H am iltonian for the spinons with low momenta near the critical point in a weak transverse eld would be

$$H_{xxz} = \begin{bmatrix} X \\ (p^2 = 2m) a_p^y a_p + ivp (a_p^y a_p^y a_p a_p a_p) \end{bmatrix}; (27)$$

where p is the spinon momentum, / H H_{c2} is the chemical potential, and v / h_0 is a pairing eld. The energy gap behaves as follow s:

$$= p \frac{j}{m v^{2} (2 + m v^{2})} \frac{\text{if } < m v^{2};}{\text{if } > m v^{2}:}$$
(28)

The spinon condensation in 1+1 dimensions is thus similar to the commensurate{incommensurate transitions in two-dimensional statistical mechanics.²⁶ In the absence of the transverse eld h_0 , it belongs to the metal{insulator (Pokrovsky{Talapov) universality class. Switching on the eld converts the transition to the Ising universality class.

We have veried that, for a xed anisotropy c, the nite-size scaling of the energy gap is consistent with the Ising transition in 1+1 dimensions:

$$(H;L) = L^{-1}f(HL);$$
 (29)

where H = H H_{c2} (c). Note that the critical eld depends on the anisotropy parameter c. The scaling for c = 0.03 is shown in Fig.14.

As the anisotropy constant c increases, the critical elds H $_{\rm c2}$ and H $_{\rm c3}$ shift towards each other, see Fig. 15. The two elds m erge and the ordered phase disappears at a m odest value of the anisotropy c 0.06. Above this value of c, the ground state is non-degenerate and does not break the translational symmetry for any value of H .

Ideally, we would have liked to verify the universal scaling at the quantum critical point $H = H_{c2}$, c = 0, 1=L = 0, just like we did at the magnon condensation point H $_{c1}$. In this case, one expects to observe a crossover from the Ising critical behavior to that of the Pokrovsky {Talapov class. As can be inferred from Eq. (28), the energy gap is expected to cross over from $H_{c2} \dot{f}^{=2}$ in the for- H_{c2} jon the gapped side to HΉ merly gapless region. We have not been able to observe this crossover. This failure may be related to the narrowness of the region where the spinons can be treated as noninteracting ferm ions with a quadratic energy dispersion. (See Sec. IIIB 2.) To observe the crossover, one probably needs to work with a very small anisotropy c (we went down to 5 10^4) and rather long ladders to avoid nite-size e ects.

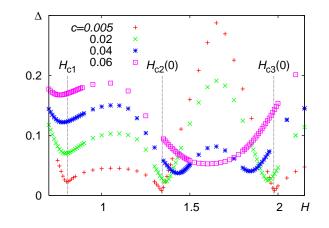


FIG.15: Energy gap as a function of the eld for several values of an isotropy c in a ladder of xed length L = 50. The dotted lines m ark the critical elds H $_{c1}$, H $_{c2}$, and H $_{c3}$.

V. DISCUSSION

W e have presented a m odelofa one-dim ensional quantum antiferrom agnet in external magnetic eld. The system exhibits both integer and fractional magnetization plateaux. The quantum critical points at the ends of an integer plateau are well-described by the Bose condensation of m agnons. At low densities, the condensing m agnons behave as hard-core bosons or, alternatively, can be described as weakly interacting ferm ions. The introduction of a weak anisotropy fully breaking the 0 (2) symmetry of the model replaces the quantum phase transition with a crossover. In contrast, a fractionalm agnetization plateau breaks a Z_2 (Ising-like) symmetry of the lattice and ends in a condensation of spinons { dom ain walls in the Z₂ order parameter. M agnetization patterns at low spinon densities are explained by modeling the spinons as free ferm ions. The introduction of a weak anisotropy preserves the Z₂ sym m etry of the m odel. A s a result, the quantum phase transition at the end of a fractional plateau survives.

This di erence between integer and fractional plateaux is expected to show up in the properties of quantum antiferrom agnets in higher dimensions as well. In that respect, $SrCu_2$ (BO₃)₂, a physical realization of the Shastry-Sutherland model, is a prominent candidate, with plateaux at m = 1=8, m = 1=4 and m = 1=3that spontaneously break the translational symmetry of the crystal.^{27,28} It is well established by now that there are signi cant D zyaloshinskii-M oriya interactions in that compound²⁹ and that a gap persists in the region between the m = 0 and m = 1=8 plateaux, and closes (or has a deep m in im um) before entering the m = 1=8plateau. This behavior is rem in iscent of the gap behavior we found for the frustrated ladder. G iven the pecularities of the triplet kinetic energy in the Shastry-Sutherland m odel,^{30,31} the extension to that case of the ideas developed in the present paper is far from trivial.

A cknow ledgm ents

W e gratefully acknow ledge discussions with F.D.M. Haldane, A.Lauchli, S.M iyahara, M.O shikawa, and M. Troyer. This work was supported in part by the U.S. National Science Foundation G rants No. DMR-0348679 and DMR-0412956, by the Swiss NationalFund, and by MaNEP.

APPENDIX A: THE SPIN OPERATORS ACTING ON A RUNG

There are four states on each rung, which decompose into a singlet and a triplet under spin $S = S_1 + S_2$. We denote the singlet as jsi, and the $S_z = 1$;0; 1 components of the triplet as j+ i, jDi, and j i respectively. The spin di erence operator $D = S_1$ S_2 acts as follows:

$$D^{z}jii = j0i; D^{z}jii = jii; D^{z}ji = 0;$$

$$D j i = 2jii; D jii = 0;$$

$$D j i = 0; D j0i = 0$$
(A1)

where $D = D^{\times} iD^{\vee}$.

APPENDIX B:SPINON ENERGY AT O (J^2)

To compute the second-order correction to the XXZ H am iltonian, one needs the action of H $_2$ on states com – prised of singlets and $S_z = 1$ triplets. It follows from Eq. (A1) that D $_n$ D_{n+1} acts non-trivially only on nearest-neighbor pairs of singlets, giving for one pair

$$H_{2}jsi = \frac{J}{2}(j + i + j + i j00i)$$
 (B1)

O ne can now do second-order perturbation theory to compute the correction to the XXZ H am iltonian coming from annihilating and creating pairs of triplets out of the adjacent singlet states. Since these pairs are created between other magnons when the system is near the m = 1=2 plateau, the perturbation theory requires the diagonalization of H₁ on a length-4 chain of triplets. C alling the resultant states $_i$ and their H₁ eigenvalues $_i$, one nds that the shift in energy com ing from having singlets on adjacent sites is

$$E_{ss}^{(2)} = \frac{X}{i} \frac{j_{1}j_{1}j_{2}j_{1}+ss+ij^{2}}{2} = C (J) J^{2}; \quad (B2)$$

where

$$C = \frac{1=20}{2} + \frac{1=5}{2+J} + \frac{(5 \quad p \quad \overline{21})=20}{2 \quad \frac{1+p \quad \overline{21}}{2}J} + \frac{(5+p \quad \overline{21})=20}{2+\frac{1+p \quad \overline{21}}{2}J};$$
(B 3)

At J = 0.625 we obtain C = 2.026. The largest contribution comes from the last term where the excited state lies rather close to the spinon (an energy di erence of 0.255).

APPENDIX C:MAGNON ENERGY AT O (J^2)

In Sec. IIIB 1, we have determ ined the inverse m agnon m ass to leading order in J. Here we evaluate the nextorder correction in the lim it of well-separated energy scales (3). To this end, we consider the state of the ladder with a single $S^{z} = +1$ triplet in the background of singlet states. For J = 0 any such state is an eigenstate of the Ham iltonian $H_{0} + H_{1}$ (2). The rst-order correction in J induces the hopping of the m agnon to the next site with the am plitude J=2, yielding an inverse m ass 1=m = j J j.

Second-order corrections to the m agnon kinetic energy include hopping through interm ediate states with additional m agnons. An example of such a process is shown in Fig. 5. Such a process involves the creation of a pair of m agnons with total spin 0 next to the original m agnon and the subsequent destruction of a m agnon pair by the perturbation term H₂. Since both of these events have the am plitude O (J), we may treat the dynam ics of the interm ediate 3-m agnon state using the zeroth-order H am iltonian H₀ + H₁. At that level, the 3-m agnon com - posite is in m obile. However, it has some intermaldynam - ics: the spins of the individual m agnons S^z_n m ay uctuate. We therefore rst discuss the intermal dynam ics of the com posite.

A 3-m agnon composite with the total spin S z = +1 has 6 internal states:

In this basis, $H_0 = 3$ H, while

$$H_{1} = J \begin{bmatrix} 0 & 0 & 0 & 0 & 0 & 0 & 1 \\ B & 0 & 2 & 0 & 1 & 0 & 1C \\ B & 0 & 0 & 0 & 1 & 0 & 0C \\ B & 0 & 1 & 1 & 0 & 1 & 0C \\ 0 & 0 & 0 & 1 & 0 & 1A \\ 1 & 1 & 0 & 0 & 1 & 0 \end{bmatrix}$$
(C2)

The lowest energy composite state is close to that shown in Fig.5(b) and has the energy 3 H 3J. The energy gap between the magnon and the 3-magnon composite is $_1 = 2$ 3J. Our numerical studies were done on a system with J = 0:625, which yields a gap $_1 = 0:125$, comparable to the perturbation strength J = 0:15. It is therefore not surprising that the leading-order result for the magnon mass was not reliable.

To evaluate corrections at O (J^2), we exam ine the hybridization of the magnon a_n with the symmetric 3-magnon composites c_n (where = 1:::6 is the internal

index):

where and are matrix elements involved in creating a 3-m agnon composite centered on the left or on the right of the magnon:

=
$$hsjc_{n}H_{2}a_{n+1}^{y}jsi;$$
 = $hsjc_{n}H_{2}a_{n-1}^{y}jsi;$ (C 4)

where jsi is the all-singlet vacuum state. E limination of the hybridization term to O (J) via a unitary transformation

$$c_n$$
 7 c_n (a_{n-1} + a_{n+1}) = (C5)

generates an additionalm agnon hopping term at 0 (J^2):

$$X^{6} \longrightarrow X_{n} a_{n+1}^{y} a_{n+1} + H c:$$
 (C 6)

This yields the inverse m agnon m ass

$$1=m = j J j + 8 - (C7)$$

= $j J j + 2 \frac{1}{6} \frac{1}{2 J} + \frac{5}{3(2 3J)} J^{2}$:

The calculation is $\sin plied$ because the one-m agnon state only couples to three of the six composite states. For our choice of the coupling constants, the second-order correction to the inversem ass (0.575) is alm ost four times as large as the rst-order term (0.15) thanks to the sm all energy gap between one- and 3-m agnon states.

The same unitary transform ation allows us to determ ine the shift of the m agnon energy at this order:

$$_{1;1} = \frac{1}{6} + \frac{5}{3(2 \quad 3J)} \quad J^2 + E_{Casim ir}$$
 (C8)

The second term comes from the e ect of the magnon on the vacuum. The Ham iltonian term H $_2$ creates virtual excitations in the form of two triplets on adjacent rungs. These virtual processes shift the vacuum energy by

$$E_{0} = \frac{X}{\frac{1}{2}p_{1}H_{2}j_{1}f_{2}} = \frac{3L J}{4(2 2J)}; \quad (C9)$$

where \dot{p}_i is the interm ediate state (B1) with two triplets next to each other. In the presence of a magnon the vacuum uctuations are suppressed in the immediate vicinity of the magnon. The factor L in Eq. (C9) is replaced with L 4, increasing the energy of the 1-m agnon state by the C asim ir term in Eq. (C 8)

$$E_{Casim ir} = 3 J^2 = 2(1 J)$$
: (C10)

The second-order correction to the ${\tt m}$ agnon condensation ${\tt eld}$ is then

$$H_{c1} = _{1;1} = 9:5 J^2 = 0:214$$
: (C11)

A gain, because of the sm all energy gap to excited states, the second-order correction to H $_{\rm cl}$ exceeds the rst-order one ($\,$ 0.15) and does not im prove the agreem entw ith the num erics.

APPENDIX D:ENVELOPE OF STAGGERED M AGNET IZATION

In this Section we derive the expression for the envelope of the staggered magnetization (21). We work in the continuum limit and treat spinons as noninteracting fermions in a box with 0 < x < L. Since each spinon serves as a dom ain wall, the envelope E (x) is found by averaging the operator

$$\hat{E}(x) = \sup_{i=1}^{Y^{r}} sgn(x_{i} x)$$
(D1)

over the (fully antisym m etric) wavefunction of r spinons

$$(x_1:::x_r) = \frac{1}{p_{r_i}} X Y^r_{fkg} (D2)$$

where $\mathbf{"}_{fkg} = \mathbf{"}_{k_1 \dots k_r}$ is the fully antisymmetric tensor with $\mathbf{"}_{12 \dots r} = +1$.

The averaging yields

$$E(\mathbf{x}) = \frac{1}{r!} \frac{X}{r!} \frac{X}{f_{kg} f_{lg}} \mathbf{"}_{fkg} \mathbf{"}_{flg} S_{k_1 l_1}(\mathbf{x})$$
(D3)

with the matrix $S_{ij}(x)$ de ned in Eq. (22). It can be simplied by noting that " $_{fkg}$ " $_{flg} = (1)^p$, where P is the permutation that maps fkg into flg. Shifting from the sum over fkg and flg = P (fkg) to a sum over fkg and P allows the sum over fkg to be performed trivially to obtain

$$E(x) = \begin{cases} X & Y^{r} \\ (1)^{p} & S_{iP_{i}}(x) = det S(x): \end{cases} (D4)$$

APPENDIX E:REDUCTION OF STAGGERED M AGNETIZATION

The domain wall magnetization envelope will be reduced by the presence of quantum uctuations. The leading ordere ect is the creation and subsequent annihilation of a pair of dom ain walls due to the interchange of a singlet and a triplet on neighboring sites. The dom ain wall H am iltonian for the XXZ chain is^{32}

$$H = \sum_{j}^{X} \frac{J}{2} c_{j}^{y} c_{j} + \frac{J}{2} (1 \quad c_{j}^{y} c_{j})$$
(E1)
$$(c_{j+1}^{y} c_{j-1} + c_{j+1} c_{j-1} + H.c.);$$

where the c operators obey ferm ionic commutation relations. W e shall ignore the quartic term s in this H am iltonian in the approximation of low spinon density.

Since these dom ain walls represent boundaries between the Neel states with $S_n^z = (1)^n = 2$ and $(1)^{n+1} = 2$, the expectation value of the spin on rung n in a state j i is

$$hS_n^z i = \frac{(1)^n}{2}h \not E_n j i \qquad (E2)$$

in addition to the spin carried by the spinons them selves. Here $E_n = (1)^{s(n)}$, where s(n) is the number of spinons to the left of rung n.

The spinon-num ber changing term s in the H am iltonian can be eliminated to lowest order in = J=J by the unitary transformation

We can write the eigenstates of H as $j i = e^B j^{-}i$, where $j^{-}i$ is an eigenstate of $e^{-B} H e^{B}$ with de nite spinon number. We now have that

Here we have used the relation

$$c_m E_n = sgn(m n) E_n c_m$$
 (E 5)

and its adjoint. Note that the storder term vanishes because the operator $[B; E_n]$ includes a net change in the number of spinons. The O (1=L) piece arises from terms

in the commutator proportional to the spinon density operator. The second order term is independent of the number of spinons. Hence, the leading e ect of the quantum uctuations is to reduce the value of the staggered magnetization by a factor of 1 ($J=J^2$).

- ¹ S. Sachdev, Quantum phase transitions (Cambridge University Press, 2001).
- ² G.R.Stewart, Rev.M od.Phys.56, 755 (1984).
- ³ D.Bitko, T.F.Rosenbaum, and G.Aeppli, Phys.Rev. Lett. 77, 940 (1996).
- ⁴ M.Greiner, O.M andel, T.Esslinger, T.W.Hansch, and I.Bloch, Nature 415, 39 (2002).
- ⁵ I.A eck, Phys. Rev. B 41, 6697 (1990).
- ⁶ T.Giam archiand A.M.Tsvelik, Phys.Rev.B 59, 11398 (1999).
- ⁷ M.P.A.Fisher, P.B.W eichman, G.Grinstein, and D.S. Fisher, Phys. Rev. B 40, 546 (1989).
- ⁸ M.Oshikawa, M.Yamanaka, and I.A eck, Phys. Rev. Lett. 78, 1984 (1997).
- ⁹ P.Fendley, K.Sengupta, and S.Sachdev, Physical Review B 69, 075106 (2004).
- ¹⁰ P. Lechem inant and E. Orignac, Physical Review B 69,

174409 (2004).

- ¹¹ F.H.L.Essler and I.A eck, J. Stat. Mech. P 12006 (2004).
- ¹² M. Oshikawa and I. A eck, Phys. Rev. Lett. 79, 2883 (1997).
- ¹³ F.M ila, Eur. Phys. J.B 6, 201 (1998).
- ¹⁴ D.C.Cabra, A.Honecker, and M.Pujol, Phys.Rev.Lett. 79, 5126 (1997).
- ¹⁵ A.Honecker, F.M ila, and M.Troyer, Eur. Phys.J.B 15, 227 (2000).
- ¹⁶ C.N.Yang and C.P.Yang, Phys. Rev. 151, 258 (1967).
- ¹⁷ F.D.M.Haldane, J.Phys.C 14, 2585 (1981).
- ¹⁸ M .Fow ler and M .W .Puga, Phys.Rev.B 18, 421 (1978).
- ¹⁹ S.R.W hite, Phys. Rev. Lett. 69, 2863 (1992).
- ²⁰ R.M.Noack and S.R.Manmana, A P Conf. Proc. 789, 93 (2005).
- ²¹ F.D.M.Haldane, Phys. Rev. Lett. 45, 1358 (1980).

- ²² S.R.W hite, I.A eck, and D.J.Scalapino, Phys. Rev.B 65, 165122 (2002).
- ²³ Q. X ia and P. S. R iseborough, J. Appl. Phys. 63, 4141 (1988).
- ²⁴ S.Sachdev, Phys. Rev. B 45, 12377 (1992).
- ²⁵ J.-B. Fouet, O. T chemyshyov, and F. M ila, Phys. Rev. B 70, 174427 (2004).
- ²⁶ M. den N ijs, in P hase Transitions and Critical P henom ena, edited by C. D om b and J. L. Lebow itz (A cadem ic P ress, 1988), vol. 12.
- ²⁷ H.Kageyama, K.Yoshimura, R.Stem, N.V.Mushnikov, K.Onizuka, M.Kato, K.Kosuge, C.P.Slichter, T.Goto, and Y.Ueda, Phys. Rev. Lett. 82, 3168 (1999).
- ²⁸ K. Kodama, M. Takigawa, M. Horvatic, C. Berthier, H. Kageyama, Y. Ueda, S. Miyahara, F. Becca, and F. Mila, Science 298, 395 (2002).
- ²⁹ K. Kodama, S. Miyahara, M. Takigawa, M. Horvatic, C.Berthier, F. Mila, K. Kageyama, and Y. Ueda, J. Phys.: Condens. Matter 17, L61 (2005).
- ³⁰ S.M iyahara and K.U eda, J.P hys.: Cond.M att. 15, R 327 (2003).
- ³¹ R.Bendjama, B.Kumar, and F.Mila, Phys.Rev.Lett. 95,110406 (2005).
- ³² G.Gom ez-Santos, Phys. Rev. B 41, 6788 (1990).