# Long wavelength structural anom alies in jam m ed system s

Leonardo E. Silbert<sup>1</sup> and Moises Silbert<sup>2;3</sup>

<sup>1</sup>Department of Physics, Southern Illinois University, Carbondale, Illinois 62901, U.S.A.

<sup>2</sup> Institute of Food Research, Norwich Research Park, Colney, Norwich NR4 7UA, U.K. and

 $^3$  School of M athem atics, U niversity of East Anglia, N orw ich NR4 7T J, U K .

The structural properties of static, jam m ed packings of monodisperse spheres in the vicinity of the jam m ing transition are investigated using large-scale computer simulations. At small wavenum ber k, we argue that the anom abus behavior in the static structure factor, S (k) k, is consequential of an excess of low-frequency, collective excitations seen in the vibrational spectrum. This anom abus feature becomes more pronounced closest to the jam m ing transition, such that S (0) ! 0 at the transition point. We introduce an appropriate dispersion relation that accounts for these phenom ena that leads us to relate these structural features to characteristic length scales associated with the low-frequency vibrationalm odes of these system s. When the particles are frictional, this anom abus behavior is suppressed providing yet more evidence that jam m ing transitions of frictional spheres lie at lower packing fractions that that for frictionless spheres. These results suggest that the m echanical properties of jam m ed and glassy m edia m ay therefore be inferred from m easurem ents of both the static and dynam ical structure factors.

PACS num bers: 61.43 F s64.70 P f81.05 Rm

### I. IN TRODUCTION

The emergence of similarities between the properties of m olecular glasses, dense colloidal suspensions, foam s, and granularm aterials, have led to the notion of jam ming [1] - the transition between solid-like and uid-like phases in disordered system s - as a manner through which one can gain a deeper understanding of the traditional liquidglass transition and the fascinating, com plex phenom ena observed in am orphousm aterials in general [2]. A lthough there has recently been som e works highlighting the differences between the onset of rigidity in jammed matter and glassiness [3, 4], the emphasis in this work is on the com monalities between the two [5, 6, 7, 8]. Here, we aim to provide a heuristic physical picture that accounts for speci c, long wavelength, structural features that em erge in the jam m ed state and relate these features to their dynam ical properties.

D onev et al. [9] found that in the hard sphere jamm ing transition, the structure factor, S (k), exhibits a linear dependence on wavenum ber k jkj.

$$S(k) / k as k! 0$$
 (1)

This behavior of S (k) suggests that the total correlation function h (r), decays as jr<sup>4</sup> j at large separations r, as deduced from the asymptotic estimates of Fourier transforms [10, 11, 12]. Similarly it suggests a long range behavior for the direct correlation function c(r). This is indeed in contrast to standard liquid state theory for liquids whose constituents interact via a nite range potential - hence c(r) is short ranged - which predicts, S (k) / k<sup>2</sup>. This anom alous low k behavior can be interpreted as being indicative of the suppression of long wavelength density uctuations due to hyperuniform ity [13]. Here, we propose an alternative interpretation related to large length-scale collective dynam ics.

This paper is arranged as follows. We provide a brief

overview of the M olecular D ynam ics (M D) simulations used here to generate liquid and jammed states. We then review previous results from studies of the jamming transition pertinent to the discussion here. This is followed by a discussion on the relevant concepts from liquid state theories that indicate that our results and those of R ef. 9 for frictionless particles are indeed rather unusual. We then present our results for the static structure factor, S (k), at sm all values of the wavenum ber k, in our jammed, model glassy system. We then put forward a conjecture that relates the asymptotic behavior of S (k) to an excess of vibrational modes relative to the D ebye m odel. We end with results from ongoing work on frictional system s and conclusions.

### II. SIM ULATION MODEL

The computer simulations performed here are for monodisperse, soft spheres of diameter d and mass m, interacting through a nite range, purely repulsive, one-sided, harm onic potential,

$$V(\mathbf{r}) = \frac{{"}^{2} (d \mathbf{r})^{2} \mathbf{r} < d;}{0 \mathbf{r} > d}$$
(2)

where  $r = jr_i$   $r_j j$  is the center-to-center separation between particles i and j located at  $r_i$ . The strength of the interaction is parameterized by ", which is set to unity in this study. Most of the results presented below are for frictionless particles, with friction coeccient

= 0. We also present prelim inary results for frictional packings using a static friction model [14] to compare between frictionless and frictional systems. In the frictional packings the particle friction coe cient was varied,
0.01 1.0. We simulated systems ranging in size,
1024 N 256000 particles, in cubic simulation cells of

size 10d . L . 50d, with periodic boundary conditions, over a range of packing fractions, = N  $d^3=L^3$ .

The jam ming protocol im plan ented here to generate zero-tem perature jammed packings is similar to other soft-sphere protocols [15, 16]. Initially, starting from a collection of spheres random ly placed in the simulation cellat low packing fraction i = 0.30, we compressed the system to a speci ed over-compressed state, = 0:74,m in in izing the energy of the system in a steepest descent m anner. At this value of = 0.74, all the particles experience overlaps with several other particles - their contact neighbors. The packings are mechanically stable and disordered with no signs of long range order. To < 0:74, we then incrementally generate packings at reduced in steps of, 10  $^{6}$  $10^{2}$ , m in im izing the energy after each step. This allowed us to accurately determ ine the location of the jam m ing transition where the system unjams at a packing fraction c (see below), for each independent realization, down to an accuracy of 10 <sup>6</sup> in for N 10000 and an accuracy of 10  $^3$  for N > 10000. For the largest system, N = 256000, we generated four independent con gurations at each value of .

We also studied equilibrated liquids of frictionless spheres at a dimensionless temperatures T = 0.01. This value of T was chosen to compare and contrast our results between liquid and jam med states.

Ourmain tool of analysis is the static structure factor S(k), which we obtain in the standard way as a direct Fourier transform of the particle positions,

$$S(k) = \frac{1}{N} \sum_{i=1}^{N} \exp(k \pm i)^{2}$$
 (3)

Here, k is the reciprocal lattice vector for the periodic simulation cell, which is restricted to k = 2 = L. A lthough the data is noisy at the lowest wavenum bers, our largest packings (N = 256000) display the anom alous low-k behavior, as described below, well above the noise level. Throughout this study, d = m = " = 1, and all quantities have been appropriately non-dimensionalized.

#### III. REVIEW

# A. Jam m ing Transition

Friction less, purely repulsive, soft sphere system have been shown to undergo a zero-tem perature transition between jammed and unjammed phases as a function of density or packing fraction [6, 15, 16, 17, 18, 19]. In the in nite-size limit, this transition occurs at a packing fraction coincident with the value offen quoted for random close packing,  $_{rcp} = 0.64$  [6]. Above the jamming threshold >  $_{c}$ , the jammed state is mechanically stable to perturbations with non-zero bulk and shearm oduli, whereas below the transition <  $_{c}$ , it costs no energy to disturb the system [18]. The relevant param – eter here is not the absolute value of the packing fraction, rather the distance to the jam m ing transition de-

ned through, c. Thus, as a jam med state is brought closer to the transition point, ! 0, it gradually loses its mechanical rigidity and becomes increasingly soft. Intriguingly, this loss of mechanical stability as the jam m ing transition is approached can be related to diverging length scales [7] that characterize the extent of soft regions that determ ine the macroscopic behavior of system [20]. Experiments [21] have also identified growing length scales in the vicinity of the jam ming transition thus promoting the idea that the jam ming transition can be considered in the context of critical phenom ena.

In this paper, we connect the long wavelength structural features observed in S(k) to correlation lengths characterizing the typical length scale of collective, low-frequency vibrational modes in jam med, zerotem perature, disordered packings [7]. In Ref. 7 it was shown that the approach of the jamming transition in a soft sphere packing is accompanied by a dram atic increase in the num ber of low -frequency vibrationalm odes over the expected D ebye behavior. In traditional glasses, these excess low -frequency m odes in the vibrational density of states, D (!), are often referred to as the boson peak [22] in reference to the peak observed when plotting D (!)=!<sup>2</sup>. For convenience, we also employ this language here. A detailed study of D (!) for jam m ed spherepackings and the appearance of the so-called boson peak can be found in [7].

In Fig. 1 we compare the vibrational density of states for dense, soft sphere liquids (Fig. 1(a)) and am orphous jam m ed solids, identifying the location of the boson peak,  $!_{\rm B}$ , for our jam m ed system (Fig. 1(b)). The location of the boson peak tends to zero at the jam m ing transition point, i.e.  $!_{\rm B}$  ! 0, as ! 0 [7]. The two values of = 1 10<sup>4</sup> and 1 10<sup>1</sup> correspond to actual packing fraction values of = 0:6405 and 0:74 respectively, for sam ple con gurations used to generate this data.

A spociated with this excess in the vibrational density of states are two diverging length scales: the longitudinal correlation length,  $_{\rm L}$ , characterizing the scale of collective excitations of longitudinal modes contributing to the boson peak, while  $_{\rm T}$ , characterizes transverse excitations. These correlation lengths scale with the boson peak position as [7, 20],

$$!_{\rm B} / {}_{\rm L}^{1}$$
 (L: longitudinalm odes) (4)

$$!_{\rm B} / {}_{\rm T}^2$$
 (T:transverse modes): (5)

T hus, when the D ebye contribution, !  $_{\rm D}$  , is included the corresponding dispersion relations become,

$$!_{L}(k) !_{D;L} = k$$
 (6)

$$!_{T}(k) !_{D;T} = k^{2}$$
: (7)

The preceeding relations are only approximate, valid for low frequencies. They both contribute to the boson peak:

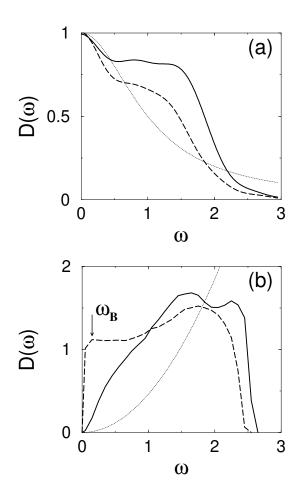


FIG.1: The vibrational density of states, D (!), for two system s of N = 1024 soft, frictionless spheres, characterized by  $_{\rm c}$  , from their zero-tem perature, jam the distance m ing transition packing fraction. Solid line:  $= 1 \ 10^{-1}$ . Dashed line: = 1 10  $^4$ . (a) Equilibrated liquids at T = 0:01, well above their respective freezing or apparent glass transition tem peratures. Data obtained from Fourier transforms of velocity autocorrelation functions, and has been rescaled such that the ! = 0 intercepts coincide. A Lorentzian function (dotted) corresponding to Langevin diusion [23] is also shown. (b) Jammed packings at zero tem perature. The location of the boson peak is identi ed as  $!_{B}$ , for = 1 10 <sup>4</sup>. In (b), the D ebye result (dotted), corresponding to the system = 0:1, was generated using values for the bulk and shear moduli [6], and is shown for com parison.

The longitudinal term by modifying the slope in the Debye relation, whereas the transverse contribution contains an anharm onic term . We discuss the relevance of these results further below.

# B. Analyticity of S(k)

In order to avoid any m isunderstanding we de ne the concepts of regular and singular in the following sense [10]. A ssum ing k to be a complex variable, for any three dimensional system interacting with tempered pairwise, additive potentials, namely when

(r) : 
$$\frac{1}{r^{3+}}$$
 as r! 1 ; > 0 (8)

and therefore integrable, j dr (r) j < 1 . Then, the structure factor, in the long wavelength lim it reads [12],

$$S(k): A j_k j + F(k^2) as k ! 0$$
 (9)

where  $=\frac{N}{V}$  is the number density, A is a constant that depends on the therm odynam ic properties of the equilibrium system, and F is an analytic function of k, regular in the neighborhood of k = 0. Thus, the second term on the right hand side of Eq. 9 is the regular contribution to S (k), whereas the rst term - originating from the potential of interaction - is the singular term.

For instance, when = 3, as in the attractive part of the Lennard-Jones potential,

$$S(k) = A jkj^{2} + F(k^{2})$$
 (10)

a result originally derived by Enderby, Gaskill, and M arch [24]. Thus, a linear behavior of the structure factor at sm all values of k corresponds to = 1. Physically, this would correspond to a charge-dipole interaction, which Chan et al. [25] have shown can only be present if long-ranged dipole-dipole interactions are also included. Thus, in the present work, the linear behavior of S (k), at sm all k, does not come from the potential of interaction, as the nite range harm onic potential used here w illonly give the regular contribution to S (k). How – ever, this does suggest that the anom alous low -k behavior originates in long-ranged correlations associated with the system.

## IV. RESULTS

# A. Frictionless Spheres

W e initially generated a num ber of over-com pressed, > c, zero-tem perature packings at various distances,

c, from the jamming transition point. We also point out that the main distinction between this work and that of Ref. 9, is that we study soft-spheres and approach the jamming transition from above, !  $^+_c$ , whereas, hard spheres necessarily approach the transition from below. In Fig. 2 we show S (k) for two soft-sphere systems at T = 0.01, well above their respective apparent glass transition tem peratures T<sub>g</sub>. (The corresponding density of states are shown in Fig. 1(a).) For = 10  $^1$ , T<sub>g</sub> < 0.001, while for smaller , T<sub>g</sub> lies

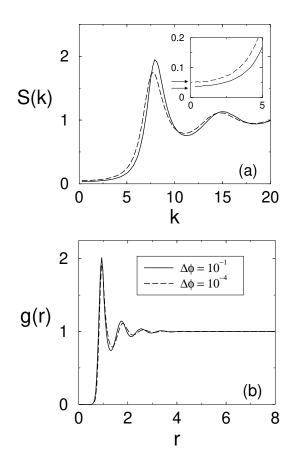


FIG. 2: Two N = 10000 soft-sphere systems in the liquid state, T = 0.01, for = 1 10  $^{1}$  and 1 10  $^{4}$  (see legend in panel (b)). This temperature is well above the respective glass transition temperatures for the two systems, T >> T<sub>g</sub>. (a) Static structure factor S (k), as a function of wavenum ber k. The inset is a zoom of the region near the origin, where the arrows indicate the non-zero intercepts as k ! 0. (b) R adial distribution function, g (r) shows a prom inent nearest neighbor peak at r 1 and correlations that die o rapidly.

below this. Qualitatively the curves are similar. We nd the usual primary peak corresponding to nearest neighbors, and, as expected from standard liquid state theory [12, 23], at lower k, S(k) /  $k^2$ , with a non-zero intercept at k = 0, which corresponds to the -nite compressibility sum rule, Fig. 2 inset. Thus, for equilibrated liquids the structure factor and the long-wavelength limit are quite insensitive to the location of the zero-temperature jamming transition, at these values of the number density,  $N = L^3 = 6 = d^3 = 1.22;1.44$  for = 0:6405 ( = 1 10<sup>4</sup>);0.74 ( = 1 10<sup>-1</sup>) respectively.

Turning our attention to the jammed phases at zero temperature [26], in Fig. 3 we show the radial distribution function g(r) and the low-k region of S (k), for N = 256000 soft-spheres systems at three values of = 1 10<sup>-1</sup>, 1 10<sup>-2</sup>, and 3 10<sup>-3</sup>. Note that in

Fig. 3 (a) we use log-log scales to clearly dem onstrate the linear region in S (k). Far from the jam m ing transition, = 1  $10^{-1}$ , S (k) plateaus near k 1 and tends to constant as k ! 0. For the system s closer to the jam - $= 1 10^{2}$  and  $= 3 \ 10^{3}$ , ming transition, there is a qualitative change in the low-k behavior of S(k). We nd a linear region, S(k) k, extending over almost an order of magnitude at low-k. We also point out that on closer inspection the linear region extends to lowerk for the system closest to the jam ming transition = 3 10<sup>3</sup>). At the smallest k attainable, point ( S(k), attens out again because the system is not ex-= 0. The radial distribution function shown actly at in Fig. 3(b) exhibits typical features characterisitc of a glassy phase; namely a split second peak an additional shoulder on the third peak.

For completeness, we exam ine the in unce of system size on the results presented here. In Fig. 4, we show S (k) at 3 10 <sup>3</sup> for three di erent system s sizes, N = 1000; 10000; 256000, corresponding to L 10; 20; 60. The main panel of Fig. 4 show s that the gross properties of S (k) do not depend on system size. O scillations in S (k) persist out to the largest k and is a consequence of the diverging nearest neighbor peak in g(r) [8]. The inset to Fig. 4 indicates that the linear portion of S (k) at sm all k becomes resolvable for N 10000.

Thus the rst aim of this work shows that, similarly to the ndings in Ref.9 for hard spheres just below the jam m ing transition point, for our soft sphere packings above

 $_{\rm c}$ , S (k) exhibits a linear behavior at sm all values of momentum transfer. Hence, this unusual behavior not only pertains to hard spheres, but also to soft spheres, both above and below the jam m ing transition point, and possibly, to nite range repulsive potentials in general. We will attempt below to produce what we believe is a reasonable explanation for the origin of this behavior which, as stated at the beginning, does appeal to a conjecture.

Since, in the long wavelength  $\lim it$ , the linear behavior of S (k) cannot arise from the singular contribution of the potential used in this work [12, 24], it can only be due to the collective excitations present in the jam m ed or glassy state [27]. The collective excitations we have in m ind are the same that are responsible for the boson peak. The range of k, over which S (k) k, characterizes the length scale over which these excitations m ay be considered collective. As one approaches the jam m ing transition, this length scale diverges, a result consistent with work on the density of states of jam m ed packings [7].

Recent work by Chum akov et al. [28] does indeed show that the excitations leading to the boson peak are predom inantly collective; in agreement with inelastic neutron scattering experiments [29]. A lthough there have been a number of theories put forward [30, 31, 32], there is, at present, no agreed explanation as to the origins of the boson peak. For the purposes of this work this is not necessary, except insofar as there is agreement that these excitations are predom inantly collective, and that the vibrationalm odes are likely to be kinetically driven.

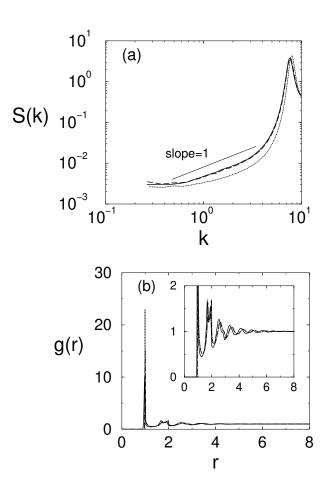


FIG.3: Zero-tem perature, jam m ed packings containing N = 256000 purely-repulsive, frictionless, soft-spheres at three dif-= 1 10  $^1$  (dotted line), 1 ferent values of  $10^{-2}$ (dashed), and 3  $10^{-3}$  (solid). (a) Static structure factor S(k). Far from the jamming transition,  $= 1 \ 10^{-1}$ ; S(k)  $= 1 \ 10^{2}$  and plateaus nears k 1. C loser to jam m ing, = 3 10<sup>2</sup>; S(k) exhibits approximately linear dependence on k over alm ost an order of m agnitude in k, extending down to low-k. A linear curve on this log-log plot is shown for comparison. (b) Radial distribution function. The jam m ing transition is characterized by a diverging nearest neigh-1, a clear splitting of the second peak [8], bor peak at r and oscillations that persist out to larger r than for the liquid state.

The arguments that follow are somewhat oversimplied, but we believe they are along the correct lines.

The following comments are in order: (i) In a system that undergoes the liquid-glass transition, the long wavelength lim it of the static structure factor, S (k ! 0), is not the therm odynam ic compressibility  $_{\rm T}$ , but a di erent value, say , which can actually be extracted from experiments [33]. (ii) Independently of the model or approximation used, the density uctuations in the glass phase are kinetically, not therm odynam ically, driven [33]. (iii) In spite of their di erent origins, the kinetic temperature, say  $T_{\rm dyn}$ , de ned for glasses, matches the E dwards

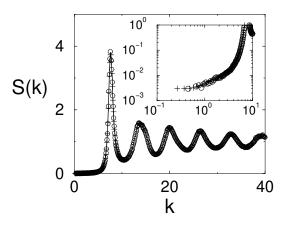


FIG. 4: S (k) at 3 10  $^3$  for di erent system s sizes, N = 1000 (line), N = 10000 (), and N = 256000 (+). O scillations persist out to large k, re ecting the dom inant nearest neighbor peak in g(r) shown in Fig. 3. The inset indicates that the linear behavior at low -k becomes better resolved with increasing system size.

tem perature,  $T_{E\,dw}$ , used in granular matter. They happen to coincide within mean eld theories when the glass is in contact with an alm ost zero tem perature heat bath, and the atherm algrains are jam med [34].

The connection between the dispersion relations and the structure factor, follows from the second moment of the dynam ical structure factor, S(k;!) [35],

$$2 \int_{0}^{Z_{1}} d! !^{2} S(k;!) = \frac{2}{0} k^{2}; \qquad (11)$$

where  $_0 = _0$  (T) (for a system in therm odynamic equilibrium  $_0^2 = \frac{k_B T}{m}$ , where  $k_B$  is Boltzm ann's constant). The static structure factor is the zero m om ent of S (k;!),

$$S(k) = d! S(k;!):$$
 (12)

W e now put forward the following conjecture: assume that there is only one very well de ned collective mode with dispersion relation  $!_B$  (k), the boson peak. This gives us a relation between the asymptotic long wavelength behavior of S (k) and the boson peak,

$$S(k;!) = S(k) (! !_B(k))$$
 (13)

whence,

S (k) = 
$${}_{0}^{2} \frac{k^{2}}{2!_{B}^{2} (k)}$$
: (14)

This collective mode is associated with vibrational excitations with a wavelength of the order of the correlation length of the jam med state. We expand the dispersion relation at these small values of momentum transfer [27]

$$!_{\rm B}$$
 (k) = ck + ak<sup>2</sup> + :::: (15)

In Eq.15, c is the speed of sound, and the second term on the rhs denotes departures from the usual D ebye behavior, such that both c and a are independent of k. Replacing Eq.15 into 14, in the lim it of k ! 0, we nd,

$$S(k) = \frac{2}{2c^2} + 2 \frac{a}{c}k + O(k^2)$$
 (16)

Thus, on comparing Eqs. 15 and 16 to Eqs. 6 and 7, it transpires that it is the transverse m odes that contribute to the linear behavior of S (k). On the other hand, the longitudinal components, Eq. 6, only contribute a constant term to S (k), m odifying the slope of the D ebye relation.

W e illustrate the di erences in the dispersion behavior  $= 10^{6}$  and  $10^{1}$  in Fig. 5. at two extrem e values of These results were obtained from diagonalization of the dynam icalm atrix for system s w ith N = 10000 and then locating the peaks in the transverse components of the Fourier transform s of the eigenm odes - transverse m ode structure factors [36, 37] - and then averaging over a sm all range of frequencies. The data shown in Fig. 5 distinguishes between the regular, linear dispersion relation that dom inates the dispersion behavior far from the jam -= 10<sup>1</sup>, while the quadratic conm ing transition at tribution to the dispersion behavior is signi cant closer  $= 10^{6}$ . to the jam m ing transition,

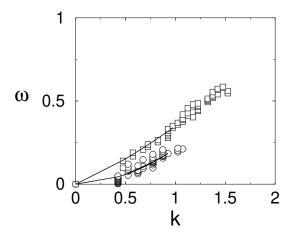


FIG.5: Transverse dispersion behavior for  $= 10^{-1}$  () and 10<sup>-6</sup> (). The solid lines correspond to quadratic ts to the data as in Eq.16. D at obtained from the low-frequency portion of the transverse structure factors of the vibrational m odes for N = 10000.

From the analysis we obtain the transverse speed of sound,  $c_t$ , as a tting parameter. At these two compressions:  $c_t$  0.26( = 10<sup>-1</sup>) and  $c_t$  0.023( = 10<sup>-6</sup>). The actual values calculated from the bulk and shear moduli data [6] give:  $c_t$  0.28( = 10<sup>-1</sup>) and  $c_t$  0.018( = 10<sup>-6</sup>). Therefore, we not reasonable agreement within this approximation. If we use only a linear dispersion relation we not that the values of  $\varphi$ 

com puted here and the actual values [6] vary by as much as an order of m agnitude. This can be realized by the observation that a linear t to data for  $= 10^{6}$  does not pass through the origin as required in the hydrodynam ic lim it.

The linear feature of S (k) in the small-k regime appears here as a consequence of assuming an \excess" relative to the D ebye m odel for the dispersion relation, and only one collective mode. A lthough the \excess" model used here appears as an approximation appropriate for the low-k regime, we have reconciled this with existing results on the emergence of characteristic length scales associated with these collective excitations. M ore generally, however, it does suggest that the boson peak and the linear behavior of S(k), as k ! 0, are two sides of the same coin. Therefore, this anom alous suppression of long-wavelength density uctuations em erges as a consequence of large length-scale correlated dynamics in the low-frequency modes of the jam med solid. Furthermore, although the boson peak has been traditionally associated with the glassy phase, recent low frequency R am an spectroscopic studies of glassy, supercooled, and molten silica reveal that the boson peak persists into the liquid phase [38]. This also appears to be the case with other network systems (see references in Ref. 38) which, in the molten state, show a distinctive prepeak at small k in S (k). This prepeak is indicative of interm ediate range order in those melts, representing a characteristic length in those melts that measures the correlations between the centers of \clusters" present in the liquid state. This interm ediate-range clustering m ay in fact prom ote longer wavelength correlated dynam ics in the liquid state. It may therefore be interesting to investigate experimentally, and by means of MD simulations, whether the low k-behavior of S (k) in those system s is also linear, both in their glassy and liquid phases.

### B. Frictional Packings

Studies on jam med packings of frictional particles are less well-developed. The picture that is emerging is that frictional packings undergo a similar zero-tem perature jam m ing transition at packing fractions which now become friction dependent [39, 40, 41, 42]. In the limit of high friction coe cient the frictional jam m ing transition coincides with the value associated with random loose packing,  $_{\rm rlp}$  0.55 [43, 44, 45]. Thus the relevant param eter that m easures the distance to the jam m ing transition now becomes a friction-dependent quantity, () [42].

W e test these concepts through S (k) for packings over a range of friction coe cients at the same = 0:64, which translates to di erent values of (). Our prelim inary results in Fig. 6 are data for S (k) for jam med packings with 0 1. At this xed value of = 0:64, () increases with increasing friction coe cient. Therefore, we expect that the anom alous linear

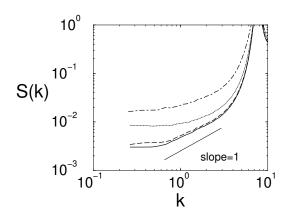


FIG. 6: Log-log plot of the static structure factor S (k), focusing on the low-k region. All packings at the same = 0:64, contain N = 256000 purely-repulsive, monodisperse, soft-spheres, with di erent friction coe cients = 0 (solid line); 0:01 (dash); 0:1(dot); 1:0(dot dash).

behavior in the low-k region of S (k) should become less prominent with increasing . Indeed this trend is observed in Fig. 6, thus providing yet further evidence that the jamming transition point shifts to lower with increasing friction. To recover the linear behavior at low-k in frictional packings we would therefore need to study mechanically stable packings at lower . This work in ongoing.

# V. CONCLUSIONS

In conclusion, we have provided a physical, albeit naive, explanation for the observation of the apparent suppression of long wavelength density uctuations in jam med model glassy materials. We submit that it is the presence of low-frequency, collective excitations, mainly of transverse character, contributing to the excess of low frequency modes, that are responsible for the linear behavior at low-k in S (k). The relevant length scale here is the transversal correlation length that contributes to the diverging boson peak in the jam med phase. This low-k feature is most pronounced in the model system studied here for soft particles at packing fractions above the zerotem perature jam m ing transition matching the behavior on the other side of the jamming transition for hard spheres. This connection between the long-wavelength behavior on either side of the transition reinforces the view that the jamming transition is critical in nature. A lineagh we also point out that the jamming transition is very di erent from a thermodynamic liquid-gas critical point in that we do not observe a divergence in S (k = 0), but rather it becomes zero.

M oreover, we expect that as the transition is approached,

<sub>0</sub>(T)!0) S(0)!0 as ! 0: (17)The dependence of  $_0$  (T) on a generalized tem peraturelike quantity, T , in jam m ed packings is consistent with the concept of the angoricity [46, 47]. This plays the role oftem perature in packings of elastic particles and goes to zero when the particles fallout of contact which occurs at the jam m ing transition. Future studies m ay also provide a way to understand the connection between di erent tem perature de nitions relevant to the study of therm al and jam m ed system s. O ur prelim in any data for frictional packings also provide further evidence that the location of the jam m ing transition occurs at lower packing fractions with increasing friction coe cient. The underlying nature of the low -frequency m odes in frictionalm aterials has yet to be investigated in three dimensional systems and form spart of ongoing work. W hen friction is present the modes will contain not only the translational character as seen in frictionless systems, but also rotational character due to the additional degrees of freedom .

This anom abus low-k behavior is also likely to be present in other, nite range, model repulsive systems. These features may be detected, using the appropriate spectroscopy, in (hard-sphere) colloidalglasses, and granular packings, which can be prepared close to their respective jamming transitions.

## A cknow ledgm ents

W e are grateful to G ary B arker for insightful discussions on some aspects of this work. LES is especially grateful to Jane and G ary M cIntyre for support during the course of this work and also gratefully acknow ledges the support of the N ational Science Foundation CBET -0828359.

- [1] A.J.Liu and S.R.Nagel, Nature 396, 21 (1998).
- [2] A. Coniglio, A. Fierro, H. J. Herrmann, and M. Nicodem i, eds., Unifying Concepts in Granular Media and Glasses (Elsevier, Amsterdam, 2004).
- [3] R. Mari, F. Krzakala, and J. Kurchan, Phys. Rev. Lett. 103, 025701 (2009).
- [4] I. Biazzo, F. Caltaginone, G. Parisi, and F. Zam poni, Phys. Rev. Lett. 102, 195701 (2009).
- [5] C.S.O'Hem, S.A. Langer, A.J. Liu, and S.R. Nagel, Phys. Rev. Lett. 86, 111 (2001).
- [6] C.S.O'Hem, L.E.Silbert, A.J.Liu, and S.R.Nagel, Phys. Rev. E 68, 011306 (2003).
- [7] L.E.Silbert, A.J.Liu, and S.R.Nagel, Phys. Rev. Lett. 95, 098301 (2005).
- [8] L.E. Silbert, A.J. Liu, and S.R. Nagel, Phys. Rev. E 73, 041304 (2006).

[10] M.J.Lighthill, Introduction to Fourier analysis and generalised functions (CUP, Cambridge, 1978).

Lett. 95, 090604 (2005).

- [11] G. Stell, in Statistical M echanics, Part A: Equilibrium Techniques, edited by B.J.Berne (Plenum Press, New York, 1977).
- [12] J. H. Nixon and M. Silbert, J. Phys. C: Solid State Physics 15, L165 (1982).
- [13] S.Torquato and F.H. Stillinger, Phys. Rev. E 68, 041113 (2003).
- [14] L. E. Silbert, D. Ertas, G. S. Grest, T. C. Halsey, D.Levine, and S.J.Plim pton, Phys. Rev. E 64, 051302 (2001).
- [15] H.A.Makse, D.L.Johnson, and L.M.Schwartz, Phys. Rev. Lett. 84, 4160 (2000).
- [16] H.P.Zhang and H.A.Makæ, Phys. Rev. E 72, 011301 (2005).
- [17] N.M enon and D.J.Durian, Science 275, 1920 (1997).
- [18] C.S.O'Hem, S.A.Langer, A.J.Liu, and S.R.Nagel, Phys. Rev. Lett. 88, 075507 (2002).
- [19] W.G.Ellenbroek, E.Som fai, M.van Hecke, and W.van Saarloos, Phys. Rev. Lett. 97, 258001 (2006).
- [20] M.W yart, L.E.Silbert, S.R.Nagel, and T.A.W itten, Phys. Rev. E 72, 051306 (2005).
- [21] F. Lechenault, O. Dauchot, G. Biroli, and J.P. Bouchaud, Europhys. Lett. 83, 46003 (2008).
- [22] W.A.Phillips, ed., Am orphous solids, Low temperature properties (Springer, Berlin, 1981).
- [23] D. A. M Q uarrie, Statistical M echanics (University Science Books, Sausalito, 2000).
- [24] J.E.Enderby, T.Gaskell, and N.H.March, Proc.Phys. Soc. 85, 217 (1965).
- [25] D.Y.C.Chan, D.J.M itchell, B.W. N inham, and B.A. Pailthorpe, J.Chem. Phys. 69, 691 (1978).
- [26] B ecause we use m onodisperse spheres, we do not attem pt to gradually cool the system towards the glass tem perature, rather we analyzed the jam m ed packings that were initially generated at speci ed values of .
- [27] C.C.M atthai and N.H.M arch, Phys. Chem. Liq. 11, 207 (1982).
- [28] A.I.Chum akov, I.Sergueev, U.van Burck, W.Schim acher, T.Asthalter, R.Ru er, O.Leupold, and W.Petry,

Phys.Rev.Lett. 92, 245508 (2004).

- [29] C. M asciovecchio, A. M em et, G. Ruocco, and F. Sette, Phys. Rev. Lett. 85, 1266 (2000).
- [30] S.N.Taraskin, Y.L.Loh, G.Natarajan, and S.R.Elliott, Phys. Rev. Lett. 86, 1255 (2001).
- [31] T.S.Grigera, V.Martin-Mayor, G.Parisi, and P.Verrocchio, J.Phys. Condens. Matter 14, 2167 (2002).
- [32] M. W yart, S. R. Nagel, and T. A. W itten, Europhys. Lett. 72, 486 (2005).
- [33] W. Gotze and L. Sjogren, Rep. Prog. Phys. 55, 241 (1992).
- [34] A.Barrat, J.Kurchan, V.Loreto, and M.Sellitto, Phys. Rev. E 63, 051301 (2001).
- [35] P.A. Egelsta, An Introduction to the Liquid State (A cadem ic P ress, London, 1967).
- [36] G. S. Grest, S. R. Nagel, and A. Rahman, Phys. Rev. Lett. 49, 1271 (1982).
- [37] L.E. Silbert, A.J. Liu, and S.R. Nagel, Phys. Rev. E 79, 021308 (2009).
- [38] A. G. Kampounias, S. N. Yannopulos, and Papatheodorou, J. Non-Cryst. Solids 352, 4619 (2006).
- [39] K.Shundyak, M. van Hecke, and W. van Saarbos, Phys. Rev. E 75, 010301 (R) (2007).
- [40] E. Som fai, M. van Hecke, W. G. Ellenbroek, K. Shundyak, and W. van Saarloos, Phys. Rev. E 75, 020301 (R) (2007).
- [41] C. Song, P. W ang, and H. A. M akæ, Nature 453, 629 (2008).
- [42] L.E. Silbert, Jamming of frictional spheres, (unpublished).
- [43] G.Y.O noda and E.G.Liniger, Phys. Rev. Lett. 64, 2727 (1990).
- [44] M. Jerkins, M. Schroter, H. L. Swinney, T. J. Senden, M. Saadatfar, and T. Aste, Phys. Rev. Lett. 101, 018301 (2008).
- [45] L.E. Silbert, D.Ertas, G.S.Grest, T.C. Halsey, and D.Levine, Phys. Rev. E 65, 031304 (2002).
- [46] R. Blum enfeld and S. F. Edwards, J. Phys. Chem. B 113, 3981 (2009).
- [47] S.Henkes and B.Chakraborty, Phys. Rev. E 79, 061301 (2009).