Ergodic Properties of Microcanonical Observables

C ristian G iardina D ipartim ento di Fisica Universita di Bologna and INFN Sez. di Bologna, via Imerio 46, 40126 Bologna, Italy giardina@bo.infn.it

R oberto Livi D ipartim ento di Fisica dell'Universita, INFN Sez. di Firenze and INFM Unita di Firenze, Largo E. Ferm i 2, 50125 Firenze, Italy livi@.infn.it

A bstract: The problem of the existence of a Strong Stochasticity Threshold in the FPUm odel is reconsidered, using suitable m icrocanonical observables of therm odynam ic nature, like the tem perature and the speci c heat. Explicit expressions for these observables are obtained by exploiting rigorous m ethods of di erential geom etry. M easurem ents of the corresponding tem poral autocorrelation functions locate the threshold at a nite value of the energy density, that results to be independent of the num ber of degrees of freedom.

K eyw ords: Strong stochasticity threshold, ergodic hypotesis, m icrocanonical ensemble

I. IN TRODUCTION

M odels of interest for applications in plasm a and condensed matter physics as well as in molecular biology and chem istry are described by many degrees of freedom Ham iltonians of the form

$$H = \frac{X^{N}}{2m} \frac{p_{i}^{2}}{2m} + V (fq_{i}g)$$
(1)

where V (fq_ig) is a nonlinear interaction potential among the N particles of mass m, located on a regular lattice, whose sites are labelled by the integer index i. The displacement and momentum canonical coordinates of the i-th particle are denoted by q_i and p_i , respectively. A part ram arkable exceptions like the Toda chain [1], a generic choice for V yields a chaotic dynam ics. One of the main issues in this eld is the existence of di erent levels of chaos that typically occur when some control parameter (e.g. energy or energy density) is varied. Ferm i, Pasta and U lam in their pionecering num erical experiment [2], rst observed the strong rigidity of low k excitations that prevented equipartion of the energy among the Fourier modes over exceedingly large time scales. Izrailev and Chirikov provided an explanation of this fact in terms of the resonance-overlap criterion [3], while more re ned num erical experiments showed that, for su ciently high energies, equipartition among the Fourier modes sets in very rapidly [4{7]. In particular, already B occhieri et al. [5] raised the question of the existence of an energy threshold separating a quasi-regular dynam ics from a highly chaotic phase. Now adays, there is theoretical and num erical evidence that such a threshold does exist for large values of N. In this respect, it is worth stressing the follow ing points:

this threshold in general occurs at energy values that prevent any possibility of quantitative explanation in terms of the canonical perturbation theory;

in the strongly chaotic phase the time needed to reach equipartition is almost independent of energy and N; just beyond the threshold it suddenly increases, while the dynam ics results to be very weakly chaotic.

These remarks point out that the equipartition threshold (ET) separates de nitely di erent dynam ical regimes, in such a way that for su ciently small energies the time needed for approaching equilibrium properties may become so long that the dynam ics maintains an ordered structure over any practically available time scale. [3]. On the other hand, it should be stressed that ET does not seem to exhibit analogies with the standard scenario of equilibrium phase transitions: for instance, it is not at all clear which kind of symmetry breaking mechanism, if any, could be responsible for the slowing down of energy equipartition among the Fourier modes.

A further crucial problem concerns the persistence of ET in the therm odynam ic limit. This is a key point that recently led various authors to reconsider this problem, by exploiting di erent approaches and techniques. Let us

brie y sum marize the state of the art. Some investigations have re-ned the original approach based on the study of energy equipartition among the Fourier modes: the so-called spectral entropy was rst introduced as a global observable able to quantify the amount of energy equipartition [9,10]. The scaling properties of this quantity have been carefully analyzed in ref.s [11,12], yielding the conclusion that the time needed to reach energy equipartition scales in a nontrivial way with both the energy and N. Further num erical investigations and theoretical argum ents based on an improved treatment of the Chrikov's resonance overlap criterion [12{14] indicate that, at least for low -km odes excitations, ET should vanish in the therm odynam ic lim it.

An alternative approach to the characterization of the di erent dynam ical regimes occurring in models like (1) has been pursued by directly investigating proper geometrical features of the phase space. Concepts and tools taken from R iem annian geometry were translated in H am iltonian language in [15{17]. By exploiting such techniques it has been possible to obtain an analytic estimate in the therm odynam ic lim it of the maximum Lyapunov exponent as a function of the energy density for the FPU -m odel [18]. It exhibits a crossover between a weak and a strong chaotic regime when the energy density is increased beyond a threshold value, that has been identified as the Strong Stochasticity Threshold (SST) [19]. Sim ilar conclusions in favour of the existence of SST in the therm odynam ic lim it have been drawn by considering other specific geometrical indicators, like generalized curvatures of the phase space, whose reliability has been tested for various models [20{22]. By the way, these studies also indicate that in the strongly chaotic regime these models may still be far from ergodic.

Upon all of these remarks, one might wonder if the existence of a threshold (either ET or SST) may have some in uence on the equilibrium statistical properties of many degrees of freedom ham iltonian models. Beyond the evident interest of such a question for the foundations of Statistical M echanics, this is a crucial point form olecular dynam ics applications, that usually assume the validity of the ergodic hypothesis, i.e. the equivalence of time and ensemble averages. Such a problem would be solved from the very beginning if one could prove ergodicity for a model like (1). Unfortunately, this is possible only in a few special cases. On the other hand, it is commonly accepted that chaoticity should be su cient for reproducing reliable statistical predictions for most of the observables of physical interest. A partial disproval of this assumption was obtained in [23], where it has been shown that the equivalence between time and ensemble averages for canonical therm odynam ic observables (e.g. internal energy and speci c heat) mainly depend on the model and on the nature of the observable, rather than on the degree of chaoticity of the dynam ics.

In this paper we aim to clarify most of these open points by tackling the problem through the direct comparison of statistical and dynam ical properties of m icrocanonical therm odynam ic observables. The general form alism yielding explicit dynam ical expressions for such observables is introduced in Section II, where we also comment on their geom etrical nature. The results obtained by molecular dynam ics calculations for the FPU -m odel are reported in Section III. We show that SST is predicted by the decay rate of the temporal autocorrelation function associated with the m icrocanonical temperature and speci c heat, while ergodic-like properties are found to depend m ainly on the observable at hand, irrespectively of the degree of chaoticity of the dynam ics. C onclusions and perspectives are contained in Section IV.

II. M ICROCANON ICAL THERM ODYNAM IC QUANTITIES

The equivalence in the therm odynam ic limit of the predictions obtained from di erent statistical ensembles (canonical, canonical and G-canonical) is a widely accepted and partially proved fact [24]. Explicit expressions for therm odynam ic observables are usually computed by canonical averages. Their relation with the corresponding m icrocanonical averages was established in a celebrated paper by Lebow itz, Percus and Verlet [25]. Only recently H H. Rugh, assuming ergodicity of the phase space, obtained a general rigorous expression for the temperature of the m icrocanonical ensemble, that results to be strictly related to the geom etrical structure of the phase space [26]. A nalogously, an explicit form ula for the speci c heat at constant volume has been also obtained [27].

In what follows we are going to reproduce the expressions of these m icrocanonical therm odynam ic quantities, by exploiting a di erent approach, based on standard tools of di erential geometry (see the Appendix). We ind that any of these quantities is an explicit, even if in some cases complicate, function of the canonical coordinates. As a consequence, this geometrical approach provides a natural bridge between a dynam ical and a therm odynam ical description of the microcanonical ensemble. Upon the remarks of the previous Section, we are interested in understanding what can be inferred about therm odynam ics by molecular dynam ics experiments performed on ham iltonian models of the form (1). As we have already stressed, in general such models are known not to be ergodic in a strictly m athem atical sense. In this perspective, it could be hard to indicate more appropriate probes for testing ergodicity, than such microcanonical therm odynam ic observables.

In analogy with the rigorous approach of Rugh, we assume ergodicity in order to guarantee that the microcanonical entropy S is a well de ned quantity associated to some hypervolume in phase space, equipped with a uniform undecom posable probability measure. In the -canonical ensemble S plays the role of a generalized therm odynamic potential from which any therm odynamic quantity can be obtained by derivations w.r.t. the physical parameters energy E and volume V:

$$\frac{1}{T} = \frac{@S}{@E} \frac{1}{V} = \frac{@T}{@E}$$
(2)

$$\frac{P}{T} = \frac{QS}{QV} = \frac{1}{V_E} = \frac{QT}{QV}$$
(3)

7.

where $_{\rm E}$ is de ned as the therm all expansion coe cient in the -ensemble. In order to be correctly de ned S must ful lithe following properties:

additivity;

invariance under adiabatic reversible transform ations;

it must be a non-decreasing function for irreversible adiabatic transform ations.

Two choices are possible for the -ensemble:

A)
$$S(E;N;V) = \ln(q_N ! (E;N;V)) = \ln q_N \quad dq \, dp \ (E \quad H(q;p))$$

 $= \ln q_N \frac{Z}{H = E} \frac{d}{krH k}$
B) $S(E;N;V) = \ln(q_N^0 \quad (E;N;V)) = \ln q_N^0 \quad dq \, dp \ (E \quad H(q;p))$
 $= \ln q_N^2 \quad dq \, dp$

In these form ulae we have set the Boltzm ann constant K_B = 1, while q_N and q_N^0 are arbitrary constants to make the argument of the logarithm dimensionless.

De nition A includes all the m icrostates compatible with the constrain H = E, i.e. those m icrostates belonging to the constant energy surface $_E = f(q;p) 2$ jH (q;p) = E g. A lternatively, de nition B considers as m icrostates all those contained inside the hypervolum e $V_E = f(q;p) 2$ jH (q;p) E g limited by $_E$. Both de nitions should be equivalent in the therm odynam ic limit.

Let us recall that the phase-space = R^{2N} is given the structure of a sym pletic manifold by the fundamental sym plectic two-form $!_2 = \int_{i=1}^{N} dq_i \wedge dp_i$. The Ham iltonian H : ! R generates a vector eld I dH (where I is the fundam ental sym plectic matrix) and an associated ux that preserves the Liouville measure. For sm ooth potentials V (fq_ig) it seems reasonable to assume that V_E is limited and that E is sm ooth and connected.

Taking into account case A, one can easily obtain an expression for the m icrocanonical tem perature, that from here on we shall denote with T, through the relation

$$\frac{1}{T} = \frac{QS}{QE} = \frac{\frac{Q!}{QE}}{!}$$
(4)

Making use of a simple theorem of di erential geometry one has

$$\frac{1}{T} = \frac{\underset{H=E}{R} r}{\underset{H=E}{R} \frac{\frac{r}{kr} \frac{H}{kr}}{\frac{R}{kr} \frac{d}{kr}}} = hr \qquad \frac{r}{kr} \frac{r}{kr} \frac{H}{kr}$$
(5)

The derivation and the full expression of this form ula are reported in the Appendix.

A nalogously one can obtain an explicit form ula for the speci c heat per particle at constant volum e

$$c_{A} = \frac{1}{N} \quad \frac{\varrho_{T}}{\varrho_{E}} \quad ^{1} = \frac{1}{N} \quad 1 \quad \frac{!^{2}}{\frac{\varrho_{L}}{\varrho_{E}}^{2}} \quad \frac{\frac{\varrho^{2} !}{\varrho_{E}^{2}}}{!} \quad ^{1} \qquad (6)$$

By applying the di erential geometry theorem s reported in the Appendix the following expression is obtained

$$c_{A} = \frac{1}{N} \overset{R}{\Theta} 1 \qquad \frac{R}{H = E} \frac{d}{kr H k}^{2} \qquad \frac{R}{H = E} \frac{h}{r} \frac{r}{K} \frac{1}{kr H k^{2}} \frac{1}{kr H k}^{2} \frac{1}{kr H k}^{2} \qquad \frac{R}{H = E} \frac{h}{r} \frac{r}{r} \frac{r}{kr H k^{2}} \frac{r}{kr H k^{2}} \frac{1}{kr H k} \frac{1}{k} \frac{1}{k} \frac{1}{kr H k} \frac{1}{k} \frac{1}{kr H k} \frac{1}{k} \frac$$

Sim ilarly, one can treat case B .

The tem perature (that from here on we denote T_{kin} , for reasons that will be clear in a moment) can be obtained by introducing a vector = $(0; ...; 0; x_i; 0; ...; 0)$, that has the property r = 1, and using the divergence theorem :

$$\frac{1}{T_{kin}} = \frac{@S}{@E} = \frac{!}{R} = \frac{R}{R + E} \frac{d}{kr + k} = \frac{R}{R + E} \frac{d}{kr + k}$$
(8)

This is the usual expression deriving form the virial theorem

$$T_{kin} = h x_i \frac{\partial H}{\partial x_i} i$$
(9)

that, for H am iltonian (1) and for = 1=N (0;:::;0;p₁;:::;p_N), simpli es to

1

$$T_{kin} = < \frac{P_{N}}{\frac{1}{1} + 1} \frac{p_{1}^{2}}{N} >$$

i.e. the same expression that is obtained in the canonical ensemble. One could naively conclude that case B should correspond to the canonical ensemble for any explicit expression of therm odynam ic variables. C learly this is not the case, as one can easily conclude from the expression of the speci c heat per particle

$$c_{\rm B} = \frac{1}{N} \quad 1 \quad \frac{\frac{\theta!}{\theta E}}{!} \quad = \frac{1}{N} \quad 1 \quad h_{\rm X_{\rm I}} \frac{\theta H}{x_{\rm I}} \, i \quad hr \quad \frac{r \, H}{k \, r \, H \, k^2} \, i \qquad (10)$$

Notice that q_B depends on the ratio between T_{kin} and T, that is quite a dimension w.r.t. the corresponding canonical observable.

III. NUMERICALANALYSIS

In this Section we study the dynam ical and statistical properties of the m icrocanonical observables introduced in Section II. We consider the so-called FPU -m odel, whose H am iltonian is of the form (1) with

$$V (fq_{i}g) = \frac{1}{2} \frac{X^{N}}{\sum_{i=0}^{N}} (q_{i+1} - q_{i})^{2} + \frac{X^{N}}{4} (q_{i+1} - q_{i})^{4}$$
(11)

We impose xed boundary conditions, in such a way that the total energy E is the only conserved quantity. All numerical experiments hereafter reported were performed with = 0:1. (Notice that this is not a prejudice of generality, since rescaling amounts to rescale E). The integration of the equations of motion has been performed by a bilateral symplectic algorithm [28] in double precision, with a time step t = 0:005, that guarantees the conservation of the energy at least on the sixth signicative gure, for the considered range of energies. The running time average for an observable f and the corresponding variance, computed over the whole time span, are dened as follow s:

$$hfi_{t} = \frac{1}{t} \int_{0}^{Z} f(p(t^{0});q(t^{0}))dt^{0}$$
(12)

$$V(f) = \frac{hf^2 i \quad hf^2}{hf i^2}$$
(13)

N um erical sim ulations typically have been perform ed over 0 (10⁸) tim e steps, after a transient of 10⁵ tim e steps. Since in the bilateral sym plectic algorithm each time step amounts to 2 t, the total integration time in natural units is $0 (10^6)$, that corresponds approximately to $0 (10^5)$ m inimum harmonic periods of oscillations. We have considered di erent values of the energy density " = E = N and, at xed ", di erent values of N. Let us rst analyze the strongly chaotic regime that, according to the results of ref.s [18,20{22], should extend above " 0 (1). For the sake of space we report here only the running time averages of T and T_{kin} for " = 10 and for N = 2^{n} ; n = 5; ;9 (see Fig. 1). Notice that both hT_{kin} it and hT it approach an asymptotic value depending on N: the former observable exhibits a fast convergence irrespectively of N, while the latter is characterized by wild uctuations that tend to weaken for increasing values of N. A veraging over m any di erent initial conditions allows one for reducing such wild uctuations and to extract more reliable estimates of the asymptotic values attained by hT it. Both "tem peratures" are found to converge (from below and from above, respectively) to the same therm odynamic limit value (T_1 11:61) with corrections of 0 (1=N), as it should be expected on the basis of the ergodic theory (see Fig. 2). We have also checked that the corresponding variances V (Tkin) and V (T) scale both like 1=N thus showing that they are characterized by robust statistical properties. It is worth stressing that even for such a high value of " the model is far from ergodic in a strictly m athem atical sense [21]. On the other hand, both tem peratures seem to provide equally reliable therm odynam ic predictions. We have veri ed that the sam e qualitative behaviour is observed for values of " ranging in the interval (1, 100). On this basis one can state that, at least for high values of ", the two de nitions of tem perature are therm odinam ically (even if not dynam ically) equivalent, while remarking that measurem ents of Tkin are much more e cient for any practical purpose.

A very di erent scenario is obtained for "0 (1), i.e. in the weakly chaotic regime. As an example, the running time averages of T and T_{kin} for " = 0:01 and N = 128 are shown in Fig. 3, for three di erent initial conditions. T_{kin} still fastly relaxes to an asymptotic value independently of the initial condition. Conversely, Texhibits a dramatic dependence on the initial condition, despite its uctuations are much less wild than in the strongly chaotic regime. The comparison between the two temperatures is quite illum inating. Tkin appears as a "good" therm odynamic observable that converges to its equilibrium value, irrespectively of ergodicity. In the perspective of the weak ergodic theorem by K hinchin [29] one would expect that at least the tem poral autocorrelation function of T_{kin} decays to zero. The behaviour of T clearly excludes this possibility, since its dependence on the initial conditions shows that the trajectories over which both quantities have been measured remain "trapped" for extremely long integration times in di erent regions of the phase space. As an illustration, in Fig.s 4 a,b we show the norm alized tem poralautocorrelation functions C (t) and C_{kin} (t) of the dynamical observables de ning the two tem peratures, for " = 0.01 and N = 128. The corresponding power spectra clearly indicate that the dynam ics amounts to a quasi-periodic motion with a few dom inating harm onic components, whose frequencies and amplitudes depend on the initial conditions. If one looks at the explicit expressions for T and T_{kin} this result appears much less mysterious: the form er observable is sensitive to the geometry of the phase space (mainly depending on V) through its explicit dipendence on the qi's, while the latter is sam pled over the subm an ifold of the m om enta pi's that m akes it insensitive to any geom etrical intricacy of the phase space (a straightforward calculation shows that averaging T_{kin} over a quasiperiodic orbit yields the same prediction of equilibrium statistical mechanics).

The measurement of C (t) and C_{kin} (t) in the strongly chaotic regime provides additional elements of information, that con m the previous conclusions and allow one for obtaining a quantitative characterization of the typical relaxation times of both temperatures to their equilibrium values. In all numerical simulations hereafter reported C (t) and C_{kin} (t) have been averaged over 5 1° 0 initial conditions. Typical results are shown in Fig.s 4 c,d for " = 10 and N = 256. Both autocorrelation functions exhibit a fast exponential decay modulated by an oscillation that is rapidly damped for large times. At variance with C_{kin} (t), C (t) presents also a typical "hydrodynamic tail" that superposes to the exponential decay at large values of t. This shows that, even in the strongly chaotic regime, the two tem peratures still exhibit quite di erent dynamical features that originate from their di erent geometrical nature, making them sensitive or insensitive to the geometrical structure of the phase space.

A system atic inspection in a wide range of " in the strongly chaotic regime and for $N = 2^n$; n = 5; ;9 yields the following conclusions. The hull of the autocorrelation functions can be condently tted by the following laws

$$C_{kin}$$
 (t) = e^{t=1} (14)

C (t) = A e
$$t = 1 + \frac{1}{1 + t} = \frac{1}{2}$$
 (15)

where $_1$ is the same for both quantities and results to be independent of N, as well as $_2$, and A is just a norm alization constant. The main outcome of this analysis is that, when varying " in the strongly chaotic regime, $_1$ is found to obey the following remarkable scaling law

$$_{1} / (" "_{c})^{1=2}$$
 (16)

with " $_{c}$ 0.8 (see Fig. 5). It is worth stressing that this result allows to locate unambigously the SST of the FPU -m odelat a speci c value of the energy density that agrees with all the estimates obtained by the methods mentioned in the Introduction. We want to observe that also $_{2}$ is found to diverge at " $_{c}$, altough the poor numerical accuracy in thing the "hydrodynamic" decay of C (t) does not allow, in this case, to extract a clean scaling law.

The same analysis has been performed for the observables c_A , c_B and for the canonical speci c heat per particle obtained in [25] as a function of the microcanonical uctuations of the total kinetic energy K

$$c_{can}$$
 ' 2 $N \frac{hK^{2}i hK f}{hK i^{2}}^{1}$ (17)

The running time averages of c_A and c_{can} exhibit behaviours very similar to those reported in Fig. 1 for T and T_{kin} , respectively. For the sake of space, in Fig. 6 we simply report the scaling with N of the asymptotic values attained by c_A and c_{can} , that are found to converge to the same therm odynam ic limit value c_1 . We have also looked at the tem poral autocorrelation function of those observables, whose averages determ ine the expressions of the speci c heats per particle. In practice, the only new interesting quantity, with respect to those already considered in the study of the tem peratures, is the numerator of the fraction in eq.(7). We have verified that its autocorrelation functions coincide with those of T for each value of ". All these results indicate that these specific c heats provide a scenario fully consistent with the tem peratures analysis.

On the contrary, the running time averages of q_b are characterized by extremely wild uctuations, that do not show any tendency to a smooth approach to the expected therm odynam ic limit value over available time spans. This fact de nitely enforce the conclusion that relaxation mechanism sm ay strongly depend on the very nature of the observable at hand.

IV . CONCLUSIONS AND PERSPECTIVES

Upon assuming ergodicity, therm odynamic variables in the microcanonical ensemble can be explicitly written as dynamical quantities, by exploiting standard methods of dierential geometry. In the therm odynamic limit they can be shown to coincide with the corresponding quantities obtained in the canonical and gran-canonical ensembles (this can be easily checked at least for some basic quantities like tem perature, specie cheat etc.).

On the other hand, many degrees of freedom ham iltonian systems are known not to be ergodic even at high energies [21]. In particular, for su ciently small energy densities such models exhibit quasi-periodic evolution along trajectories, that remain trapped inside some submanifold of the phase space for extremely long integration times. This peculiar dynamical feature is at the basis of the long-standing problem of \ergodicity threshold" raised by the celebrated paper of FPU [2]. An up to date summary of this problem is contained in the introduction.

In this paper we have pointed our attention on the FPU -m odel, providing an unambiguous description of the Strong Stochasticity Threshold. This was obtained using the previously mentioned microcanonical observables as probes of ergodicity. In particular, this analysis allowed us for locating the SST at a nite value of the energy density $"_c ' 0.8$, that results to be independent of N. It is worth stressing that this value agrees with rougher estimates still originating from the study of \geometrical" observables [18,22].

M oreover, the comparison with the corresponding canonical observables allows us for concluding that the crucial point about the ergodic hypothesis concerns the very nature of the observable and not just the features of the dynam ics. Such a point of view was already raised by K hinchin [29], although we have shown that it may exist therm odynam ic observables (like T_{kin} and c_{can}) that converge to the predictions of equilibrium statistical mechanics even when time averages are performed over highly non-chaotic evolutions, where the \weak ergodic theorem " by K hinchin does not certainly apply.

Let us nally observe that one can obtain other di erent dynamical expression for microcanonical observables by proper choices of the coordinates space representation. The only constraint for such a choice is to maintain invariant the ux through the constant energy surface. For instance, in case B, one could choose the vector $= 1=2N (q_1; N; p_2; N)$; pin such a way that the temperature depends also on the q_1 coordinates. This arbitrariness, obviously, does not a lext therm odynam ic limit properties, since all expressions for the same observables coincide, while, dynam ically, the scenario should not change signily cantly with respect to the one described in Section III.

Nonetheless a detailed investigation of these di erent choices can provide a deeper insight on the way \statistical uctuations" can be consistently introduced in the microcanonical ensemble. This point goes beyond the aim s of this paper and will be discussed elsewhere.

ACKNOW LEDGMENTS

W e are indebted with H H. Rugh, M. Pettini, S. Lepri, L. Casetti, R. Franzosi, A. Franchi, M. Peyrard and T. D auxois for useful discussions and comments. W e want to thank ISJ. in Torino for the kind hospitality during the workshop of the EU HC&M Network ERB-CHRX-CT 940546 on "Complexity and Chaos", where part of this work was performed.

APPENDIX A:

In this appendix we report a simple theorem of di erential geometry that allows to express the derivatives of the entropy w.r.t. the energy E.M oreover, we give the explicit expressions for the temperature and of the quantities de ning the speci c heat of standard H am iltonian (1).

Theorem : Consider $_{E}$ as a (2N 1)-dimensional hypersurface of R^{2N} parametrized by H (x) = E, where H (x) : R^{2N} ! R is the Ham iltonian function in the -space. Given a function f (x) : R^{2N} ! R, that is C^{2N} (R^{2N}), we let

$$! (E) = \int_{H = E} f(x) d$$
 (A1)

where d denotes the (2N 1)-dimensional measure. Suppose that it exists a constant c > 0 such that kr H k = hr H; $r H i^{1=2}$ c. Then the following form ula holds for the n-th derivative of ! (E):

$$\frac{d^{n}!}{dE^{n}} = \sum_{H=E}^{Z} A^{n} f(\mathbf{x}) d$$
 (A2)

where A^n denotes the n-th iterate of the operator A, de ned by

$$Af(x) = r \qquad f(x)\frac{rH}{krHk} \quad \frac{1}{krHk}$$
(A3)

Proof: It clearly su cies to prove the result for n = 1. We assume, without loss of generality, that r H points towards the inside of the hypersurfaces parametrized by H (x) = E. Consider the dimension quotient for ! (E)

$$\frac{!(E + h) !(E)}{h} = \frac{1}{h} \int_{E + h}^{Z} f(x) d f(x) d (A 4)$$

Exploiting the identity

$$1 = \frac{rH}{krHk^2}$$

and, remembering that $n(x) = \frac{r H}{kr H k}$ is the unit inner norm alto E at point x, one can write

$$\frac{! (E + h) ! (E)}{h} = \frac{1}{h} \sum_{\substack{z^{E+h} \\ E+h}}^{Z} f(x) \frac{r H}{kr H k} nd \int_{E}^{E} f(x) \frac{r H}{kr H k} nd$$

$$= \frac{1}{h} \sum_{\substack{E+h \\ E+h}}^{Z} f(x) \frac{r H}{kr H k} n_e d + \int_{E}^{E} f(x) \frac{r H}{kr H k} n_e d$$
(A5)

where n_e is the unit norm algointing toward the exteriors of the annular region fx 2 R^{2N} : E < H (x) < E + hg. W e m ay now applay the divergence theorem to obtain

$$\frac{!(E + h) !(E)}{h} = \frac{1}{h} \int_{E}^{L E + h} r f(x) \frac{rH}{krHk} dx$$
(A6)

Finally, using the co-area form ula (see [29]), we have

$$\frac{!(E + h) !(E)}{h} = \frac{1}{h} \sum_{E + h}^{Z} dE^{0} r f(x) \frac{rH}{krHk} \frac{d}{krHk}$$
(A7)

and, taking the lim it for h ! 0, we conclude that $\frac{7}{7}$

$$!^{0}(E) = r f(x) \frac{rH}{krHk} \frac{1}{krHk} d qed:$$
(A8)

If we consider the theorem with

$$f(x) = \frac{1}{kr H k}$$

and the cases n = 1;2 we obtain the expressions that enter in the form ula for tem perature and speci c heat given in the previous Sections. In particular:

$$\frac{0!}{0E} = \prod_{H=E}^{L} r \qquad \frac{rH}{krH k^2} \qquad \frac{d}{krH k}$$
(A9)

$$\frac{\theta^2 !}{\theta E^2} = \sum_{H=E}^{Z} r r \frac{rH}{krH k^2} \frac{rH}{krH k^2} \frac{d}{krH k}$$
(A10)

In the case of standard H am iltonian (1), for which one has $@H = @p_i = @V = @q_i = F_i$ and $@H = @p_i = p_i$, the explicit dynam ical expressions are:

$$r = \frac{rH}{krHk^{2}} = \frac{4H}{krHk^{2}} + r = \frac{1}{krHk^{2}} rH$$

$$= \frac{N}{\frac{P}{\frac{i=1}{i=1}\frac{\theta}{\theta}\frac{q_{i}}{q_{i}}}}{\frac{P}{\frac{N}{i=1}\frac{p}{p}\frac{r}{i}^{2} + F_{i}^{2}}} + 2 = \frac{\frac{P}{\frac{N}{k=1}\frac{P}{i=1}F_{k}F_{i}\frac{\theta}{\theta}\frac{r}{q_{k}}}{\frac{P}{\frac{N}{i=1}\frac{p}{p}\frac{r}{k}^{2} + F_{i}^{2}}} (A11)$$

r r
$$\frac{rH}{krHk^2}$$
 $\frac{rH}{krHk^2}$ = $\frac{(4H)^2}{krHk^4}$ + r $\frac{4H}{krHk^4}$ rH + 4 $\frac{1}{krHk^2}$ (A12)

$$r \quad \frac{4 H}{kr H k^{4}} = \frac{N \sum_{i=1}^{P} \frac{\theta F_{i}}{\theta q_{i}}^{2}}{P \sum_{i=1}^{N} p_{i}^{2} + F_{i}^{2}}$$

$$r \quad \frac{4 H}{kr H k^{4}} \quad r H = \frac{\frac{P \sum_{k=1}^{N} \frac{P}{i=1} F_{k} \frac{\theta^{2} F_{i}}{\theta q_{k} \theta q_{i}}}{P \sum_{i=1}^{N} p_{i}^{2} + F_{i}^{2}}$$

$$+ 4 \frac{\frac{P \sum_{k=1}^{N} \frac{P F_{k}}{\theta q_{i}}}{P \sum_{i=1}^{N} p_{i}^{2} + F_{i}^{2}}$$

$$P \sum_{i=1}^{N} \frac{P \sum_{k=1}^{N} \frac{\theta F_{i}}{\theta q_{i}}}{P \sum_{i=1}^{N} p_{i}^{2} + F_{i}^{2}}$$

$$4 \frac{1}{\operatorname{kr} \operatorname{H} \operatorname{k}^{2}} = 2 \frac{\operatorname{N} + \operatorname{P}_{k=1}^{P} \operatorname{P}_{i=1}^{P} \operatorname{P}_{i=1}^{N} (\frac{\operatorname{P}_{i}}{\operatorname{Q}_{d_{k}}})^{2} + (\operatorname{F}_{i} \frac{\operatorname{Q}^{2} \operatorname{F}_{i}}{\operatorname{Q}_{d_{k}}^{2}})}{\operatorname{P}_{i=1}^{P} \operatorname{p}_{i}^{2} + \operatorname{F}_{i}^{2}} + 8 \frac{\operatorname{P}_{k=1}^{P} \operatorname{p}_{k}^{2} + \operatorname{P}_{k=1}^{P} \operatorname{P}_{i=1}^{P} \operatorname{P}_{i}^{P} \operatorname{F}_{i}^{2}}{\operatorname{P}_{d_{k}}^{P} \operatorname{P}_{k=1}^{P} \operatorname{P}_{i=1}^{P} \operatorname{F}_{i} \frac{\operatorname{Q}_{i} \operatorname{P}_{i}}{\operatorname{Q}_{d_{k}}}^{2}}{\operatorname{P}_{i=1}^{P} \operatorname{p}_{i}^{2} + \operatorname{F}_{i}^{2}} + 8 \frac{\operatorname{P}_{k=1}^{P} \operatorname{P}_{k=1}^{P} \operatorname{P}_{k=1}^{P} \operatorname{P}_{i=1}^{P} \operatorname{P}_{i}^{P} \operatorname{P}_{i}^$$

Figure Captions

FIG.1. Running time averages for the temperatures T_{kin} (solid lines) and T (dot-dashed lines) for " = 10 and N = 2^n ; n = 5; ;9. Increasing N, T_{kin} (T) better and better approximates the equilibrium expectation from below (above).

FIG.2. The inverse reduced temperature $\mathbb{R}T = \mathcal{T}(\mathbb{N}) T_1 \mathcal{J}^1$ versus N for T (N) (circles) and $T_{kin}(\mathbb{N})$ (triangles). Solid lines are best ts.

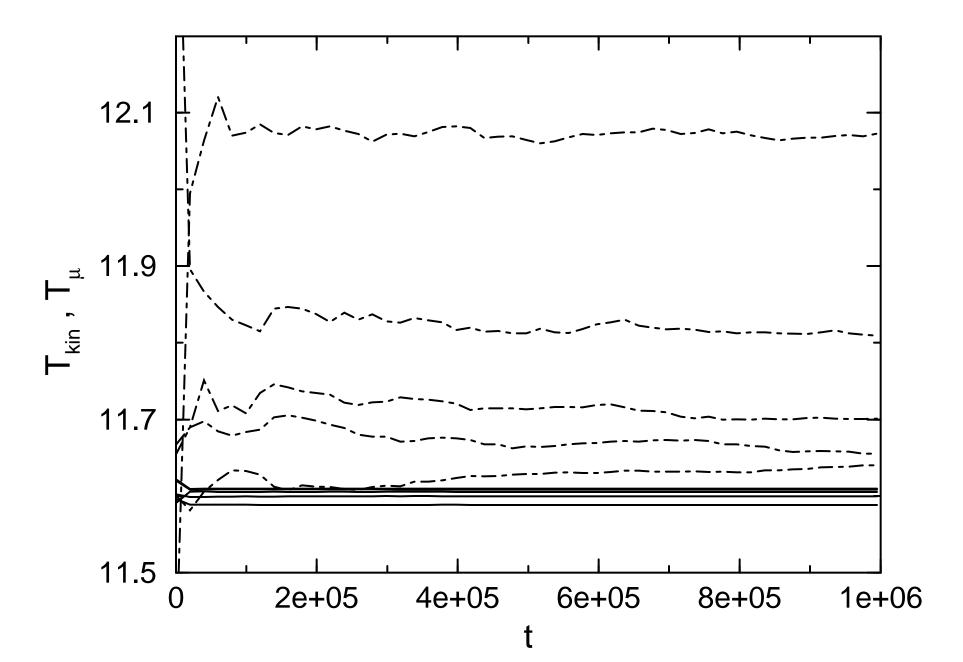
FIG.3. Running time averages for the temperatures T_{kin} (solid lines) and T (dot-dashed lines) for " = 10², N = 128 and for three di erent initial conditions.

FIG.4. The temporal autocorrelation functions of T_{kin} and T for N = 256 and " = 10² (a and b, respectively) and for " = 10 (c and d, respectively)

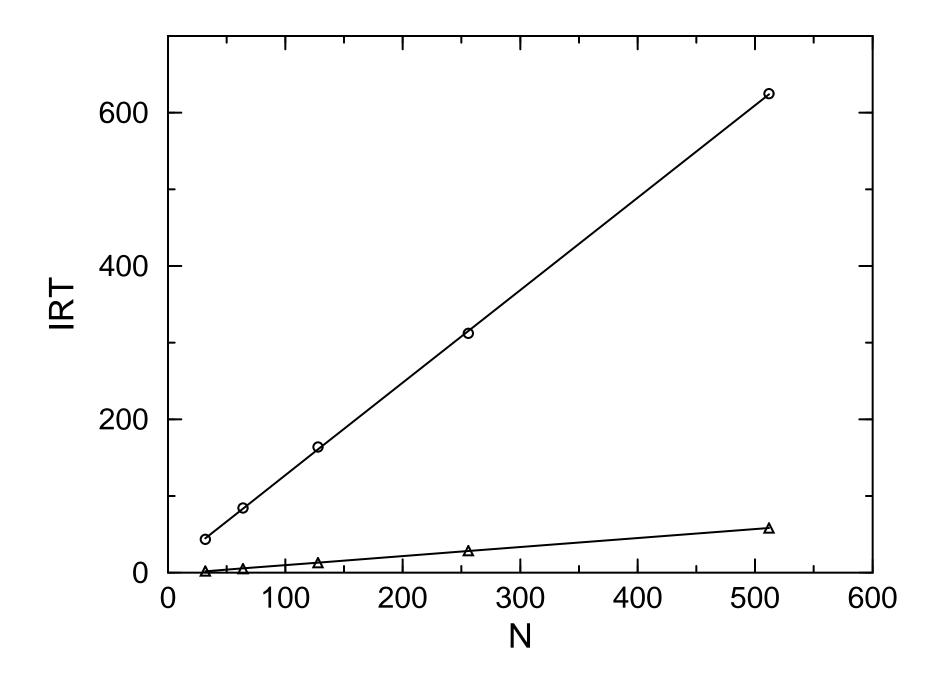
FIG.5. Log-log plot of 1^{2} versus (" " c). The solid line is the best t obtained assuming the otim alexstim ate "c = 0:79.

FIG.6. The inverse reduced speci c heat $\mathbb{RC} = jc(N) c_1 j^1$ versus N for $c_A(N)$ (circles) and $c_{can}(N)$ (triangles). Solid lines are best ts.

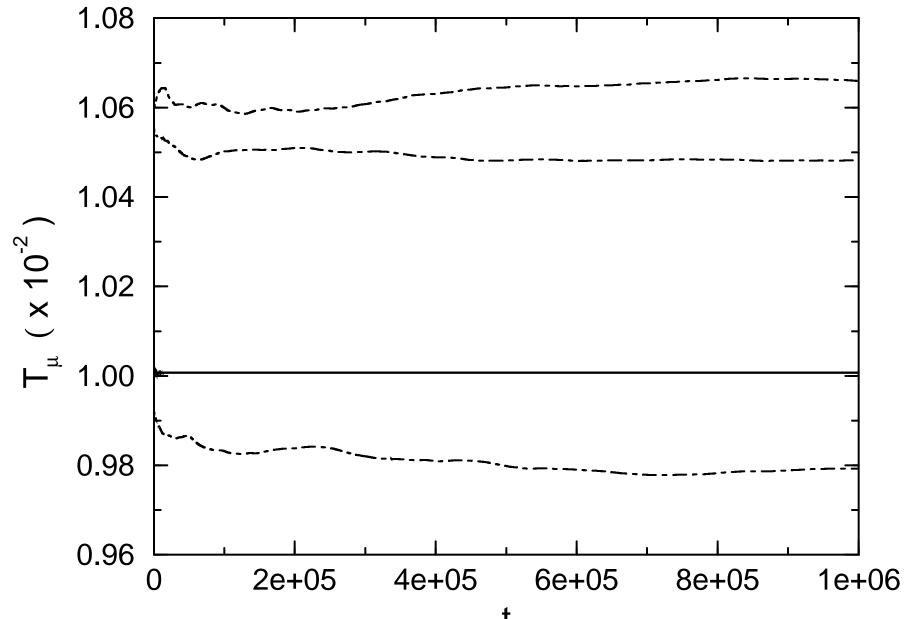
- [1] M .Toda, Phys.Rep.18 :1 (1975).
- [2] E.Fermi, J.Pasta and S.Ulam, in Collected papers of E.Fermi (University of Chicago Press, Chicago, 1965), Vol2, p.78.
- [3] F. Izrailev and B. Chirikov, Sov. Phys. Doklady 11:30 (1966).
- [4] B. Chirikov, F. Izrailev and V. Tayurskij, Comp. Phys. Comm. 5: 11 (1973).
- [5] P.Bocchieri, A.Scotti, B.Bearzi and A.Loinger, Phys. Rev. A 2: 2013 (1970).
- [6] M. Casartelli, G. Casati, E. Diana, L. Galgani and A. Scotti, Theor. Math. Phys. 29: 205 (1976).
- [7] G.Benettin and A.Tenenbaum, Phys.Rev.A 28: 3020 (1983).
- [8] L.Casetti, R.Livi, A.Macchi and M.Pettini, Europhys. Lett. 32: 549 (1995).
- [9] R Livi, M. Pettini, S. Ru o, M. Sparpaglione and A. Vulpiani, Phys. Rev; A 31: 1039 (1985).
- [10] R Livi, M. Pettini, S. Ru o and A. Vulpiani, Phys. Rev; A 31:2740 (1985).
- [11] H Kantz, R Liviand S.Ru o, J. Stat. Phys. 76; 627 (1994).
- [12] J.DeLuca, A.J.Lichtenberg and S.Ru o, Phys. Rev. E 51, 2877 (1995).
- [13] J.DeLuca, A.J.Lichtenberg and M.A.Lieberm an, CHAOS 5, 283 (1995).
- [14] D. Shepelyansky, preprint, November 1996.
- [15] M .Pettini, Phys. Rev. E 47 : 828 (1993).
- [16] L.Casetti and M. Pettini, Phys. Rev. E 48: 4320 (1993).
- [17] M. Cerruti-Sola, M. Pettini, Phys. Rev E 53 : 179 (1995)
- [18] L.Casetti, R.Liviand M. Pettini, Phys. Rev. Lett. 74: 375 (1995).
- [19] M. Pettini, M. Cemuti Sola, Phys. Rev. A 44 : 975 (1991)
- [20] C.A labiso, M. Casartelli and P.M arenzoni, Phys. Lett. A 183: 305 (1993).
- [21] C.A labiso, M. Casartelli and P.Marenzoni, J. Stat. Phys. 79: 451 (1995).
- [22] C.A labiso, N.Besagni, M.Casartelli and P.Marenzoni, J.Phys. A 29: 3733 (1996).
- [23] R.Livi, M. Pettini, S.Ru o and A.Vulpiani J. Stat. Phys. 48: 539 (1987).
- [24] D. Ruelle, Statistical mechanics: Rigorous Results, Addison-Wesley (1989).
- [25] J. Lebow itz, Percus and Verlet, Phys. Rev. 153 : 250 (1967).
- [26] H.H.Rugh, Phys. Rev. Lett. 78: 772 (1997).
- [27] H.H.Rugh, preprint 1997, chao-dyn/9703013
- [28] L.Casetti, Physica Scripta 51 : 29 (1995).
- [29] A J.K hinchin, M athem atical Foundations of Statistical M echanics (D over, N ew York 1949).



Giardina, Livi Fig.1



Giardina, Livi Fig.2



Giardina, Livi Fig.3

