# Pumping of a Planetesim al D isc by a Rapidly M igrating P lanet

R ichard E dgar<sup>1</sup>? and P aw elA rtym ow icz<sup>1</sup> <sup>1</sup>Stockholm Observatory

11 A pril 2024

## ABSTRACT

W e exam ine the e ect of a rapidly m igrating protoplanet on a ring of planetesim als. The eccentricities of the planetesim als are usually increased by  $e_2$  (0:01;0:1), with the exact increase being proportional to the protoplanet's mass, and inversely proportional to its m igration rate. The eccentricity distribution is also substantially changed from a Rayleigh distribution. We discuss the possible in plications for further planet form ation, and suggest that the rapid passage of a protoplanet m ay not prevent the planetesim aldisc from forming further planets.

K ey words: Solar system : form ation { planets and satellites: form ation

## INTRODUCTION

A planet in orbit around a starw ill disturb the orbits of test particles. This situation, known as the 'restricted three body problem ' has been studied for centuries (see, e.g. M urray and Derm ott (1999)). Particles close to resonant locations have their orbital elem ents changed due to repeated interactions with the planet. These changes m ay be com puted using various analytic techniques (ibid), and the analysis can be extended to slow ly m igrating planets. Recently, a rapid m igration m ode for protoplanets has been discovered (M asset and Papaloizou 2003). The planet can have its sem i-m a pr axis halved in only a hundred orbits or so, which is far too fast for the e ect on planetesim al orbits to be calculated analytically.

In this paper, we attem pt to quantify the expected eccentricity increase in a planetesim al ring, due to a rapidly m igrating protoplanet. A simple theoretical calculation is described in section 2. We describe a num erical model in section 3 and the results obtained from it in section 4. The possible in plications for the form ation of the Solar System are discussed in section 5.W e summarise our ndings in section 6.

#### THEORET ICAL PRED ICTIONS OF 2 PLANETESIM AL EXCITATION

The orbits of the planetesim als can be be changed in two ways:

(i) Long term interactions with resonances (m ean m otion, secular and co-rotation)

### (ii) C lose encounters with the planet

Interactions between test particles and resonances have been studied for several centuries. How ever, for a rapidly m igrating planet, these resonances are much less im portant, since they will be sweeping through the disc with the migrating planet. Hence, the resonance is unlikely to remain in the vicinity of a particle long enough to make signi cant changes. This is supported by the work of Tanaka and Ida (1999), who found that a slow m igration rate led to Shepherding,' (the planet gently brings the planetesim als with it), while fast m igration leads to 'predatory' behaviour (the planet simply ploughs through the particle disc) - see also the work of W ard and H ahn (1995). In our calculations, m igration is even faster than the 'rapid' m igration of Tanaka and Ida (1999).

Hasegawa and Nakazawa (1990) found that the expected change in eccentricity of a single particle per collision was given by

h e<sup>2</sup>i = 
$$81R_1^2 \frac{h^6}{b^4}$$
 (1)

where  $R_1 = 0.747$ ,  $h = (m_{plan}=3m_{plan})^{1=3}$  is the H ill parameter ter, and b is the impact parameter of the collision, in units of the sem im a praxis. This is equation 38 of their paper, rew ritten with conventional (rather than norm alised) eccentricities. It is derived on the assumption that the stellarm ass (m) dom inates, that the eccentricities and inclinations are sm all, and that the im pact param eter is large enough to ensure that the particles can't enter their mutual H ill sphere. Haseqawa and Nakazawa give another, sim ilar, form ula for the expected increase in inclination, but the coe cient is much smaller and we shall neglect inclination here (note also that the eccentricity increase is independent of the inclination). Equation 1 (with a di erent coe cient) m ay also be

derived following the impulse approximation of Lin and Papabizou (1979). Note the strong dependence on the impact parameter (curiously reminiscent of Rutherford scattering, although the link is not direct). This suggests that it is the closest encounterbetween the planet and planetesimal which will be the most important.

But what is the closest encounter we should expect? Ever closer encounters will give larger changes (although note that equation 1 eventually ceases to be valid), but encounters with sm all impact parameters are rare. Both the planet and planetesim als are on near-circular orbits, so an impact parameter of zero implies that the two bodies are on the same orbit. Such particles would have a (near) in nite synodic period. Consider a particle at sem im a praxis  $a_0$ , and the planet m igrating from  $a_0 + a$  to  $a_0 = a$ . We can expect an interaction with  $b = a=a_0$  if the time for the planet to m igrate between the two limits (2 a=a) is equal to the synodic period for orbits at  $a_0$  and  $a_0 + a$ . Form ally, this neglects the orbital inclination, but we expect the e ect to be sm all in a disc. We have

$$T_{syn}(a_0; a) = T_{cross}$$
(2)

$$\frac{2a}{3a}T_{kep} = \frac{2a}{a}$$
(3)

$$\frac{a}{a_0}^2 = \frac{a}{3a_0} T_{kep}(a_0)$$
(4)

where  $v_{\rm kep}$  is the circular K eplerian velocity, and  $T_{\rm kep}$  is the K eplerian orbital period. Substituting into equation 1, we nd

h e<sup>2</sup> 
$$i^{\frac{1}{2}} = \frac{27R_1h^3}{T_{kep}(a_0)} \frac{a_0}{\underline{a}}$$
 (5)

For a 50 M planet in orbit around the sun and m igrating at  $10^4$  cm s<sup>-1</sup> through a ring close to 3:5 au,<sup>1</sup> equation 5 suggests h e<sup>2</sup> i<sup> $\frac{1}{2}$ </sup> 0:03. Several approxim ations were m ade in deriving equation 5. It assumes a single close encounter, and the estimated timescale for this (based on the synodic period) is rather in precise. The num erical factor could easily be incorrect. At this point, num erical simulations become useful in determ ining the evolution.

## 3 MODEL

To simplify the system as much as possible, we considered the interaction of a migrating planet with a narrow ring of test particles.

The bodies in our simulation belonged to one of three types:

- (i) The central star, m
- (ii) The m igrating planet, m  $_{\rm plan}$
- (iii) The test particles (planetesim als), m part

We evolved our system using Newtonian gravity, plus a torque to m igrate the planet. To avoid the computational expense of a full n-body calculation, the test particles did not interact with each other.<sup>2</sup> However, the gravitational interactions between the star and planet, the star and the particles, and the planet and the particles, were all fully computed.

W e neglected the e ect of gas dam ping, since we were interested in the e ects of rapid m igration. This is reasonable, since our largest m igration timescales were still far shorter than the dam ping timescales. U sing the notation of Tanaka and Ida (1999), we typically had  $_{\rm m \ ig} < 1$  while  $_{\rm gas}$  1000, even with enhanced gas density. This holds even if the gas dam ping timescale is assumed to be due to wave excitation, as will be the case for the more massive planetesim als (A rtym ow icz 1993). Hence we did not expect the gas dam ping to be su cient to make ourm igrating protoplanets Shepherd' the planetesim als.

## 3.1 Orbital M igration

O rbital m igration of the planet is imposed by applying a torque to the orbit of the star and planet. In the interests of simplicity, we apply a torque chosen to give a constant m igration rate, <u>a</u>. The required torque m ay be computed using K epler's Law s:

$$\frac{a}{a} = 2\frac{G}{L}$$
(6)

where  $L = a^2$  is the orbital angular m om entum, and G is the required torque. The torque was applied as an extra force to the motion of the star and planet. M igration was halted once the planet's sem i-m ajor axis dropped below a preset value.

### 3.2 Intial C onditions and Integration

The star (1 M) and planet were positioned in a circular orbit about their centre of mass. The initial orbital separation was usually 6 au, and m igration stopped at 0.5 au. W e distributed the test particles in circular orbits around the centre of mass of the star-planet system. The particles were uniform ly distributed in azim uth and radius (usually 3 4 au). Finally, we added sm all perturbations to their circular motion, following the prescription of Stewart and Ida (2000), to give a Rayleigh distribution of e and i (ibid). W e tested a variety of planetary masses and m igration rates.

W e integrated the equations of motion using a Runge-Kutta integrator with adaptive step-size. To avoid catastrophically sm all timesteps, test particles which strayed too close to the star or planet were elim inated. Sim ilarly, particles which reached large radii were rem oved. At the end of each timestep, we computed the values of e, i and a for each particle using the Laplace-Runge-Lenz form alism.

## 4 RESULTS

<sup>2</sup> For the short tim escales we are studying this is reasonable, since the close proximity of the (relatively) massive planet will have a far greater e ect

 $<sup>^1</sup>$  N ote that  $10^4~{\rm cm~s}^{-1}$   $0.2~{\rm au~yr}^{-1}$ , which is not unreasonable for the rapid m igration discussed by M asset and P apaloizou (2003)

#### 4.1 General Behaviour

W hen the planet was far from the planetesin al ring, waves in (e;a) space were observed propagating through the ring. These were caused by resonances sweeping through the ring - if the planet did not m igrate, then sharp peaks in the eccentricity were observed, corresponding to resonant orbits. How ever, the increase in eccentricity prior to the planet's encounter with the ring was fairly low. As the planet ploughed through the ring, the planetesin als were catapulted up lines of constant Jacobienergy, E<sub>J</sub>, given by (Hayashiet al. 1977):

$$E_{J} = \frac{1}{2} e^{2} + i^{2} \frac{3}{8} (a^{0} 1)^{2} + \frac{9}{2}h^{2}$$
 (7)

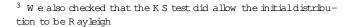
where  $a^0$  is the particle sem im a jor axis in units of the planet's sem im a jor axis (this energy is expressed in scaled units). The encounters with the planet were generally at a distance further than the  $L_2$  point (this is consistent with the assumptions m ade in deriving equation 1).

## 4.2 Numerical Results

Several runs were perform ed, with the parameters and results summarised in Table 1. For all these runs, the ring of particles lay between 3 and 4 au initially. In this table  $^2 = e^2 + i^2$ , the conventional measure of deviation from circular, coplanar orbits. In practice, was dominated by eccentricity, not inclination (cf Section 2). We used a K olm ogorov{Sm imov test to investigate if the nal distribution of was still drawn from a Rayleigh distribution. In every case, this hypothesis was strongly rejected.<sup>3</sup> Q ualitatively, we found that there was a tail of high particles. This made the RMS values for som ewhat changeable, so we quote the median value as well. For the remainder of this discussion, references to the nal values refer to the median.

M ost of the results of Table 1 bear out the qualitative behaviour suggested by equation 5, but di er quantitatively. The nalmedian values are close to those predicted (recall that was dominated by e in our simulations). Increasing the m igration tim escale or the m ass of the m igrating planet increases the nal value of . However, this doesn't quite happen in the linear m anner predicted by equation 5. The detailed values are similar to those predicted, but not identical.

Figure 1 show spart of the problem, plotting two sam ple particle trajectories in e{a space. These particles have m oved around signi cantly in e{a space, and have not done this just once. The trajectories are characterised by large jumps (corresponding to those analysed above) interspersed with periods where the particles are alm ost stationary. Som etim es, the eccentricity is pumped up m ore slow ly as well (presum – ably when the particle happened to be close to one of the resonances of the m igrating planet). This is in sharp contrast to the 'single encounter' approximation of Section 2. O btaining better predictions of the nal value is therefore problem atic. Even if the resonant pumping is neglected, we cannot apply a simple random walk approach. Firstly, the number of steps (large 'jumps') is also random – and not



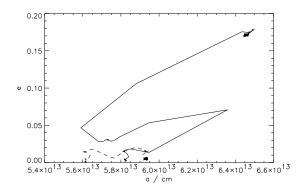


Figure 1. Two sam ple particle trajectories in e{a space

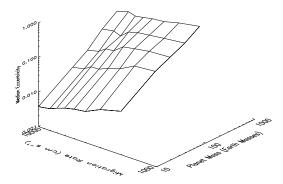


Figure 2. Surface of median values following migration

large. W orse, the steps aren't truely random, but are constrained to have constant Jacobienergies (although the constant value changes for each step, since the planet will have m igrated in the m eantim e).

R un 8 behaved slightly di erently. H ow ever, even this is not surprising when compared to run 7. The two runs were identical apart from the initial value, and the initial for run 8 was higher than the nal value for run 7. It is therefore not surprising that the nal value for run 8 is higher than that for run 7 - but notice that the increase in is sim ilar for both runs.

W e also ran a grid of 40 m odels, with m  $_{p \, lan}$  ranging between 10 and 400 M and <u>a</u> in the range 2  $10^3$  to  $10^4$  cm s<sup>-1</sup>. This covers the range expected by M asset and Papaloizou (2003) to undergo runaway m igration, and a bit m ore on each end. All these runs started with average e and i values of 10  $^3$ . Figure 2 plots a surface showing the resultant m edian values. Planetsm ore m assive than 100 M frequently m anaged to increase to be greater than 0.1 (and reached 0.4 for a 400 M planet m igrating at 2  $10^3$  cm s<sup>-1</sup>). A lthough not a perfect m atch, the behaviour predicted by equation 5 is seen.

Run	m <sub>plan</sub> =M	<u>a</u> =am s <sup>-1</sup>	Initiale;iRMS	Final RMS	Final median
1	100	10 <sup>4</sup>	10 <sup>3</sup>	0.0859	0.0360
2	100	5 10 <sup>3</sup>	10 <sup>3</sup>	0.1472	0.0978
3	100	10 <sup>4</sup>	2 10 <sup>3</sup>	0.0931	0.0358
4	100	5 10 <sup>3</sup>	2 10 <sup>3</sup>	0.1717	0.0987
5	200	10 <sup>4</sup>	10 <sup>3</sup>	0.1549	0.0839
6	10	104	10 <sup>3</sup>	0.0238	0.0039
7	10	5 10 <sup>3</sup>	10 <sup>3</sup>	0.0612	0.0071
8	10	5 10 <sup>3</sup>	10 <sup>2</sup>	0.0352	0.0163
9	10	2 10 <sup>3</sup>	10 <sup>3</sup>	0.0411	0.0180

Table 1.Num erical Results. The quantity is dened as  $^2 = e^2 + i^2$ . Recall that  $10^4$  cm s<sup>-1</sup> 0:02 au yr<sup>-1</sup>

#### 5 IM PLICATIONS

O ne m a jor problem with the m igration of planets in their nascent discs is that protoplanets \could be too m oble for their own good" (W ard and H ahn 2000). The rapid m igration m ode of M asset and Papaloizou (2003) m akes the protoplanets even m ore m oble - it seem s to be very easy to be protoplanets into the Sun.W hilst this is obviously not very good' for the protoplanets in question, would such events m ake the form ation of the Solar System in possible? Put another way, \Is the current Solar System the rst Solar System ?"

Considering the Q parameter of Toom re (1964) suggests that the disc around the young Sun m ay have been up to ve times more massive than the M inim um M ass Solar N ebula (M M SN) m odelofH ayashi (1981) (although H ayashi et al. (1985) is likely to be a more accessible reference). This would give plenty of m aterial for forming several generations of planets. The question is therefore whether a migrating planet will disrupt the disc su ciently to prevent further planet form ation within the nebula lifetime of a few M yr.

If the m igration rate is low enough to perm it shepherding (and hence depletion of planetesim als inward of the protoplanet's intial location), A m itage (2003) has shown that it is unlikely that fresh m aterial could di use into the inner portions of the disc. In this case, further planet form ation would not be possible. We have considered a m igration rate too high for shepherding, so we m ust exam ine whether our planetesim al disc is too hot to allow further planet form ation.

In our simulations, e is typically in the range (0:01;0:1), dependent on the mass of the protoplanet and its m igration rate. P lanetesim als are fairly fragile objects bodies with m <sub>part</sub>  $10^{22}$  g will su er disruptive collisions ife & 0:01 (Kobayashiand Ida 2001). However, gas dam ping can recircularise the orbits of such bodies very rapidly -probably less than 10<sup>4</sup> yr (see gure 1 of Tanaka and Ida (1999) and references therein) -especially if the disc is denser than the M M SN. The dam ping tim escale will reach a peak 10<sup>25</sup> g, but these bodies require e & 0:1 before for m <sub>part</sub> su ering disruptive collisions. Still larger bodies will require even higher e values before they shatter, but these dam p faster due to the excitation of density waves (A rtym ow icz 1993). G ravitational focussing will also fall as eccentricities increase, due to the higher relative velocities in plied. This will cause a dram atic fall in the collision rate (cf qure A1 ofW eidenschilling et al. (1997)), so the likelihood of disruptive collisions is reduced. Finally, in a real planetesim ald isc there will be a distribution of sizes. W etherill and Stewart (1993) found that grinding moderately sized planetesim als into rubble helps the larger planetesim als accrete them , so som e excitation m ay even be helpful.

B ased on this discussion, it seems that the rapid passage of a protoplanet will not prevent further planet form ation. C oagulation will be suppressed for a while, but this should be short compared to the disc lifetime. However, the arguments in the preceding paragraph are not rigorous, and a longer term calculation of the end' states would be required to give a manswer. This is particularly true just as the planetesimal disc re-achieves equilibrium.

## 6 CONCLUSIONS

C om bining our results (including some varying  $a_0$  not explicitly listed here), we conclude that a rapidly m igrating protoplanet will increase the eccentricity of a planetesim al ring by roughly

e 7 10 
$$\frac{4}{M} \frac{m_{plan}}{1} \frac{a_0}{1} \frac{\frac{1}{2}}{10^4 \text{ cm s}^{-1}}$$
 (8)

where  $a_0$  is the initial sem imajor axis of the planetesimal ring and <u>a</u> is the protoplanet's m igration rate. During the passage through the ring, the distribution of eccentricities will also be substantially changed from a Rayleigh distribution. In particular there will be a tail of high eccentricity bodies.

Simple arguments suggest that this e ect should not prevent subsequent planet form ation by the surviving planetesim als (very few are ejected or accreted). The resultant eccentricities should not be dangerously high for at least some of the planetesim als, collisions are less likely due to reduced gravitational focussing, and damping timescales are short. How ever, problem s could arise shortly before the planetesim al disc achieves equilibrium once more, and further simulations (spanning longer timescales and including all gravitational interactions) are needed to assess the e ect in detail.

## REFERENCES

- Am itage, P.J.: 2003, ApJ 582, L47
- A rtym ow icz, P.: 1993, A pJ 419, 166
- Hasegawa, M. and Nakazawa, K.: 1990, A&A 227, 619
- H ayashi, C .: 1981, P rogress of T heoretical P hysics Supplement 70, 35
- H ayashi, C., N akazawa, K., and A dachi, I.: 1977, PA SJ 29, 163

## Pumping of a Planetesim alD isc by a Rapidly Migrating Planet 5

Hayashi, C., Nakazawa, K., and Nakagawa, Y.: 1985, in

P rotostars and P lanets II, pp 1100{1153

Kobayashi, H. and Ida, S.: 2001, Icarus 153, 416

- Lin, D.N.C. and Papaloizou, J.: 1979, MNRAS 186, 799
- Masset, F.S. and Papaloizou, J.C.B.: 2003, ApJ 588, 494
- M urray, C . D . and D erm ott, S . F .: 1999, Solar system
- dynam ics, Cambridge University Press
- Stewart, G.R. and Ida, S.: 2000, Icarus 143, 28
- Tanaka, H . and Ida, S .: 1999, Icarus 139, 350
- Toom re, A .: 1964, ApJ 139, 1217
- W ard, W .R. and Hahn, J.M .: 1995, ApJ 440, L25
- W ard, W .R. and H ahn, J.M .: 2000, P rotostars and P lanets IV p. 1135
- W eidenschilling, S.J., Spaute, D., Davis, D. R., Marzari, F., and Ohtsuki, K.: 1997, Icarus 128, 429
- W etherill, G.W. and Stewart, G.R.: 1993, Icarus 106, 190

## ACKNOW LEDGEMENTS

RGE acknowledges nancial support provided through the European Community's Hum an Potential Program meunder contract HPRN-CT-2002-00308, PLANETS

Some of the calculations used the resources of H igh Perform ance C om puting C entre N orth (HPC2N) and N ational Supercom puting C entre, Linkoping.

The KS test was performed using a publically available routine written by W  $\ . \ Landsman$  .

The authors would like to acknow ledge helpful discussions with W illiK ley, which took place while attending the K ITP workshop on planet form ation.

This paper has been typeset from a  $T_{\rm E}X$  /  ${\mathbb B}\,T_{\rm E}X$  le prepared by the author.