TIME-DEPENDENT EVOLUTION OF QUASI-SPHERICAL, SELF-GRAVITATING ACCRETION FLOW

M ohsen Shadmehri Department of Physics, School of Science, Ferdow si University, M ashhad, Iran m shadmehri@ sciencel.um ac.ir D raft version M arch 20, 2024

ABSTRACT

A self-sim ilar solution for time evolution of quasi-spherical, self-gravitating accretion ows is obtained under the assumption that the generated heat by viscosity is retained in the ow. The solutions are parameterized by the ratio of the mass of the accreting gas to the central object mass and the viscosity coe cient. W hile the density and the pressure are obtained simply by solving a set of ordinary di erential equations, the radial and the rotational velocities are presented analytically. Profiles of the density and the rotational velocities show two distinct features. Low density outer accreting ow with relatively at rotation velocity, surrounds an inner high density region. In the inner part, the rotational velocity increases from the center to a transition radius where separates the inner and outer portions. We show that the behaviour of the solutions in the inner region depends on the ratio of the heat capacities, , and the viscosity coe cient, .

Subject headings: accretion, accretion discs - hydrodynam ics

1. introduction

Accretion processes are now believed to play a major role in many astrophysical objects, from protostars to disks around com pact stars and AGN. Such system s have been studied at di erent levels depending on their physical properties. Geometry of the disk (thin or thick), transport of the therm all energy inside the disk, self-gravity of the accreting gas and the magnetic elds are among the most important factors which shape any theory for such system s. For simplicity, traditional models of accretion disks assume geometrically thin con guration and neglect selfgravity of the accreting material (Shakura and Sunyaev 1973; Pringle 1981). These models have been extended by considering large scale magnetic elds, polytropic equation of state and better understanding of the mechanism of angularmomentum transport (e.g., Livio and Pringle 1992; Ogilvie 1997; Duschl, Strittm atter and Bierm ann 2000). However, the key ingredient in all such models is that the generated heat by turbulent viscosity does not rem ain in the ow. In other words, all of the viscously dissipated energy was assumed to be radiated away immediately.

A nother type of accretion ow known as A dvection-D om inated A ccretion F low (ADAF) has been proposed, in which generated heat by viscosity can not escape from the system and retains in the ow (Ichim aru 1977; N arayan and Y i 1994). D uring recent years, ADAFs have been paid attention as plausible states of accretion ow s around black holes, active galactic nucleiordim galactic nuclei (for review see K ato, Fukue and M ineshige 1998). U sing sim – ilarity m ethod, O gilvie (1999) (hereafter; OG) extended original steady state self-sim ilar solutions to tim e dependent case. H is solutions describe quasi-spherical tim e dependent advection dom inated accretion ow s.

On the other hand, many authors tried to study the e ects related to the disk self-gravity. Recent observations show signi cant deviations from K eplerian rotation in objects that are believed to be accretion disk, and in som e cases, there are strong evidences that the am ount of mass in the disk is large (e.g., Drimmel 1996; Greenhill 1996). The role of self-gravity in accretion disks was discussed by Paczynski (1978), who studied vertical structure of the disk under the in uence of self-gravity. Som e authors investigated role of self-gravity on waves in the disk (Lin and Pringle 1987; Lin and Pringle 1990). Within the fram ework of geom etrically thin con guration, M ineshige and Um em ura (1996) extended classical self-sim ilar ADAF solution (Narayan and Yi1994) and found a globalone dimensional disk solutions in uenced by self-gravity both in the radial and perpendicular directions to the disk. In another study, M ineshige and Um em ura (1997) extended previous steady solutions to the tim e dependent case while the e ect of self-gravity of the disk had been taken into account. They used isotherm alequation of state and so their solutions describe a viscous accretion disk in slow accretion lim it. Then, M ineshige, Nakayma and Umemura (1997) extended this study by obtaining solutions for polytropic viscous accretion disks. A lso, T suribe (1999) studied selfsim ilar collapse of an isotherm al viscous accretion disk.

A lthough solution of M ineshige and Um em ura (1996) describes self-gravitating ADAFs, applicability of the solution restricts to geom etrically thin con gurations. The m ost appropriate geom etrical con guration for advective ow s, rather than thin, is quasi-spherical as has been con-

m ed by m any authors (e.g., N arayan and Y i 1995). OG presented the rst sem i-analytical quasi-spherical, tim edependent ADAF's solution. Here we note that although OG considered advection-dom inated accretion ow in a point m ass potential, it is straightforward to relax this assum ption so as to describe the e ect of self-gravitation on quasi-spherical advection-dom inated accretion ow s using tim e-dependent sim ilarity solutions.

This paper is organized as follows. In section 2 the general problem of constructing a model for quasi-spherical, self-gravitating accretion ow is de ned. The self-sim ilar solutions are presented in section 3, and the e ects of the input parameters are exam ined. We sum marize the results in section 4.

2. formulation of the problem

We start with the approach adopted by O gilvie (1999) who studied quasi-spherical accretion ow without selfgravity. In his approach, the equations are written in spherical coordinates (r; ;') by considering the equatorial plane = $\frac{1}{2}$ and neglecting terms with any and ' dependence. It im plies that each physical variable represents approximately spherically averaged quantity. So, all the physical quantities depend only on the spherical radius r and time t. Self-gravity of the accreting gas can be considered simply by Poisson equation and the corresponding term in the momentum equation. The governing equations are the continuity E quation,

$$\frac{\frac{\partial}{\partial t}}{\frac{\partial}{\partial t}} + \frac{1}{r^2} \frac{\frac{\partial}{\partial r}}{\frac{\partial}{\partial r}} (r^2 v_r) = 0; \qquad (1)$$

the Equations of motion,

$$\frac{\partial v_r}{\partial t} + v_r \frac{\partial v_r}{\partial r} + \frac{1}{\rho} \frac{\partial p}{\partial r} + \frac{\partial}{\rho} \frac{\partial r}{\partial r} + \frac{GM}{r^2} = \frac{v_r^2}{r}; \qquad (2)$$

$$\left(\frac{\theta}{\theta t}(\mathbf{r}\mathbf{v}, \mathbf{r}) + \mathbf{v}_{r}\frac{\theta}{\theta r}(\mathbf{r}\mathbf{v}, \mathbf{r})\right) = \frac{1}{r^{2}}\frac{\theta}{\theta r}\left[-r^{4}\frac{\theta}{\theta r}\left(\frac{\mathbf{v}}{r}\right)\right]; \quad (3)$$

the Poisson's Equation, 1 - 6

$$\frac{1}{r^2} \frac{d}{dr} \left(r^2 \frac{d}{dr} \right) = 4 \text{ G} ; \qquad (4)$$

and the energy Equation,

$$\frac{1}{1}\left(\frac{\partial p}{\partial t} + v_{r}\frac{\partial p}{\partial r}\right) + \frac{p}{1}\frac{p}{r^{2}}\frac{\partial}{\partial r}\left(r^{2}v_{r}\right) = r^{2}\left[\frac{\partial}{\partial r}\left(\frac{v_{r}}{r}\right)\right]^{2}$$

In order to solve the equations, we need to assign the kinem atic coe cient of viscosity . Although there are many uncertainties about the exact form of viscosity, authors introduce some prescriptions for regarding dimensional analysis or just based on phenom enological considerations (e.g., Duschl, Strittm atter and Bierm ann 2000). We employ the usual prescription for the viscosity, which we write as (Shakura and Sunyaev 1973)

$$= -\frac{p}{k}; \qquad (6)$$

where $_{k} = (GM_{?}=r^{3})^{1=2}$ is the K eplerian angular velocity at radius r. This prescription originally introduced for viscosity in thin accretion disk, however, it has been widely used for studying dynamics of thick accretion disk, such as ADAFs.

To simplify the equations, we make the following substitutions:

! ^;p!
$$\hat{p}$$
; $v_{r,i'}$! $\hat{v}_{r,i'}$; ! ^;r! \hat{r} ;t! \hat{t} ;
(7)

where r ____

$$\mathbf{\hat{\nabla}} = -\frac{\mathbf{G}\mathbf{M}}{\mathbf{\hat{r}}} = \frac{\mathbf{\hat{r}}}{\mathbf{\hat{t}}}; \mathbf{\hat{t}} = \frac{\mathbf{p}}{\mathbf{4}\mathbf{G}}; \mathbf{\hat{p}} = -\mathbf{\hat{\nabla}}^2; \mathbf{\hat{r}} = -\frac{\mathbf{G}\mathbf{M}}{\mathbf{\hat{r}}}: \quad (8)$$

Under these transform ation, the continuity equation does not change and the rest of equations are cast into

$$\frac{\partial v_r}{\partial t} + v_r \frac{\partial v_r}{\partial r} + \frac{1}{\partial r} \frac{\partial p}{\partial r} + \frac{\partial}{\partial r} \frac{1}{r^2} = \frac{v_r^2}{r}; \qquad (9)$$

$$\frac{\partial}{\partial t}(\mathbf{r}\mathbf{v}, \mathbf{r}) + \mathbf{v}_{\mathbf{r}}\frac{\partial}{\partial \mathbf{r}}(\mathbf{r}\mathbf{v}, \mathbf{r}) = \frac{\partial}{\mathbf{r}^{2}}\frac{\partial}{\partial \mathbf{r}}[\mathbf{p}\mathbf{r}^{11=2}\frac{\partial}{\partial \mathbf{r}}(\frac{\mathbf{v}}{\mathbf{r}})]; \quad (10)$$

$$\frac{1}{r^2}\frac{\partial}{\partial r}(r^2\frac{\partial}{\partial r}) = ; \qquad (11)$$

$$\frac{1}{1}\left(\frac{\partial p}{\partial t} + v_{r}\frac{\partial p}{\partial r}\right) + \frac{p}{1}\frac{\partial}{r^{2}}\frac{\partial}{\partial r}\left(r^{2}v_{r}\right) = pr^{7=2}\left[\frac{\partial}{\partial r}\left(\frac{v_{r}}{r}\right)\right]^{2}:$$
(12)

3. self-similar solutions

W e look for self-sim ilar solutions of Equations (1) and (9)-(12) and reduce this system into a set of ordinary differential equations. We deene a self-sim ilar variable

$$= \frac{r}{(t_0 t)^{2=3}};$$
 (13)

where $t < t_0$ and dem and that

$$(r;t) = (t_0 t)^2 R();$$
 (14)

$$p(r;t) = (t_0 t)^{8=3}P();$$
 (15)

$$v_r(r;t) = (t_0 t)^{1=3}V();$$
 (16)

$$v_{r}(r;t) = (t_{0} t)^{1=3}$$
 (); (17)

$$(r;t) = (t_0 t)^{2=3}S():$$
 (18)

Substituting these expressions into the above Equations, we obtain the following set of self-sim ilar Equations:

$$\frac{2}{9} + \frac{1}{R}\frac{dP}{d} + \frac{dS}{d} + \frac{1}{2} = -\frac{2}{3};$$
 (19)

³R (+ 2
$$\frac{d}{d}$$
) = 3 $\frac{d}{d} \mathbb{P}^{-11=2} \frac{d}{d}$ (-)]; (20)

$$\frac{1}{2}\frac{d}{d}\left(\frac{2}{d}\frac{dS}{d}\right) = R;$$
 (21)

$$\frac{2}{3}\left(\frac{4}{1}\right) = \frac{7}{2}\left[\frac{d}{d}(-)\right]^{2}:$$
 (22)

Interestingly, the continuity Equation is integrable and gives $^2 R \ (\ +\ 3V=2) =\ C$, where C is a constant and should be zero. Thus,

$$V = \frac{2}{3}$$
: (23)

A lso, we can obtain rotational similarity function () $\sin p \ln p$ by integrating Equation (22),

$$() = -\frac{1}{5} + \frac{4}{3} (\frac{1-4}{5} + \frac{3-4}{5}):$$
 (24)

where

$$= \frac{2}{3} \frac{2}{(4-3)} ; \qquad (25)$$

and $_{\rm s}$ is rotational velocity at some $_{\rm s}$. For simplicity, we assume that $_{\rm s}$ de ness the outer boundary of the accretiong gas. This Equation correctly gives (= 0) = 0, and reaches to a maximum $_{\rm m}$ by increasing from zero to a point at $_{\rm m}$. One can simply show

$$m = \frac{1}{4^{5} 4} \left(\frac{p}{4} - \frac{s}{s} \frac{p}{0} \right)^{4=3};$$
 (26)

where $_0 = 3_s = 4$ and

$$m = \frac{p}{P_3} \frac{q}{4} \left(\frac{p}{P_4} \frac{s}{s} \frac{p}{q}\right)^{1=3}$$
: (27)

C learly, behaviour of rotational velocity and the other physical variables except for the radial velocity, depend on $_{\rm s}$ and $_{\rm s}$. We can consider both $_{\rm s}$ and $_{\rm s}$ as free param – eters, however, it's possible to determ ine them uniquely, if we parameterize self-sim ilar solutions using conserved quantities, e.g. m ass of the system . As can be seen from the de nition of , the above self-sim ilar solutions are applicable within the range of 1 < 4=3 if we consider a positive value for .

We can derive asymptotic solutions when approaching the origin = 0 as follows

() !
$$\frac{4}{3}$$
 ¹⁼⁴; (28)

R() !
$$4\left(\frac{2}{3}^{2} + \frac{1}{11}\right)^{3=2}$$
; (29)

P() !
$$\frac{32}{33}(\frac{2}{3}^2 + \frac{1}{11})^{-1}$$
: (30)

These asymptotic solutions are valuable when performing numerical integrations to obtain similarity solutions starting from $x \ ! \ 0^+$. Note that the behaviour of the solutions near to origin only depends on $\$ and $\$.

We now proceed to solve the rest of above similarity Equations. By substituting Equation (24) into Equation (20), we obtain

$$\frac{15}{4}P + \frac{dP}{d} = f()R:$$
(31)

where

f() =
$$\frac{1-4}{3} [3 - \frac{s}{s} + 4 (\frac{1}{2})^{1-4} - \frac{3-4}{s})]$$
: (32)

A fler som e algebra, from this E quation and E quations (19) and (21), the following E quation is obtained:

$$\frac{15}{4} \text{fP} \frac{d^2 P}{d^2} = S_1 (; P; dP = d) + S_2 (; P; dP = d) + S_3 (; P; dP = d);$$
(33)

where

$$S_{1} = \frac{19}{4} f\left(\frac{dP}{d}\right)^{2} \quad \left(\frac{df}{d}\right) \left(\frac{dP}{d}\right) \left(\frac{15}{4}P + \frac{dP}{d}\right); \quad (34)$$

$$S_{2} = \frac{g}{2} \left(\frac{15}{4}P + \frac{dP}{d}\right)^{2} - \frac{1}{f} \left(\frac{15}{4}P + \frac{dP}{d}\right)^{3}; \quad (35)$$

$$S_3 = 2 \frac{f}{d} \frac{dP}{d} (\frac{15}{4}P + \frac{dP}{d});$$
 (36)

g() =
$$\frac{d}{d}(\frac{2}{9}^{3} + \frac{2}{9})$$
: (37)

This Equation can easily be integrated considering appropriate boundary conditions. We can parameterize the solutions by $_{\rm S}$ as a function of the mass of the accreting gas and the viscosity parameter . For simplicity, we assume R ($_{\rm S}$) = R $_{\rm S}$ and P ($_{\rm S}$) = P $_{\rm S}$. Total mass of the accreting gas is

$$M = 4 \qquad r^{2} dr: \qquad (38)$$

U sing sim ilarity solutions, this Equation reads

$$M = M_{?} R^{2} d:$$
 (39)

Substituting from Poisson Equation (21), we have

$$M = M_{?} {}_{s}^{2} \frac{dS}{d} j_{s}; \qquad (40)$$

By inserting dS=d from Equation (19) into the above Equation, we nally obtain

$$M = M_{?} [_{s} \frac{2}{s} + \frac{2}{9} \frac{3}{s} - \frac{2}{R_{s}} (\frac{dP}{d})_{s} - 1]:$$
(41)

A nother relation is obtained from Equation (31), as follows

n

$$\frac{15}{4}P_{s} + {}_{s}\left(\frac{dP}{d}\right)_{s} = f({}_{s})R_{s}; \qquad (42)$$

where

$$f(_{s}) = \frac{r_{4}}{3} (3_{s} 2_{s}) (43)$$

Now, we can use the standard fourth-order Runge-K utta scheme to integrate nonlinear ordinary di erential equation (33) from su ciently small to $_{\rm s}$. Given $_{\rm s}$ and

 $_{\rm S}$ and using asymptotic solutions near to the origin (i.e., equations (29) and (30)), one can start num erical integration and equation (41) gives corresponding ratio ofm asses, i.e. M =M $_{?}$. Before presenting results of integration, it would be interesting to explore the typical behaviour of rotational velocity ().

Just as an illustrative example we follow another approach: lets assume that we know R_s , P_s and $M = M_?$ from numerical integration and so, one can determ ine $_s$ and $_s$ from Equations (41) and (42) uniquely. For example, if we set $P_s = 0$ and (dP=d)_s = 0 and consider non-zero but negligible R_s , the outer boundary of the system is determined analytically

$$S = {}^{3} 2 {}^{4} + 4 :5 \left(\frac{M}{M_{?}} + 1\right) {}^{1} \frac{4 {}^{4} ({}^{4} + 4 :5 \left(\frac{M}{M_{?}} + 1\right))}{4 {}^{4} ({}^{4} + 4 :5 \left(\frac{M}{M_{?}} + 1\right))};$$
(44)

and

$$_{s} = \frac{2}{3} \frac{P_{4}}{s}$$
: (45)

In this case, Figure 1 shows $_{\rm s}$ and $_{\rm s}$ as functions of for = 5=4 and M =M $_2$ = 0:6;1;1:5 and 2:5. As this Figure shows for xed ratio of masses, the outer radius of the system increases by increasing the viscosity coe cient

. Also, if the ratio of m asses increases, the outer radius increases irrespective of the exact value of . However, rotational velocity at $_{\rm s}$ (i.e. $_{\rm s}$) is not very sensitive to values of or M =M $_2$ for large values of . If the viscosity coe cient tends to small values, on the other hand, the rotational velocity $_{\rm s}$ increases signi cantly.

In Figure 2, we plot rotational velocity of representative cases with = 0.01;0.1 and M =M $_2 = 0.6;1.5;2.5$. A s this Figure shows, rotation of the ow increases from the center to the outer radius. There are two regimes as rotation of the ow concerns. W hile in the outer part, prole of the rotational velocity in similarity space is nearly

at, in the inner portion this velocity strongly increases. How ever, for low values of (e.g. 0.01), rotational velocity reaches to a maximum then with nearly constant and small slope decreases. A loo, the rotational velocity increases as the parameter decreases and the outer region with at rotation pro le becom es larger, as the ratio of the mass of the accreting gas to the mass of the central object increases. In other words, while rotational behaviour of the inner part is nearly independent of the ratio ofm asses, the outer portion's rotation and it's extension are sensitive to that ratio.

In Figure 3, typical behaviour of the density and the pressure in similarity space are shown. We can see in the inner region the solutions can clearly be described by asymptotic solutions (29) and (30), however, outer region has di erent density and pressure pro les. Interestingly, behaviour of solutions in the inner region is independent of the extension of the system ($_{\rm s}$) and the rotational velocity s. As the ratio of M = M $_2$ increases, the extension of the outer region becom es larger. F low s with large values of have low er central m ass concentration com paring to accretions with low values of . Generally, one can say quasi-spherical, self-gravitating accretion ow s of our model consist of two parts, one inner portion with high density and an outer part with nearly lower density and at rotation pro le. However, in both regions the radial velocity is the same, irrespective of the input parameters.

From Equations (16) and (17), we can simply show that the ratio of the radial velocity to the rotational velocity is $v_r(r;t)=v$, (r;t) = V = . Figure 4 shows this ratio for = 0:1 and 0:01 and three di erent values of M =M $_2$. C learly, this ratio of velocities are much sm aller than unity, in plying that at each radius r and at any time t, rotational velocity is greater than the radial velocity. However, as the viscosity parameter increases, the ratio increases as well. This behaviour is easy to understand; because we showed that radial sm ilarity velocity V is proportional to similarity variable , independent of the input parameters. How ever, rotational similarity velocity decreases by increasing the parameter , as can be seen from Figure 2. So, the ratio V= increases in the case that increases.

As we showed the total mass of the accreting gas is conserved. We can simply write the integral representing the angular momentum as J = 4 v $r^3 dr$. Using the similarity solutions, we can show that the total angular momentum J is proportional to $(t_0 \ t)^{1=3}$. In non-self-gravitating quasi-spherical accretion ow, J is conserved and the total mass M is proportional to $(t_0 \ t)^{1=3}$ as has been shown by OG.But our solutions imply that the total m ass of accreting material is conserved and angular momentum is decreasing. Also, the central density $_c$ increases as $_c / (t_0 \ t)^2$. For non-self-gravitating ow, we see another behaviour: $_c / (t_0 \ t)^{7=3}$. However, the radius of the ow in both cases decreases in proportion to

- Drimmel, R. 1996, MNRAS, 282, 982
- Duschl, W .J., Strittm atter, P.A., Bierm ann, P.L., 2000, A&A, 357, 1123
- G reenhill, L. J., G w inn, C. R., A ntonucci, R. et al. 1996, A pJ, 472, L21
- Ichim aru, S. 1977, ApJ, 214, 840
- K ato, S., Fukue, J., M ineshige S. 1998, B lack-H ole A ccretion D isks, K yoto U niversity P ress, K yoto
- Lin, D.N.C., Pringle, J.E. 1987, MNRAS, 225, 607
- Lin, D.N.C., Pringle, J.E. 1990, ApJ, 358, 515
- Livio, M ., Pringle, J.E. 1992, M NRAS, 259, 23

 t_0 $t)^{2=3}$.

4. summary

In this paper, we have studied quasi-spherical accretion ow, in which heat generated by viscosity retained in the ow. In opposition to the usual studies perform ed up to now, we have considered self-gravity of the ow. We derived similarity solutions for such ows which are applicable within the range 0 < 4=3, if we consider positive value of . Radial and rotational velocities have been obtained analytically. Obtained solutions param eterized by the ratio of the disk m ass to the central object m ass, M=M₂, and the viscosity param eter, . We showed that the extension of the accreting gas depends on this ratio and the viscosity param eter. M ore in portantly, these input param eters have direct e ect on the rotational velocity.

Our solutions are dierent from the solutions by OG in various respects. We found that the radial similarity velocity is in proportion to , implying no critical point. This fortunate circum stance let us to integrate rest of the Equations simply, although physically one should bear in m ind this kind of velocity (i.e., independent of input param eters) is as a result of m athem atical limitations of sim ilarity m ethod. At the outer edge of the accreting gas, the density and the pressure have low values com paring to the central region.

O ther viscosity laws have been proposed, for instance the -prescription which is based on analogy with turbulence observed in laboratory sheared ows and gives

/ v. r (Duschl, Strittm atter and Biem ann 2000). A lthough we have not explored self-gravitating accretion with this prescription, there are self-sim ilar solutions with sim ilarity indices the sam e as those have been found with -prescription in this paper. However, ordinary di erential equations governing the sim ilarity physical variables are di erent and should be solved num erically. It would be interesting one com pare the sim ilarity solutions with -prescription with those we have obtained here.

I thank the anonym ous referee for his/her report which showed an error in the initial version of the paper, prom pting meto nd the correct form of the asymptotic solutions near to the origin.

REFERENCES

M ineshige, S., Um em ura, M. 1997, ApJ, 480, 167
M ineshige, S., Um em ura, M. 1996, ApJ, 469, L49
M ineshige, S., Nakayma, K., Um em ura, M. 1997, PASJ, 49, 439
Narayan, R., Yi, I. 1994, ApJ 428, L13
Narayan, R., Yi, I. 1995, ApJ 444, 231
O gilvie, G. I. 1999, M NRAS, 306, L9 (OG)
O gilvie, G. I. 1997, M NRAS, 288, 63
P aczynski, B. 1978, Acta A stron., 28, 91
P ringle, J. E. 1981, ARA & A, 19, 137
Shakura, N I. Sunyaev R A., 1973, A & A, 24, 337
T suribe, T., 1999, ApJ, 527, 102

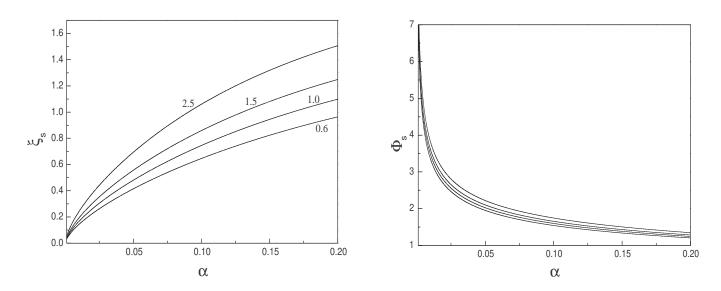


Fig. 1. | Typical behaviour of $_{s}$ and $_{s}$ as a function of corresponding to = 5=4, P $_{s}$ = 0 and R $_{s}$ ' 0. Left: Each curve is marked by the ratio of m ass of the accreting gas to the m ass of the central object, M =M $_{?}$. Right: W hile the lowest curve corresponds to M =M $_{?}$ = 0:6, the curve shifts upward as this ratio increases.

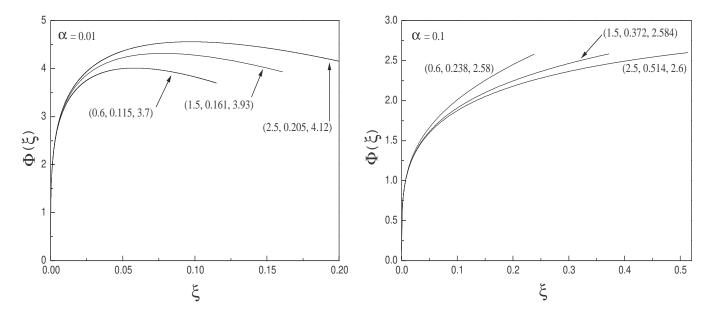


Fig. 2. Self-sim ilar rotational velocity corresponding to = 5=4 and $R_s = P_s = 0.01$. Each curve is marked by the ratio of the mass of accreting gas to the mass of the central object, M =M ?, and s and s as (M =M ?; s; s).

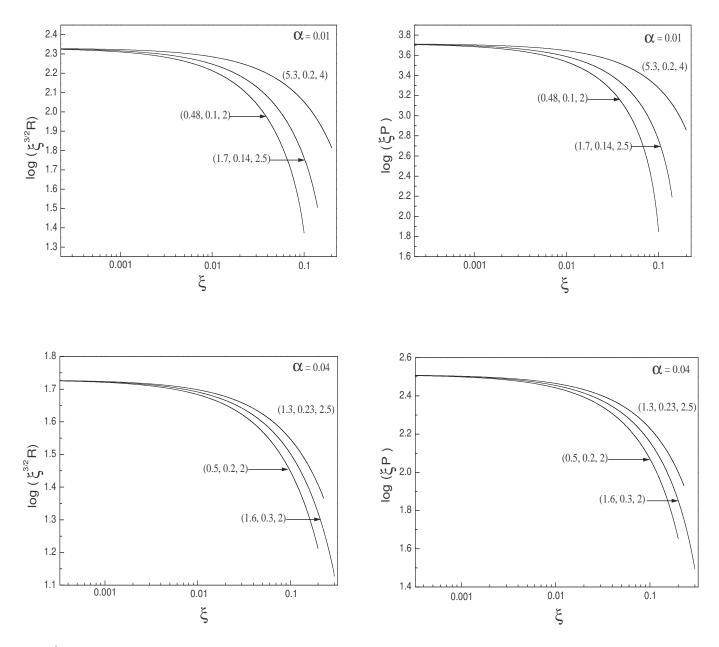


Fig. 3. Self-sim ilar density and the pressure corresponding to = 5=4 for di erent values of viscosity coe cient, i.e. = 0.01 and 0.04. Curves are labeled the same as Figure 2.

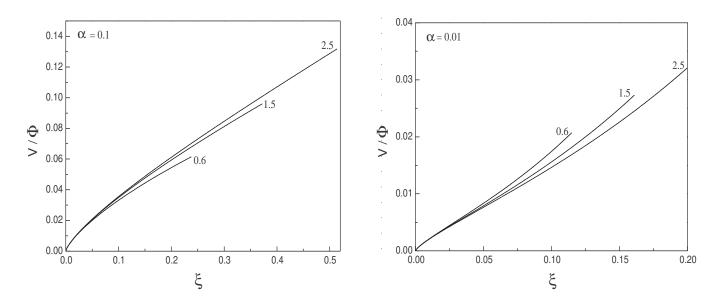


Fig. 4. | Ratio of the radial velocity to the rotational velocity for = 5=4 and R_s = P_s = 0.01 and = 0.1;0.01. Curves are labeled by the ratio of the masses, i.e. M =M₂