## **Transductively Informed Inductive Program Synthesis**

Janis Zenkner\* Tobias Sesterhenn Christian Bartelt Machine Learning and Cognitive Software Institute for Software and Systems Engineering Clausthal University of Technology, Germany

#### Abstract

Abstraction and reasoning in program synthesis has seen significant progress through both inductive and transductive paradigms. Inductive approaches generate a program or latent function from input-output examples, which can then be applied to new inputs. Transductive approaches directly predict output values for given inputs, effectively serving as the function themselves. Current approaches combine inductive and transductive models via isolated ensembling, but they do not explicitly model the interaction between both paradigms. In this work, we introduce TIIPS, a novel framework that unifies transductive and inductive strategies by explicitly modeling their interactions through a cooperative mechanism: an inductive model generates programs, while a transductive model constrains, guides, and refines the search to improve synthesis accuracy and generalization. We evaluate TIIPS on two widely studied program synthesis domains: string and list manipulation. Our results show that TIIPS solves more tasks and yields functions that more closely match optimal solutions in syntax and semantics, particularly in out-of-distribution settings, yielding state-of-the-art performance. We believe that explicitly modeling the synergy between inductive and transductive reasoning opens promising avenues for general-purpose program synthesis and broader applications.

## 1 Introduction

Program synthesis aims to automate the generation of programs from high-level specifications, enabling systems to produce executable code from minimal or abstract guidance [32]. In Programmingby-example (PBE), tasks are specified using Input-Output (I/O) examples [10]. However, other forms of specifications also exist, including formal logical descriptions, natural language instructions, and partial program templates [16, 9, 1]. By enabling the generation of code from user specifications, program synthesis holds the potential to improve accessibility, reliability, and efficiency in software development [14]. In practice, specifications–regardless of their form–are rarely complete, inevitably leaving room for interpretation [15]. Consequently, a central goal in program synthesis is to design systems capable of generalizing from sparse specifications, effectively emulating human-like abstraction and reasoning capabilities [6, 7].

PBE synthesis approaches can be broadly categorized into two complementary paradigms. Inductive methods or program synthesis approaches generate explicit, executable programs from task specifications that can be applied to novel inputs. These methods offer interpretability and reusability but face fundamental challenges with Domain-Specific Languages (DSLs). If the DSL is too restricted, the target program may be inexpressible; if too permissive, the search space becomes intractably large [10]. Unlike program synthesis approaches, transductive methods do not generate programs explicitly. Instead, they directly infer outputs from test inputs based on the provided specifications. These methods inherently embody the latent function itself, potentially offering advantages when explicit rule formulation is difficult or impossible [22].

<sup>\*</sup>Correspondence to janis.zenkner@tu-clausthal.de

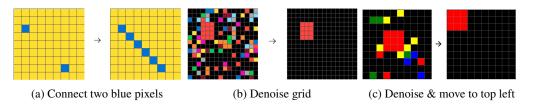


Figure 1: ARC-AGI tasks that exemplify cases best addressed by (a) inductive, (b) transductive, or (c) hybrid approaches.

We hypothesize that certain (sub-)tasks are more effectively addressed by inductive methods, while others benefit more from transductive ideas. The distinction between and context-specific benefits of inductive and transductive approaches can be illustrated through a temperature monitoring system for medical sample incubation. For simple threshold detection, observations like  $27 \rightarrow$  no alarm,  $25 \rightarrow$  alarm, and  $35 \rightarrow$  alarm readily yield an inductive rule: "trigger alarm when temperature falls outside the range between 26 and 35 degrees." However, for sequence-based patterns such as  $26, 31, 27, 34 \rightarrow$  alarm,  $33, 32, 31, 30 \rightarrow$  no alarm, and  $34, 27, 33, 26 \rightarrow$  alarm, no simple threshold rule applies. Instead, the pattern correlates with temperature variability–a concept more naturally captured through transductive reasoning. In real-world scenarios combining both steady and fluctuating temperature periods, hybrid approaches leveraging both paradigms may prove most effective. This complementarity extends to other domains like the Abstraction and Reasoning (ARC-AGI) challenge [7], where some tasks (like connecting blue points) are amenable to inductive rules, while others (like denoising) benefit from transductive pattern recognition (Figure 1) [22]. The third example in Figure 1c demonstrates a compound task requiring both denoising and object repositioning, illustrating how problems often demand both inductive rule application and transductive pattern recognition capabilities.

The preceding examples illustrate how both strategies offer distinct advantages for different problem types. Transductive approaches employ simpler learning pipelines, directly mimicking outputs without requiring explicit rule identification, making them more suitable for handling "messy" or irregular mappings [18]. However, they produce black-box solutions that lack interpretability and may not generalize beyond their training context. Inductive approaches avoid this limitation but require a more complex learning pipeline: they must derive the underlying pattern and encode it into a latent function. This white-box approach offers interpretability, enabling analysis, verification, and debugging of the generated program [35]. Once identified, the latent function can be applied to arbitrary new inputs, enabling reusability. Furthermore, reasoning based on a latent function appears more straightforward than reasoning with transductive models, and inductive approaches naturally allow for explicit modular program structures [38, 26].

While combining inductive and transductive approaches has been done in recent work, they either combine separate inductive and transductive models [22] or tightly integrate transductive approaches to decompose tasks into subtasks [30]. Thus, these approaches either fail to exploit the potential for dynamic interaction and produce black-box transductive solutions, limiting interpretability, or enforce transductive guidance throughout the inductive generation process, even when it may not be necessary.

Our work contributes by bridging this gap through our framework–Transductively Informed Inductive Program Synthesis (TIIPS)–that integrates inductive and transductive approaches selectively and iteratively to fully exploit their complementary strengths. Building on the above hypothesis, we adopt a teacher-student paradigm, where an inductive model (the student) attempts to synthesize a program. If the generated program fails to solve the task, a transductive model (the teacher) is called upon to predict the expected intermediate output of the next step–that is, the result of executing the next, yet unknown program token. This predicted output is then used to create a new PBE subtask focused solely on predicting the this program token. Finally, the decomposition into a new subtask, based on the predicted intermediate output, serves as transductive guidance, directing the inductive model to generate the next effective subprogram. Crucially, this interaction is repeated: The student generates a program, and if it fails, the teacher provides transductive guidance. This iterative cycle continues until a complete solution is found or a computational budget is reached, ensuring that transductive assistance is only used when necessary and that the final program remains interpretable.

## 2 Background

## 2.1 Programming-by-example

PBE allows users to specify programming tasks through I/O examples, bypassing the need for programming expertise [14]. A PBE task is formally specified by a set of I/O pairs  $(I_1, O_1), \ldots, (I_n, O_n)$ that capture the target program's intended functionality. To formalize the solution search space, PBE typically operates within a DSL that defines the set of possible programs P. This DSL comprises functions, identifiers, constants, and variables as building blocks for program construction. The objective is to discover a program  $p \in P$  where  $p(I_i) = O_i$  for all  $i \leq n$ . Representative tasks are detailed in Appendix A.

## 2.2 Compositional Generalization

Compositional generalization is the model's ability to generalize to novel combinations of known components [33]. To assess this in program synthesis, distinct task categories were proposed that induce an intended distribution shift between training and test data [30]. 'Length generalization' tests handling of increased synthesis steps; 'compose different concepts' evaluates combining functions from separate categories; 'switch concept order' examines generalization to reversed function sequences; 'compose new operations' tests integration of isolated functions into compositions; and 'add operation functionality' assesses applying new functionalities to known operations. Details can be found in Appendix A.

## 2.3 ExeDec

ExeDec [30] employs a divide-and-conquer strategy to tackle complex PBE tasks through iterative decomposition into manageable subtasks. This process utilizes two specialized neural components: a Subgoal Model and a Synthesizer Model. For a given task specification, the Subgoal Model predicts the intermediate output expected from the next subprogram in the decomposition sequence. This prediction establishes a subtask as a new I/O specification for the Synthesizer Model using the current inputs and the predicted outputs, effectively breaking down the task into the next subtask. The Synthesizer Model then generates a subprogram mapping current inputs to the predicted outputs to satisfy this intermediate specification. After synthesis and execution, the subprogram's outputs update the original specification, serving as input for the subsequent decomposition iteration. This iterative process continues until the task is completed or a predefined step limit is reached. Both neural models utilize Transformer architectures trained via teacher forcing. Training incorporates decomposed I/O specifications, intermediate execution results, and updated task contexts to provide precise guidance for learning both decomposition and synthesis. Details including hyperparameters and training settings appear in Appendix B. Data generation is detailed in Appendix A.

## 3 Transductively Informed Inductive Program Synthesis

## 3.1 TIIPS

We hypothesize that while some (sub-)tasks benefit from transductive guidance, others are better solved inductively, making transductive guidance potentially helpful or hindering, depending on the (sub-)task. ExeDec applies transductive guidance at *every* step by decomposing each program step into a new PBE subtask, but this *rigid* guidance can hinder solving tasks that are better suited to inductive approaches. Contrary, TIIPS combines inductive program synthesis with *sparse* transductive guidance to enhance program generation for complex synthesis tasks. The architecture consists of two primary components–an inductive program generator and a transductive guidance module–operating within a nested loop structure (Algorithm 1). In the inner loop, the inductive model incrementally constructs a program by generating a sequence of subprograms, each representing a single computational step. At each iteration, the model generates the next subprogram based on the current program state, defined by input-output pairs resulting from executing the partial program constructed thus far. This state-based update mechanism allows for adaptive predictions based on intermediate execution results for up to K iterations. Each generated subprogram is appended to the final program, which is executed on input samples to verify task completion. If successful, the constructed program is returned as the final solution.

**Algorithm 1** Inductive-Transductive Program Synthesis Loop. Note,  $x_i$  stands for the list  $[x_1, \ldots, x_n]$ , with *n* being the number of I/O pairs.

		1						
1: <b>f</b>	1: function TIIPS({ $(I_i, O_i)$ })							
2:	$t \leftarrow 1$							
3:	while $t < T_{do}$							
4:	$(I_i^{(1)}, O_i^{(1)}) \leftarrow (I_i, O_i)$							
5:	$k \leftarrow 1$							
6:	while $k < K$ do							
7:	$P^{(k)} \leftarrow \text{INDUCTIVEMODEL}(I_i^{(k)}, O_i^{(k)})$	Inductive program generation						
8:	$E_i^{(k)} \leftarrow EXECUTE(P^{(k)}, I_i^{(k)})$							
9:	if $orall i.E_i^{(k)}=O_i^{(k)}$ then	$\triangleright$ Is the task solved?						
10:	return $COMBINE(P^{(1)},,P^{(k)})$							
	$\triangleright$ Update of $\{I_i^{(k+1)}, O_i^{(k+1)}\}$ to represent rer	naining task.						
11:	$(I_i^{(t+1)}, O_i^{(t+1)}) \leftarrow \text{TRANSDUCTIVEMODEL}(I_i)$							

When the inner loop fails to produce a correct program within the specified iterations, the outer loop activates the transductive model. This model leverages the complete I/O specification to predict the expected output of the next subprogram, following the strategy introduced in ExeDec [30]. Based on these predictions, a PBE subtask is constructed using the current input samples and the predicted outputs. These outputs act as transductive guidance, effectively narrowing the search space by specifying the desired result of the next step, thereby helping the inductive model generate a more targeted subprogram. The process of applying transductive guidance and restarting the inductive loop can continue for up to T iterations, each providing supervision for a different program step. Unlike ExeDec, which relies exclusively on inductive decoding, TIIPS employs transductive guidance selectively and only when the inductive approach alone proves insufficient<sup>2</sup>. An example illustrating the difference between transductive guidance in the ExeDec and TIIPS workflow is given in Appendix C.

Training data for TIIPS is generated through random sampling from the DSL, with each program decomposed into a sequence of subprograms as detailed in Appendices A.1.2 and A.2.2. For each subprogram, the training data incorporates three elements: (A) the program state resulting from executing preceding subprograms, (B) the execution result of the current subprogram, and (C) the subprogram itself. The transductive model is trained to predict the execution result (B) of the current subprogram given the current program state (A). The inductive model learns to predict the subprogram (C) conditioned on subtask specifications–specifically, (A) augmented with (B). All models undergo separate training for each generalization task, enabling specialization to the specific characteristics of individual task domains.

## 3.2 Baseline Model

To assess whether transductive guidance can sometimes hinder rather than help inductive program synthesis, we introduce a baseline model. This model is a stripped-down variant of the ExeDec and TIIPS frameworks, deliberately omitting the transductive component, entirely relying solely on the inductive model. Functionally, it mirrors the inner loop of TIIPS. In this setup, the program generation relies solely on inductive synthesis: it repeatedly generates and executes single-step subprograms using the inductive component. Unlike ExeDec and TIIPS, which utilize predicted intermediate outputs to transductively guide subsequent steps, the baseline constructs programs without access to such transductive predictions. Training follows the same pattern as the inductive model in TIIPS. Specifically, the baseline is trained to predict subprograms based on I/O subtask specifications, emphasizing its exclusive dependence on inductive reasoning.

<sup>&</sup>lt;sup>2</sup>The code can be found at: https://github.com/jzenkner/TIIPS.

## **4** Evaluation

We evaluate TIIPS on the same standard program synthesis domains that were used in the original ExeDec study [30]: string manipulation [10] and list manipulation [2].

**String Manipulation** focuses on transforming input strings into output strings using a DSL comprising string operations such as substring extraction, modification, and composition. Programs in this domain typically appear as concatenations of largely independent expressions. The exception is the Compose operation, which introduces dependencies by requiring another expression's output as input. The program Compose(ToCase(PROPER), GetFrom(' ')) | GetUpto(',') | Const(',') transforms the input string "CA, SAN DIEGO" into "San Diego, CA". Additional details are provided in Appendix A.

**List Manipulation** involves synthesis tasks over integer lists using a DSL that includes both firstorder and higher-order functions like Map and Filter. Tasks in this domain can have one or more inputs. Programs are constructed incrementally, line by line: Each line applies an expression to either the original inputs or the result of a previous expression. As an example, the program x0 = INPUT | x1 = Reverse(x0) | x2 = Sort(x3) transforms the input list [12, 2, 13, 14] into [14, 31, 12, 2]. Note, new lines are indicated by |, which also relates to subtasks in the ExeDec setting. Appendix A contains further information and exemplary tasks.

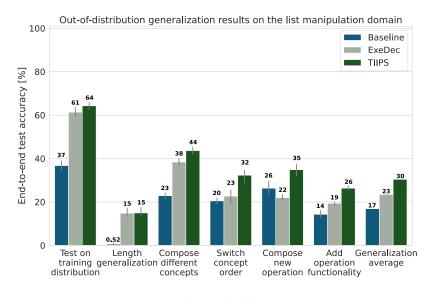
**Experimental Setup.** All methods are evaluated under consistent conditions to ensure comparability using a step limit of 10. Both the inductive and the transductive model are sequence-to-sequence Transformer models using an encoder-decoder architecture. Appendix B contains additional information. We use a beam size of 10 and evaluate on 1,000 test tasks per domain. The pretrained models, test tasks, and the DSLs correspond to those from the original ExeDec study. Test performance is quantified as end-to-end test accuracy, i.e., the proportion of tasks correctly solved. A task is considered solved if executing the generated program on the input examples produces the corresponding ground truth outputs. The reported results represent averages across these runs. Error bars indicate the 95% confidence interval, capturing variability due to model initialization. [30]

## 5 Results & Discussion

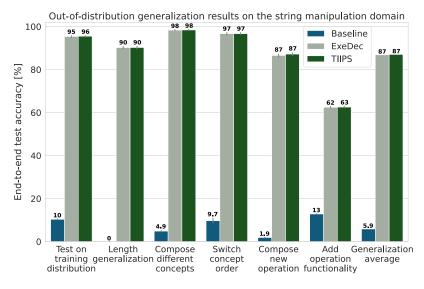
TIIPS builds on the hypothesis that some (sub-)tasks benefit more from inductive synthesis, while others are better solved with transductive guidance. In other words, transductive guidance can hinder inductive performance on certain tasks while prospering on other tasks. Based on this, we posit that combining inductive synthesis with *optional and selective* transductive guidance improves both the number of solved tasks and the quality of the solutions.

# 5.1 Combining inductive program synthesis with optional and selective transductive guidance boosts performance

Figure 2a presents the end-to-end test accuracy for the list manipulation domain. In the list manipulation domain, TIIPS significantly outperforms ExeDec and the Baseline approach, solving, on average, 30.0% of tasks compared to ExeDec's 23%, representing an improvement of 7%. This performance gap is particularly pronounced across all compositional generalization categories except for length generalization. The Baseline approach solves on average 17% of all tasks in this domain. Notably, barely any tasks are solved in the length generalization category. This can be attributed to the fact that the inductive model was trained only on tasks requiring a single computation step. Therefore, handling tasks that involve more than four additional steps goes beyond its training scope. In the string manipulation domain, the Baseline approach solves on average only about 6% of the compositional generalization tasks. This is likely because the string domain offers very limited opportunities for error correction. As a result, once the model deviates from the ground truth, it becomes nearly impossible to recover and complete the task successfully. Figure 2b shows that TIIPS performs on par with ExeDec in this domain, with both achieving 87.0% accuracy on average. Comparing these results to the results of the Baseline approach highlights the advantage of a fallback mechanism to strict guidance. Yet, our results also show that TIIPS matches or surpasses ExeDec across all tested categories and domains, demonstrating that its *sparse* use of transductive guidance not only outperforms fixed strategies as in ExeDec but also effectively combines the strengths of both transductive and inductive paradigms to handle diverse problem structures.



(a) List manipulation.



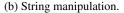


Figure 2: Compositional generalization results across both domains. End-to-end test accuracy reflects the proportion of test tasks that are successfully solved.

# 5.2 Combining inductive program synthesis with optional and selective transductive guidance produces more robust programs

Beyond raw performance metrics, we performed a qualitative performance analysis. For this purpose, we introduce two key dimensions: intent match and syntactical overlap. Intent match measures how well the outputs of predicted subtasks match the ground truth subtasks, providing insight into the semantic correctness of the transductive guidance. Syntactical overlap captures how well the predicted subprograms align with the ground truth in terms of syntax, measured as the overlap between their program representations. For example, for a task that requires five steps to be solved, if ExeDec predicts three subtasks specifications correctly as per the ground truth solution and successfully solves two subtasks with programs matching the ground truth, the corresponding data point for this task would be positioned at (x = 75%, y = 50%). Since TIIPS employs loose transductive guidance and may not explicitly predict subtasks, intent match is evaluated post-hoc: it is incremented

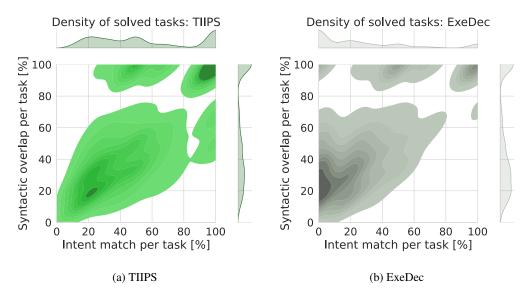


Figure 3: Tasks solved by TIIPS and ExeDec in the list manipulation domain, grouped according to their intent match and syntactical overlap. The x-axis denotes intent match, calculated as the overlap between the predicted/executed and ground truth subtask outputs. The y-axis shows syntactical overlap, reflecting the syntactic match between predicted programs and ground truth solutions. As a result, correctly solved tasks—both in terms of semantics and implementation—tend to appear in the top-right region. Values are averaged across all compositional generalization categories. This analysis covers over 6,900 solved tasks averaged across all compositional generalization categories.

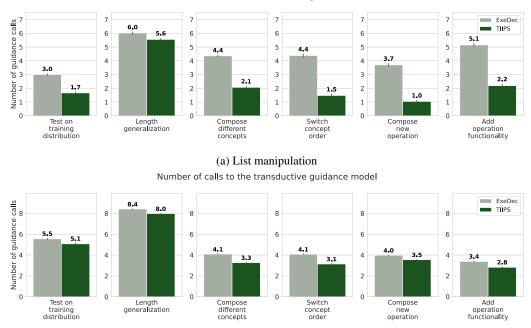
when the execution output of a subprogram matches the corresponding ground truth subtask output. Intent match and syntactical overlap may still differ for TIIPS, as (sub-)tasks are underspecified. Consequently, multiple operations may semantically solve a subtask, even though only one matches the ground truth syntactically. An illustrative example task that shows differences in program generation between ExeDec and TIIPS in the context of intent match and syntactic overlap is given in Appendix C.

Figure 3 presents a detailed density plot of task solutions dividing performance into four regions: high intent match and syntactic overlap (top-right), correct intent but alternative programs (bottom-right), incorrect intent but correct syntax (top-left), and both incorrect (bottom-left). The analysis reveals that TIIPS places substantially more solutions in the optimal top-right quadrant than ExeDec. Moreover, a general distribution shift towards higher intent match can be seen in TIIPS compared to ExeDec. This pattern can also be seen in the string manipulation domain (Figure D.1), but to a substantially lesser extent. Consequently, solutions generated by TIIPS semantically align better with the ground truth, which means that for arbitrary new inputs, programs generated by TIIPS yield the intended output more often than programs generated by ExeDec. In other words, solutions generated by TIIPS more robustly capture the semantic pattern behind the task specifications.

## 5.3 Transductive guidance as a catalyst, not a crutch

A central insight motivating our TIIPS approach stems from analyzing the performance of the Baseline method compared to ExeDec (Figure 2a). While the Baseline model–entirely devoid of transductive guidance–performs poorly in the length generalization and 'compose different concepts' categories, it matches or even surpasses ExeDec in other list manipulation settings. These findings suggest that transductive guidance, while beneficial in some cases, can hinder task-solving in others. The improved performance of TIIPS, which integrates transductive guidance only selectively, supports this hypothesis (Section 5.1).

A particularly striking finding is the reduced frequency of transductive guidance calls required by TIIPS compared to ExeDec. As shown in Figure 4, TIIPS requires substantially fewer guidance interventions across both domains. In the list manipulation domain (Figure 4a), guidance is typically



Number of calls to the transductive guidance model

(b) String manipulation

Figure 4: Number of calls to the transductive guidance model. TIIPS calls the transductive guidance model significantly fewer times than ExeDec.

invoked only once or twice per task, except for the length generalization setting. In the string domain (Figure 4b), TIIPS still uses about one fewer call per task than ExeDec. Notably, this reduction in guidance calls does not correlate with reduced task-solving capability. As seen in Table 1 and Appendix Table E.2, both approaches operate on tasks of comparable difficulty, evidenced by nearly identical numbers of required ground truth guidance calls. Thus, TIIPS achieves equal or superior performance with less transductive overhead. This finding suggests that the inductive model in TIIPS leverages transductive guidance primarily as a catalyst, using it to kickstart the synthesis process before proceeding independently. In the list domain, this is particularly evident: most guidance is concentrated at the beginning of the synthesis, after which the inductive model constructs the remaining program steps unaided. This behavior illustrates the value of maintaining inductive flexibility rather than enforcing rigid decomposition at every step, as done in ExeDec. The advantages of this minimal and selective guidance strategy are twofold: it reduces computational overhead and avoids the risk of derailing the inductive model with faulty or overly prescriptive guidance. These results align with recent findings [22] that highlight limitations in strictly transductive program synthesis. Moreover, domain-specific trends further support our conclusions. In the list domain, where state tracking and compositional reasoning are essential, minimal early guidance allows the inductive model to effectively explore complex solution spaces. In contrast, string manipulation taskswhere error correction is nearly impossible-still benefit from more frequent guidance. Nevertheless,

Table 1: Ground truth calls to the transductive guidance model in the list manipulation domain. As the number of calls is very similar between both approaches, the task difficulty can also be assumed to be equal.

Approach	Test on training distribution	Length generalization	Compose different concepts	Switch concept order	Compose new operation	Add operation functionality
ExeDec	$\begin{array}{c} 2.36 \pm 1.21 \\ 2.35 \pm 1.21 \end{array}$	$5.00 \pm 0.00$	$2.69 \pm 0.78$	$2.53 \pm 0.65$	$2.42 \pm 0.67$	$1.94 \pm 0.97$
TIIPS		$5.00 \pm 0.00$	$2.67 \pm 0.78$	$2.47 \pm 0.63$	$2.43 \pm 0.67$	$1.73 \pm 0.93$

TIIPS maintains a lower intervention count than ExeDec even here, confirming its efficiency. Finally, these findings encourage the development of domain-aware guidance policies that target transductive interventions to moments where they are most beneficial. Such targeted strategies promise both improved task success rates and more efficient synthesis overall.

## 6 Related Work

**Programming-by-example.** Program synthesis from examples has been addressed through a variety of neural and symbolic methods. Neurally-guided synthesis approaches use learned models to prioritize program candidates during symbolic search [2, 36, 21]. Multi-step synthesis strategies apply search over partial programs, either in a top-down manner [24, 12] or through bottom-up enumeration [25, 28, 29]. Execution-guided synthesis incorporates intermediate execution results to inform program generation [11, 5, 31]. More recently, planning-based methods have framed synthesis as a sequential decision-making problem, using structured search or latent planning to guide program construction [23, 24, 4, 17, 20, 27, 37, 3, 34, 19, 8].

**Inductive-Transductive Methods.** Approaches combining inductive and transductive models have been explored with varying degrees of interaction. Some treat inductive and transductive components as independent ensembling mechanisms without iterative feedback [22]. Others have evaluated the comparative performance of inductive and transductive models, finding transductive models to outperform inductive baselines in the string manipulation domain [10]. ExeDec [30] introduced transductive task decomposition to guide inductive synthesis, but applies transductive predictions at fixed positions, regardless of the inductive model's performance. The LLM-ARChitect achieved the second place at last years ARC-AGI challenge, leveraging inductive data augmentation rules to generate more examples for Test-Time Training, thereby illustrating a different mode of interaction between the inductive and transductive paradigms [13].

## 7 Conclusion

We presented TIIPS, a framework for program synthesis that selectively integrates inductive and transductive reasoning. Unlike prior approaches, which apply transductive guidance at every generation step, TIIPS invokes transductive predictions only when the inductive model fails to make progress. This design reduces the number of transductive interventions while maintaining or improving synthesis accuracy. Our experiments on string and list manipulation domains show that TIIPS solves more tasks and produces programs that align more closely with both the intent and the syntax of ground truth solutions. We further demonstrate that transductive guidance can act as a catalyst rather than a crutch, enabling the inductive model to generalize more robustly. Future work may explore dynamic integration mechanisms between the two paradigms, such as leveraging adaptive guidance schedules conditioned on task structure.

Limitations. Our work is limited by three factors. First, the scalability of DSL-based approaches on simple PBE domains is still somewhat unclear. While Turing-complete programming languages do not restrict the expressiveness of a synthesis model, the complexity of the search space explodes. However, recent work shows that softly restricting the expressiveness of DSLs and using Large Language Models (LLMs) to guide program generation allows scalability to very complex domains [22]. Due to this finding, research based on DSLs–even in simplified settings–remains valuable, as it provides controlled environments to study fundamental synthesis mechanisms. Second, we do not include a comparison to ExeDec's LLM extension. Nevertheless, prior work indicates that LLM-based transductive and inductive techniques are highly complementary [22]. This suggests that our approach is amenable to integration with LLMs. Finally, our current design integrates inductive synthesis with transductive guidance in an iterative fashion. Exploring more interactive forms of integration may yield improvements in both efficiency and synthesis quality.

## References

[1] Rajeev Alur, Rastislav Bodik, Garvit Juniwal, Milo MK Martin, Mukund Raghothaman, Sanjit A Seshia, Rishabh Singh, Armando Solar-Lezama, Emina Torlak, and Abhishek Udupa. *Syntax-guided synthesis*. IEEE, 2013.

- [2] Matej Balog, Alexander L Gaunt, Marc Brockschmidt, Sebastian Nowozin, and Daniel Tarlow. Deepcoder: Learning to write programs. arXiv preprint arXiv:1611.01989, 2016.
- [3] Leonardo Hernandez Cano, Yewen Pu, Robert D Hawkins, Josh Tenenbaum, and Armando Solar-Lezama. Learning a hierarchical planner from humans in multiple generations. arXiv preprint arXiv:2310.11614, 2023.
- [4] Xinyun Chen, Chen Liang, Adams Wei Yu, Dawn Song, and Denny Zhou. Compositional generalization via neural-symbolic stack machines. *Advances in Neural Information Processing Systems*, 33:1690–1701, 2020.
- [5] Xinyun Chen, Chang Liu, and Dawn Song. Execution-guided neural program synthesis. In *International Conference on Learning Representations*, 2018.
- [6] François Chollet. On the measure of intelligence. arXiv preprint arXiv:1911.01547, 2019.
- [7] Francois Chollet, Mike Knoop, Gregory Kamradt, and Bryan Landers. Arc prize 2024: Technical report. *arXiv preprint arXiv:2412.04604*, 2024.
- [8] Mehmet Arif Demirtaş, Claire Zheng, Max Fowler, and Kathryn Cunningham. Generating planning feedback for open-ended programming exercises with llms. *arXiv preprint arXiv:2504.08958*, 2025.
- [9] Aditya Desai, Sumit Gulwani, Vineet Hingorani, Nidhi Jain, Amey Karkare, Mark Marron, and Subhajit Roy. Program synthesis using natural language. In *Proceedings of the 38th International Conference on Software Engineering*, pages 345–356, 2016.
- [10] Jacob Devlin, Jonathan Uesato, Surya Bhupatiraju, Rishabh Singh, Abdel-rahman Mohamed, and Pushmeet Kohli. Robustfill: Neural program learning under noisy i/o. In *International conference on machine learning*, pages 990–998. PMLR, 2017.
- [11] Kevin Ellis, Maxwell Nye, Yewen Pu, Felix Sosa, Josh Tenenbaum, and Armando Solar-Lezama. Write, execute, assess: Program synthesis with a repl. Advances in Neural Information Processing Systems, 32, 2019.
- [12] Kevin Ellis, Catherine Wong, Maxwell Nye, Mathias Sablé-Meyer, Lucas Morales, Luke Hewitt, Luc Cary, Armando Solar-Lezama, and Joshua B Tenenbaum. Dreamcoder: Bootstrapping inductive program synthesis with wake-sleep library learning. In *Proceedings of the 42nd acm sigplan international conference on programming language design and implementation*, pages 835–850, 2021.
- [13] Daniel Franzen, Jan Disselhoff, and David Hartmann. The llm architect: Solving arc-agi is a matter of perspective, 2024.
- [14] Sumit Gulwani. Automating string processing in spreadsheets using input-output examples. *ACM Sigplan Notices*, 46(1):317–330, 2011.
- [15] Sumit Gulwani, Oleksandr Polozov, Rishabh Singh, et al. Program synthesis. *Foundations and Trends*® *in Programming Languages*, 4(1-2):1–119, 2017.
- [16] Céline Hocquette and Andrew Cropper. Relational program synthesis with numerical reasoning. In *Proceedings of the AAAI Conference on Artificial Intelligence*, volume 37, pages 6425–6433, 2023.
- [17] Joey Hong, David Dohan, Rishabh Singh, Charles Sutton, and Manzil Zaheer. Latent programmer: Discrete latent codes for program synthesis. In *International Conference on Machine Learning*, pages 4308–4318. PMLR, 2021.
- [18] Konstantinos Kamnitsas, Stefan Winzeck, Evgenios N Kornaropoulos, Daniel Whitehouse, Cameron Englman, Poe Phyu, Norman Pao, David K Menon, Daniel Rueckert, Tilak Das, et al. Transductive image segmentation: Self-training and effect of uncertainty estimation. In Domain Adaptation and Representation Transfer, and Affordable Healthcare and AI for Resource Diverse Global Health: Third MICCAI Workshop, DART 2021, and First MICCAI Workshop, FAIR 2021, Held in Conjunction with MICCAI 2021, Strasbourg, France, September 27 and October 1, 2021, Proceedings 3, pages 79–89. Springer, 2021.

- [19] Ruhma Khan, Sumit Gulwani, Vu Le, Arjun Radhakrishna, Ashish Tiwari, and Gust Verbruggen. Llm-guided compositional program synthesis. *arXiv preprint arXiv:2503.15540*, 2025.
- [20] Tim Klinger, Luke Liu, Soham Dan, Maxwell Crouse, Parikshit Ram, and Alexander Gray. Compositional program generation for systematic generalization. arXiv preprint arXiv:2309.16467, 2023.
- [21] Woosuk Lee, Kihong Heo, Rajeev Alur, and Mayur Naik. Accelerating search-based program synthesis using learned probabilistic models. ACM SIGPLAN Notices, 53(4):436–449, 2018.
- [22] Wen-Ding Li, Keya Hu, Carter Larsen, Yuqing Wu, Simon Alford, Caleb Woo, Spencer M Dunn, Hao Tang, Michelangelo Naim, Dat Nguyen, et al. Combining induction and transduction for abstract reasoning. arXiv preprint arXiv:2411.02272, 2024.
- [23] Vijayaraghavan Murali, Letao Qi, Swarat Chaudhuri, and Chris Jermaine. Neural sketch learning for conditional program generation. arXiv preprint arXiv:1703.05698, 2017.
- [24] Maxwell Nye, Luke Hewitt, Joshua Tenenbaum, and Armando Solar-Lezama. Learning to infer program sketches. In *International Conference on Machine Learning*, pages 4861–4870. PMLR, 2019.
- [25] Augustus Odena, Kensen Shi, David Bieber, Rishabh Singh, Charles Sutton, and Hanjun Dai. Bustle: Bottom-up program synthesis through learning-guided exploration. arXiv preprint arXiv:2007.14381, 2020.
- [26] Edoardo M Ponti, Alessandro Sordoni, Yoshua Bengio, and Siva Reddy. Combining modular skills in multitask learning. arXiv preprint arXiv:2202.13914, 2022.
- [27] Archiki Prasad, Alexander Koller, Mareike Hartmann, Peter Clark, Ashish Sabharwal, Mohit Bansal, and Tushar Khot. Adapt: As-needed decomposition and planning with language models. arXiv preprint arXiv:2311.05772, 2023.
- [28] Kensen Shi, Hanjun Dai, Kevin Ellis, and Charles Sutton. Crossbeam: Learning to search in bottom-up program synthesis. *arXiv preprint arXiv:2203.10452*, 2022.
- [29] Kensen Shi, Hanjun Dai, Wen-Ding Li, Kevin Ellis, and Charles Sutton. Lambdabeam: Neural program search with higher-order functions and lambdas. *Advances in Neural Information Processing Systems*, 36:51327–51346, 2023.
- [30] Kensen Shi, Joey Hong, Yinlin Deng, Pengcheng Yin, Manzil Zaheer, and Charles Sutton. Exedec: Execution decomposition for compositional generalization in neural program synthesis. arXiv preprint arXiv:2307.13883, 2023.
- [31] Disha Shrivastava, Hugo Larochelle, and Daniel Tarlow. Learning to combine per-example solutions for neural program synthesis, 2021. URL https://arxiv.org/abs/2106.07175, 2021.
- [32] Armando Solar-Lezama. *Program synthesis by sketching*. University of California, Berkeley, 2008.
- [33] Thaddäus Wiedemer, Prasanna Mayilvahanan, Matthias Bethge, and Wieland Brendel. Compositional generalization from first principles. *Advances in Neural Information Processing Systems*, 36, 2024.
- [34] Jonas Witt, Stef Rasing, Sebastijan Dumančić, Tias Guns, and Claus-Christian Carbon. A divide-align-conquer strategy for program synthesis. arXiv preprint arXiv:2301.03094, 2023.
- [35] Duo Xu and Faramarz Fekri. Interpretable model-based hierarchical reinforcement learning using inductive logic programming. *arXiv preprint arXiv:2106.11417*, 2021.
- [36] Pengcheng Yin and Graham Neubig. A syntactic neural model for general-purpose code generation. *arXiv preprint arXiv:1704.01696*, 2017.
- [37] Shun Zhang, Zhenfang Chen, Yikang Shen, Mingyu Ding, Joshua B Tenenbaum, and Chuang Gan. Planning with large language models for code generation. *arXiv preprint arXiv:2303.05510*, 2023.

[38] Yongwei Zhou, Junwei Bao, Chaoqun Duan, Youzheng Wu, Xiaodong He, and Tiejun Zhao. Unirpg: Unified discrete reasoning over table and text as program generation. *arXiv preprint arXiv:2210.08249*, 2022.

## **A** Domains

## A.1 String Manipulation

The string manipulation domain focuses on transforming input strings into output strings using an DSL composed of operations such as substring extraction, modification, and composition. Each example consists of a single input string, and the corresponding output is also a single string. [10]

## A.1.1 DSL Operations and Program Structure

Figure A.1 shows all DSL operations used in this work. The operations are the same as used in the original ExeDec study [30].

Task updates are computed by removing the contribution of the current subprogram from the target output. As a result, the updated output directly reflects the remaining portion of the task. Programs are structured as concatenations of largely independent expressions, with the exception of the Compose operation. This weak interdependence reduces the combinatorial search space and enables simpler task decomposition or guidance strategies. However, the limited interaction between subprograms constrains the potential for error correction, making precise guidance essential for successful synthesis.

## A.1.2 Benchmark Creation

In the RobustFill domain, programs consist of concatenated subprograms, with length defined by the number of subprograms [30].

- Length Generalization: Train on programs of length 1–6; test on longer programs (7–10).
- **Compose Different Concepts:** Operations are grouped into "substring" and "non-substring" (excluding Compose); train tasks contain operations of only one category, test tasks from both categories. Both tasks have lengths 2–6.
- Switch Concept Order: Train with substring operations followed by non-substring; test with reversed order. Lengths 2–6.
- **Compose New Operation:** A quarter of training tasks are single-op Compose programs; the rest (lengths 2–6) exclude Compose. Test tasks (lengths 2–6) include Compose.
- Add Operation Functionality: Train on programs (lengths 1–6) where substring ops are not nested in Compose; test includes such nesting.

Expression $e :=$	$\begin{array}{l} \texttt{Concat}(e_1, e_2, \ldots) \\ s \mid m \mid o \mid \texttt{ConstStr}(c) \\ m_1(m_2) \mid m(s) \end{array}$
	$\texttt{SubStr}(k_1,k_2) \mid \texttt{GetSpan}(r_1,i_1,b_1,r_2,i_2,b_2)$
U	GetUpto(r,i)   GetFrom(r,i)   GetToken(r,i)
Modification $m :=$	$ToCase(a)   Replace(c_1, c_2)   Trim()$
	GetFirst(r, i)   GetAll(r)
	Substitute $(r, i, c)$ SubstituteAll $(r, c)$
	$ \operatorname{Remove}(r,i) $ RemoveAll(r)
Regex $r :=$	NUMBER   WORD   ALPHANUM   ALL_CAPS   PROPER_CASE
	LOWER   DIGIT   CHAR   $\delta$
Case $a :=$	ALL_CAPS   PROPER_CASE   LOWER
Position $k :=$	$-100 \mid -99 \mid \ldots \mid -1 \mid 0 \mid 1 \mid 2 \mid \ldots \mid 100$
Index $i :=$	$-5 \mid -4 \mid \dots \mid -1 \mid 1 \mid 2 \mid \dots \mid 5$
Boundary $b :=$	START   END
Character $c :=$	$A \mid \ldots \mid Z \mid a \mid \ldots \mid z \mid 0 \mid \ldots \mid 9 \mid \delta$
Delimiter $\delta :=$	& , . ? ! @ () [] % # \$ " <sup>-</sup>

Figure A.1: String manipulation functions.

## A.1.3 Example Task

```
Task specification:
(alan Turing1 \rightarrow 1.TURING, Alan), (21.Donald@knuTh \rightarrow 21.KNUTH, Donald),
(8:grace,HoppR& → 8.HOPPER,Grace), (EDSGER99 DIJKSTRA → 99.DIJKSTRA,Edsger)
Ground Truth:
GetAll(NUMBER) | Const('.') | Compose(ToCase(ALL_CAPS), GetToken(WORD, -1)) |
Const(',') | Compose(ToCase(PROPER), GetToken(WORD, 1))
Step 1:
      • Predicted Subgoals: ["1", "21", "8", "99"]

    Subprogram: GetAll(NUMBER)

      • Update: (alan Turing1 \rightarrow .TURING, Alan), ...
Step 2:
      • Predicted Subgoals: [".", ".", ".", "."]
      • Subprogram: Const('.')
      • Update: (alan Turing1 \rightarrow TURING, Alan), ...
Step 3:
      • Predicted Subgoals: ["TURING", ...]
      • Subprogram: Compose(ToCase(ALL_CAPS), GetToken(WORD, -1))
      • Update: (alan Turing1 \rightarrow , Alan), ...
Step 4:
      • Predicted Subgoals: [", ", ", ", ...]
      • Subprogram: Const(',')
      • Update: (alan Turing1 \rightarrow Alan), ...
Step 5:
      • Predicted Subgoals: ["Alan", "Donald", ...]
```

- Subprogram: Compose(ToCase(PROPER), GetToken(WORD, 1))
- Update: (alan Turing1  $\rightarrow$  ""), ...

Figure A.2: Example from the string manipulation domain. The task is to rearrange the input string so it starts with the number, followed by the last name in caps, and the first name in title case.

## A.2 List Manipulation

The list manipulation [2] domain involves reasoning over integer lists using a DSL that supports both first-order and higher-order functions, such as Map and Filter. Tasks may include multiple input variables, each representing either integers or lists of integers, while the output is a single integer or a single integer list. Intermediate task specifications are derived by executing the current partial program on the input variables. The resulting execution output then serves as an input variable for the subsequent synthesis step. Contrary to the string manipulation, intermediate program states do not directly capture what is left to do. This information must be derived by comparing the current input variable and the overall target output.

## A.2.1 DSL

Figure A.3 shows all DSL operations used in the list domain. They are the same as used in the original ExeDec study [30].

Programs are constructed sequentially, with each line depending on the outputs of preceding expressions and the initial output variable. This structure mirrors human coding practices and enables opportunities for intermediate error correction. The domain's design results in a larger combinatorial space and supports more expressive decomposition strategies, thereby increasing the complexity of

Program $P :=$	$i_1; i_2; \ldots; a_1; a_2; \ldots$
Initialization $i :=$	$v \leftarrow \texttt{INPUT}$
Assignment $a :=$	$v \leftarrow f \mid v \leftarrow h$
First-Order Operation $f :=$	$\begin{array}{l} \texttt{Head}(l) \mid \texttt{Last}(l) \mid \texttt{Access}(n,l) \mid \texttt{Minimum}(l) \mid \texttt{Maximum}(l) \\ \mid \texttt{Sum}(l) \mid \texttt{Take}(n,l) \mid \texttt{Drop}(n,l) \mid \texttt{Reverse}(l) \mid \texttt{Sort}(l) \end{array}$
Higher-Order Operation $h :=$	$\begin{array}{l} \mathtt{Map}(\lambda,l) \mid \mathtt{Filter}(\beta,l) \mid \mathtt{Count}(\beta,l) \mid \mathtt{Zip}(\Sigma,l,l) \\ \mid \mathtt{Scanl1}(\Sigma,l) \end{array}$
int $\rightarrow$ int Lambda $\lambda:=$	$(+1) \mid (-1) \mid (*2) \mid (/2) \mid (*(-1)) \mid (**2) \mid (*3) \mid (/3) \mid (*4) \mid (/4)$
int $\rightarrow$ bool Lambda $\beta :=$	$(>0) \mid (<0) \mid (\%2 == 0) \mid (\%2 == 1)$
$(int,int)\toint\;Lambda\;\Sigma:=$	$(+) \mid (-) \mid (*) \mid (\min) \mid (\max)$
Integer Variable $n :=$	v
List Variable $l :=$	v
Variable Name $v :=$	$x_1 \mid x_2 \mid \ldots$

Figure A.3: First and Higher-Order Functions contained in the DSL for the list manipulation domain.

the synthesis process. A real example of a final synthesized program for a representative task is shown in Appendix C.1.

## A.2.2 Benchmark Creation

In the list manipulation domain, programs are structured line-by-line, with task length defined by the number of non-input lines [30].

- Length Generalization: Train on programs of length 1-4; test on length 5.
- **Compose Different Concepts:** Train/test on lengths 1–4 using two operation categories: first-order plus Map and remaining higher-order operations.
- Switch Concept Order: Train tasks begin with first-order/ plus Map and end with higherorder operations; test with reversed order. Lengths 1–4.
- **Compose New Operation:** Train with length-1 tasks using only Scanl1 or tasks (length 2–4) without it; test with length 2–4 tasks using Scanl1.
- Add Operation Functionality: Train using Scanl1 with (-) and (min); test with added (+) (\*) and (max) functions.

## A.2.3 Example Task

An example task is displayed in Section C.

## **B** Model training

The same architectures, hyperparameters, and test & training data were used for all three approaches. The final setup used an embedding dimension of 512, a hidden dimension of 1024, 3 layers, and 4 attention heads. For relative attention, 32 buckets for relative position embeddings, with logarithmically spaced bucket boundaries, were used. The maximum relative distance was determined based on the input and output sequence lengths. Models were trained using the Adam optimizer with a learning rate of  $2 \times 10^{-4}$ , employing linear warmup for 16,000 steps followed by square root decay. We used a batch size of 128 and trained for 500,000 steps on freshly generated synthetic data, ensuring no repetition of examples. Training required approximately one day for the string manipulation domain and around five hours for the list manipulation domain, using 8 TPU v2 accelerators per model. [30]

## C Workflow Differences

ExeDec is an approach for step-by-step program synthesis that operates directly on execution behavior rather than code tokens. Figure C.1 shows the ExeDec workflow using a real example. In ExeDec, the program is modeled as a sequence of subprograms, each responsible for transforming intermediate program states toward the final output. At each step, a *SubgoalModel* predicts the next execution subgoals, which correspond to the expected output of the next subprogram for each input example. Thus, the Subgoal model transductively predicts the outputs of the next subtask. These subgoals are paired with the current inputs to form a new program synthesis task, which is handled by a *SynthesizerModel*. This inductive model generates a program that aims to solve the constructed subtask. The predicted subprogram is then executed, and the program state is updated accordingly. The I/O specification is also updated to reflect the remaining task using a domain-specific rule. This updated specification becomes the input for the next synthesis step, and the process continues until the full output is achieved.

Task specification:  $\{x0 = 1 | x1 = [-2, -25, 1] \rightarrow y = [-2, -2, 1], x0 = 5 | x1 = -4 \rightarrow y = -4, x0 = 2 | x1 = [-28, -15] \rightarrow y = [-28, -15] \}$ Ground Truth: y = Scanl1 (max) x0

Step 1:

- Predicted Subgoals: [-25, -2, 1], -4, [-28, -19]
- Subprogram: x2 = Sort x1
- Update:  $x_2 = [-25, -2, 1], x_2 = -4, x_2 = [-28, -19]$

Step 2:

- Predicted Subgoal: [-25, -23, -24], -4, [-28, -13]
- Subprogram: x3 = Scanl1 (-) x2
- Execution: x3 = [-25, -23, -24], x2 = -4, x2 = [-28, -13]

Step 3:

- Predicted Subgoal: [-25, -2, 22], -4, [-28, -15]
- Subprogram: x4 = Scanl1 (-) x3
- Execution: x4 = [-25, -2, 22], x2 = -4, x2 = [-28, -15]

Step 4:

- Predicted Subgoal: [-25, -25, 1], -4, [-28, -15]
- Subprogram: x5 = Zip (min) x1 x4
- Execution: x5 = [-25, -25, 1], x2 = -4, x2 = [-28, -15]

Step 5:

- Predicted Subgoal: [-2, -25, 1], -4, [-28, -15]
- Subprogram: x6 = Zip (max) x1 x5
- Execution: x6 = [-2, -25, 1], x6 = -4, x6 = [-28, -15]

Step 6:

- Predicted Subgoal: [-2, -2, 1], -4, [-28, -15]
- Subprogram: x7 = Zip (max) x2 x6
- Execution: x7 = [-2, -2, 1], x7 = -4, x7 = [-28, -15]

Figure C.1: Example from the list manipulation domain displaying the struggles of misleading transductive guidance in ExeDec. The task can be solved with a single-step function that computes the cumulative maximum from the input list.

This example also illustrates how faulty transductive guidance can lead the inductive model to deviate from the correct synthesis path, as seen in the Baseline and TIIPS, both of which correctly solved the task according to the ground truth. ExeDec also solves this task, yet, is the only approach that deviates from the optimal solution.

TIIPS differs from ExeDec primarily in how it leverages transductive guidance, i.e., the Subgoal model. While ExeDec invokes the *SubgoalModel* at every step to predict intermediate outputs, TIIPS uses subgoal predictions only when the inductive synthesis process fails to complete the task. TIIPS is organized into a nested loop structure: an inductive inner loop for generating subprograms and a transductive outer loop that activates selectively. In the inner loop, a *SynthesizerModel* predicts subprograms incrementally based on partial execution states, without relying on intermediate output predictions. If this inductive process fails to synthesize a correct program after *K* steps, the outer loop provides transductive guidance by predicting the next subgoal from the full I/O specification. This subgoal is used to constrain the next iteration of the inner loop, refining the search space. Through this selective application of transductive supervision, TIIPS allows for a more flexible and potentially more efficient synthesis process compared to ExeDec's fully guided approach.

# **D** Combining inductive program synthesis with optional and selective transductive guidance produces more robust programs

To validate the performance of TIIPS, we also evaluate qualitative aspects of the generated programs. Two principal dimensions are considered in this analysis. Intent match quantifies semantic correctness by comparing the outputs of predicted subprograms against the ground truth outputs of the corresponding subtasks. Syntactical Overlap assesses the degree of syntactic similarity between the predicted subprograms and their ground truth counterparts. For TIIPS, intent match is computed post-hoc, as the model does not explicitly predict subtasks. A density plot categorizes solved tasks into four regions based on intent match and syntactic overlap:

- 1. high intent match and high syntactic overlap (top-right)
- 2. high intent match but low syntactic overlap (bottom-right)
- 3. low intent match but high syntactic overlap (top-left)
- 4. low intent match and low syntactic overlap (bottom-left)

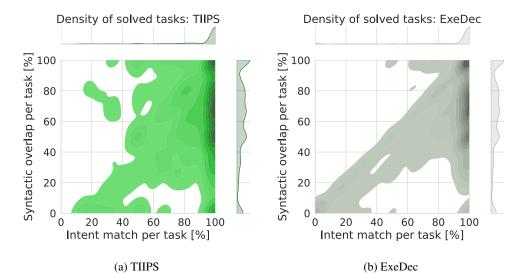


Figure D.1: Tasks solved by TIIPS and ExeDec in the string manipulation domain, grouped according to their intent match and syntactical overlap. The x-axis denotes intent match, calculated as the overlap between the predicted/executed and ground truth subtask outputs. The y-axis shows syntactical overlap, reflecting the syntactic match between predicted programs and ground truth solutions. This analysis covers over 26,000 solved tasks averaged across all compositional generalization categories.

In the list manipulation domain, TIIPS produces a substantially higher number of solutions in the optimal top-right quadrant compared to ExeDec. Moreover, a distributional shift towards higher semantic alignment is observed for TIIPS relative to ExeDec. This shift also exists in the string manipulation domain but is less dominant (Figure D.1b), indicating potential domain-specific variations.

Yet, TIIPS places no programs in the lower-left corner. Overall, TIIPS yields more semantically robust solutions, suggesting improved generalization to previously unseen inputs relative to ExeDec.

## E Transductive guidance can hinder but also prosper task solution

The motivation for the TIIPS framework stems from the observation that the Baseline model, which operates purely inductively, occasionally performs comparably to or better than ExeDec, which consistently applies transductive guidance. This raises questions about when and how transductive guidance is beneficial. Performance comparisons between ExeDec and the Baseline model vary substantially across domains (Table E.1). In the string domain, the Baseline model fails to solve nearly any tasks, indicating a clear need for strict guidance. In contrast, in the list domain, the Baseline model solves a similar number of tasks as ExeDec and even outperforms it in certain categories. This suggests that overly rigid transductive guidance may impede task-solving. These findings highlight the domain- and task-specific nature of transductive guidance effectiveness and motivate the design of TIIPS, which uses guidance selectively.

TIIPS outperforms ExeDec in several evaluation categories while requiring fewer transductive guidance calls. This efficiency is particularly evident in the list manipulation domain, where TIIPS typically requires only one to two guidance calls per task, except under length generalization conditions. In the string manipulation setting, TIIPS uses approximately one fewer guidance call per task on average when compared to ExeDec. Despite this reduced reliance on transductive guidance, comparisons based on ground truth guidance calls indicate that both TIIPS and ExeDec address tasks of comparable difficulty (Table 1 and Table E.2). Here, difficulty is measured as the number of calls to the guidance model, which corresponds to the number of decompositions of a task.

Beyond improved efficiency, TIIPS demonstrates a capacity to generalize beyond its training regime by solving multi-step tasks despite being trained exclusively on single-step subtasks. These findings highlight promising directions for designing domain-specific guidance policies that balance synthesis effectiveness with efficiency. In particular, adapting both the timing and application strategy of transductive guidance may improve synthesis by maximizing its utility while minimizing unnecessary interference.

Domain	Solved by	Test on training distribution	Length generalization	Compose different concepts	Switch concept order	Compose new operation	Add operation functionality
List manipulation	Baseline ExeDec	$\begin{array}{c} 36.76 \pm 3.43 \\ 61.36 \pm 7.12 \end{array}$	$0.52 \pm 0.56$ $14.78 \pm 2.68$	$\begin{vmatrix} 22.88 \pm 2.58 \\ 38.36 \pm 2.75 \end{vmatrix}$	$\begin{array}{c} 20.48 \pm 3.00 \\ 22.68 \pm 4.47 \end{array}$	$26.32 \pm 4.86 \\ 21.96 \pm 3.50$	
String manipulation	Baseline ExeDec	$\begin{array}{c} 10.32 \pm 0.35 \\ 95.40 \pm 1.05 \end{array}$	$\begin{array}{c} 0.00 \pm 0.00 \\ 90.24 \pm 0.00 \end{array}$	$\begin{array}{c} 4.86 \pm 0.63 \\ 98.34 \pm 0.98 \end{array}$	$\begin{array}{c} 7.00 \pm 1.39 \\ 91.85 \pm 2.49 \end{array}$	$\begin{array}{c} 1.88 \pm 0.25 \\ 90.52 \pm 1.32 \end{array}$	$\begin{array}{c} 12.82 \pm 0.27 \\ 62.44 \pm 0.69 \end{array}$

Table E.1: Compositional generalization results across domains. Values are percentages of solved test tasks. Each value reports the mean  $\pm$  standard deviation over five seeds.

Table E.2: Ground truth calls to the transductive guidance model in the string manipulation domain. As the number of calls is very similar between both approaches, the task difficulty can also be assumed to be equal.

Approach	Test on training distribution	Length generalization	Compose different concepts	Switch concept order	Compose new operation	Add operation functionality
ExeDec	$\begin{array}{c} 2.89 \pm 2.89 \\ 2.89 \pm 2.89 \end{array}$	$1.10 \pm 1.10$	$1.41 \pm 1.41$	$1.43 \pm 1.43$	$1.44 \pm 1.44$	$1.69 \pm 1.69$
TIIPS		$1.10 \pm 1.10$	$1.41 \pm 1.41$	$1.43 \pm 1.43$	$1.44 \pm 1.44$	$1.69 \pm 1.69$

## **NeurIPS Paper Checklist**

## 1. Claims

Question: Do the main claims made in the abstract and introduction accurately reflect the paper's contributions and scope?

Answer: [Yes]

Justification: Yes, the main claims in the abstract and introduction align well with the paper's contributions and scope.

Guidelines:

- The answer NA means that the abstract and introduction do not include the claims made in the paper.
- The abstract and/or introduction should clearly state the claims made, including the contributions made in the paper and important assumptions and limitations. A No or NA answer to this question will not be perceived well by the reviewers.
- The claims made should match theoretical and experimental results, and reflect how much the results can be expected to generalize to other settings.
- It is fine to include aspirational goals as motivation as long as it is clear that these goals are not attained by the paper.

## 2. Limitations

Question: Does the paper discuss the limitations of the work performed by the authors?

## Answer: [Yes]

Justification: Limitations of this work are discussed in Section 7.

## Guidelines:

- The answer NA means that the paper has no limitation while the answer No means that the paper has limitations, but those are not discussed in the paper.
- The authors are encouraged to create a separate "Limitations" section in their paper.
- The paper should point out any strong assumptions and how robust the results are to violations of these assumptions (e.g., independence assumptions, noiseless settings, model well-specification, asymptotic approximations only holding locally). The authors should reflect on how these assumptions might be violated in practice and what the implications would be.
- The authors should reflect on the scope of the claims made, e.g., if the approach was only tested on a few datasets or with a few runs. In general, empirical results often depend on implicit assumptions, which should be articulated.
- The authors should reflect on the factors that influence the performance of the approach. For example, a facial recognition algorithm may perform poorly when image resolution is low or images are taken in low lighting. Or a speech-to-text system might not be used reliably to provide closed captions for online lectures because it fails to handle technical jargon.
- The authors should discuss the computational efficiency of the proposed algorithms and how they scale with dataset size.
- If applicable, the authors should discuss possible limitations of their approach to address problems of privacy and fairness.
- While the authors might fear that complete honesty about limitations might be used by reviewers as grounds for rejection, a worse outcome might be that reviewers discover limitations that aren't acknowledged in the paper. The authors should use their best judgment and recognize that individual actions in favor of transparency play an important role in developing norms that preserve the integrity of the community. Reviewers will be specifically instructed to not penalize honesty concerning limitations.

## 3. Theory assumptions and proofs

Question: For each theoretical result, does the paper provide the full set of assumptions and a complete (and correct) proof?

Answer: [NA]

Justification: No, theoretical results are included in this paper.

## Guidelines:

- The answer NA means that the paper does not include theoretical results.
- All the theorems, formulas, and proofs in the paper should be numbered and cross-referenced.
- All assumptions should be clearly stated or referenced in the statement of any theorems.
- The proofs can either appear in the main paper or the supplemental material, but if they appear in the supplemental material, the authors are encouraged to provide a short proof sketch to provide intuition.
- Inversely, any informal proof provided in the core of the paper should be complemented by formal proofs provided in appendix or supplemental material.
- Theorems and Lemmas that the proof relies upon should be properly referenced.

## 4. Experimental result reproducibility

Question: Does the paper fully disclose all the information needed to reproduce the main experimental results of the paper to the extent that it affects the main claims and/or conclusions of the paper (regardless of whether the code and data are provided or not)?

## Answer: [Yes]

Justification: Yes, all necessary information is provided to reproduce the results. Additionally, the code is provided in the supplementary materials.

## Guidelines:

- The answer NA means that the paper does not include experiments.
- If the paper includes experiments, a No answer to this question will not be perceived well by the reviewers: Making the paper reproducible is important, regardless of whether the code and data are provided or not.
- If the contribution is a dataset and/or model, the authors should describe the steps taken to make their results reproducible or verifiable.
- Depending on the contribution, reproducibility can be accomplished in various ways. For example, if the contribution is a novel architecture, describing the architecture fully might suffice, or if the contribution is a specific model and empirical evaluation, it may be necessary to either make it possible for others to replicate the model with the same dataset, or provide access to the model. In general. releasing code and data is often one good way to accomplish this, but reproducibility can also be provided via detailed instructions for how to replicate the results, access to a hosted model (e.g., in the case of a large language model), releasing of a model checkpoint, or other means that are appropriate to the research performed.
- While NeurIPS does not require releasing code, the conference does require all submissions to provide some reasonable avenue for reproducibility, which may depend on the nature of the contribution. For example
- (a) If the contribution is primarily a new algorithm, the paper should make it clear how to reproduce that algorithm.
- (b) If the contribution is primarily a new model architecture, the paper should describe the architecture clearly and fully.
- (c) If the contribution is a new model (e.g., a large language model), then there should either be a way to access this model for reproducing the results or a way to reproduce the model (e.g., with an open-source dataset or instructions for how to construct the dataset).
- (d) We recognize that reproducibility may be tricky in some cases, in which case authors are welcome to describe the particular way they provide for reproducibility. In the case of closed-source models, it may be that access to the model is limited in some way (e.g., to registered users), but it should be possible for other researchers to have some path to reproducing or verifying the results.

## 5. Open access to data and code

Question: Does the paper provide open access to the data and code, with sufficient instructions to faithfully reproduce the main experimental results, as described in supplemental material?

## Answer: [Yes]

Justification: Yes, open access to the models and code is provided.

Guidelines:

- The answer NA means that paper does not include experiments requiring code.
- Please see the NeurIPS code and data submission guidelines (https://nips.cc/public/guides/CodeSubmissionPolicy) for more details.
- While we encourage the release of code and data, we understand that this might not be possible, so "No" is an acceptable answer. Papers cannot be rejected simply for not including code, unless this is central to the contribution (e.g., for a new open-source benchmark).
- The instructions should contain the exact command and environment needed to run to reproduce the results. See the NeurIPS code and data submission guidelines (https://nips.cc/public/guides/CodeSubmissionPolicy) for more details.
- The authors should provide instructions on data access and preparation, including how to access the raw data, preprocessed data, intermediate data, and generated data, etc.
- The authors should provide scripts to reproduce all experimental results for the new proposed method and baselines. If only a subset of experiments are reproducible, they should state which ones are omitted from the script and why.
- At submission time, to preserve anonymity, the authors should release anonymized versions (if applicable).
- Providing as much information as possible in supplemental material (appended to the paper) is recommended, but including URLs to data and code is permitted.

#### 6. Experimental setting/details

Question: Does the paper specify all the training and test details (e.g., data splits, hyperparameters, how they were chosen, type of optimizer, etc.) necessary to understand the results?

Answer: [Yes]

Justification: All information regarding training and test details is given or referenced.

Guidelines:

- The answer NA means that the paper does not include experiments.
- The experimental setting should be presented in the core of the paper to a level of detail that is necessary to appreciate the results and make sense of them.
- The full details can be provided either with the code, in appendix, or as supplemental material.

#### 7. Experiment statistical significance

Question: Does the paper report error bars suitably and correctly defined or other appropriate information about the statistical significance of the experiments?

Answer: [Yes]

Justification: Error bars denote the 95% confidence interval. Performance metrics are reported as mean and standard deviation.

- The answer NA means that the paper does not include experiments.
- The authors should answer "Yes" if the results are accompanied by error bars, confidence intervals, or statistical significance tests, at least for the experiments that support the main claims of the paper.
- The factors of variability that the error bars are capturing should be clearly stated (for example, train/test split, initialization, random drawing of some parameter, or overall run with given experimental conditions).
- The method for calculating the error bars should be explained (closed form formula, call to a library function, bootstrap, etc.)
- The assumptions made should be given (e.g., Normally distributed errors).

- It should be clear whether the error bar is the standard deviation or the standard error of the mean.
- It is OK to report 1-sigma error bars, but one should state it. The authors should preferably report a 2-sigma error bar than state that they have a 96% CI, if the hypothesis of Normality of errors is not verified.
- For asymmetric distributions, the authors should be careful not to show in tables or figures symmetric error bars that would yield results that are out of range (e.g. negative error rates).
- If error bars are reported in tables or plots, The authors should explain in the text how they were calculated and reference the corresponding figures or tables in the text.

#### 8. Experiments compute resources

Question: For each experiment, does the paper provide sufficient information on the computer resources (type of compute workers, memory, time of execution) needed to reproduce the experiments?

Answer: [Yes]

Justification: We include these information in the supplemental materials.

Guidelines:

- The answer NA means that the paper does not include experiments.
- The paper should indicate the type of compute workers CPU or GPU, internal cluster, or cloud provider, including relevant memory and storage.
- The paper should provide the amount of compute required for each of the individual experimental runs as well as estimate the total compute.
- The paper should disclose whether the full research project required more compute than the experiments reported in the paper (e.g., preliminary or failed experiments that didn't make it into the paper).

#### 9. Code of ethics

Question: Does the research conducted in the paper conform, in every respect, with the NeurIPS Code of Ethics https://neurips.cc/public/EthicsGuidelines?

## Answer: [Yes]

Justification: The research conducted in this paper conforms with the Code of Ethics.

Guidelines:

- The answer NA means that the authors have not reviewed the NeurIPS Code of Ethics.
- If the authors answer No, they should explain the special circumstances that require a deviation from the Code of Ethics.
- The authors should make sure to preserve anonymity (e.g., if there is a special consideration due to laws or regulations in their jurisdiction).

## 10. Broader impacts

Question: Does the paper discuss both potential positive societal impacts and negative societal impacts of the work performed?

Answer: [NA]

Justification: The research conducted in this paper has no direct societal impact.

- The answer NA means that there is no societal impact of the work performed.
- If the authors answer NA or No, they should explain why their work has no societal impact or why the paper does not address societal impact.
- Examples of negative societal impacts include potential malicious or unintended uses (e.g., disinformation, generating fake profiles, surveillance), fairness considerations (e.g., deployment of technologies that could make decisions that unfairly impact specific groups), privacy considerations, and security considerations.

- The conference expects that many papers will be foundational research and not tied to particular applications, let alone deployments. However, if there is a direct path to any negative applications, the authors should point it out. For example, it is legitimate to point out that an improvement in the quality of generative models could be used to generate deepfakes for disinformation. On the other hand, it is not needed to point out that a generic algorithm for optimizing neural networks could enable people to train models that generate Deepfakes faster.
- The authors should consider possible harms that could arise when the technology is being used as intended and functioning correctly, harms that could arise when the technology is being used as intended but gives incorrect results, and harms following from (intentional or unintentional) misuse of the technology.
- If there are negative societal impacts, the authors could also discuss possible mitigation strategies (e.g., gated release of models, providing defenses in addition to attacks, mechanisms for monitoring misuse, mechanisms to monitor how a system learns from feedback over time, improving the efficiency and accessibility of ML).

## 11. Safeguards

Question: Does the paper describe safeguards that have been put in place for responsible release of data or models that have a high risk for misuse (e.g., pretrained language models, image generators, or scraped datasets)?

Answer: [NA]

Justification: No such risks exist.

Guidelines:

- The answer NA means that the paper poses no such risks.
- Released models that have a high risk for misuse or dual-use should be released with necessary safeguards to allow for controlled use of the model, for example by requiring that users adhere to usage guidelines or restrictions to access the model or implementing safety filters.
- Datasets that have been scraped from the Internet could pose safety risks. The authors should describe how they avoided releasing unsafe images.
- We recognize that providing effective safeguards is challenging, and many papers do not require this, but we encourage authors to take this into account and make a best faith effort.

#### 12. Licenses for existing assets

Question: Are the creators or original owners of assets (e.g., code, data, models), used in the paper, properly credited and are the license and terms of use explicitly mentioned and properly respected?

Answer: [Yes]

Justification: Creators of models and codes are properly cited.

- The answer NA means that the paper does not use existing assets.
- The authors should cite the original paper that produced the code package or dataset.
- The authors should state which version of the asset is used and, if possible, include a URL.
- The name of the license (e.g., CC-BY 4.0) should be included for each asset.
- For scraped data from a particular source (e.g., website), the copyright and terms of service of that source should be provided.
- If assets are released, the license, copyright information, and terms of use in the package should be provided. For popular datasets, paperswithcode.com/datasets has curated licenses for some datasets. Their licensing guide can help determine the license of a dataset.
- For existing datasets that are re-packaged, both the original license and the license of the derived asset (if it has changed) should be provided.

• If this information is not available online, the authors are encouraged to reach out to the asset's creators.

## 13. New assets

Question: Are new assets introduced in the paper well documented and is the documentation provided alongside the assets?

Answer: [Yes]

Justification: Details about training and architecture of our framework are discussed in the paper.

Guidelines:

- The answer NA means that the paper does not release new assets.
- Researchers should communicate the details of the dataset/code/model as part of their submissions via structured templates. This includes details about training, license, limitations, etc.
- The paper should discuss whether and how consent was obtained from people whose asset is used.
- At submission time, remember to anonymize your assets (if applicable). You can either create an anonymized URL or include an anonymized zip file.

#### 14. Crowdsourcing and research with human subjects

Question: For crowdsourcing experiments and research with human subjects, does the paper include the full text of instructions given to participants and screenshots, if applicable, as well as details about compensation (if any)?

Answer: [NA]

Justification: The paper does not involve crowdsourcing nor research with human subjects. Guidelines:

- The answer NA means that the paper does not involve crowdsourcing nor research with human subjects.
- Including this information in the supplemental material is fine, but if the main contribution of the paper involves human subjects, then as much detail as possible should be included in the main paper.
- According to the NeurIPS Code of Ethics, workers involved in data collection, curation, or other labor should be paid at least the minimum wage in the country of the data collector.

# 15. Institutional review board (IRB) approvals or equivalent for research with human subjects

Question: Does the paper describe potential risks incurred by study participants, whether such risks were disclosed to the subjects, and whether Institutional Review Board (IRB) approvals (or an equivalent approval/review based on the requirements of your country or institution) were obtained?

Answer: [NA]

Justification: The paper does not involve crowdsourcing nor research with human subjects.

- The answer NA means that the paper does not involve crowdsourcing nor research with human subjects.
- Depending on the country in which research is conducted, IRB approval (or equivalent) may be required for any human subjects research. If you obtained IRB approval, you should clearly state this in the paper.
- We recognize that the procedures for this may vary significantly between institutions and locations, and we expect authors to adhere to the NeurIPS Code of Ethics and the guidelines for their institution.
- For initial submissions, do not include any information that would break anonymity (if applicable), such as the institution conducting the review.

## 16. Declaration of LLM usage

Question: Does the paper describe the usage of LLMs if it is an important, original, or non-standard component of the core methods in this research? Note that if the LLM is used only for writing, editing, or formatting purposes and does not impact the core methodology, scientific rigorousness, or originality of the research, declaration is not required.

Answer: [NA]

Justification: The core method does not involve LLMs.

- The answer NA means that the core method development in this research does not involve LLMs as any important, original, or non-standard components.
- Please refer to our LLM policy (https://neurips.cc/Conferences/2025/LLM) for what should or should not be described.