Recoherence, adiabaticiy and Markovianity in Gaussian maps

Dimitrios Kranas,^{1, *} Julien Grain,^{2, †} and Vincent Vennin^{1, ‡}

¹Laboratoire de Physique de l'Ecole Normale Supérieure, ENS. CNRS. Université PSL. Sorbonne Université.

Université Paris Cité, 75005 Paris, France

²Université Paris-Saclay, CNRS, Institut d'Astrophysique Spatiale, 91405, Orsay, France

(Dated: April 29, 2025)

Motivated by the recent discovery of situations where cosmological fluctuations recohere during inflation, we investigate the relationship between quantum recoherence (late-time purification after a transient phase of decoherence), adiabaticity, and Markovianity. To that end, we study a simple setup of two linearly-coupled harmonic oscillators, and compute the purity of one oscillator when the interaction is switched off. We find that there exists a critical value for the coupling strength below which the purity oscillates and above which it decays exponentially. This decay cannot be captured with perturbation theory, hence, decoherence is always a non-perturbative phenomenon. When the interaction is turned off, the purity either freezes to its value prior to the turn-off, or it smoothly goes back to a value very close to one (recoherence). This depends on the rate at which the turn-off occurs. We thus develop a new adiabatic-expansion scheme and find complete recoherence at any finite order in the inverse turn-off time. Therefore, decoherence is always a non-adiabatic effect. The critical value of the turn-off time above which recoherence takes place is then expressed in terms of the other time scales of the problem. Finally, we show that even though the dynamics of the system is never Markovian, when decoherence takes place, it can always be interpreted as resulting from a locally Markovian process. We introduce a new measure of Markovianity dubbed the Bures velocity and use it to optimise Markovian approximations.

^{*} dimitrios.kranas@ens.fr

[†] julien.grain@universite-paris-saclay.fr

[‡] vincent.vennin@phys.ens.fr

CONTENTS

I.	Introduction	2
II.	The model	5
	A. General framework	5
	B. Transport equation	6
	C. The adiabatic basis	7
	D. Criticality and recoherence	9
III.	Criticality and perturbativity	11
	A. Parameter space	11
	B. Perturbation theory	13
	C. The instantaneous switch-on/switch-off limit	16
	D. Exploration of the parameter space	17
	E. Discussion	23
IV.	Adiabaticity and late-time purity	25
	A. Adiabatic solution	25
	B. Non-adiabatic corrections	27
	C. Late-time purity	30
V.	Non-Markovianity	33
	A. Non-Markovian criterion for Gaussian maps	33
	B. Non-Markovian measure for Gaussian maps	34
	C. Markovian approximation	35
VI.	Summary and conclusion	37
	Acknowledgments	40
А.	The ISOSO limit	40
В.	Generalised Paley–Wiener theorem	44
	References	46

I. INTRODUCTION

The quantum origin of inhomogeneities at cosmic scales has garnered increasing interest in recent years. In the standard model of cosmology, all cosmic structures observed today (from galaxies to galaxy clusters and cosmic filaments) are thought to grow from primordial seeds extracted out of the quantum vacuum in an early phase of accelerated expansion dubbed inflation. The production of such primeval density fluctuations proceeds through a typical mechanism of quantum fields in a strong external field [1], which, in this situation, is given by the classical gravitational field driving the quasi-exponential cosmic expansion. In practice, cosmological fluctuations are described by a set of time-dependent harmonic oscillators. As inflation proceeds, their physical wavelength takes over the curvature radius of the universe, and the oscillators become unstable. As a result, primordial inhomogeneities transit from the vacuum state to a 2n-mode squeezed state [2–6]. Yet, current astronomical observations [7–10] could be equally well explained if these inhomogeneities arose from classical statistical fluctuations, which raises two related questions. First, how do such quantum fluctuations acquire classical properties [11–19] and second, is there genuine signatures of their quantum-mechanical origin [20–30].

In this context, decoherence plays a key role in the set of obstructions for probing quantum properties of primordial inhomogeneities [25]. Decoherence is the process by which an observed quantum system transits to a statistical mixture when coupled to an unobserved environment [31-33]. Characterising the channels by which primordial fluctuations experience decoherence is essential not only to assess whether this obstruction can be circumvented, but also because it is commonly thought to come with modifications of inflationary observables and of the emergence of cosmic structures [34-37]. This is why it has become important to evaluate the amount of entanglement present in quantum fluctuations and how decoherence proceeds in cosmological spacetimes [38-54].

Quantum environments are ubiquitous in the primordial universe. For instance, they arise because of the non-linear self-interaction of gravity, in which case the environment is made of the unobserved modes at short wavelengths (see, for instance [48]). Another situation is inflation with multiple fields where density fluctuations interact with entropic perturbations [55-72]. Here, entropic fluctuations are massive enough to be inaccessible, yet sufficiently coupled to density fluctuations for the latter not be in isolation; hence qualifying entropic perturbations as a quantum environment to be traced over [50, 73]. However, cosmological environments strongly depart from the very idea of a thermal bath. Indeed, both cosmic inhomogeneities and cosmic environments are out of equilibrium since they evolve in a dynamical background spacetime which constantly pumps new pairs of quanta out of the vacuum fluctuations. Moreover, such environments might not be large but instead composed of a few eigenfrequencies, meaning that information is not necessarily redistributed on short time scales. From a theoretical standpoint, this leads to an open quantum field theory [74-81] with many applications in cosmology [82-102] and in the broader context of open quantum field theory in relativistic gravitational backgrounds, including accelerating spacetimes and black holes (see for example [103-120]). From the perspective of decoherence of cosmological fluctuations, embedding quantum fields in a cosmological background leads to a variety of situations. It ranges from full decoherence to almost full recoherence depending on the type of coupling, the mass of the environmental degree of freedom, and the peculiar dynamics of the background spacetime [50-52]. Interestingly, this variety of behaviours arises already in the simple situation of one environmental degree of freedom and linear evolution, which was shown to be robust against perturbative non-linearities [54]. This strongly departs from the flat-space case, where alternating phases of decoherence and recoherence are expected.

The fact that cosmological fluctuations recohere in some situations shows that their effective dynamics is highly non-Markovian. In contrast, situations where full decoherence proceeds suggest that Markovianity can emerge even for small environments.¹ The reason for such diversity is the time dependence of the frequencies of both the system and the environment, and of their coupling strength. This means that the quantumness of cosmological inhomogeneities at the end of inflation is not solely fixed by the parameters of the model but strongly depends on their entire temporal evolution, for instance, whether they vary slowly or rapidly. In that respect, WKB approaches exploit the slow variation of such parameters to approximately solve for the dynamics. These have been extensively used in quantum field theory in curved spaces and in primordial cosmology [121–123]. In the latter case, slow variations of the parameters of the dynamics are to be understood against time and this is why the WKB approximation is sometimes referred to as an adiabatic approximation. At a technical level, it allows us to get analytical insights and to predict cosmological observables in situations where the dynamics cannot be exactly solved for because of the intricate time-dependence of the parameters [124–126]. At a more fundamental level, this approximation is essential to define the so-called adiabatic vacua of quantum fields embedded in cosmological spacetimes and to regularise higher-order cosmological correlators thanks to adiabatic renormalisation [127–131].

Mostly motivated by such a cosmological context, we investigate the link between decoherence. Markovianity, and adiabaticity. To this end, we consider a situation where the system is a harmonic oscillator coupled to an environment made of one single harmonic oscillator too, and both are placed in their vacuum state initially. However, we here consider an explicitly timedependent coupling strength. Though we are not in the realm of quantum fields, this simple setup is in fact a convenient proxy for cosmological inhomogeneities. This is because scales decouple at leading order in cosmological perturbation theory, and fluctuations during inflation are thus given by a collection of such time-dependent harmonic oscillators that can be treated separately. Moreover, the system plus the environment following linear evolution, their quantum state falls in the class of Gaussian states [6, 132, 133]. These are entirely described by their covariance matrix², which is easily related to cosmological observables. This also means that tracers of entanglement are all related to the symplectic eigenvalues of the covariance matrix [132]. Here, we will use the purity parameter as a measure of decoherence since it is readily related to other measures of entanglement such as the Renyi-2 entropy [134–136]. Finally, this model gives us full control of the parameter space. This allows us to cover the various situations encountered in the cosmological context within a single framework, including the cases of unstable directions and of rapid-versus-slow variation of the parameters. This latter case is an ideal playground to further develop WKB-like approaches in the context of decoherence and paves the way to connect techniques employed in cosmology to quantum information theory.

The paper is organised as follows. In section II, we introduce our model and show that the diversity of situations arising for cosmological perturbations is recovered within that framework. In section III, we explore in greater detail the parameter space of the model. We identify several phases depending on the coupling strength and the hierarchy between the frequencies of the system and the environment, and showcase their impact on decoherence, considering

¹Note that, *per se*, full decoherence does not imply Markovianity. Yet, it remains a strong indication of emergent Markovianity; see [48, 96] in the cosmological context.

²Gaussian states are fully characterised by the vector of first moments, containing the expectation values of the operators associated with the system, and the covariance matrix, containing the two-point functions. For non-displaced quantum states, as those emerging in cosmology and also considered here, the vector of first moments vanishes and thus, the covariance matrix fully characterises the quantum state.

an instantaneous switch-on and switch-off of the coupling. In particular, we highlight that perturbativity is not solely controlled by the coupling strength, meaning that reliable predictions can be obtained from perturbation theory in the supercritical regime where the coupling strength is large enough for an unstable direction to emerge. In section IV, we investigate the role of adiabatic variations of the parameters of the model on decoherence. To this end, we introduce an adiabatic-expansion scheme that consists of a perturbative expansion in the time derivative of the coupling rather than its strength. This allows us to determine whether late-time decoherence can be achieved or not under adiabatic evolution and considering the subcritical regime in which the two coupled harmonic oscillators have only stable directions. In section V, we explore under which circumstances a Markovian dynamics emerges. Purity is a measure of decoherence but not of Markovianity since decoherence can be achieved even in non-Markovian evolution. Hence, we introduce the Bures velocity as a measure of non-Markovianity. It is obtained by separating the Markovian direction from the non-Markovian one, and we establish its relation to the purity parameter. Finally, we conclude in section VI by summarising our results and opening on several perspectives. The paper ends with a couple of appendices, to which the most technical details of our investigations are deferred.

II. THE MODEL

A. General framework

We consider two quantum harmonic oscillators $(\hat{x}_{\rm S}, \hat{p}_{\rm S})$ and $(\hat{x}_{\rm E}, \hat{p}_{\rm E})$ of unit mass and eigenfrequencies $\omega_{\rm S}$ and $\omega_{\rm E}$, respectively. We are interested in the situation where the two oscillators decouple in the asymptotic past and future, and linearly interact during a finite time interval. The interaction we consider is thus of the form $\xi(t)x_{\rm S}x_{\rm E}$, where $\xi(t)$ is a coupling function such that $\lim_{t\to\pm\infty}\xi(t) = 0$. The Hamiltonian of the system is

$$\hat{H} = \frac{1}{2}\hat{p}_{\rm S}^2 + \frac{1}{2}\omega_{\rm S}^2\hat{x}_{\rm S}^2 + \frac{1}{2}\hat{p}_{\rm E}^2 + \frac{1}{2}\omega_{\rm E}^2\hat{x}_{\rm E}^2 + \xi(t)\hat{x}_{\rm S}\hat{x}_{\rm E}\,, \qquad (2.1)$$

resulting in the equations of motion

$$\ddot{\hat{x}}_{\rm S} + \omega_{\rm S}^2 \hat{x}_{\rm S} = -\xi(t) \hat{x}_{\rm E} \,, \tag{2.2}$$

$$\ddot{\hat{x}}_{\rm E} + \omega_{\rm E}^2 \hat{x}_{\rm E} = -\xi(t) \hat{x}_{\rm S} \,,$$
(2.3)

where a dot denotes derivation with respect to time.

Note that any other linear interaction can be written in the above form by time-independent local canonical transformations (hereafter, 'local" refers to operations acting solely on the S or E degrees of freedom). For example, the momentum-position interaction $\xi(t)p_{\rm S}x_{\rm E}$ can be brought into the form (2.1) by performing the canonical transformation $x_{\rm S} = -\tilde{p}_{\rm S}/\omega_{\rm S}$, $p_{\rm S} = \omega_{\rm S}\tilde{x}_{\rm S}$, where the E sector is left invariant. This transformation can be viewed as a rotation by 90° in the local phase space of S, followed by a rescaling (squeezing) by a factor $\omega_{\rm S}$. The new effective coupling function is $\tilde{\xi}(t) = \omega_{\rm S}\psi(t)$. Without loss of generality, hereafter we thus focus on the position-position interaction (note that our results do not directly apply if the frequencies are time dependent or if several interaction terms are present).

B. Transport equation

It is convenient to define the vector of operators $\hat{\boldsymbol{R}} = (\hat{x}_{\mathrm{S}}, \hat{p}_{\mathrm{S}}, \hat{x}_{\mathrm{E}}, \hat{p}_{\mathrm{E}})^{\mathrm{T}}$. Then, the Hamiltonian operator can be expressed in the compact form

$$\hat{H} = \frac{1}{2} \hat{R}^{\mathrm{T}} \mathcal{H} \hat{R}, \qquad (2.4)$$

where the Hamiltonian matrix reads

$$\boldsymbol{\mathcal{H}} = \begin{pmatrix} \omega_{\mathrm{S}}^2 & 0 & \xi(t) & 0\\ 0 & 1 & 0 & 0\\ \xi(t) & 0 & \omega_{\mathrm{E}}^2 & 0\\ 0 & 0 & 0 & 1 \end{pmatrix}.$$
(2.5)

To study the quantum decoherence of the "system" oscillator S induced by its interaction with the "environment" oscillator E, we evaluate the evolution of the purity $\gamma_{\rm S}$ associated with the quantum state $\hat{\rho}_{\rm S}$ of the system. In general, the purity of a quantum state $\hat{\rho}$ is defined as $\gamma = \text{Tr}(\hat{\rho}^2)$. It equals unity for pure states and takes values between 0 and 1 for mixed states, with $\gamma \to 0$ corresponding to strongly mixed (i.e. fully decohered) states. For Gaussian states, the purity reduces to [137]

$$\gamma = \frac{1}{\sqrt{\det(\boldsymbol{\sigma})}},\tag{2.6}$$

where $\boldsymbol{\sigma}$ is the covariance matrix of the state under consideration, defined by

$$\boldsymbol{\sigma} = \langle \{ \hat{\boldsymbol{R}} - \boldsymbol{\mu}, \hat{\boldsymbol{R}}^{\mathrm{T}} - \boldsymbol{\mu}^{\mathrm{T}} \} \rangle.$$
(2.7)

Here, $\boldsymbol{\mu} = \langle \hat{\boldsymbol{R}} \rangle$ is the vector of first moments and we employ the notation $\langle \hat{O} \rangle \equiv \text{Tr}(\hat{\rho}\hat{O})$. The curly brackets $\{\cdot, \cdot\}$ represent the anticommutator.

Both oscillators are prepared in their vacua which are Gaussian states. Furthermore, quadratic Hamiltonians, such as the one under consideration in this model, preserve the Gaussian nature of the state. Note also that $\mu = 0$ for the vacuum state and throughout the evolution generated by eq. (2.4). The covariance matrix of the joint system-and-environment setup can be written as

$$\boldsymbol{\sigma} = \begin{pmatrix} \boldsymbol{\sigma}_{\mathrm{S}} & \boldsymbol{\sigma}_{\mathrm{SE}} \\ \boldsymbol{\sigma}_{\mathrm{SE}}^{\mathrm{T}} & \boldsymbol{\sigma}_{\mathrm{E}} \end{pmatrix}, \qquad (2.8)$$

where

$$\boldsymbol{\sigma}_{\mathrm{I}} = \begin{pmatrix} 2 \langle \hat{x}_{\mathrm{I}}^2 \rangle & \langle \hat{x}_{\mathrm{I}} \hat{p}_{\mathrm{I}} + \hat{p}_{\mathrm{I}} \hat{x}_{\mathrm{I}} \rangle \\ \langle \hat{x}_{\mathrm{I}} \hat{p}_{\mathrm{I}} + \hat{p}_{\mathrm{I}} \hat{x}_{\mathrm{I}} \rangle & 2 \langle \hat{p}_{\mathrm{I}}^2 \rangle \end{pmatrix}$$
(2.9)

is the covariance matrix describing the quantum state of the I-oscillator (I = S, E) and

$$\boldsymbol{\sigma}_{\rm SE} = 2 \begin{pmatrix} \langle \hat{x}_{\rm S} \hat{x}_{\rm E} \rangle & \langle \hat{x}_{\rm S} \hat{p}_{\rm E} \rangle \\ \langle \hat{p}_{\rm S} \hat{x}_{\rm E} \rangle & \langle \hat{p}_{\rm S} \hat{p}_{\rm E} \rangle \end{pmatrix}$$
(2.10)

is the matrix containing the cross-correlations between the system and the environment.

The covariance matrix satisfies the transport equation (see for instance [138])

$$\frac{\mathrm{d}\boldsymbol{\sigma}}{\mathrm{d}t} = \boldsymbol{\Omega}\mathcal{H}\boldsymbol{\sigma} - \boldsymbol{\sigma}\mathcal{H}\boldsymbol{\Omega},\tag{2.11}$$

where

$$\mathbf{\Omega} = \begin{pmatrix} 0 & 1 & 0 & 0 \\ -1 & 0 & 0 & 0 \\ 0 & 0 & 0 & 1 \\ 0 & 0 & -1 & 0 \end{pmatrix}.$$
(2.12)

From the solution of this equation, one can extract the upper-left block $\sigma_{\rm S}(t)$, which, inserted into eq. (2.6), gives $\gamma_{\rm S}(t)$.³ Our goal is to solve eq. (2.11) for different model parameters and study the evolution of the system's purity in different regimes.

C. The adiabatic basis

When the coupling function ξ is a constant, the above setup is equivalent to two uncoupled oscillators under a global rotation. In the basis where the oscillators are uncoupled, the dynamics is trivial, which makes it convenient to use in intermediate steps of the purity calculation. If $\xi(t)$ depends on time, the two oscillators couple even in that basis, but they do so via time derivatives of the coupling function, which is why it will be referred to as the "adiabatic" basis. The goal of this section is to introduce it explicitly.

Starting from \hat{R} , let us consider the rotated phase-space vector \hat{Y} defined as

$$\hat{\boldsymbol{R}} = \boldsymbol{S}_{\boldsymbol{\theta}} \hat{\boldsymbol{Y}} \quad \text{where} \quad \boldsymbol{S}_{\boldsymbol{\theta}} = \begin{pmatrix} \cos \boldsymbol{\theta} & 0 & \sin \boldsymbol{\theta} & 0\\ 0 & \cos \boldsymbol{\theta} & 0 & \sin \boldsymbol{\theta}\\ -\sin \boldsymbol{\theta} & 0 & \cos \boldsymbol{\theta} & 0\\ 0 & -\sin \boldsymbol{\theta} & 0 & \cos \boldsymbol{\theta} \end{pmatrix}.$$
(2.13)

In the rotated basis, the Hamiltonian operator (2.4) is given by

$$\hat{H} = \frac{1}{2} \boldsymbol{Y}^{\mathrm{T}} \boldsymbol{\mathcal{H}}_{\boldsymbol{Y}} \boldsymbol{Y} \quad \text{where} \quad \boldsymbol{\mathcal{H}}_{\boldsymbol{Y}} = \boldsymbol{S}_{\boldsymbol{\theta}}^{\mathrm{T}} \boldsymbol{\mathcal{H}} \boldsymbol{S}_{\boldsymbol{\theta}} + \boldsymbol{S}_{\boldsymbol{\theta}}^{\mathrm{T}} \boldsymbol{\Omega} \dot{\boldsymbol{S}}_{\boldsymbol{\theta}} \,.$$
(2.14)

When ξ is constant, the off-diagonal blocks of \mathcal{H}_{Y} vanish if one sets

$$\theta = \frac{1}{2} \arctan\left(\frac{2\xi}{\omega_{\rm E}^2 - \omega_{\rm S}^2}\right). \tag{2.15}$$

This choice for the rotation angle corresponds to the adiabatic basis and leads to

$$\mathcal{H}_{Y} = \begin{pmatrix} \omega_{1}^{2}(t) & 0 & 0 & \dot{\theta}(t) \\ 0 & 1 & -\dot{\theta}(t) & 0 \\ 0 & -\dot{\theta}(t) & \omega_{2}^{2}(t) & 0 \\ \dot{\theta}(t) & 0 & 0 & 1 \end{pmatrix}, \qquad (2.16)$$

³Note that, since the whole setup is in a pure state, the system and environment have the same purity, $\gamma_{\rm S}(t) = \gamma_{\rm E}(t)$.

$$\omega_{1} = \frac{1}{\sqrt{2}} \sqrt{\omega_{\rm S}^{2} + \omega_{\rm E}^{2} - \sqrt{4\xi^{2} + (\omega_{\rm E}^{2} - \omega_{\rm S}^{2})^{2}}},$$

$$\omega_{2} = \frac{1}{\sqrt{2}} \sqrt{\omega_{\rm S}^{2} + \omega_{\rm E}^{2} + \sqrt{4\xi^{2} + (\omega_{\rm E}^{2} - \omega_{\rm S}^{2})^{2}}}.$$
(2.17)

In the adiabatic basis, the two oscillators couple through $\dot{\theta}$, hence $\dot{\xi}$, as announced above. More explicitly, decomposing $\hat{Y} = (\hat{x}_1, \hat{p}_1, \hat{x}_2, \hat{p}_2)^{\mathrm{T}}$, the interacting part of the Hamiltonian in the adiabatic basis reads $\dot{\theta}(t)(\hat{x}_1\hat{p}_2 - \hat{p}_1\hat{x}_2)$, hence the interaction is of the position-momentum type. When ξ is constant, the equations of motion read $\ddot{x}_i + \omega_i^2 \hat{x}_i = 0$, hence

$$\hat{x}_{i}(t)|_{\dot{\xi}=0} = \hat{b}_{i} \frac{1}{\sqrt{2|\omega_{i}|}} e^{-i\omega_{1}(t-t_{\rm in})} + \hat{b}_{i}^{\dagger} \frac{1}{\sqrt{2|\omega_{i}|}} e^{+i\omega_{i}(t-t_{\rm in})}, \qquad (2.18)$$

where i = 1, 2 and t_{in} is a reference time. From eq. (2.17), one can check that ω_2 is always real, while ω_1 is real only when $\xi \leq \omega_S \omega_E$ and is purely imaginary otherwise. In that latter case, $e^{\pm i\omega_1 t} = e^{\mp |\omega_1|t}$ become exponentially decaying and growing with time. We therefore anticipate that

$$\xi_{\rm c} = \omega_{\rm S} \omega_{\rm E} \tag{2.19}$$

plays the role of a critical value for the coupling strength ξ , and we will see various manifestations of this property. The regime $\xi < \xi_c$ will be referred to as "subcritical", while $\xi > \xi_c$ will be described as "supercritical".

The Hamiltonian (2.16) can be further simplified by rescaling the position and momentum variables according to $\hat{x}_i \to \hat{X}_i/\sqrt{\omega_i}$ and $\hat{p}_i \to \sqrt{\omega_i}\hat{P}_i$, i.e. introduce the rescaled vector $\hat{Z} = (\hat{X}_1, \hat{P}_1, \hat{X}_2, \hat{P}_2)^{\mathrm{T}}$ defined as

$$\hat{\boldsymbol{Y}} = \boldsymbol{S}_{\omega_1,\omega_2} \hat{\boldsymbol{Z}} \,, \tag{2.20}$$

with

$$\boldsymbol{S}_{\omega_1,\omega_2} = \begin{pmatrix} \boldsymbol{s}(\omega_1) & \boldsymbol{0} \\ \boldsymbol{0} & \boldsymbol{s}(\omega_2) \end{pmatrix} \quad \text{where} \quad \boldsymbol{s}(\omega) = \begin{pmatrix} 1/\sqrt{\omega} & \boldsymbol{0} \\ \boldsymbol{0} & \sqrt{\omega} \end{pmatrix}$$
(2.21)

is a local squeezing matrix. In the *Z*-basis, the Hamiltonian is $\hat{H} = \frac{1}{2}\hat{Z}^{\mathrm{T}}\mathcal{H}_{Z}\hat{Z}$ where $\mathcal{H}_{Z} = S_{\omega_{1},\omega_{2}}^{\mathrm{T}}\mathcal{H}_{Y}S_{\omega_{1},\omega_{2}} + S_{\omega_{1},\omega_{2}}^{\mathrm{T}}\Omega\dot{S}_{\omega_{1},\omega_{2}}$, which leads to

$$\mathcal{H}_{Z} = \begin{pmatrix} \omega_{1}(t) & \beta_{1}(t) & 0 & \dot{\theta}(t)\sqrt{\frac{\omega_{2}(t)}{\omega_{1}(t)}} \\ \beta_{1}(t) & \omega_{1}(t) & -\dot{\theta}(t)\sqrt{\frac{\omega_{1}(t)}{\omega_{2}(t)}} & 0 \\ 0 & -\dot{\theta}(t)\sqrt{\frac{\omega_{1}(t)}{\omega_{2}(t)}} & \omega_{2}(t) & \beta_{2}(t) \\ \dot{\theta}(t)\sqrt{\frac{\omega_{2}(t)}{\omega_{1}(t)}} & 0 & \beta_{2}(t) & \omega_{2}(t) \end{pmatrix} \quad \text{where} \quad \beta_{i} = \frac{\dot{\omega}_{i}(t)}{2\omega_{i}(t)} . \quad (2.22)$$

The rescaled basis has the advantage of treating position and momentum on the same footing, which will turn useful below.

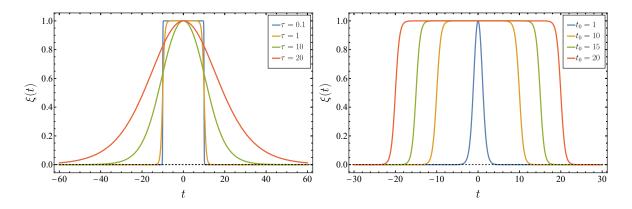


FIG. 1. Coupling function for a few values of τ with $\xi_0 = 1$ and $t_0 = 10$ (left panel), and for a few values of t_0 with $\xi_0 = 1$ and $\tau = 1$ (right panel).

D. Criticality and recoherence

The covariance matrix being a 4×4 symmetric matrix, it contains 10 independent elements, and the transport equation (2.11) is thus a set of 10 coupled ordinary differential equations. They are solved with initial conditions corresponding to the vacuum state $|0\rangle = |0\rangle_{\rm S} \otimes |0\rangle_{\rm E}$, namely $\boldsymbol{\sigma}(t_{\rm in}) = \text{diag}(\omega_{\rm S}^{-1}, \omega_{\rm S}, \omega_{\rm E}^{-1}, \omega_{\rm E})$, where $t_{\rm in}$ is some initial time at which the coupling effectively vanishes. In practice, the coupling function is taken of the form

$$\xi(t) = \xi_0 \frac{1}{1 + \tanh^2(\frac{t_0}{\tau})} \left[1 + \tanh\left(\frac{t_0 + t}{\tau}\right) \tanh\left(\frac{t_0 - t}{\tau}\right) \right].$$
(2.23)

This function vanishes in the asymptotic past and future, it takes positive values of order ξ_0 over a time interval of duration $2t_0$ centred around t = 0, and the rate at which the coupling is turned on and off is set by the timescale τ . It is displayed in fig. 1 for a few values of τ and t_0 . The interplay between τ and t_0 dictates the shape of the interaction: if $\tau \ll t_0$, it is of the top-hat type, while it becomes sharply peaked if $\tau \gg t_0$. In order to make sure that numerical integration starts when ξ is still negligible, in practice we set $t_{\rm in} = -t_0 - 20\tau$. Finally, note that the setup is invariant under a global rescaling of time, which allows us to set $\omega_{\rm S} = 1$ without loss of generality and have only four free parameters: $\omega_{\rm E}$, ξ_0 , τ and t_0 .

Let us start by building some intuition about how the system's purity behaves in such a setup, before gaining analytical insight into its different regimes. In fig. 2, we show the time behaviour of γ_S for different values of ξ_0/ξ_c . This confirms that ξ_c , defined in eq. (2.19), plays the role of a critical value for the coupling strength. In the supercritical regime, $\xi_0 > \xi_c$, the purity decreases monotonically during the interaction. The two oscillators become entangled, resulting in *decoherence* of their individual quantum states. In the subcritical regime, the purity oscillates during the interaction, signalling that information moves back and forth between the two quantum systems and their mutual correlations. This allows for *recoherence*, i.e. back-flow of information to the individual oscillators, which is associated with an increase of their purity.

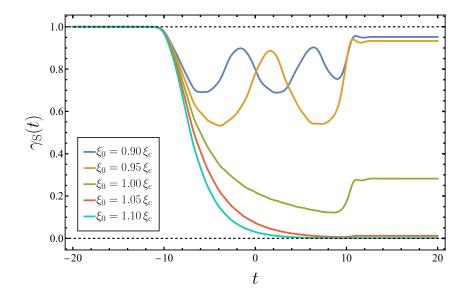


FIG. 2. Purity as a function of time for a few values of the coupling strength ξ_0 , with $\omega_{\rm S} = 1$, $\omega_{\rm E} = 2$, and with $\tau = 1$ and $t_0 = 10$ (this corresponds to the orange line in the right panel of fig. 1).

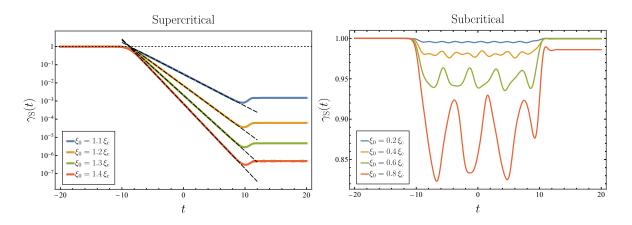


FIG. 3. Same as in fig. 2 where the supercritical cases are displayed in the left panel with a logarithmic scale, and the subcritical cases in the right panel. In the supercritical regime, the purity decays as $e^{-|\omega_1|t}$.

The super- and subcritical cases are displayed separately in fig. 3, where a logarithmic scale is used for the supercritical cases to highlight that purity decays exponentially with time in that case, with a rate $|\omega_1|$. This will be shown explicitly in section III E. In the subcritical regime, the amplitude of the oscillations increases with the coupling strength, in a way that will also be characterised below.

Another parameter of interest for the behaviour of the purity is the ratio $\omega_{\rm E}/\omega_{\rm S}$ between

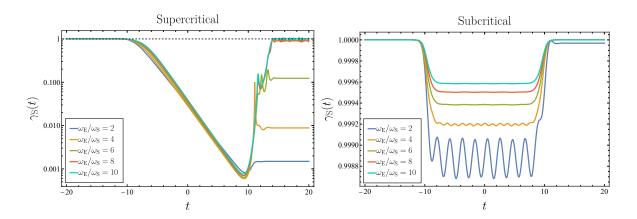


FIG. 4. Purity as a function of time for a few values of $\omega_{\rm E}/\omega_{\rm S}$, with $\tau = 1$ and $t_0 = 10$, for $\xi_0 = 1.1\xi_{\rm c}$ (supercritical regime, left panel) and $\xi_0 = 0.1\xi_{\rm c}$ (subcritical regime, right panel)

the frequencies of the environment and of the system. The purity is displayed for a few values of this ratio in fig. 4. In the supercritical regime, $\omega_{\rm E}/\omega_{\rm S}$ does not alter the decohering phase much, but it strongly affects the amount by which the system recoheres as the interaction is turned off, hence the asymptotic value of the purity at late time. In the subcritical regime, a smaller frequency separation increases the amplitude of the purity oscillations. This can be interpreted as a consequence of the fact that, the closer the two frequencies, the more similar the two oscillators are and, thus, the more efficiently they "communicate". These features will be analytically described and further discussed in what follows.

III. CRITICALITY AND PERTURBATIVITY

A. Parameter space

As mentioned above, the parameter space of the model is four-dimensional and before exploring it in a systematic way, let us try to organise it by means of simple criteria. We already saw that the value of ξ_0 with respect to ξ_c determines whether the dynamics proceeds in the super or subcritical regime and is therefore an important separatrix. For this reason, we introduce

$$\psi \equiv \frac{\xi_0}{\xi_c} \,. \tag{3.1}$$

We also noticed that the ratio between the system and environment frequencies plays an important role, and this is why we introduce

$$w \equiv \frac{\omega_{\rm S}}{\omega_{\rm E}} \,. \tag{3.2}$$

Another relevant scale for ξ_0 is the one that determines whether the influence of the environment on the system is perturbative or not. If the Hamiltonian matrix is split between

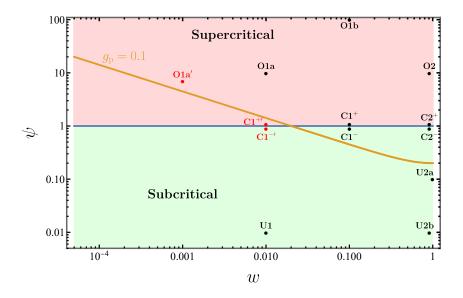


FIG. 5. Criticality ($\psi = 1$, blue line) and perturbativity ($g_p = 0.1$, orange line) in the parameter space (w, ψ). Several points are labelled, which correspond to the specific cases discussed in section III D and section III E.

a free (i.e. block diagonal) part and an interacting (i.e. block off-diagonal) part, $\mathcal{H}_Q = \mathcal{H}_{Q,\text{free}} + V$, the relative importance of the interaction can be assessed by taking the ratio between the Frobenius norm⁴ of these two parts,

$$g_{\rm p} = \frac{|\mathbf{V}|_{\rm F}}{|\mathcal{H}_{\mathbf{Q},\rm free}|_{\rm F}} = \frac{\xi_0}{\sqrt{2\omega_{\rm S}\omega_{\rm E}(\omega_{\rm S}^2 + \omega_{\rm E}^2)}}.$$
(3.3)

This ratio has been computed in the rescaled (but not rotated) basis $\hat{\boldsymbol{Q}} = \boldsymbol{S}_{\omega_{\mathrm{S}},\omega_{\mathrm{E}}}^{-1} \hat{\boldsymbol{R}}$, such that all elements of $\mathcal{H}_{\boldsymbol{Q}} = \boldsymbol{S}_{\omega_{\mathrm{S}},\omega_{\mathrm{E}}}^{\mathrm{T}} \mathcal{H} \boldsymbol{S}_{\omega_{\mathrm{S}},\omega_{\mathrm{E}}}$ have the same physical dimension and the Frobenius norm can be evaluated.

The contour $g_{\rm p} = 0.1$ is displayed in the plane (w, ψ) in fig. 5. Note that, in terms of w and ψ ,

$$g_{\rm p} = \psi \sqrt{\frac{w}{2(1+w^2)}} \,.$$
 (3.4)

Hereafter, we assume that $\omega_{\rm S} \leq \omega_{\rm E}$, since the case where $\omega_{\rm S} > \omega_{\rm E}$ can be treated by swapping S and E given that the purity of the system and the environment are the same, see footnote 3. One can see that there exist four regimes:

• a subcritical, perturbative regime ($\psi \ll 1, g_{\rm p} \ll 1$),

⁴The Frobenius norm of an $N \times M$ matrix \boldsymbol{A} , with matrix elements a_{ij} , is defined as $|\boldsymbol{A}|_{\mathrm{F}} := \sqrt{\sum_{i=1}^{N} \sum_{j=1}^{M} |a_{ij}|^2}$.

- a supercritical, non-perturbative regime $(\psi \gg 1, g_{\rm p} \gg 1)$,
- a mildly subcritical, mildly non-perturbative regime ($\psi \lesssim 1, g_p \gtrsim 1$) that requires $w \lesssim 1$,
- a supercritical, perturbative regime $(\psi \gg 1, g_p \ll 1)$ that requires $w \ll 1$.

The last two regimes are interesting since they suggest that subcriticality does not guarantee that perturbation theory will perform well, and conversely, perturbation theory should be able to probe some of the supercritical regime.

B. Perturbation theory

To make the above discussion more explicit, let us unfold the perturbative calculation of the purity. In the rescaled basis \hat{Q} , the Hamiltonian generates the dynamics

$$\frac{\mathrm{d}\hat{Q}}{\mathrm{d}t} = K\hat{Q}, \quad \text{where} \quad K = \Omega \mathcal{H}_Q.$$
(3.5)

Using the decomposition $\mathcal{H}_{Q} = \mathcal{H}_{Q,\text{free}} + V$, one can write $K = K_0 + K_V$ where

$$\boldsymbol{K}_{0} = \boldsymbol{\Omega} \boldsymbol{\mathcal{H}}_{\boldsymbol{Q},\text{free}} = \begin{pmatrix} 0 & \omega_{\text{S}} & 0 & 0 \\ -\omega_{\text{S}} & 0 & 0 & 0 \\ 0 & 0 & 0 & \omega_{\text{E}} \\ 0 & 0 & -\omega_{\text{E}} & 0 \end{pmatrix} \quad \text{and} \quad \boldsymbol{K}_{V} = \boldsymbol{\Omega} \boldsymbol{V} = \begin{pmatrix} 0 & 0 & 0 & 0 \\ 0 & 0 & -\lambda(t) & 0 \\ 0 & 0 & 0 & 0 \\ -\lambda(t) & 0 & 0 & 0 \end{pmatrix} . \quad (3.6)$$

For later convenience, we have introduced the frequency $\lambda(t) := \xi(t)/\sqrt{\omega_{\rm S}\omega_{\rm E}}$. In the absence of interactions, $d\hat{Q}_0/dt = K_0\hat{Q}_0$ admits the solution

$$\hat{\boldsymbol{Q}}_0(t) = \boldsymbol{G}_0(t, t_{\rm in})\hat{\boldsymbol{Q}}(t_{\rm in}), \qquad (3.7)$$

where

$$\boldsymbol{G}_{0}(t,t_{\mathrm{in}}) = \exp\left[\int_{t_{\mathrm{in}}}^{t} \mathrm{d}t' \, K_{0}(t')\right] = \begin{pmatrix} \cos(\omega_{\mathrm{S}}\Delta t) & \sin(\omega_{\mathrm{S}}\Delta t) & 0 & 0\\ -\sin(\omega_{\mathrm{S}}\Delta t) & \cos(\omega_{\mathrm{S}}\Delta t) & 0 & 0\\ 0 & 0 & \cos(\omega_{\mathrm{E}}\Delta t) & \sin(\omega_{\mathrm{E}}\Delta t) \\ 0 & 0 & -\sin(\omega_{\mathrm{E}}\Delta t) & \cos(\omega_{\mathrm{E}}\Delta t) \end{pmatrix}$$
(3.8)

is a symplectic (and, in this instance, orthogonal) matrix, i.e. $G_0^T \Omega G_0 = \Omega$ and $G_0^T G_0 = 1$. Here, to ease the notation, we have introduced $\Delta t = t - t_{in}$.

The free dynamics can be factored out by going to the interaction picture

$$\widetilde{\widetilde{\boldsymbol{Q}}}(t) = \boldsymbol{G}_0^{-1}(t, t_{\rm in}) \widehat{\boldsymbol{Q}}(t), \qquad (3.9)$$

leading to the equation of motion

$$\frac{\mathrm{d}\widetilde{\widetilde{\boldsymbol{Q}}}}{\mathrm{d}t} = \widetilde{\boldsymbol{K}}_V(t)\hat{\widetilde{\boldsymbol{Q}}},\tag{3.10}$$

where

$$\begin{aligned} \widetilde{\boldsymbol{K}}_{V}(t) = & \boldsymbol{G}_{0}^{-1}(t, t_{\mathrm{in}}) \boldsymbol{K}_{V}(t) \boldsymbol{G}_{0}(t, t_{\mathrm{in}}) \\ = & \lambda(t) \begin{pmatrix} 0 & 0 & \sin(\omega_{\mathrm{S}}\Delta t) \cos(\omega_{\mathrm{E}}\Delta t) & \sin(\omega_{\mathrm{S}}\Delta t) \sin(\omega_{\mathrm{E}}\Delta t) \\ 0 & 0 & -\cos(\omega_{\mathrm{S}}\Delta t) \cos(\omega_{\mathrm{E}}\Delta t) & -\cos(\omega_{\mathrm{S}}\Delta t) \sin(\omega_{\mathrm{E}}\Delta t) \\ \cos(\omega_{\mathrm{S}}\Delta t) \sin(\omega_{\mathrm{E}}\Delta t) & \sin(\omega_{\mathrm{S}}\Delta t) \sin(\omega_{\mathrm{E}}\Delta t) & 0 & 0 \\ -\cos(\omega_{\mathrm{S}}\Delta t) \cos(\omega_{\mathrm{E}}\Delta t) & -\sin(\omega_{\mathrm{S}}\Delta t) \cos(\omega_{\mathrm{E}}\Delta t) & 0 & 0 \end{pmatrix} \end{aligned}$$

$$(3.11)$$

The solution to eq. (3.10) is given by

$$\hat{\widetilde{\boldsymbol{Q}}}(t) = \widetilde{\boldsymbol{G}}_V(t, t_{\rm in})\hat{\widetilde{\boldsymbol{Q}}}(t_{\rm in}), \qquad (3.12)$$

where

$$\widetilde{\boldsymbol{G}}_{V}(t,t_{\rm in}) = \operatorname{T}\exp\left[\int_{t_{\rm in}}^{t} \mathrm{d}t' \, \widetilde{\boldsymbol{K}}_{V}(t')\right].$$
(3.13)

Here, T denotes the time-ordering operator, which is required since $[\widetilde{K}_V(t), \widetilde{K}_V(t')] \neq 0$ in general. Taylor expanding the exponential function in the above corresponds to performing a Dyson series, where each \widetilde{K}_V contributes a power λ . At order λ we find no correction to the purity, so we need to expand up to order λ^2 , where

$$\widetilde{\boldsymbol{G}}_{V}^{(2)}(t,t_{\rm in}) = \boldsymbol{I} + \boldsymbol{\delta}\widetilde{\boldsymbol{G}}_{V}^{(1)}(t,t_{\rm in}) + \boldsymbol{\delta}\widetilde{\boldsymbol{G}}_{V}^{(2)}(t,t_{\rm in}), \qquad (3.14)$$

with

$$\delta \widetilde{\boldsymbol{G}}_{V}^{(1)}(t,t_{\rm in}) = \int_{t_{\rm in}}^{t} \mathrm{d}t' \, \widetilde{\boldsymbol{K}}_{V}(t'), \qquad (3.15)$$

$$\delta \widetilde{\boldsymbol{G}}_{V}^{(2)}(t,t_{\rm in}) = \int_{t_{\rm in}}^{t} \mathrm{d}t' \int_{t_{\rm in}}^{t'} \mathrm{d}t'' \, \widetilde{\boldsymbol{K}}_{V}(t') \widetilde{\boldsymbol{K}}_{V}(t''). \tag{3.16}$$

Going back to the original basis $\hat{\boldsymbol{R}}(t) = \boldsymbol{S}_{\omega_{\mathrm{S}},\omega_{\mathrm{E}}} \hat{\boldsymbol{Q}}(t) = \boldsymbol{S}_{\omega_{\mathrm{S}},\omega_{\mathrm{E}}} \boldsymbol{G}_{0}(t,t_{\mathrm{in}}) \hat{\boldsymbol{\tilde{Q}}}(t)$, eq. (3.12) leads to $\hat{\boldsymbol{R}}(t) = \boldsymbol{S}(t,t_{\mathrm{in}})\hat{\boldsymbol{R}}(t_{\mathrm{in}})$ where

$$\boldsymbol{S}(t,t_{\rm in}) = \boldsymbol{S}_{\omega_{\rm S},\omega_{\rm E}} \boldsymbol{G}_0(t,t_{\rm in}) \widetilde{\boldsymbol{G}}_V(t,t_{\rm in}) \boldsymbol{S}_{\omega_{\rm S},\omega_{\rm E}}^{-1} \,.$$
(3.17)

This implies that the covariance matrix evolves according to $\boldsymbol{\sigma}(t) = \boldsymbol{S}(t, t_{\rm in})\boldsymbol{\sigma}(t_{\rm in})\boldsymbol{S}^{\rm T}(t, t_{\rm in})$, where we recall that $\boldsymbol{\sigma}(t_{\rm in}) = \text{diag}\left(\omega_{\rm S}^{-1}, \omega_{\rm S}, \omega_{\rm E}^{-1}, \omega_{\rm E}\right) = \boldsymbol{S}_{\omega_{\rm S}, \omega_{\rm E}}^2$. Up to second order, this leads to

$$\boldsymbol{\sigma}^{(2)}(t) = \boldsymbol{\sigma}^{(0)} + \boldsymbol{\delta}\boldsymbol{\sigma}^{(1)}(t) + \boldsymbol{\delta}\boldsymbol{\sigma}^{(2)}(t)$$
(3.18)

where

$$\boldsymbol{\sigma}^{(0)}(t) = \boldsymbol{\sigma}(t_{\rm in}) \tag{3.19}$$

$$\boldsymbol{\delta\sigma}^{(1)}(t) = \boldsymbol{S}_{\omega_{\mathrm{S}},\omega_{\mathrm{E}}} \boldsymbol{G}_{0}(t,t_{\mathrm{in}}) \left[\boldsymbol{\delta} \widetilde{\boldsymbol{G}}_{V}^{(1)}(t,t_{\mathrm{in}}) + \boldsymbol{\delta} \widetilde{\boldsymbol{G}}_{V}^{(1)\mathrm{T}}(t,t_{\mathrm{in}}) \right] \boldsymbol{G}_{0}^{\mathrm{T}}(t,t_{\mathrm{in}}) \boldsymbol{S}_{\omega_{\mathrm{S}},\omega_{\mathrm{E}}}, \tag{3.20}$$

$$\boldsymbol{\delta\sigma}^{(2)}(t) = \boldsymbol{S}_{\omega_{\mathrm{S}},\omega_{\mathrm{E}}} \boldsymbol{G}_{0}(t,t_{\mathrm{in}}) \left[\boldsymbol{\delta}\widetilde{\boldsymbol{G}}_{V}^{(1)}(t,t_{\mathrm{in}}) \boldsymbol{\delta}\widetilde{\boldsymbol{G}}_{V}^{(1)\mathrm{T}}(t,t_{\mathrm{in}}) + \boldsymbol{\delta}\widetilde{\boldsymbol{G}}_{V}^{(2)\mathrm{T}}(t,t_{\mathrm{in}}) \right] \boldsymbol{G}_{0}^{\mathrm{T}}(t,t_{\mathrm{in}}) \boldsymbol{S}_{\omega_{\mathrm{S}},\omega_{\mathrm{E}}}.$$
(3.21)

For the S oscillator, only the 2 × 2 upper-left block needs to be considered. At zeroth order, this leads to $\boldsymbol{\sigma}_{\rm S}^{(0)} = \text{diag}(\omega_{\rm S}^{-1}, \omega_{\rm S})$, while $\boldsymbol{\delta \sigma}_{\rm S}^{(1)}(t) = 0$, at first order, and

$$\boldsymbol{\delta\sigma}_{\rm S}^{(2)}(t) = \int_{t_{\rm in}}^{t} {\rm d}t' \int_{t_{\rm in}}^{t} {\rm d}t'' \,\lambda(t')\lambda(t'') \begin{pmatrix} \omega_{\rm S}^{-1}A(t,t',t'') & B(t,t',t'') \\ C(t,t',t'') & \omega_{\rm S}D(t,t',t'') \end{pmatrix}$$
(3.22)

at second order. Here we have introduced the functions

$$A(t, t', t'') := \frac{1}{2} \sin \left[\omega_{\rm S}(t - t') \right] \left\{ \left[1 - 2\Theta(t' - t'') \right] \sin \left[\omega_{\rm S}t - \omega_{\rm E}t' + (\omega_{\rm E} - \omega_{\rm S})t'' \right] + \left[1 + 2\Theta(t' - t'') \right] \sin \left[\omega_{\rm S}t + \omega_{\rm E}t' - (\omega_{\rm S} + \omega_{\rm E})t'' \right] \right\},$$
(3.23)

$$B(t, t', t'') := \frac{1}{4} \left\{ \sin \left[(\omega_{\rm E} - \omega_{\rm S})(t' - t'') \right] - \sin \left[(\omega_{\rm S} + \omega_{\rm E})(t' - t'') \right] + \left[1 - 2\Theta(t' - t'') \right] \sin \left[2\omega_{\rm S}t - (\omega_{\rm S} + \omega_{\rm E})t' + (\omega_{\rm E} - \omega_{\rm S})t'' \right] + \left[1 + 2\Theta(t' - t'') \right] \sin \left[2\omega_{\rm S}t + (\omega_{\rm E} - \omega_{\rm S})t' - (\omega_{\rm S} + \omega_{\rm E})t'' \right] \right\},$$
(3.24)

$$C(t, t', t'') := \frac{1}{4} \left\{ \sin \left[(\omega_{\rm S} + \omega_{\rm E})(t' - t'') \right] - \sin \left[(\omega_{\rm E} - \omega_{\rm S})(t' - t'') \right] + \left[1 - 2\Theta(t' - t'') \right] \sin \left[2\omega_{\rm S}t - (\omega_{\rm S} + \omega_{\rm E})t' + (\omega_{\rm E} - \omega_{\rm S})t'' \right] + \left[1 + 2\Theta(t' - t'') \right] \sin \left[2\omega_{\rm S}t + (\omega_{\rm E} - \omega_{\rm S})t' - (\omega_{\rm S} + \omega_{\rm E})t'' \right] \right\},$$
(3.25)

$$D(t, t', t'') := \frac{1}{2} \cos \left[\omega_{\rm S}(t - t') \right] \left\{ \left[1 - 2\Theta(t' - t'') \right] \cos \left[\omega_{\rm S}t - \omega_{\rm E}t' + (\omega_{\rm E} - \omega_{\rm S})t'' \right] + \left[1 + 2\Theta(t' - t'') \right] \cos \left[\omega_{\rm S}t + \omega_{\rm E}t' - (\omega_{\rm S} + \omega_{\rm E})t'' \right] \right\}.$$
(3.26)

The covariance matrix in the S sector thus reads

$$\boldsymbol{\sigma}_{\mathrm{S}}^{(2)}(t) = \begin{pmatrix} \omega_{\mathrm{S}}^{-1} \begin{bmatrix} 1 + I_A(t) \end{bmatrix} & I_B(t) \\ I_C(t) & \omega_{\mathrm{S}} I_D(t) \end{pmatrix}, \qquad (3.27)$$

where $I_A(t) = \int_{t_{in}}^t dt' \int_{t_{in}}^t dt'' \lambda(t')\lambda(t'')A(t,t',t'')$ and similar expressions for $I_B(t)$, $I_C(t)$, $I_D(t)$. These double integrals are of order λ^2 , so at second order the purity reads

$$\gamma_{\rm S}^{(2)}(t) = 1 - \frac{1}{4} \int_{t_{\rm in}}^{t} dt' \int_{t_{\rm in}}^{t} dt'' \,\lambda(t') \lambda(t'') \left\{ \left[1 - 2\Theta(t' - t'') \right] \cos \left[(\omega_{\rm E} - \omega_{\rm S})(t' - t'') \right] \right. \\ \left. \left[1 + 2\Theta(t' - t'') \right] \cos \left[(\omega_{\rm S} + \omega_{\rm E})(t' - t'') \right] \right\}, \quad (3.28)$$

see eq. (2.6). As we will see below, this expression implies that perturbative corrections to the purity are of order $\lambda^2/(\omega_{\rm S}^2 + \omega_{\rm E}^2) = g_{\rm p}^2$, in agreement with the above Frobenius estimate.

C. The instantaneous switch-on/switch-off limit

Our next goal is to explore the different regions identified in the parameter space pictured in fig. 5. We will do so in the regime where the interaction is instantaneously switched on and off (ISOSO), $\tau \ll t_0$. The reason is twofold. First, section V is dedicated to a detailed analysis of the effects associated with a slow turn on and off of the interaction, and it is convenient to discuss these two limits separately. Second, in the ISOSO limit, the coupling function is piecewise constant, and the model becomes analytically tractable.

Indeed, let us consider the case where $\xi(t) = \xi_0$ if $-t_0 < t < t_0$, and vanishes otherwise. When $t < -t_0$, the two oscillators decouple, and the equation of motion $\ddot{x}_{I} + \omega_{I}^2 \dot{x}_{I} = 0$ has solution

$$\hat{x}_{\rm I}(t)|_{t<-t_0} = \frac{e^{-i\omega_{\rm I}(t-t_{\rm in})}}{\sqrt{2\omega_{\rm I}}} \hat{a}_{\rm I} + \frac{e^{i\omega_{\rm I}(t-t_{\rm in})}}{\sqrt{2\omega_{\rm I}}} \hat{a}_{\rm I}^{\dagger}$$
(3.29)

where we recall that I = S, E. When $-t_0 < t < t_0$, the two oscillators couple, but they decouple in the adiabatic basis introduced in section II C, where

$$\hat{x}_{i}(t)|_{-t_{0} < t < t_{0}} = \frac{e^{-i\omega_{i}(t-t_{in})}}{\sqrt{2\omega_{i}}}\hat{b}_{i} + \frac{e^{i\omega_{i}(t-t_{in})}}{\sqrt{2\omega_{i}}}\hat{b}_{i}^{\dagger}.$$
(3.30)

Here, \hat{b}_i and \hat{b}_i^{\dagger} are annihilation and creation operators (since rotations are canonical transformations), hence $[\hat{b}_i, \hat{b}_j^{\dagger}] = \delta_{i,j}$, and we recall that i = 1, 2. Undoing the rotation, eq. (3.30) leads to

$$\begin{aligned} \hat{x}_{\rm S}(t)|_{-t_0 < t < t_0} &= \cos\theta \hat{x}_1(t) + \sin\theta \hat{x}_2(t) \\ &= \hat{b}_1 \cos\theta \frac{e^{-i\omega_1(t-t_{\rm in})}}{\sqrt{2|\omega_1|}} + \hat{b}_2 \sin\theta \frac{e^{-i\omega_2(t-t_{\rm in})}}{\sqrt{2\omega_2}} + \hat{b}_1^{\dagger} \cos\theta \frac{e^{i\omega_1(t-t_{\rm in})}}{\sqrt{2|\omega_1|}} + \hat{b}_2^{\dagger} \sin\theta \frac{e^{i\omega_2(t-t_{\rm in})}}{\sqrt{2\omega_2}}, \\ \hat{x}_{\rm E}(t)|_{-t_0 < t < t_0} &= -\sin\theta \hat{x}_1(t) + \cos\theta \hat{x}_2(t) \\ &= -\hat{b}_1 \sin\theta \frac{e^{-i\omega_1(t-t_{\rm in})}}{\sqrt{2|\omega_1|}} + \hat{b}_2 \cos\theta \frac{e^{-i\omega_2(t-t_{\rm in})}}{\sqrt{2\omega_2}} - \hat{b}_1^{\dagger} \sin\theta \frac{e^{i\omega_1(t-t_{\rm in})}}{\sqrt{2|\omega_1|}} + \hat{b}_2^{\dagger} \cos\theta \frac{e^{i\omega_2(t-t_{\rm in})}}{\sqrt{2\omega_2}}. \end{aligned}$$

Since the coupling function remains finite at all times, the position and momentum operators are continuous at the transition,

$$\hat{x}_{\mathrm{I}}(-t_0)|_{t < t_0} = \hat{x}_{\mathrm{I}}(-t_0)|_{t > t_0}$$
 and $\hat{p}_{\mathrm{I}}(-t_0)|_{t < t_0} = \hat{p}_{\mathrm{I}}(-t_0)|_{t > t_0}$ (3.32)

where $\hat{p}_{\rm I} = \hat{x}_{\rm I}$. This matching condition allows one to express the \hat{b}_i operators in terms of the \hat{a}_i operators, and the corresponding expression can be found in appendix A. This, in turn, leads to the two-point function of the \hat{b}_i operators when evaluated on the vacuum, hence to the two-point function of the system's position and momentum during the phase $-t_0 < t < t_0$ when the interaction is on. These expressions are given in appendix A and lead to an analytical formula for the purity $\gamma_{\rm S}$, using eq. (2.6). Note that, in the phases $t < -t_0$ and $t > t_0$, $\gamma_{\rm S}$ is constant since the interaction is off, hence $\gamma_{\rm S} = 1$ at $t < -t_0$ and $\gamma_{\rm S} = \gamma_{\rm S}(t_0)$ at $t > t_0$. To check the validity of the obtained formula for $\gamma_{\rm S}$, it is compared with a numerical integration of the

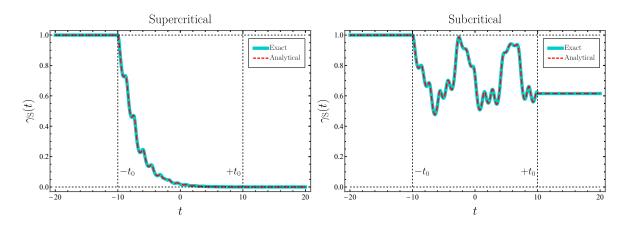


FIG. 6. Comparison between the purity computed analytically in the ISOSO limit (see section III C) and its numerical counterpart (see section II D, where we took $\tau/t_0 = 10^{-4}$ in eq. (2.23) to be close to the ISOSO limit). We have used $\omega_{\rm S} = 1$, $\omega_{\rm E} = 2$, $t_0 = 10$, $\xi_0 = 1.1\xi_{\rm c}$ in the left panel (supercritical regime) and $\xi_0 = 0.9\xi_{\rm c}$ in the right panel (subcritical regime).

transport equation in fig. 6, where we set $\tau/t_0 = 10^{-4}$ to be close to the ISOSO limit. One can check that the agreement is indeed excellent.

Note that, in the ISOSO limit, the perturbative formula (3.28) also becomes explicit, and reduces to

$$\gamma_{\rm S}^{(2)}(t) = 1 - 4g_{\rm p}^2 \frac{1+w^2}{(1+w)^2} \sin^2 \left[\frac{1}{2}(\omega_{\rm S}+\omega_{\rm E})(t-t_{\rm in})\right].$$
(3.33)

As anticipated above, the correction to the purity is thus controlled by g_p^2 (note that $(1+w^2)/(1+w)^2$ is always between 1/2 and 1).

D. Exploration of the parameter space

We are now in a position to explore the parameter map displayed in fig. 5 in a systematic way. Models belonging to all possible regimes are displayed with black dots, using the following terminology: "U" (under criticality) corresponds to $\psi \ll 1$, "O" (over criticality) corresponds to $\psi \gg 1$ while "C" (near criticality) corresponds to $\psi \simeq 1$. Moreover, we distinguish models with $w \ll 1$, labelled with "1", from models with $w \lesssim 1$, labelled with 2. Thus, in our nomenclature, U1 refers to $\psi \ll 1$ and $w \ll 1$, C2 refers to $\psi \simeq 1$ and $w \lesssim 1$, etc.. We now review these cases one by one.

1. Case U1: $\psi \ll 1$ and $w \ll 1$

When expanding the ISOSO purity in this limit, at leading order, one finds

$$\gamma_{\rm S} \simeq 1 - 2w\psi^2 \sin^2 \left[\frac{1}{2} \left(\omega_1 + \omega_2 \right) \Delta t \right] \tag{3.34}$$

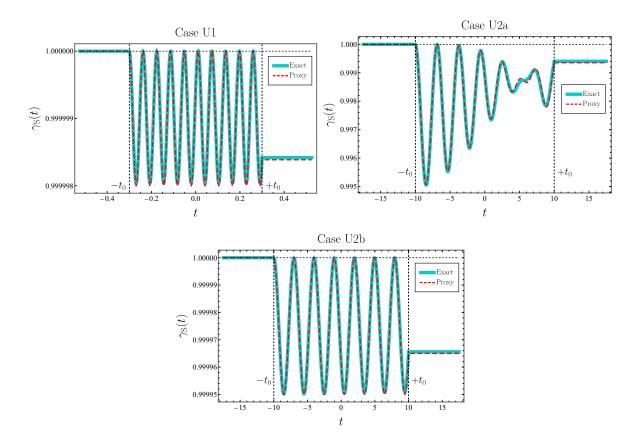


FIG. 7. Comparison between the exact and expanded purities (3.34), (3.35) and (3.36), in the U1, U2a and U2b cases respectively. The value $\omega_{\rm S} = 1$ is used in all panels, and the exact result is obtained from numerically solving the transport equations with $\tau = 10^{-4}t_0$. The values for (t_0, w, ψ) are as follows: U1 : $(0.3, 10^{-2}, 10^{-2})$, U2a : (10, 1/1.01, 0.1) and U2b : (10, 1/1.1, 0.01). They correspond to the points labeled in fig. 5.

during the phase $-t_0 < t < t_0$, where $\omega_1 \simeq \omega_S$ and $\omega_2 \simeq \omega_E$. Here, $\Delta t = t + t_0$. The above expression coincides with the prediction from perturbation theory (3.33), since in the U1 limit eq. (3.4) reduces to $g_p^2 \simeq w\psi^2/2$. This is expected since U1 lies deep in the perturbative regime. Note also that, when expanding eq. (2.17) at next-to-leading order, $\omega_1 = \omega_S(1 - \psi^2/2)$ and $\omega_2 = \omega_E(1 + w^2\psi^2/2)$, hence the expansion of the frequencies ω_1 and ω_2 holds until Δt is of order $\Delta t_{sec} = 1/(\omega_S\psi^2)$. Past that point, secular effects induce a slow dephasing, which perturbation theory does not account for at leading order.

The formula (3.34) is compared with a full numerical integration of the transport equations in the first panel of fig. 7, where the agreement is excellent. In the U1 regime, the purity oscillates at frequency $\omega_{\rm E}$ and never substantially departs from one. In all figures of this section, the purity approximations are displayed with ω_1 and ω_2 given by eq. (2.17), i.e. these frequencies are not re-expanded. With the parameter values used in fig. 7, $\omega_{\rm S}\Delta t_{\rm sec} = 10^4 \gg \omega_{\rm S} t_0$, hence the secular dephasing mentioned above remains negligible anyway.

2. Case U2: $\psi \ll 1$ and $w \simeq 1$

In this case, contrary to U1, the ordering of the expansion in the two small parameters ψ and $\delta w = 1/w - 1$ matters; hence, the two subcases need to be distinguished.

a. Sub-case U2a: $\delta w \ll \psi$ When first expanding the ISOSO purity in δw and then in ψ , one obtains

$$\gamma_{\rm S} \simeq 1 - \frac{1}{16} \psi^2 \left\{ \left[3 - 2\cos(2\omega_1 \Delta t) - 2\cos(2\omega_2 \Delta t) + \cos\left[2(\omega_2 - \omega_1) \Delta t\right] \right\},\tag{3.35}$$

where $\omega_1 \simeq \omega_{\rm S}(1 + \delta w/2 - \psi/2)$ and $\omega_2 \simeq \omega_{\rm S}(1 + \delta w/2 + \psi/2)$. This implies that $\omega_2 - \omega_1$ is of order $\omega_{\rm S}\psi$. Hence, at leading order, the above reduces to the perturbative result (3.33), as expected. At late time, since the leading correction to ω_1 and ω_2 is of order $\omega_{\rm S}\psi$, secular dephasing occurs past $\Delta t_{\rm sec} = 1/(\omega_{\rm S}\psi)$. The formula (3.35) is displayed in the second panel of fig. 7, where it shows good agreement with the numerical integration.

b. Sub-case U2b: $\psi \ll \delta w$ When first expanding in ψ and then in δw , one finds

$$\gamma_{\rm S} \simeq 1 - \frac{1}{2} \psi^2 \sin^2 \left(\frac{\omega_1 + \omega_2}{2} \Delta t \right), \tag{3.36}$$

where $\omega_1 \simeq \omega_{\rm S}[1 - \psi^2/(4\delta w)]$ and $\omega_2 \simeq \omega_{\rm E}[1 + \psi^2/(4\delta w)]$. This coincides with perturbation theory, see eq. (3.33), with secular dephasing occurring at $\omega_{\rm S}\Delta t_{\rm sec} = \delta w/\psi^2$. The formula (3.36) is compared with numerical integration in the third panel of fig. 7, where the agreement is again very good.

The two subcases U2a and U2b thus coincide at early time, when they reduce to the perturbative formula, and only differ at late time, when they are subject to different secular dephasings.

3. Case C1: $w \ll 1$ and $\psi \simeq 1$

This case corresponds to a large frequency separation close to the critical point. Expanding the ISOSO purity in w and $\delta \psi = 1 - \psi$, at leading order one finds

$$\gamma_{\rm S} \simeq \left\{ 1 + \frac{w}{2\delta\psi} \sin^2(\omega_1 \Delta t) + \sqrt{2} \frac{w}{\sqrt{|\delta\psi|}} \sin(\omega_1 \Delta t) \sin(\omega_2 \Delta t) + \frac{w}{8} \left[9 + 7\cos\left(2\omega_1 \Delta t\right) - 16\cos(\omega_1 \Delta t)\cos(\omega_2 \Delta t) \right] \right\}^{-1/2},$$
(3.37)

where $\omega_1 \simeq \sqrt{2\delta\psi}\omega_{\rm S}$ and $\omega_2 \simeq \omega_{\rm E}(1+w^2/2)$. Note that the above expression is valid regardless of the sign of $\delta\psi$, i.e. it applies both in the sub- and supercritical regimes. In the supercritical regime, since $\delta\psi < 0$, $\omega_1 = i|\omega_1|$, the circular functions become hyperbolic functions and the purity decays exponentially. This explains the behaviour seen in the two upper panels of fig. 8, in the super- and subcritical regimes respectively, where the agreement with the full numerical integration is also confirmed.

From the expanded expressions of ω_1 and ω_2 , one can see that secular effects arise at a time $\omega_{\rm S}\Delta t_{\rm sec} = \min(1/w, 1/\sqrt{|\delta\psi|})$, but they are of a different natures in the sub- and supercritical

case: in the former, it consists in secular dephasing, in the latter, it is a secular growth. This is the reason why the inverse square root appearing in eq. (2.6) has not been re-expanded above, since the correction to the purity can be large at late times.

At early time, i.e. when $\Delta t \ll \Delta t_{\text{sec}}$, eq. (3.37) reduces to $\gamma_{\rm S} \simeq [1 + 4w \sin^2(\omega_2 \Delta t/2)]^{-1/2}$, which can be re-expanded in w and one recovers the perturbative result (3.33), noticing that $g_{\rm p}^2 \simeq w/2$ in the C1 regime. This explains why perturbation theory is formally correct even in the supercritical regime, provided w is small enough: it correctly describes the oscillations that take place with large frequency $\omega_2 \simeq \omega_{\rm E}$ and that dominate the dynamics at early time, but at late time, it fails to correctly account for the secular decay of the purity, i.e. for decoherence (this is further discussed below, in section III E).

Note finally that even in the subcritical regime, the correction to the purity can be large at late time, since it is controlled by $w/\delta\psi$ there. Therefore, if $\delta\psi \ll w \ll 1$, the purity oscillations have a large amplitude and are not properly described by perturbation theory. We conclude that perturbation theory may always fail at late times, not only for the phase of the purity but also for its overall amplitude.

4. Case C2: $w \simeq 1$ and $\psi \simeq 1$

We now consider the regime where the two frequencies are close, and ξ_0 is near the critical value. Expanding the ISOSO purity in δw and $\delta \psi$, one finds

$$\gamma_{\rm S}(t) \simeq \left\{ \frac{1}{8\delta\psi} \sin^2(\omega_1 \Delta t) \left[3 - \cos(2\omega_2 \Delta t) \right] + \frac{1}{8\sqrt{2|\delta\psi|}} \sin(2\omega_1 \Delta t) \sin(2\omega_2 \Delta t) + \frac{23 + \cos(2\omega_1 \Delta t) \left[11 - 3\cos(2\omega_2 \Delta t) \right] + \cos(2\omega_2 \Delta t)}{32} \right\}^{-1/2},$$
(3.38)

where $\omega_1 \simeq \sqrt{\delta \psi} \omega_{\rm S}$ and $\omega_2 \simeq \sqrt{2} \omega_{\rm S} (1 + \delta w/2 - \delta \psi/4)$. Similarly to the case C1, in the supercritical regime, $\delta \psi < 0$ and ω_1 becomes imaginary, hence the purity decays exponentially and decoherence takes place. At early time, the second line in eq. (3.38) dominates (this is why the formula is expanded up to that order), but contrary to case C1, at leading order it does not reduce to the perturbative formula (3.33). This is because, in the C2 regime, $g_{\rm p}$ given in eq. (3.4) is of order one, hence C2 never falls in the perturbative regime.

The above formula is compared with the full numerical integration of the transport equations in the bottom panels of fig. 8, where one can check that the agreement is indeed excellent.

5. Case O1: $w \ll 1$ and $\psi \gg 1$

Let us now turn our attention to the case of large frequency separation and large coupling. The behaviour of the purity depends on the ordering according to which the expansion in the two small parameters w and $1/\psi$ is performed, hence the two subcases need to be distinguished.

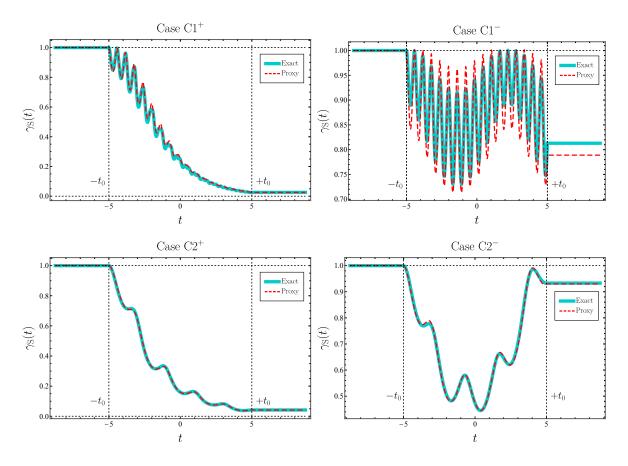


FIG. 8. Comparison between the exact and expanded purities (3.37) and (3.38), in the C1 and C2 cases respectively. The value $\omega_{\rm S} = 1$ is used in all panels, and the exact result is obtained from numerically solving the transport equations with $\tau = t_0 10^{-4}$. The values for (t_0, w, ψ) are as follows: C1⁺ : $(5, 10^{-1}, 1.1)$, C1⁻ : $(5, 10^{-1}, 0.9)$, C2⁺ : (5, 1/1.1, 1.1) and C2⁻ : (5, 1/1.1, 0.9). They correspond to the points labelled in fig. 5.

a. Sub-case O1a: $w \ll 1/\psi \ll 1$ When expanding the ISOSO purity first in w and then in $1/\psi$, one finds

$$\gamma_{\rm S}(t) \simeq \left\{ 1 + w\psi^2 \left[\frac{1}{2} \cosh(2|\omega_1|\Delta t) - 2\cosh(|\omega_1|\Delta t)\cos(\omega_2\Delta t) + \frac{3}{2} \right] \right\}^{-1/2}, \tag{3.39}$$

where $\omega_1 \simeq i\omega_S \psi [1 - 1/(2\psi^2)]$ and $\omega_2 \simeq \omega_E (1 + w^2 \psi^2/2)$. Note that, since $w\psi \ll 1$, one has $|\omega_1| \ll \omega_2$, hence decoherence (driven by ω_1) proceeds more slowly than the oscillations (driven by ω_2). Case O1a thus corresponds to slow decoherence that modulates rapid oscillations, as can be checked in fig. 9.

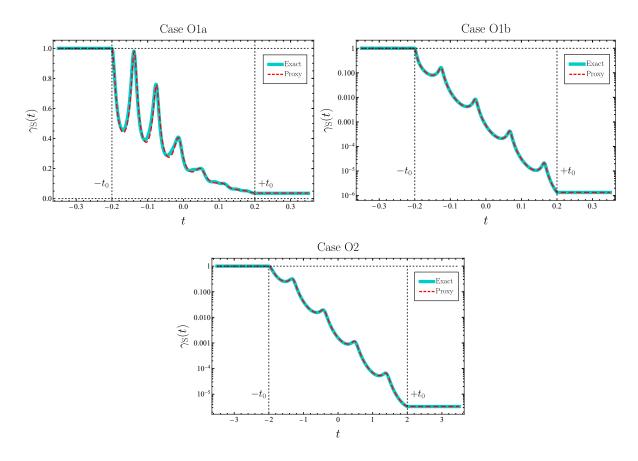


FIG. 9. Comparison between the exact and expanded purities (3.39), (3.40) and (3.41), in the O1a, O1b and O2 cases respectively. The value $\omega_{\rm S} = 1$ is used in all panels, and the exact result is obtained from numerically solving the transport equations with $\tau = 10^{-4}t_0$. The values for (t_0, w, ψ) are as follows: O1a : $(0.2, 10^{-2}, 10)$, O1b : $(0.2, 10^{-1}, 10^2)$ and O2 : (2, 1/1.1, 10). They correspond to the points labelled in fig. 5.

b. Sub-case O1b: $1/\psi \ll w \ll 1$. When expanding the ISOSO purity first in $1/\psi$ and then in w, one finds

$$\gamma_{\rm S}(t) \simeq \left\{ \frac{\psi}{8} \left[\cosh(2|\omega_1|\Delta t) + \sinh(2|\omega_1|\Delta t) \sin(2\omega_2\Delta t) - \cos(2\omega_2\Delta t) \right] \\ + \frac{1}{16w} \left[\cosh(2|\omega_1|\Delta t) - 2\cosh(2|\omega_1|\Delta t) \cos(2\omega_2\Delta t) + \cos(2\omega_2\Delta t) \right] \\ + \frac{1}{8} \left[5 + \cos(2\omega_2\Delta t) + 2\cosh(2|\omega_1|\Delta t) \cos^2(\omega_2\Delta t) \right] \\ + \frac{1}{128\psi w^2} \left[3\cos(2\omega_2\Delta t) - 3\cosh(2|\omega_1|\Delta t) + 32\sinh(|\omega_1|\Delta t) \sin(\omega_2\Delta t) \right] \\ - 13\sinh(2|\omega_1|\Delta t) \sin(2\omega_2\Delta t) \right\}^{-1/2},$$
(3.40)

Case	Conditions	$\gamma_{\rm S}^{-2}$	Perturbativity	Oscillation	Decoherence
Case	Conditions	$^{7}\mathrm{S}$	1 CI ULI DAUIVIUY	frequency	rate
U1	$w \ll 1 \ \& \ \psi \ll 1$				
U2a	$\delta w \ll \psi \ll 1$	$1 + \mathcal{O}\left(w\psi^2\right)$	1		
U2b	$\psi \ll \delta w \ll 1$		·	$\omega_{ m E}$	
C1	$w \ll 1 \ \& \ \delta \psi \ll 1$	$1 + \mathcal{O}(w/\delta\psi)$			$\sqrt{ \delta\psi }\omega_{\rm S}$
C2	$\delta w \ll 1 \& \delta \psi \ll 1$	$1 + O(w/0\psi)$	×		$\text{if } \delta\psi < 0$
O1a	$w \ll 1/\psi \ll 1$	$1 + \mathcal{O}(w\psi^2)$	only if $w\psi^2 \ll 1$		$\xi_0/\omega_{ m E}$
O1b	$1/\psi \ll w \ll 1$	$\mathcal{O}(\psi)$	x	$\sqrt{\xi_0}$	$\sqrt{\xi_0}$
O2	$\delta w \ll 1 \ \& \ 1/\psi \ll 1$	$\mathcal{O}(\psi)$		ν ς0	V \$0

TABLE I. Behaviour of the purity in the different regimes identified in parameter space. The third column reports the order at which $\det(\boldsymbol{\sigma}_{\rm S}) = \gamma_{\rm S}^{-2}$ starts. The fourth column indicates whether or not perturbation theory holds. The fifth and sixth columns give the frequency of the purity oscillations and the exponential rate $|\omega_1|$ at which decoherence takes place (when it does take place), respectively.

where $\omega_1 \simeq i\omega_S \sqrt{\psi/w} [1 - 1/(4w\psi)]$ and $\omega_2 \simeq \omega_S \sqrt{\psi/w} [1 + 1/(4w\psi)]$. The above formula is expanded at next-to-leading orders since those are relevant at early time, and are needed to recover $\gamma_S \to 1$ when $\Delta t \to 0$. At late time, however, the first term dominates, and decoherence proceeds at an exponential rate, being further enhanced by ψ . It is thus very efficient, as can be checked in fig. 9.

6. Case O2: $w \simeq 1$ and $\psi \gg 1$

Finally, let us consider the case of small frequency separation but large coupling. Expanding the ISOSO purity in δw and $1/\psi$, one finds

$$\gamma_{\rm S} \simeq \left(\frac{\psi}{8} \left[\cosh(2|\omega_1|\Delta t) + \sinh(2|\omega_1|\Delta t)\sin(2\omega_2\Delta t) - \cos(2\omega_2\Delta t)\right] + \frac{1}{8} \left\{5 + 2\cos(2\omega_2\Delta t) + \cosh(2|\omega_1|\Delta t)\left[2 - \cos(2\omega_2 t)\right]\right\}\right)^{-1/2},$$
(3.41)

where $\omega_1 \simeq i\sqrt{\psi}\omega_{\rm S}[1 + \delta w/2 - 1/(2\psi)]$ and $\omega_2 \simeq \sqrt{\psi}\omega_{\rm S}[1 + \delta w/2 + 1/(2\psi)]$. In the above expression, the second line is of higher order but it dominates at early time where it ensures that $\gamma_{\rm S} \to 1$ when $\Delta t \to 0$. Since the first line is the same as in eq. (3.40), the late-time behaviour of the purity is the same as in case O1b, given that the expressions for ω_1 and ω_2 are also similar. This explains the similarities between the two last panels in fig. 9.

E. Discussion

The above results are summarised in table I. The subcritical cases all take place in the perturbative regime, where the purity oscillates at frequency $\omega_{\rm E}$ with an amplitude controlled by $w\psi^2$. In the near-critical cases, perturbativity holds only for large frequency separation at

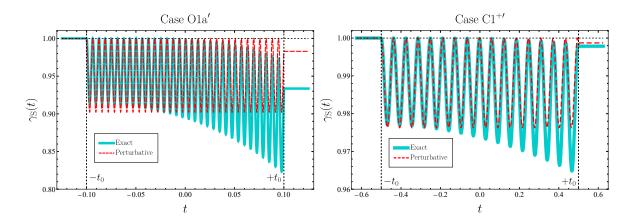


FIG. 10. Comparison between the exact and perturbative purity (3.33) in the O1a' ($\omega_{\rm S} = 1, \omega_{\rm E} = 1000, \xi_0 = 7\xi_c, t_0 = 0.1$, leading to $g_{\rm p} = 0.16$) and C1^{+'} ($\omega_{\rm S} = 1, \omega_{\rm E} = 100, t_0 = 0.5, \xi_0 = 1.1\xi_c$, leading to $g_{\rm p} \simeq 0.078$) cases. Perturbation theory captures the rapid oscillations but not the secular decay of the purity (a similar behaviour is found for the C1^{-'} case labelled on fig. 5 but not displayed here).

early time, and decoherence takes place at supercritical coupling with a rate $\sqrt{|\delta\psi|\omega_{\rm S}}$. The supercritical cases are non-perturbative in general, and undergo decoherence at a rate that depends on the hierarchy between w and $1/\psi$.

Let us further comment on the validity of the perturbative approach in the supercritical regime. As mentioned above, this is the case for the early stage of the near-critical case C1. In fact, even overcritical cases can behave perturbatively at early time, provided w is small enough: in case O1a, since $g_p^2 \simeq w\psi^2/2$, perturbativity is recovered if $w \ll 1/\psi^2$. This can be checked explicitly in eq. (3.39): if $w\psi^2 \ll 1$, at early time one recovers eq. (3.33).

For this reason, we show the cases C1 and O1a in fig. 10 again, with smaller values of w such that $g_p \simeq 0.1$ and they fall in the perturbative regime. We are referring to the perturbative version of these cases using a prime, i.e. O1a', $C1^{+\prime}$, and $C1^{-\prime}$. One can see that perturbation theory is indeed valid at early time, when the dynamics of the purity is dominated by rapid oscillations that eq. (3.33) tracks correctly. At late time, however, the slow decay of the purity is not properly captured, so perturbation theory breaks down due to secular effects. Therefore, in the model studied in this work, decoherence is always a non-perturbative phenomenon.

Let us also stress that decoherence takes place in and only in the supercritical regime, and proceeds exponentially as $\gamma_{\rm S} \propto e^{-|\omega_1|t}$. This exponential profile has been added to the left panel of fig. 3, where one can check that it provides a good fit to the purity decay indeed. The rate $|\omega_1|$ is reported in the last column of table I, where one can see that it increases with the coupling strength as expected, and also that it decays with $\omega_{\rm E}$ in the case O1a. In the subcritical cases, the amplitude of the purity oscillations also increases with ξ_0 and decreases with $\omega_{\rm E}$. This can be interpreted as a consequence of the fact that, at large frequency separation, the system and the environment "communicate" less efficiently.

IV. ADIABATICITY AND LATE-TIME PURITY

In the instantaneous switch-on and switch-off limit studied in section III, when the interaction turns off, the purity freezes to the value it acquired at the end of the interacting phase, without any effect from the transition itself. This is because, as explained above, the covariance matrix (hence the purity) needs to be continuous at the transition if the coupling remains finite. In subcritical regimes where the purity merely oscillates, this implies that the late-time value of the purity is seemingly random, since it depends on the phase of the oscillations at the turn-off time, see fig. 7.

This somehow contrasts with the preliminary exploration conducted in section II D, see figs. 3 and 4, where the purity increases substantially as the coupling is smoothly turned off. This phenomenon of recoherence, which is at the heart of the present work, thus appears to be related to the rate at which the interaction is switched off. In this section, our goal is to analyse this relationship more closely, by designing an expansion scheme opposite to the one laid out in section III C, namely work in the limit where the coupling function $\xi(t)$ varies slowly at the transitions, $\tau \gg t_0$. For explicitness, we will assume that the coupling remains subcritical at all times, $\xi(t) < \xi_c$ (this assumption will be further discussed in section VI).

In the adiabatic basis introduced in section II C, the interaction is mediated by ξ , which is small if $\xi(t)$ is a slow function. This basis is thus well suited to perform an adiabatic expansion (hence its name). It leads to equations of motion of the form

$$\hat{\boldsymbol{Z}} = \boldsymbol{K}\hat{\boldsymbol{Z}}$$
 where $\boldsymbol{K} = \boldsymbol{\Omega}\boldsymbol{\mathcal{H}}_{\boldsymbol{Z}}$ (4.1)

and \mathcal{H}_{Z} is given in eq. (2.22). The matrix K can be decomposed as $K = K_{ad} + K_{nad}$, where K_{ad} arises from the diagonal portion of \mathcal{H}_{Z} and K_{nad} stems from the off-diagonal elements. This leads to

$$\boldsymbol{K}_{ad} = \begin{pmatrix} 0 & \omega_1 & 0 & 0 \\ -\omega_1 & 0 & 0 & 0 \\ 0 & 0 & 0 & \omega_2 \\ 0 & 0 & -\omega_2 & 0 \end{pmatrix} \quad \text{and} \quad \boldsymbol{K}_{nad} = \begin{pmatrix} \beta_1 & 0 & -\dot{\theta}\sqrt{\frac{\omega_1}{\omega_2}} & 0 \\ 0 & -\beta_1 & 0 & -\dot{\theta}\sqrt{\frac{\omega_2}{\omega_1}} \\ \dot{\theta}\sqrt{\frac{\omega_2}{\omega_1}} & 0 & \beta_2 & 0 \\ 0 & \dot{\theta}\sqrt{\frac{\omega_1}{\omega_2}} & 0 & -\beta_2 \end{pmatrix} .$$
(4.2)

Since K_{nad} contains time derivatives of the coupling in all elements, our strategy is to perform a perturbative expansion in K_{nad} , similar to the one developed in section IIIB. At leading order, this reduces to the usual WKB approximation, but it allows us to organise non-adiabatic corrections in a systematic and efficient way that will prove useful for the problem at hand.

A. Adiabatic solution

Keeping only K_{ad} in the equation of motion (4.1), the solution can be written as

$$\hat{\boldsymbol{Z}}_{ad}(t) = \boldsymbol{G}_{ad}(t, t_{in})\hat{\boldsymbol{Z}}(t_{in}) \quad \text{where} \quad \boldsymbol{G}_{ad}(t, t_{in}) = \exp\left[\int_{t_{in}}^{t} \mathrm{d}t' \, \boldsymbol{K}_{ad}(t')\right]. \tag{4.3}$$

For the same reason as in section III B, G_{ad} is a symplectic and orthogonal matrix, i.e. $G_{ad}^{T}\Omega G_{ad} = \Omega$ and $G_{ad}^{T}G_{ad} = 1$. Inserting eq. (4.2) in the above, G_{ad} is found to be made of rotation blocks, i.e.

$$\boldsymbol{G}_{\mathrm{ad}} = \begin{pmatrix} \boldsymbol{r}(W_1) & 0\\ 0 & \boldsymbol{r}(W_2) \end{pmatrix} \quad \text{where} \quad \boldsymbol{r}(\varphi) := \begin{pmatrix} \cos\varphi & \sin\varphi\\ -\sin\varphi & \cos\varphi \end{pmatrix}$$
(4.4)

and we have defined

$$W_i(t) := \int_{t_{\rm in}}^t \mathrm{d}t' \,\omega_i(t') \quad \text{for} \quad i = 1, 2.$$
 (4.5)

In the original basis $\hat{\boldsymbol{R}} = \boldsymbol{S}_{\theta} \hat{\boldsymbol{Y}} = \boldsymbol{S}_{\theta} \boldsymbol{S}_{\omega_{1},\omega_{2}} \hat{\boldsymbol{Z}}$, the evolution (4.3) reads

$$\hat{\boldsymbol{R}}(t) = \boldsymbol{S}_{\theta}(t) \boldsymbol{S}_{\omega_{1},\omega_{2}}(t) \boldsymbol{G}_{\mathrm{ad}}(t,t_{\mathrm{in}}) \boldsymbol{S}_{\omega_{\mathrm{S}},\omega_{\mathrm{E}}}^{-1} \hat{\boldsymbol{R}}(t_{\mathrm{in}}).$$
(4.6)

Here, we have used that $S_{\theta}(t_{\rm in}) = 1$ if $t_{\rm in}$ is chosen in the asymptotic past where the system and the environment decouple, and likewise, $S_{\omega_1,\omega_2}(t_{\rm in}) = S_{\omega_{\rm S},\omega_{\rm E}}$. For the covariance matrix (2.7), this leads to

$$\boldsymbol{\sigma}(t) = \boldsymbol{S}_{\theta}(t)\boldsymbol{S}_{\omega_{1},\omega_{2}}(t)\boldsymbol{G}_{\mathrm{ad}}(t,t_{\mathrm{in}})\boldsymbol{S}_{\omega_{\mathrm{S},\omega_{\mathrm{E}}}}^{-1}\boldsymbol{\sigma}(t_{\mathrm{in}})\boldsymbol{S}_{\omega_{\mathrm{S},\omega_{\mathrm{E}}}}^{-1}\boldsymbol{G}_{\mathrm{ad}}^{\mathrm{T}}(t,t_{\mathrm{in}})\boldsymbol{S}_{\omega_{1},\omega_{2}}\boldsymbol{S}_{\theta}^{\mathrm{T}}(t) = \boldsymbol{S}_{\theta}(t)\boldsymbol{S}_{\omega_{1},\omega_{2}}^{2}(t)\boldsymbol{S}_{\theta}^{\mathrm{T}}(t) = \begin{pmatrix} \cos^{2}[\theta(t)]\boldsymbol{s}^{2}[\omega_{1}(t)] + \sin^{2}[\theta(t)]\boldsymbol{s}^{2}[\omega_{2}(t)] & \frac{\sin[2\theta(t)]}{2} \left\{ \boldsymbol{s}^{2}[\omega_{2}(t)] - \boldsymbol{s}^{2}[\omega_{1}(t)] \right\} \\ \frac{\sin[2\theta(t)]}{2} \left\{ \boldsymbol{s}^{2}[\omega_{2}(t)] - \boldsymbol{s}^{2}[\omega_{1}(t)] \right\} & \cos^{2}[\theta(t)]\boldsymbol{s}^{2}[\omega_{2}(t)] + \sin^{2}[\theta(t)]\boldsymbol{s}^{2}[\omega_{1}(t)] \end{pmatrix}$$
(4.7)

where we have used that S_{ω_1,ω_2} is symmetric, that $\sigma(t_{\rm in}) = {\rm diag}(\omega_{\rm S}^{-1},\omega_{\rm S},\omega_{\rm E}^{-1},\omega_{\rm E}) = S_{\omega_{\rm S},\omega_{\rm E}}^2$ and that $G_{\rm ad}$ is orthonormal. The covariance matrix of the S-oscillator is given by the upper-left 2×2 block of eq. (4.7), the determinant of which leads to

$$\gamma_{\rm S}^{(0)}(t) = \left\{ 1 - \frac{\sin^2 \left[2\theta(t)\right]}{4} \left[2 - \frac{\omega_1(t)}{\omega_2(t)} - \frac{\omega_2(t)}{\omega_1(t)} \right] \right\}^{-1/2},\tag{4.8}$$

see eq. (2.6). Here, the (0) superscript means 0^{th} order in the adiabatic expansion.

This expression is compared to the numerical integration of the transport equations in fig. 11, where one can check that for small t_0/τ it provides an excellent approximation indeed. The formula (4.8) explains why recoherence takes place: at late time, $\theta \to 0$ as the interaction is switched off, see eq. (2.15), hence $\gamma_{\rm S}^{(0)} \to 1$. This is because, at leading order in the adiabatic expansion, the setup merely tracks the adiabatic vacuum, so it goes back to the initial vacuum at late time, where the system and the environment are not entangled. This can be seen explicitly in eq. (4.7), which reduces to $\boldsymbol{\sigma}(t) \to \boldsymbol{\sigma}(t_{\rm in})$ at late time.

As a consequence, recoherence is ubiquitous if the interaction is smoothly switched off, and decoherence (namely $\gamma_{\rm S}(t \to \infty) < 1$) is in essence a non-adiabatic effect.

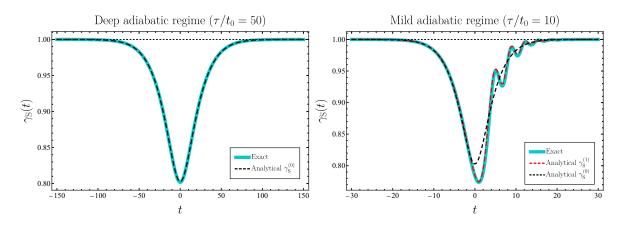


FIG. 11. Purity as a function of time for $\omega_{\rm S} = 1$, $\omega_{\rm E} = 2$, $\xi_0 = 0.9\xi_{\rm c}$, $t_0 = 1$, $\tau = 50$ in the left panel and $\tau = 10$ in the right panel. The exact result corresponds to a numerical integration of the transport equations (2.11), the adiabatic leading order to eq. (4.8) and the next-to-leading order to eq. (4.28).

B. Non-adiabatic corrections

For these reasons, in order to characterise the purity loss at late time, one needs to include higher-order contributions in the adiabatic expansion. Along similar lines as those of section III B, this can be done by going to the interaction picture

$$\hat{\widetilde{\boldsymbol{Z}}}(t) = \boldsymbol{G}_{\mathrm{ad}}^{-1}(t, t_{\mathrm{in}})\hat{\boldsymbol{Z}}(t), \qquad (4.9)$$

in which the equation of motion (4.1) reads

$$\frac{\mathrm{d}\widetilde{\boldsymbol{Z}}}{\mathrm{d}t} = \widetilde{\boldsymbol{K}}_{\mathrm{nad}}\hat{\widetilde{\boldsymbol{Z}}}_{\mathrm{nad}}.$$
(4.10)

Here,

$$\widetilde{\boldsymbol{K}}_{nad}(t) = \boldsymbol{G}_{ad}^{-1}(t, t_{in}) \boldsymbol{K}_{nad}(t) \boldsymbol{G}_{ad}(t, t_{in}) \\ = \begin{pmatrix} \beta_1(t) \bar{\boldsymbol{r}}[2W_1(t)] & \dot{\boldsymbol{\theta}}(t) \boldsymbol{r}[-W_1(t)] \boldsymbol{s}^{-1}[\omega_1(t)] \boldsymbol{s}[\omega_2(t)] \boldsymbol{r}[W_2(t)] \\ \dot{\boldsymbol{\theta}}(t) \boldsymbol{r}[-W_2(t)] \boldsymbol{s}[\omega_1(t)] \boldsymbol{s}^{-1}[\omega_2(t)] \boldsymbol{r}[W_1(t)] & \beta_2(t) \bar{\boldsymbol{r}}[2W_2(t)] \end{pmatrix},$$

$$(4.11)$$

and we have defined the improper rotation matrix

$$\bar{\boldsymbol{r}}(\varphi) := \begin{pmatrix} \cos\varphi & \sin\varphi\\ \sin\varphi & -\cos\varphi \end{pmatrix}.$$
(4.12)

The solution to eq. (4.10) is given by

$$\hat{\widetilde{Z}}(t) = \widetilde{G}_{\text{nad}}(t, t_{\text{in}})\hat{\widetilde{Z}}(t_{\text{in}}) \quad \text{where} \quad \widetilde{G}_{\text{nad}}(t, t_{\text{in}}) = \operatorname{Texp}\left[\int_{t_{\text{in}}}^{t} \mathrm{d}t' \, \widetilde{K}_{\text{nad}}(t')\right]. \tag{4.13}$$

Taylor expanding the time-ordered exponential function corresponds to performing a Dyson series, the first order of which reads

$$\widetilde{\boldsymbol{G}}_{\mathrm{nad}}^{(1)}(t,t_{\mathrm{in}}) = \boldsymbol{I} + \boldsymbol{\delta}\widetilde{\boldsymbol{G}}^{(1)}(t,t_{\mathrm{in}}) \quad \text{where} \quad \boldsymbol{\delta}\widetilde{\boldsymbol{G}}^{(1)}(t,t_{\mathrm{in}}) = \int_{t_{\mathrm{in}}}^{t} \mathrm{d}t' \, \widetilde{\boldsymbol{K}}_{\mathrm{nad}}(t'). \tag{4.14}$$

In the original basis $\hat{\boldsymbol{R}} = \boldsymbol{S}_{\theta} \hat{\boldsymbol{Y}} = \boldsymbol{S}_{\theta} \boldsymbol{S}_{\omega_{1},\omega_{2}} \hat{\boldsymbol{Z}} = \boldsymbol{S}_{\theta} \boldsymbol{S}_{\omega_{1},\omega_{2}} \boldsymbol{G}_{\mathrm{ad}} \hat{\boldsymbol{Z}}$, eq. (4.13) leads to

$$\hat{\boldsymbol{R}}(t) = \boldsymbol{S}_{\theta}(t) \boldsymbol{S}_{\omega_{1},\omega_{2}}(t) \boldsymbol{G}_{\mathrm{ad}}(t,t_{\mathrm{in}}) \widetilde{\boldsymbol{G}}_{\mathrm{nad}}(t,t_{\mathrm{in}}) \boldsymbol{S}_{\omega_{\mathrm{S}},\omega_{\mathrm{E}}}^{-1} \hat{\boldsymbol{R}}(t_{\mathrm{in}}) \,.$$
(4.15)

For the covariance matrix $\boldsymbol{\sigma} = \boldsymbol{\sigma}^{(0)} + \boldsymbol{\delta}\boldsymbol{\sigma}^{(1)} + \cdots$ where $\boldsymbol{\sigma}^{(0)}$ was computed in eq. (4.7), this leads to

$$\boldsymbol{\delta\sigma}^{(1)} = \boldsymbol{S}_{\theta}(t) \boldsymbol{S}_{\omega_{1},\omega_{2}}(t) \boldsymbol{G}_{\mathrm{ad}}(t,t_{\mathrm{in}}) \left[\delta \widetilde{\boldsymbol{G}}^{(1)}(t,t_{\mathrm{in}}) + \delta \widetilde{\boldsymbol{G}}^{(1)\mathrm{T}}(t,t_{\mathrm{in}}) \right] \boldsymbol{G}_{\mathrm{ad}}^{\mathrm{T}}(t,t_{\mathrm{in}}) \boldsymbol{S}_{\omega_{1},\omega_{2}}(t) \boldsymbol{S}_{\theta}^{\mathrm{T}}(t) .$$

$$(4.16)$$

It thus remains to evaluate this matrix. As intermediate steps in the calculation, let us note that

$$\boldsymbol{S}_{\theta}\boldsymbol{S}_{\omega_{1},\omega_{2}} = \begin{pmatrix} \cos(\theta)\boldsymbol{s}(\omega_{1}) & \sin(\theta)\boldsymbol{s}(\omega_{2}) \\ -\sin(\theta)\boldsymbol{s}(\omega_{1}) & \cos(\theta)\boldsymbol{s}(\omega_{2}) \end{pmatrix}$$
(4.17)

and that

$$\boldsymbol{G}_{\mathrm{ad}}(t,t_{\mathrm{in}}) \left[\delta \widetilde{\boldsymbol{G}}^{(1)}(t,t_{\mathrm{in}}) + \delta \widetilde{\boldsymbol{G}}^{(1)\mathrm{T}}(t,t_{\mathrm{in}}) \right] \boldsymbol{G}_{\mathrm{ad}}^{\mathrm{T}}(t,t_{\mathrm{in}}) = \begin{pmatrix} \boldsymbol{V}_{1}(t) & \boldsymbol{V}_{12}(t) \\ \boldsymbol{V}_{21}(t) & \boldsymbol{V}_{2}(t) \end{pmatrix}, \qquad (4.18)$$

where

$$\mathbf{V}_{1}(t) := \int_{t_{\text{in}}}^{t} \mathrm{d}t' \, \frac{\dot{\omega}_{1}(t')}{\omega_{1}(t')} \bar{\mathbf{r}} \left\{ 2 \left[W_{1}(t') - W_{1}(t) \right] \right\},\tag{4.19}$$

$$\mathbf{V}_{2}(t) := \int_{t_{\rm in}}^{t} \mathrm{d}t' \, \frac{\dot{\omega}_{2}(t')}{\omega_{2}(t')} \bar{\mathbf{r}} \left\{ 2 \left[W_{2}(t') - W_{2}(t) \right] \right\},\tag{4.20}$$

$$\mathbf{V}_{12}(t) := \int_{t_{\rm in}}^{t} \mathrm{d}t' \,\dot{\theta}(t') \left[\sqrt{\frac{\omega_1(t')}{\omega_2(t')}} + \sqrt{\frac{\omega_2(t')}{\omega_1(t')}} \right] \mathbf{r}[W_1(t) - W_1(t') - W_2(t) + W_2(t')], \tag{4.21}$$

$$\mathbf{V}_{21}(t) := \int_{t_{\rm in}}^{t} \mathrm{d}t' \,\dot{\theta}(t') \left[\sqrt{\frac{\omega_1(t')}{\omega_2(t')}} + \sqrt{\frac{\omega_2(t')}{\omega_1(t')}} \right] \mathbf{r}[W_2(t) - W_2(t') - W_1(t) + W_1(t')]. \tag{4.22}$$

The correction to the system's covariance matrix corresponds to the upper-left block of $\delta\sigma^{(1)}$, which is given by

$$\delta \boldsymbol{\sigma}_{\rm S}^{(1)}(t) = \cos^2 \left[\theta(t)\right] \boldsymbol{s}[\omega_1(t)] \boldsymbol{V}_1(t) \boldsymbol{s}[\omega_1(t)] + \sin^2 \left[\theta(t)\right] \boldsymbol{s}[\omega_2(t)] \boldsymbol{V}_2(t) \boldsymbol{s}[\omega_2(t)] + \frac{\sin \left[2\theta(t)\right]}{2} \left\{ \boldsymbol{s}[\omega_1(t)] \boldsymbol{V}_{12}(t) \boldsymbol{s}[\omega_2(t)] + \boldsymbol{s}[\omega_2(t)] \boldsymbol{V}_{21}(t) \boldsymbol{s}[\omega_1(t)] \right\}.$$
(4.23)

Finally, using the generic formula $\delta[(\det \mathbf{M})] = \det(\mathbf{M})\operatorname{Tr}(\mathbf{M}^{-1}\delta\mathbf{M})$ for any matrix \mathbf{M} , eq. (2.6) leads to

$$\gamma_{\rm S}^{(1)} = \gamma_{\rm S}^{(0)} \left\{ 1 - \frac{1}{2} \text{Tr} \left[\left(\boldsymbol{\sigma}_{\rm S}^{(0)} \right)^{-1} \boldsymbol{\delta} \boldsymbol{\sigma}_{\rm S}^{(1)} \right] \right\} = \gamma_{\rm S}^{(0)} - \frac{1}{2} \left(\gamma_{\rm S}^{(0)} \right)^3 \left[\sigma_{{\rm S},11}^{(0)} \delta \sigma_{{\rm S},22}^{(1)} + \sigma_{{\rm S},22}^{(0)} \delta \sigma_{{\rm S},11}^{(1)} \right].$$

$$(4.24)$$

Only the diagonal elements of $\delta \sigma_{\rm S}^{(1)}$ are involved in that expression, and from eq. (4.23) they are given by

$$\delta \sigma_{\mathrm{S},11}^{(1)} = \frac{\cos^2(\theta)}{\omega_1} \mathcal{I}_{\omega_1} + \frac{\sin^2(\theta)}{\omega_2} \mathcal{I}_{\omega_2} + \frac{\sin(2\theta)}{\sqrt{\omega_1\omega_2}} \mathcal{I}_{\theta},$$

$$\delta \sigma_{\mathrm{S},22}^{(1)} = -\omega_1 \cos^2(\theta) \mathcal{I}_{\omega_1} - \omega_2 \sin^2(\theta) \mathcal{I}_{\omega_2} + \sqrt{\omega_1\omega_2} \sin(2\theta) \mathcal{I}_{\theta},$$
(4.25)

where

$$\mathcal{I}_{\omega_i} := \int_{t_{\rm in}}^t \mathrm{d}t' \, \frac{\dot{\omega}_i(t')}{\omega_i(t')} \cos\left\{2\left[W_i(t) - W_i(t')\right]\right\},\tag{4.26}$$

$$\mathcal{I}_{\theta} := \int_{t_{\rm in}}^{t} \mathrm{d}t' \,\dot{\theta}(t') \left[\sqrt{\frac{\omega_1(t')}{\omega_2(t')}} + \sqrt{\frac{\omega_2(t')}{\omega_1(t')}} \right] \cos[W_1(t) - W_1(t') + W_2(t) - W_2(t')]. \tag{4.27}$$

Inserting eqs. (4.7) and (4.25) into eq. (4.24), one finds

$$\delta\gamma_{\rm S}^{(1)} = \frac{\sin(2\theta)}{2} \left(\gamma_{\rm S}^{(0)}\right)^3 \left[\frac{\sin(2\theta)}{4} \left(\frac{\omega_2}{\omega_1} - \frac{\omega_1}{\omega_2}\right) \left(\mathcal{I}_{\omega_2} - \mathcal{I}_{\omega_1}\right) - \left(\sqrt{\frac{\omega_1}{\omega_2}} + \sqrt{\frac{\omega_2}{\omega_1}}\right) \mathcal{I}_{\theta}\right], \quad (4.28)$$

which is displayed in the right panel of fig. 11 where the adiabatic condition is only mildly satisfied $(\tau/t_0 = 10)$.

One can check that the agreement is excellent and that the deviations from the leading-order adiabatic purity are correctly captured. These deviations include oscillations in the recohering phase, which make the purity profile time-asymmetric, contrary to the coupling function profile. This implies that at this order, the dynamics not only tracks the local adiabatic vacuum, but particle creation arising from the time dependence of the rotated frequencies ω_1 and ω_2 is also accounted for. The spontaneous creation of entangled particles within the sectors 1 and 2 is described by the term proportional to $\mathcal{I}_{\omega_2} - \mathcal{I}_{\omega_1}$ in eq. (4.28), while the term involving \mathcal{I}_{θ} describes the effect of the rotation between the two sectors when reaching the (S, E) basis.

At leading order, eq. (4.8) only accounts for the effect of the rotation; hence, to check whether or not particle creation becomes relevant at next-to-leading order, let us compare the two contributions

$$\widetilde{\mathcal{I}}_{\omega} := \frac{\sin(2\theta)}{4} \left(\frac{\omega_2}{\omega_1} - \frac{\omega_1}{\omega_2} \right) \left(\mathcal{I}_{\omega_2} - \mathcal{I}_{\omega_1} \right) \quad \text{and} \quad \widetilde{\mathcal{I}}_{\theta} := \left(\sqrt{\frac{\omega_1}{\omega_2}} + \sqrt{\frac{\omega_2}{\omega_1}} \right) \mathcal{I}_{\theta} \tag{4.29}$$

in eq. (4.28). They are displayed in fig. 12, for the case shown in the right panel of fig. 11. One can see that particle creation is the dominant effect, and we have checked that this remains true when varying the parameters of the model.

To summarise, at leading adiabatic order, only the basis rotation effect is accounted for, while at next-to-leading order, spontaneous particle creation provides the dominant contribution.

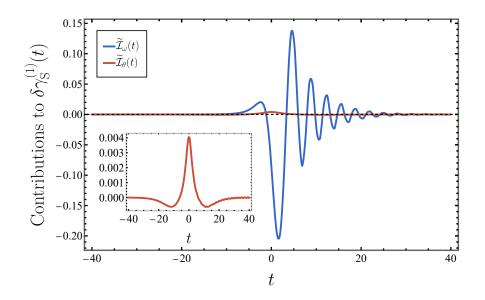


FIG. 12. Comparison between the two contributions (4.29) arising in the first non-adiabatic correction to the purity: $\tilde{\mathcal{I}}_{\omega}$ describes the effect of spontaneous particle creation and $\tilde{\mathcal{I}}_{\theta}$ accounts for the rotation between the adiabatic and the original bases. Particle creation provides the dominant contribution. We have used $\omega_{\rm S} = 1$, $\omega_{\rm E} = 2$, $\xi_0 = 0.9\xi_{\rm c}$, $t_0 = 1$ and $\tau = 10$, as in the right panel of fig. 11.

C. Late-time purity

A striking consequence of eq. (4.28) is that, when the interaction is switched off, $\delta \gamma_{\rm S}^{(1)} \to 0$ since it is controlled by $\sin(2\theta)$. Therefore, complete recoherence also takes place at next-toleading order, which fails again to capture deviations from a pure state at late time. This inability of the adiabatic expansion to capture late-time decoherence is in fact present at any finite order, as we now argue.

Formally, the n^{th} order in the Dyson series of eq. (4.13) reads

$$\delta \widetilde{\boldsymbol{G}}^{(n)}(t,t_{\rm in}) = \int_{t_{\rm in}}^{t} \mathrm{d}t_1 \, \widetilde{\boldsymbol{K}}_{\rm nad}(t_1) \int_{t_{\rm in}}^{t_1} \mathrm{d}t_2 \, \widetilde{\boldsymbol{K}}_{\rm nad}(t_2) \cdots \int_{t_{\rm in}}^{t_{n-1}} \mathrm{d}t_n \, \widetilde{\boldsymbol{K}}_{\rm nad}(t_n). \tag{4.30}$$

As we are interested in the late-time purity, we wish to study the behaviour of the evolution matrix in the limit $\delta \tilde{G}^{(n)}(t \to \infty, t_{\rm in})$. Notice that the matrix elements of the inner-most nested integral $\widetilde{K}_{\rm nad}(t)$ are of the form

$$\mathcal{I} = \int_{t_{\rm in}}^{t_{n-1}} \mathrm{d}t_n \, h_{\rm f}(t_n) h_{\rm s}(t_n), \tag{4.31}$$

where $h_{\rm s}(t)$ is a slowly varying function, which is made by some combination of $\omega_1(t)$, $\omega_2(t)$, $\theta(t)$, $\dot{\omega}_1(t)$, $\dot{\omega}_2(t)$, $\dot{\theta}(t)$, and $h_{\rm f}(t)$ is a rapidly oscillating function involving $\cos[W_i(t)]$ and $\sin[W_i(t)]$.

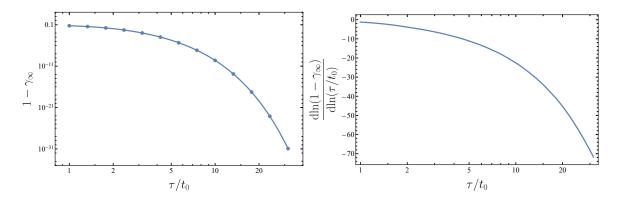


FIG. 13. Late-time purity $\gamma_{\infty} \equiv \gamma_{\rm S}(t \to \infty)$ as a function of t_0/τ , for $\omega_{\rm S} = 1$, $\omega_{\rm E} = 2$, $t_0 = 1$ and $\xi_0 = 0.9\xi_{\rm c}$. In practice, we stop the numerical integration when $\xi/\xi_{\rm c}$ drops below 10^{-10} but we have checked that increasing the integration range does not change the result. The functional dependence of $1 - \gamma_{\infty}$ in terms of t_0/τ is non perturbative, which is confirmed in the right-panel: if $1 - \gamma_{\infty}$ scaled as $(\tau/t_0)^{-p}$, $|d\ln(1 - \gamma_{\infty})/d\ln(\tau/t_0)|$ would asymptote a finite value p when $\tau/t_0 \to \infty$, which is clearly not the case.

This structure is conserved upon multiplication by $\widetilde{K}_{nad}(t_m)$ and integration,⁵ hence the n^{th} propagator is of the form

$$\delta \widetilde{G}^{(n)}(t \to \infty, t_{\rm in}) = \sum_{i} \int_{t_{\rm in}}^{+\infty} \mathrm{d}t_1 \, h_{{\rm s},i}^{(n)}(t_1) h_{{\rm f},i}^{(n)}(t_1), \qquad (4.32)$$

where $h_{s,i}^{(n)}$ varies over time scales of order τ and $h_{s,i}^{(n)}$ is an oscillating functions with typical frequencies ω_1 and ω_2 . In the adiabatic limit, $\tau \gg t_0$, the period of the oscillating function is much shorter than the time scale over which the envelope $h_{s,i}^{(n)}$ varies. In appendix B, we show why an expansion in the ratio of these two time scales gives a vanishing result for the asymptotic value of the purity at all orders. This can be seen as a generalised Paley-Wiener theorem [139], which relates the analyticity of a function to decay properties of its Fourier transform.

To verify the validity of this conclusion, in fig. 13 we show the value of the late-time purity $\gamma_{\infty} \equiv \gamma_{\rm S}(t \to \infty)$ computed in the asymptotic future from a numerical solution of the transport equations, for different values of τ . One can check that $1 - \gamma_{\infty}$ does not scale as a finite power of τ^{-1} when $\tau \to \infty$ but is much more suppressed, which confirms that the late-time purity is non-perturbative in the adiabatic parameter. In essence, decoherence is therefore a non-adiabatic phenomenon.

In order to further characterise the time scale τ above which the adiabatic regime is reached and $1 - \gamma_{\infty}$ is suppressed, in fig. 14 we show again γ_{∞} as a function of both τ/t_0 and T_{ω} , where $T_{\omega} = \omega_{\rm S}/(\omega_{\rm E} - \omega_{\rm S})$. The analysis is restricted to the subcritical domain, where $\xi_0 < \xi_c$. In the left panel, one can see that there are three regimes of interest. When $\tau/t_0 \gg 1$ (in practice, $\tau/t_0 \gtrsim 10^2 - 10^3$), recoherence takes place, regardless of T_{ω} and of the other parameters. This

⁵This can be easily shown by, for example, a saddle point approximation.

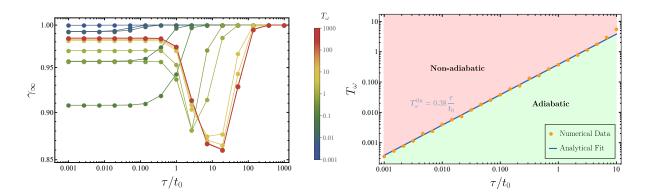


FIG. 14. Left panel: Late-time purity $\gamma_{\infty} \equiv \gamma_{\rm S}(t \to \infty)$ as a function of τ/t_0 for different values of $T_{\omega} \equiv \omega_{\rm S}/(\omega_{\rm E} - \omega_{\rm S})$. Right panel: Threshold value $T_{\omega}^{\rm thr}$ below which $1 - \gamma_{\infty}$ is smaller than $0.01(1 - \gamma_{\rm min})$, where $\gamma_{\rm min}$ is the minimum value of $\gamma_{\rm S}(t)$. The value 0.01 is arbitrary and changing it (for instance to 0.001) does not affect the linear scaling (4.33), it only modifies the scaling coefficient. The green region ("adiabatic") is where recoherence takes place, while a finite amount of decoherence is obtained in the red region ("non-adiabatic"). We used $t_0 = 0.1$ in the left panel and $t_0 = 1$ in the right panel, while we fixed $\omega_{\rm S} = 1$ and $\xi_0 = 0.9\omega_{\rm S}\omega_{\rm E}$ in both panels.

is consistent with the discussion above, where we showed that recoherence is ubiquitous in the adiabatic regime. When $1 \leq \tau/t_0 \leq 100$, recoherence only takes place if T_{ω} is smaller than some threshold value T_{ω}^{thr} . This implies that the critical time scale τ that delineates the adiabatic regime depends on other parameters, and on T_{ω} in particular. Lastly, when $\tau/t_0 \ll 1$, γ_{∞} reaches an asymptotic value that does not depend on τ/t_0 . Unless T_{ω} is sufficiently small, that value deviates from one, i.e. recoherence does not take place. This is because, in this regime, the purity oscillates during the interacting phase, and simply "freezes" to the (seemingly random) value it has when the interaction is sharply turned off. This is why γ_{∞} varies non-monotonically with T_{ω} at low τ/t_0 . Nonetheless, even in this regime of sharp turn off, there is still a value T_{ω}^{thr} below which recoherence takes place, which is a non-trivial conclusion.

To better describe the regime in which recoherence takes place, in the right panel of fig. 14 we show the plane $(\tau/t_0, T_\omega)$ where we display in green the parameters for which recoherence occurs and in red those for which this is not the case. One can see that the threshold value T_{ω}^{thr} below which recoherence takes place scales linearly with τ/t_0 , i.e. recoherence takes place if

$$\frac{\tau}{t_0} > \mathcal{O}(1) \frac{\omega_{\rm S}}{\omega_{\rm E} - \omega_{\rm S}} \,. \tag{4.33}$$

This explains the behaviour previously found in fig. 4. The scaling coefficient $\mathcal{O}(1)$ depends on the value of ξ_0 , and in general increases with it. This can be related to the fact that in the mixing angle θ , controlling the amount of decoherence, a smaller ξ_0 can be compensated by a smaller difference $\omega_{\rm E} - \omega_{\rm S}$, corresponding to a larger T_{ω} .

V. NON-MARKOVIANITY

The last property of our toy model we wish to investigate is the Markovian nature of its dynamical evolution. Indeed, if recoherence is interpreted as information backflow from the environment into the system, it should qualify as a "non-Markovian" mechanism in the sense of a memory effect. Our goal is to study the relationship between recoherence and non-Markovianity more closely, and to determine the conditions under which a Markovian dynamics emerges.

A. Non-Markovian criterion for Gaussian maps

First, let us introduce a Markovian criterion for the evolution of Gaussian states. In general, necessary and sufficient conditions for Markovian evolution are difficult to establish but in the case of Gaussian maps the problem can be solved as follows [140-146]- here, we follow [143]. Let $\{\mathcal{E}(t_1, t_2), t_2 \geq t_1 \geq t_0\}$ be a family of trace-preserving linear maps for the evolution of the system's state $\hat{\rho}_{\rm S}$

$$\hat{\rho}_{\rm S}(t_2) = \mathcal{E}(t_1, t_2)\hat{\rho}_{\rm S}(t_1).$$
(5.1)

These maps are said to be Markovian if they satisfy the semi-group property

$$\mathcal{E}(t_0, t_2) = \mathcal{E}(t_1, t_2) \mathcal{E}(t_0, t_1) \quad \text{for all } t_2 \ge t_1 \ge t_0, \tag{5.2}$$

and if the map $\mathcal{E}(t_1, t_2)$ is completely positive (i.e. it maps positive density matrices to positive density matrices only) for all $t_2 \ge t_1$.

As explained in section II, Gaussian maps can be expressed in terms of transport equations for the covariance matrix, see eq. (2.11), the upper-left block of which gives rise to

$$\frac{\mathrm{d}\boldsymbol{\sigma}_{\mathrm{S}}(t)}{\mathrm{d}t} = \boldsymbol{\Omega}\boldsymbol{\mathcal{H}}_{\mathrm{S}}(t)\boldsymbol{\sigma}_{\mathrm{S}}(t) - \boldsymbol{\sigma}_{\mathrm{S}}(t)\boldsymbol{\mathcal{H}}_{\mathrm{S}}(t)\boldsymbol{\Omega} + \boldsymbol{B}(t)$$
(5.3)

for the system, where

$$\boldsymbol{B}(t) = -\xi(t) \begin{pmatrix} 0 & \sigma_{\text{SE},11}(t) \\ \sigma_{\text{SE},11}(t) & 2\sigma_{\text{SE},21}(t) \end{pmatrix}.$$
(5.4)

The transport equation for the system has solutions of the form

$$\boldsymbol{\sigma}_{\mathrm{S}}(t) = \boldsymbol{X}(t_0, t)\boldsymbol{\sigma}_{\mathrm{S}}(t_0)\boldsymbol{X}^{\mathrm{T}}(t_0, t) + \boldsymbol{Y}(t_0, t) \,.$$
(5.5)

Indeed, by inserting eq. (5.5) into eq. (5.3) one can readily check that the transport equations are satisfied provided the matrices $X(t_0, t)$ and $Y(t_0, t)$ satisfy

$$\frac{\mathrm{d}}{\mathrm{d}t} \boldsymbol{X}(t_0, t) = \boldsymbol{\Omega} \boldsymbol{\mathcal{H}}(t) \boldsymbol{X}(t_0, t) ,$$

$$\frac{\mathrm{d}}{\mathrm{d}t} \boldsymbol{Y}(t_0, t) = \boldsymbol{\Omega} \boldsymbol{\mathcal{H}}(t) \boldsymbol{Y}(t_0, t) - \boldsymbol{\mathcal{H}}(t) \boldsymbol{Y}(t_0, t) \boldsymbol{\Omega} + \boldsymbol{B}(t) ,$$
(5.6)

with initial conditions $X(t_0, t_0) = 1$ and $Y(t_0, t_0) = 0$. Note also that, upon composing eq. (5.5) at times (t_0, t_1) with itself at times (t_1, t_2) , one can readily show that

$$\begin{aligned} \mathbf{X}(t_0, t_2) &= \mathbf{X}(t_1, t_2) \mathbf{X}(t_0, t_1) ,\\ \mathbf{Y}(t_0, t_2) &= \mathbf{X}(t_1, t_2) \mathbf{Y}(t_0, t_1) \mathbf{X}^{\mathrm{T}}(t_1, t_2) + \mathbf{Y}(t_1, t_2) . \end{aligned}$$
(5.7)

This provides Gaussian maps with a semi-group structure

$$(\boldsymbol{X}(t_0, t_1), \boldsymbol{Y}(t_0, t_1)) \circ (\boldsymbol{X}(t_1, t_2), \boldsymbol{Y}(t_1, t_2)) = (\boldsymbol{X}(t_0, t_2), \boldsymbol{Y}(t_0, t_2)),$$
(5.8)

so that condition is always fulfilled. Moreover, a positive density matrix is such that $\sigma_{\rm S} + i\Omega \ge 0$, and for this condition to be conserved over time one requires [147, 148]

$$\boldsymbol{Y} - \frac{i}{2}\boldsymbol{\Omega} + \frac{i}{2}\boldsymbol{X}\boldsymbol{\Omega}\boldsymbol{X}^{\mathrm{T}} \ge 0.$$
(5.9)

An infinitesimal version of this positivity condition can be derived as follows. Between times t and $t + \delta t$, eq. (5.6) gives rise to $\mathbf{X}(t, t + \delta t) = \mathbf{1} + \Omega \mathcal{H}(t) \delta t$ and $\mathbf{Y}(t, t + \delta t) = \mathbf{B}(t) \delta t$ at leading order in δt , hence eq. (5.9) reduces to

$$\boldsymbol{B} \ge 0. \tag{5.10}$$

From eq. (5.4), it is clear that det B < 0, hence it is a non-positive matrix (with one positive and one negative eigenvalue). Therefore, the dynamics of the system is *always* non-Markovian.

B. Non-Markovian measure for Gaussian maps

Having established that the dynamics is always non-Markovian, our next goal is to quantify the size of non-Markovian effects in the different phases of the evolution of the system. Our strategy is to measure the distance between $\hat{\rho}_{\rm S}$ and a reference state $\hat{\rho}_{\rm S}$ that evolves under a Markovian map. To that end, let us introduce the Bures distance $B(\hat{\rho}_1, \hat{\rho}_2)$ between two quantum states $\hat{\rho}_1$ and $\hat{\rho}_2$

$$B(\hat{\rho}_1, \hat{\rho}_2) = \sqrt{2[1 - F(\hat{\rho}_1, \hat{\rho}_2)]}, \quad \text{where} \quad F(\hat{\rho}_1, \hat{\rho}_2) = \left(\text{Tr}\sqrt{\sqrt{\rho_1}\rho_2\sqrt{\rho_1}}\right)^2$$
(5.11)

is called fidelity. If $\hat{\rho}_1$ and $\hat{\rho}_2$ are two Gaussian states with vanishing first moments and covariance matrices given by σ_1 and σ_2 respectively, the fidelity is given by [149]

$$F(\hat{\rho}_1, \hat{\rho}_2) = \frac{2}{\sqrt{\det(\sigma_1 + \sigma_2) + (\det \sigma_1 - 1) (\det \sigma_2 - 1)} - \sqrt{(\det \sigma_1 - 1) (\det \sigma_2 - 1)}}.$$
 (5.12)

The Bures distance has a number of interesting properties [150, 151]. It is conserved through unitary evolution, so its time evolution is a direct tracer of non-unitarity. More generally, it is a contraction under the action of completely positive trace-preserving maps. It also satisfies the triangular inequality, and when evaluated between two pure states $|\psi_1\rangle$ and $|\psi_2\rangle$ it reduces to the trace distance $T(\hat{\rho}_1, \hat{\rho}_2) = \text{Tr}[\sqrt{(\hat{\rho}_1 - \hat{\rho}_2)^{\dagger}(\hat{\rho}_1 - \hat{\rho}_2)}]/2 = \sqrt{1 - |\langle\psi_1|\psi_2\rangle|^2}$. As a reference Markovian map, we consider eq. (5.3) where the negative eigenvalue of B is dropped. In practice, denoting by

$$\lambda_{\pm} = \xi \left[-\sigma_{\mathrm{SE},21} \pm \sqrt{\sigma_{\mathrm{SE},21}^2 + \sigma_{\mathrm{SE},11}^2} \right]$$
(5.13)

the two eigenvalues of \boldsymbol{B} , we thus perform the replacement

$$\boldsymbol{B} = \begin{pmatrix} 0 & -\sqrt{-\lambda_{-}\lambda_{+}} \\ -\sqrt{-\lambda_{-}\lambda_{+}} & \lambda_{+} + \lambda_{-} \end{pmatrix} \longrightarrow \tilde{\boldsymbol{B}} = \begin{pmatrix} 0 & 0 \\ 0 & \lambda_{+} \end{pmatrix}.$$
 (5.14)

When **B** is replaced by **B** in eq. (5.3), the evolved covariance matrix is denoted $\tilde{\sigma}_{\rm S}$. We wish to measure the distance between $\sigma_{\rm S}$ and its Markovian counterpart $\tilde{\sigma}_{\rm S}$. More precisely, in order the diagnose the amount of non-Markovianity at a given instant in time rather than from cumulative effects, we consider the "Bures velocity" v_B that we define as follows. At time t, we consider the state of the system $\sigma_{\rm S}(t)$. If we evolve it with the map (5.3) until $t + \delta t$, we obtain $\sigma_{\rm S}(t + \delta t)$. Likewise, if we evolve it with the Markovian reference map we obtain $\tilde{\sigma}_{\rm S}(t + \delta t)$. The distance between $\sigma_{\rm S}(t + \delta t)$ and $\tilde{\sigma}_{\rm S}(t + \delta t)$ measures the size of non-Markovian effects between t and $t + \delta t$, which leads us to defining

$$v_B(t) = \lim_{\delta t \to 0} \frac{B\left[\boldsymbol{\sigma}_{\mathrm{S}}(t+\delta t), \tilde{\boldsymbol{\sigma}}_{\mathrm{S}}(t+\delta t)\right]}{\delta t} = \frac{\det(\boldsymbol{\sigma}_{\mathrm{S}})}{2\sqrt{\det^2(\boldsymbol{\sigma}_{\mathrm{S}}) - 1}} \left| \operatorname{Tr}\left[\boldsymbol{\sigma}_{\mathrm{S}}^{-1}\left(\boldsymbol{B} - \tilde{\boldsymbol{B}}\right)\right] \right|$$
(5.15)

where we have used eq. (5.3) and the generic formula $\delta[(\det M)] = \det(M) \operatorname{Tr}(M^{-1}\delta M)$ to derive the second expression.

The result is displayed in fig. 15 for a few cases of interest. The first panel describes the subcritical regime, where the purity oscillates. When $\gamma_{\rm S}$ is below one, the Bures velocity continuously increases, and abruptly decays when $\gamma_{\rm S}$ reaches one again. It is thus larger in the recohering phase than in the decohering phase, which is consistent with the expectation that recoherence is a strongly non-Markovian effect. In the second panel, decoherence takes place in the supercritical regime, and we find that the Bures velocity grows as long as decoherence takes place, and only goes back to zero at late time when the evolution of the system becomes unitary (hence Markovian) again. Finally, the third panel also belongs to the supercritical regime but this time recoherence takes place at late time. Here as well, one can see that the Bures velocity increases in the decohering phase, and decreases in the recohering phase, crossing a maximum when the purity crosses a minimum. This leads us to conclude that, although recoherence is a non-Markovian mechanism by nature, the decohering phases of the system's evolution also proceeds in the non-Markovian regime according to our measure, and there is no obvious relationship between de/re-coherence and Bures velocity.

C. Markovian approximation

The above considerations show that, although natural, the replacement (5.14) does not provide a reliable Markovian approximation of the system's dynamics, even in the decohering phase. In this section, we explore alternative Markovian approximations, still based on the Bures

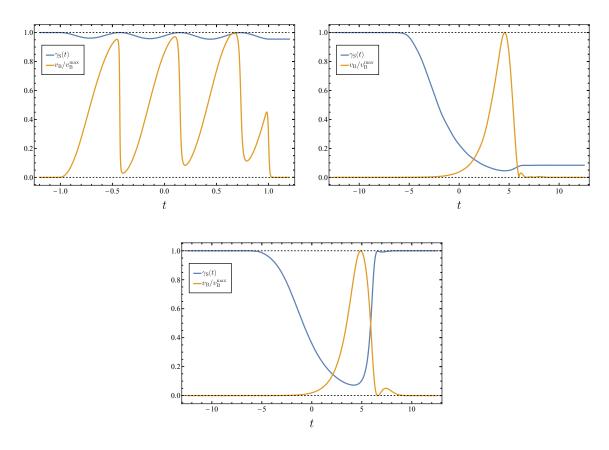


FIG. 15. Purity, and Bures velocity (5.15) normalised to its maximal value, as a function of time in the subcritical regime ($\omega_{\rm S} = 1$, $\omega_{\rm E} = 10$, $\xi_0 = 0.5\xi_{\rm c}$, $\tau = 0.01$, $t_0 = 1$; first panel), in the supercritical decohering regime ($\omega_{\rm S} = 1$, $\omega_{\rm E} = 2$, $\xi_0 = 1.1\xi_{\rm c}$, $\tau = 1$, $t_0 = 5$, second panel) and in the supercritical recohering regime ($\omega_{\rm S} = 1$, $\omega_{\rm E} = 10$, $\xi_0 = 1.1\xi_{\rm c}$, $\tau = 1$, $t_0 = 5$, third panel).

velocity measure. Our goal is to identify the positive symmetric matrices \tilde{B} that minimise, and possibly cancel the right-hand side of eq. (5.15). To that end, it is useful to notice that eq. (5.3) leads to

$$\dot{\gamma}_{\rm S} = -\frac{\gamma_{\rm S}}{2} \operatorname{Tr} \left(\boldsymbol{\sigma}_{\rm S}^{-1} \boldsymbol{B} \right) \,, \tag{5.16}$$

which allows us to rewrite eq. (5.15) as

$$v_B = \frac{\left|\dot{\gamma}_{\rm S} - \dot{\tilde{\gamma}}_{\rm S}\right|}{\gamma_{\rm S}\sqrt{1 - \gamma_{\rm S}^4}} \tag{5.17}$$

where $\tilde{\gamma}_{\rm S}$ is the purity of $\hat{\tilde{\rho}}_{\rm S}$.

Let us consider a generic symmetric matrix

$$\tilde{\boldsymbol{B}} = \begin{pmatrix} \tilde{B}_{11} & \tilde{B}_{12} \\ \tilde{B}_{12} & \tilde{B}_{22} \end{pmatrix}$$
(5.18)

for which

$$\operatorname{Tr}\left(\boldsymbol{\sigma}_{\mathrm{S}}^{-1}\tilde{\boldsymbol{B}}\right) = \frac{1}{\operatorname{det}\left(\boldsymbol{\sigma}_{\mathrm{S}}\right)} \left(\tilde{B}_{11}\sigma_{\mathrm{S},22} + \tilde{B}_{22}\sigma_{\mathrm{S},11} - 2\tilde{B}_{12}\sigma_{\mathrm{S},12}\right).$$
(5.19)

For the right-hand side of eq. (5.15) to vanish, the above must be equal to $\text{Tr}(\boldsymbol{\sigma}_{\rm S}^{-1}\boldsymbol{B})$, and using eq. (5.16) this leads to

$$\tilde{B}_{12} = \frac{1}{2\sigma_{\rm S,12}} \left(\tilde{B}_{11}\sigma_{\rm S,22} + \tilde{B}_{22}\sigma_{\rm S,11} + 2\frac{\dot{\gamma}_{\rm S}}{\gamma_{\rm S}^3} \right) \,. \tag{5.20}$$

We now need to enforce the condition that $\tilde{\boldsymbol{B}}$ is positive. With \tilde{B}_{12} given by eq. (5.20), det($\tilde{\boldsymbol{B}}$) is a quadratic form of \tilde{B}_{11} and \tilde{B}_{22} . By solving the linear system arising from $\partial \det(\tilde{\boldsymbol{B}})/\partial \tilde{B}_{11} = 0$ and $\partial \det(\tilde{\boldsymbol{B}})/\partial \tilde{B}_{22} = 0$, one finds that it is maximal at $\tilde{B}_{11} = -\sigma_{S,11}\dot{\gamma}_S/\gamma_S$ and $\tilde{B}_{22} = -\sigma_{S,22}\dot{\gamma}_S/\gamma_S$. Inserting these expressions into eq. (5.20) leads to $\tilde{B}_{12} = -\sigma_{S,12}\dot{\gamma}_S/\gamma_S$, hence the matrix $\tilde{\boldsymbol{B}}$ of maximal determinant that cancels the Bures velocity is given by

$$\tilde{\boldsymbol{B}} = -\frac{\dot{\gamma}_{\rm S}}{\gamma_{\rm S}}\boldsymbol{\sigma}_{\rm S}\,. \tag{5.21}$$

Since $\sigma_{\rm S}$ is positive (it is a covariance matrix), \tilde{B} is positive if and only if $\dot{\gamma}_{\rm S} < 0$, i.e. if decoherence takes place. When this is not the case, since the solution given in eq. (5.21) is of maximal determinant, all matrices \tilde{B} that cancel the Bures velocity are non positive, and are thus non-Markovian.

To summarise, we have found that when recoherence takes place, the dynamics of the system can never be described by a Markovian map. This is consistent with the intuitive understanding of recoherence as a memory effect. In that case, the best Markovian approximation consists in taking $\tilde{B} = 0$, i.e. neglecting all non-unitary effects. When decoherence takes place however, the best Markovian approximation is given by eq. (5.21) and cancels the Bures velocity. In this case it is always possible to describe the evolution of the system in Markovian terms, although it is worth stressing that since \tilde{B} depends on $\sigma_{\rm S}$ explicitly in eq. (5.21), it does not defines a formal "map".

VI. SUMMARY AND CONCLUSION

The purpose of this work was to study the relationships between recoherence, adiabaticity and Markovianity in open quantum systems. This analysis is motivated by physical situations where recoherence occurs, i.e. cases where the system purifies at late time after a transient phase of decoherence. Such situations are notably found in cosmology, where the field describing density fluctuations couples to other degrees of freedom (either other fields or unobserved scales) during cosmic inflation. As the expansion of the universe proceeds, scales of physical interest become larger than the Hubble radius (i.e. the scale associated with the expansion rate of the background), which leads to explosive particle production and the increase in entanglement between all interacting degrees of freedom. For this reason, decoherence has long been thought to be a ubiquitous outcome of inflation, and to play an important role in the quantum-to-classical transition of cosmological perturbations. The recent discovery of setups where recoherence takes place [50, 54] thus appears surprising, and the precise conditions under which it occurs remain to be clarified.

In cosmology, the system and the environment interact in a dynamical background that comes with its own time scale (namely the Hubble time), and the interaction does not formally switch off at late time since the background dynamics always proceed in the super-Hubble regime during the late stage of inflation. This is why, in order to leave us the possibility to manipulate the various time scales independently, in this work we considered a simple toy model made of two linearly-coupled harmonic oscillators. The two oscillators, which frequencies $\omega_{\rm S}$ and $\omega_{\rm E}$, are initially uncoupled, and the coupling function $\xi(t)$ vanishes both in the asymptotic past and the asymptotic future. Our goal was to compute the purity of either oscillator at late time. Despite the seemingly simplicity of the setup, it presents a strikingly diverse phenomenology. The other advantage of the model is that it can be cast in terms of transport equations that can be solved numerically, and that it is prone to several analytical approximations which we have developed.

Let us summarise our findings. We first showed that there exists a critical value for the interaction strength, $\xi_c = \omega_E \omega_E$. If $\xi(t)$ remains below ξ_c , the purity merely oscillates during the interacting phase, at a frequency ω_E and with an amplitude controlled by $\omega_S/\omega_E(\xi/\xi_c)^2$, while it decays exponentially when $\xi(t)$ exceeds ξ_c .

We then noted that there also exists an upper bound on ξ below which the interaction behaves perturbatively, i.e. the dynamics is well approximated by a systematic expansion in the coupling strength ξ . This bound is given by eq. (3.4), and it is not directly related to ξ_c . Therefore, there is a subcritical, perturbative regime, as well as a supercritical, non-perturbative regime, but there also exists a supercritical, perturbative regime (as well as a mildly subcritical, non-perturbative regime). The four possibilities are sketched in the parameter space of fig. 5, and we sampled 8 points in that parameter space in order to investigate all possible behaviours. For simplicity, we assumed that the interaction instantaneously switches on and off. This makes a piecewise, fully analytical solution available, which we then expanded in different limits. Our results are summarised in table I. Although seemingly surprising, the formal validity of the perturbative approach in the supercritical regime was found to be restricted to the early stage of the dynamics. where the behaviour of the purity is dominated by rapid oscillations that perturbation theory is able to well reproduce. At late time however, the slow decay of the purity is not properly accounted for, hence perturbation theory breaks down due to secular effect. We thus concluded that *decoherence is always a non-perturbative phenomenon*, in the sense that it only takes place in the non-perturbative regime.

If the interaction is instantaneously switched off, the purity simply freezes to its value prior to the switch off, and recoherence never takes place. This is why we then considered the opposite limit where the time scale τ over which the interaction is turned on and off, is large. We developed a new, systematic adiabatic expansion, which consists in working in the field basis where the two oscillators would decouple if the coupling strength $\xi(t)$ were constant, and implement perturbation theory there. In that (so-called "adiabatic") basis, the interaction is mediated by $\dot{\xi}$ rather than ξ , hence it is indeed suppressed for slowly-varying coupling functions. At leading order, the setup tracks the vacuum state in the adiabatic basis, and our scheme reduces to the WKB expansion. It shows its full power at higher order where particle production occurs even in the adiabatic basis, and where non-adiabatic corrections are captured by the simple tools of standard perturbation theory. Regarding recoherence, we found that the system always fully recoheres (i.e. its purity asymptotes one at late time) at leading order in the adiabatic expansion, and in fact, at any finite order. We confirmed numerically that the late-time purity is indeed non-perturbative in τ^{-1} , and concluded that **decoherence is always a non-adiabatic phenomenon**.

We then characterised more precisely the conditions under which recoherence takes place in the subcritical regime. When $\tau \gg t_0$, where t_0 is the duration of the interacting phase, recoherence always occurs, since this regime is manifestly adiabatic. Otherwise, we found that there is still a lower bound for τ above which recoherence takes place, see eq. (4.33). In summary, the adiabatic condition reads

$$\tau \gg \min\left(t_0, \frac{\omega_{\rm S}}{\omega_{\rm E} - \omega_{\rm S}} t_0\right).$$
(6.1)

This determines when recoherence occurs, which was one of the main goals of this paper.

Recoherence can be interpreted as a backflow of information from the environment into the system, and as such, it is by essence a non-Markovian phenomenon. We thus went on to focus more closely on the relationship between recoherence and Markovianity. A trace-preserving quantum map is said to be Markovian if it satisfies the semi-group property and if it is completely positive (i.e. if it maps positive density matrices to positive density matrices only). Gaussian maps always satisfy the semi-group property, and the positivity condition reduces to requiring that the B matrix appearing in the transport equation is positive. We found that, in the family of toy models under consideration, the B matrix always possesses one positive and one negative eigenvalue. Therefore, although recoherence is in essence non-Markovian, the dynamics of the system is never Markovian, even when it decoheres.

We then proposed to measure the amount of non-Markovianity a given Gaussian map features by tracking the speed at which the state of the system deviates from one that evolves under a reference Markovian map. That reference map was obtained from the original map by switching off the negative eigenvalue of \boldsymbol{B} and setting it to zero. Since the distance between the states evolved with both maps was measured with the Bures distance, constructed from quantum fidelity, we dubbed this non-Markovian measure the "Bures velocity". In the subcritical regime, the purity oscillates, and the Bures velocity is larger in the recohering phase than in the decohering phase, in agreement with the fact that recoherence is a strongly non-Markovian effect. In the supercritical regime however, the Bures velocity increases as long as decoherence takes place, and decreases at late time if recoherence occurs. Therefore, there is no clear relationship between de/re-coherence and Bures velocity. Finally, we tried to construct the best Markovian approximation to a given map. We found that, in the decohering phase, there always exists a Markovian map (i.e. a positive \boldsymbol{B} matrix) such that the Bures velocity vanishes. However, that \boldsymbol{B} matrix explicitly depends on the quantum state of the system, hence it does not define a "map" in the formal sense. In the recohering regime, this is no longer possible, and the best Markovian approximation consists in taking B = 0, thus neglecting all non-unitary effects. The best Markovian approximation is nothing but the unitary approximation in that case. As a consequence, although the dynamics of the system is never Markovian, when decoherence takes place it can always be interpreted as resulting from a locally Markovian process. This is no longer true if recoherence occurs.

Let us conclude by mentioning that it remains to apply these findings to physical situations where recoherence is likely to occur, in particular in the cosmological context. Our results should allow us to assess when to expect recoherence to take place, which regimes can be described by an adiabatic expansion, and how to develop a Markovian approximation in the decohering regime. Finally, some of the technical tools developed in this work would be worth investigating further. In particular, the adiabatic expansion, which may be viewed as a WKB-like scheme for interacting systems, has the potential to unveil subtle non-adiabatic effects in a broader range of situations than those discussed here. Note that for explicitness, we implemented the expansion in the subcritical regime, but it can also be used to describe the supercritical regime, if properly matched at the critical-point crossings. This could be useful to better probe the cases where recoherence takes place in the supercritical regime. Finally, we proposed a new measure of non-Markovianity dubbed the Bures velocity, which we used to optimise the design of Markovian approximations. Such an optimisation problem often arises in the study of open quantum systems and we thus anticipate that the Bures velocity could have other applications.

ACKNOWLEDGMENTS

We thank Thomas Colas for very useful discussions.

Appendix A: The ISOSO limit

In this Appendix, we provide detailed formulas for the instantaneous switch on and switch off (ISOSO) limit studied in section IIIC. Inserting eqs. (3.29) and (3.31) into the matching condition (3.32), the \hat{b}_i operators can be expressed in terms of the \hat{a}_i operators as follows,

$$\hat{b}_{1} = \alpha_{1S}\hat{a}_{S} + \alpha_{1E}\hat{a}_{E} + \beta_{1S}\hat{a}_{S}^{\dagger} + \beta_{1E}\hat{a}_{E}^{\dagger}, \quad \hat{b}_{1}^{\dagger} = \alpha_{1S}^{*}\hat{a}_{S}^{\dagger} + \alpha_{1E}^{*}\hat{a}_{E}^{\dagger} + \beta_{1S}^{*}\hat{a}_{S} + \beta_{1E}^{*}\hat{a}_{E}, \\
\hat{b}_{2} = \alpha_{2S}\hat{a}_{S} + \alpha_{2E}\hat{a}_{E} + \beta_{2S}\hat{a}_{S}^{\dagger} + \beta_{2E}\hat{a}_{E}^{\dagger}, \quad \hat{b}_{2}^{\dagger} = \alpha_{2S}^{*}\hat{a}_{S}^{\dagger} + \alpha_{2E}^{*}\hat{a}_{E}^{\dagger} + \beta_{2S}^{*}\hat{a}_{S} + \beta_{2E}^{*}\hat{a}_{E},$$
(A1)

where

$$\begin{aligned} \alpha_{1\mathrm{S}} &= \frac{\cos\theta}{2} \left[\sqrt{\frac{|\omega_{1}|}{\omega_{\mathrm{S}}}} + (-i)^{\delta} \sqrt{\frac{\omega_{\mathrm{S}}}{|\omega_{1}|}} \right] e^{i\omega_{\mathrm{S}}t_{0}}, \quad \alpha_{1\mathrm{E}} &= -\frac{\sin\theta}{2} \left[\sqrt{\frac{|\omega_{1}|}{\omega_{\mathrm{E}}}} + (-i)^{\delta} \sqrt{\frac{\omega_{\mathrm{E}}}{|\omega_{1}|}} \right] e^{i\omega_{\mathrm{E}}t_{0}}, \\ \beta_{1\mathrm{S}} &= \frac{\cos\theta}{2} \left[\sqrt{\frac{|\omega_{1}|}{\omega_{\mathrm{S}}}} - (-i)^{\delta} \sqrt{\frac{\omega_{\mathrm{S}}}{|\omega_{1}|}} \right] e^{i\omega_{\mathrm{S}}t_{0}}, \quad \beta_{1\mathrm{S}} &= -\frac{\sin\theta}{2} \left[\sqrt{\frac{|\omega_{1}|}{\omega_{\mathrm{E}}}} - (-i)^{\delta} \sqrt{\frac{\omega_{\mathrm{E}}}{|\omega_{1}|}} \right] e^{i\omega_{\mathrm{E}}t_{0}}, \\ \alpha_{2\mathrm{S}} &= \frac{\sin\theta}{2} \left(\sqrt{\frac{\omega_{2}}{\omega_{\mathrm{S}}}} + \sqrt{\frac{\omega_{\mathrm{S}}}{\omega_{2}}} \right) e^{i\omega_{\mathrm{S}}t_{0}}, \quad \alpha_{2\mathrm{E}} &= -\frac{\sin\theta}{2} \left(\sqrt{\frac{\omega_{2}}{\omega_{\mathrm{E}}}} + \sqrt{\frac{\omega_{\mathrm{E}}}{\omega_{2}}} \right) e^{i\omega_{\mathrm{E}}t_{0}}, \\ \beta_{2\mathrm{S}} &= \frac{\cos\theta}{2} \left(\sqrt{\frac{\omega_{2}}{\omega_{\mathrm{S}}}} - \sqrt{\frac{\omega_{\mathrm{S}}}{\omega_{2}}} \right) e^{i\omega_{\mathrm{S}}t_{0}}, \quad \beta_{2\mathrm{E}} &= -\frac{\sin\theta}{2} \left(\sqrt{\frac{\omega_{2}}{\omega_{\mathrm{E}}}} - \sqrt{\frac{\omega_{\mathrm{E}}}{\omega_{2}}} \right) e^{i\omega_{\mathrm{E}}t_{0}}. \end{aligned}$$

$$(A2)$$

Here, we have written $\omega_1 = i^{\delta} |\omega_1|$, hence $\delta = 0$ if $\xi_0 \leq \xi_c$ (subcritical regime) and $\delta = 1$ if $\xi_0 > \xi_c$ (supercritical regime). This leads to the following two-point correlation function for the \hat{b}_i operators, when evaluated on the vacuum state

$$\langle \hat{b}_1 \hat{b}_1 \rangle = \frac{\cos^2(\theta)}{4} \left[\frac{|\omega_1|}{\omega_{\rm S}} - (-1)^{\delta} \frac{\omega_{\rm S}}{|\omega_1|} \right] + \frac{\sin^2(\theta)}{2} \left[\frac{|\omega_1|}{\omega_{\rm E}} - (-1)^{\delta} \frac{\omega_{\rm E}}{|\omega_1|} \right],\tag{A3}$$

$$\langle \hat{b}_1 \hat{b}_1^{\dagger} \rangle = \frac{1}{8} \left[4 \cos\left(\frac{\pi\delta}{2}\right) + \frac{|\omega_1|}{\omega_{\rm S}} + \frac{|\omega_1|}{\omega_{\rm E}} + \frac{\omega_{\rm S}}{|\omega_1|} + \frac{\omega_{\rm E}}{|\omega_1|} + \left(\frac{|\omega_1|}{\omega_{\rm S}} - \frac{|\omega_1|}{\omega_{\rm E}} + \frac{\omega_{\rm S}}{|\omega_1|} - \frac{|\omega_{\rm E}}{|\omega_1|}\right) \cos(2\theta) \right],$$

$$(A4)$$

$$\langle \hat{b}_1 \hat{b}_2 \rangle = \frac{\sin(2\theta)}{8} \left[\left(\sqrt{\frac{\omega_{\rm E}}{\omega_2}} - \sqrt{\frac{\omega_2}{\omega_{\rm E}}} \right) \left(\sqrt{\frac{|\omega_1|}{\omega_{\rm E}}} + (-i)^\delta \sqrt{\frac{\omega_{\rm E}}{|\omega_1|}} \right) + \left(\sqrt{\frac{\omega_2}{\omega_{\rm S}}} - \sqrt{\frac{\omega_{\rm S}}{\omega_2}} \right) \left(\sqrt{\frac{|\omega_1|}{\omega_{\rm S}}} + (-i)^\delta \sqrt{\frac{\omega_{\rm S}}{|\omega_1|}} \right) \right],$$
(A5)

$$\langle \hat{b}_1 \hat{b}_2^{\dagger} \rangle = \frac{\sin(2\theta)}{8} \left[\left(\sqrt{\frac{\omega_2}{\omega_{\rm S}}} + \sqrt{\frac{\omega_{\rm S}}{\omega_2}} \right) \left(\sqrt{\frac{|\omega_1|}{\omega_{\rm S}}} + (-i)^{\delta} \sqrt{\frac{\omega_{\rm S}}{|\omega_1|}} \right) - \left(\sqrt{\frac{\omega_2}{\omega_{\rm E}}} + \sqrt{\frac{\omega_{\rm E}}{\omega_2}} \right) \left(\sqrt{\frac{|\omega_1|}{\omega_{\rm E}}} + (-i)^{\delta} \sqrt{\frac{\omega_{\rm E}}{|\omega_1|}} \right) \right],$$
(A6)

$$\langle \hat{b}_{1}^{\dagger} \hat{b}_{1} \rangle = \frac{1}{8} \left[-4 \cos\left(\frac{\pi \delta}{2}\right) + \frac{|\omega_{1}|}{\omega_{\rm S}} + \frac{|\omega_{1}|}{\omega_{\rm E}} + \frac{\omega_{\rm S}}{|\omega_{1}|} + \frac{\omega_{\rm E}}{|\omega_{1}|} + \frac{\omega_{\rm E}}{|\omega_{1}|} + \left(\frac{|\omega_{1}|}{\omega_{\rm S}} - \frac{|\omega_{1}|}{\omega_{\rm E}} + \frac{\omega_{\rm S}}{|\omega_{1}|} - \frac{\omega_{\rm E}}{|\omega_{1}|}\right) \cos(2\theta) \right],$$

$$(A7)$$

$$\langle \hat{b}_1^{\dagger} \hat{b}_1^{\dagger} \rangle = \frac{\cos^2(\theta)}{4} \left[\frac{|\omega_1|}{\omega_{\rm S}} - (-1)^{\delta} \frac{\omega_{\rm S}}{|\omega_1|} \right] + \frac{\sin^2(\theta)}{2} \left[\frac{|\omega_1|}{\omega_{\rm E}} - (-1)^{\delta} \frac{\omega_{\rm E}}{|\omega_1|} \right],\tag{A8}$$

$$\langle \hat{b}_{1}^{\dagger} \hat{b}_{2} \rangle = \frac{\sin(2\theta)}{8} \left[\left(\sqrt{\frac{\omega_{\rm E}}{\omega_{2}}} - \sqrt{\frac{\omega_{2}}{\omega_{\rm E}}} \right) \left(\sqrt{\frac{|\omega_{1}|}{\omega_{\rm E}}} - i^{\delta} \sqrt{\frac{\omega_{\rm E}}{|\omega_{1}|}} \right) + \left(\sqrt{\frac{\omega_{2}}{\omega_{\rm S}}} - \sqrt{\frac{\omega_{\rm S}}{\omega_{2}}} \right) \left(\sqrt{\frac{|\omega_{1}|}{\omega_{\rm S}}} - i^{\delta} \sqrt{\frac{\omega_{\rm S}}{|\omega_{1}|}} \right) \right],$$

$$(A9)$$

$$\langle \hat{b}_{1}^{\dagger} \hat{b}_{2}^{\dagger} \rangle = \frac{\sin(2\theta)}{8} \left[\left(\sqrt{\frac{\omega_{\rm E}}{\omega_{2}}} + \sqrt{\frac{\omega_{2}}{\omega_{\rm E}}} \right) \left(i^{\delta} \sqrt{\frac{\omega_{\rm E}}{|\omega_{1}|}} - \sqrt{\frac{|\omega_{1}|}{\omega_{\rm E}}} \right) + \left(\sqrt{\frac{\omega_{2}}{\omega_{\rm S}}} + \sqrt{\frac{\omega_{\rm S}}{\omega_{2}}} \right) \left(\sqrt{\frac{|\omega_{1}|}{\omega_{\rm S}}} - i^{\delta} \sqrt{\frac{\omega_{\rm S}}{|\omega_{1}|}} \right) \right],$$

$$(A10)$$

$$\langle \hat{b}_2 \hat{b}_1 \rangle = \frac{\sin(2\theta)}{8} \left[\left(\sqrt{\frac{\omega_{\rm E}}{\omega_2}} + \sqrt{\frac{\omega_2}{\omega_{\rm E}}} \right) \left((-i)^\delta \sqrt{\frac{\omega_{\rm E}}{|\omega_1|}} - \sqrt{\frac{|\omega_1|}{\omega_{\rm E}}} \right) \right.$$

$$+ \left(\sqrt{\frac{\omega_2}{\omega_{\rm S}}} + \sqrt{\frac{\omega_{\rm S}}{\omega_2}} \right) \left(\sqrt{\frac{|\omega_1|}{\omega_{\rm S}}} - (-i)^\delta \sqrt{\frac{\omega_{\rm S}}{|\omega_1|}} \right) \right],$$
(A11)

$$\langle \hat{b}_2 \hat{b}_1^{\dagger} \rangle = \frac{\sin(2\theta)}{8} \left[\left(\sqrt{\frac{\omega_2}{\omega_{\rm S}}} + \sqrt{\frac{\omega_{\rm S}}{\omega_2}} \right) \left(\sqrt{\frac{|\omega_1|}{\omega_{\rm S}}} + i^{\delta} \sqrt{\frac{\omega_{\rm S}}{|\omega_1|}} \right) - \left(\sqrt{\frac{\omega_2}{\omega_{\rm E}}} + \sqrt{\frac{\omega_{\rm E}}{\omega_2}} \right) \left(\sqrt{\frac{|\omega_1|}{\omega_{\rm E}}} + i^{\delta} \sqrt{\frac{\omega_{\rm E}}{|\omega_1|}} \right) \right],$$
(A12)

$$\langle \hat{b}_2 \hat{b}_2 \rangle = \frac{\cos^2(\theta)}{4} \left(\frac{\omega_2}{\omega_{\rm E}} - \frac{\omega_{\rm E}}{\omega_2} \right) + \frac{\sin^2(\theta)}{4} \left(\frac{\omega_2}{\omega_{\rm S}} - \frac{\omega_{\rm S}}{\omega_2} \right),\tag{A13}$$

$$\langle \hat{b}_2 \hat{b}_2^{\dagger} \rangle = \frac{\cos^2(\theta)}{4} \left(\frac{\omega_2}{\omega_{\rm E}} + \frac{\omega_{\rm E}}{\omega_2} + 2 \right) + \frac{\sin^2(\theta)}{4} \left(\frac{\omega_2}{\omega_{\rm S}} + \frac{\omega_{\rm S}}{\omega_2} + 2 \right),\tag{A14}$$

$$\langle \hat{b}_{2}^{\dagger} \hat{b}_{1} \rangle = \frac{\sin(2\theta)}{8} \left[\left(\sqrt{\frac{\omega_{\rm E}}{\omega_{2}}} - \sqrt{\frac{\omega_{2}}{\omega_{\rm E}}} \right) \left(\sqrt{\frac{|\omega_{1}|}{\omega_{\rm E}}} - (-i)^{\delta} \sqrt{\frac{\omega_{\rm E}}{|\omega_{1}|}} \right) + \left(\sqrt{\frac{\omega_{2}}{\omega_{\rm S}}} - \sqrt{\frac{\omega_{\rm S}}{\omega_{2}}} \right) \left(\sqrt{\frac{|\omega_{1}|}{\omega_{\rm S}}} - (-i)^{\delta} \sqrt{\frac{\omega_{\rm S}}{|\omega_{1}|}} \right) \right],$$
(A15)

$$\langle \hat{b}_{2}^{\dagger} \hat{b}_{1}^{\dagger} \rangle = \frac{\sin(2\theta)}{8} \left[\left(\sqrt{\frac{\omega_{\rm E}}{\omega_{2}}} - \sqrt{\frac{\omega_{2}}{\omega_{\rm E}}} \right) \left(\sqrt{\frac{|\omega_{1}|}{\omega_{\rm E}}} + i^{\delta} \sqrt{\frac{\omega_{\rm E}}{|\omega_{1}|}} \right) + \left(\sqrt{\frac{\omega_{2}}{\omega_{\rm S}}} - \sqrt{\frac{\omega_{\rm S}}{\omega_{2}}} \right) \left(\sqrt{\frac{|\omega_{1}|}{\omega_{\rm S}}} + i^{\delta} \sqrt{\frac{\omega_{\rm S}}{|\omega_{1}|}} \right) \right],$$

$$\langle \hat{b}_{2}^{\dagger} \hat{b}_{2} \rangle = \frac{\cos^{2}(\theta)}{4} \left(\frac{\omega_{2}}{\omega_{\rm E}} + \frac{\omega_{\rm E}}{\omega_{2}} - 2 \right) + \frac{\sin^{2}(\theta)}{4} \left(\frac{\omega_{2}}{\omega_{\rm S}} + \frac{\omega_{\rm S}}{\omega_{2}} - 2 \right)$$

$$\langle \hat{b}_{2}^{\dagger} \hat{b}_{2}^{\dagger} \rangle = \frac{\cos^{2}(\theta)}{4} \left(\frac{\omega_{2}}{\omega_{\rm E}} - \frac{\omega_{\rm E}}{\omega_{2}} \right) + \frac{\sin^{2}(\theta)}{4} \left(\frac{\omega_{2}}{\omega_{\rm S}} - \frac{\omega_{\rm S}}{\omega_{2}} \right).$$

$$(A16)$$

This allows one to compute the two-point correlation functions of the position and momentum operators in the phase $-t_0 < t < t_0$, since from eq. (3.31) they are related to the ladder-operator correlation functions according to

$$\begin{split} \langle \hat{x}_{\mathrm{S}}(t)\hat{x}_{\mathrm{S}}(t)\rangle &= \frac{\cos^{2}(\theta)}{2|\omega_{1}|} \left(\langle \hat{b}_{1}\hat{b}_{1}^{\dagger} \rangle + \langle \hat{b}_{1}^{\dagger}\hat{b}_{1} \rangle + \langle \hat{b}_{1}^{2} \rangle e^{-i2\omega_{1}\Delta t} + \langle \hat{b}_{1}^{\dagger 2} \rangle e^{+i2\omega_{1}\Delta t} \right) \\ &+ \frac{\sin^{2}(\theta)}{2\omega_{2}} \left(\langle \hat{b}_{2}\hat{b}_{2}^{\dagger} \rangle + \langle \hat{b}_{2}^{\dagger}\hat{b}_{2} \rangle + \langle \hat{b}_{2}^{2} \rangle e^{-i2\omega_{2}\Delta t} + \langle \hat{b}_{2}^{\dagger 2} \rangle e^{+i2\omega_{2}\Delta t} \right) \\ &+ \frac{\sin(2\theta)}{4\sqrt{|\omega_{1}|\omega_{2}}} \left[\left(\langle \hat{b}_{1}^{\dagger}\hat{b}_{2} \rangle + \langle \hat{b}_{2}\hat{b}_{1}^{\dagger} \rangle \right) e^{-i(\omega_{2}-\omega_{1})\Delta t} + \left(\langle \hat{b}_{1}\hat{b}_{2}^{\dagger} \rangle + \langle \hat{b}_{2}^{\dagger}\hat{b}_{1} \rangle \right) e^{+i(\omega_{2}-\omega_{1})\Delta t} \right] \\ &+ \frac{\sin(2\theta)}{4\sqrt{|\omega_{1}|\omega_{2}}} \left[\left(\langle \hat{b}_{1}\hat{b}_{2} \rangle + \langle \hat{b}_{2}\hat{b}_{1} \rangle \right) e^{-i(\omega_{1}+\omega_{2})\Delta t} + \left(\langle \hat{b}_{1}^{\dagger}\hat{b}_{2}^{\dagger} \rangle + \langle \hat{b}_{2}^{\dagger}\hat{b}_{1}^{\dagger} \rangle \right) e^{+i(\omega_{1}+\omega_{2})\Delta t} \right], \end{split}$$

$$(A18)$$

$$\begin{split} \langle \hat{p}_{\mathrm{S}}(t)\hat{p}_{\mathrm{S}}(t)\rangle &= \frac{\cos^{2}(\theta)}{2}(-1)^{\delta}|\omega_{1}|\left(\langle \hat{b}_{1}\hat{b}_{1}^{\dagger}\rangle + \langle \hat{b}_{1}^{\dagger}\hat{b}_{1}\rangle - \langle \hat{b}_{1}^{2}\rangle e^{-i2\omega_{1}\Delta t} - \langle \hat{b}_{1}^{\dagger2}\rangle e^{+i2\omega_{1}\Delta t}\right) \\ &+ \frac{\sin^{2}(\theta)}{2}\omega_{2}\left(\langle \hat{b}_{2}\hat{b}_{2}^{\dagger}\rangle + \langle \hat{b}_{2}^{\dagger}\hat{b}_{2}\rangle - \langle \hat{b}_{2}^{2}\rangle e^{-i2\omega_{2}\Delta t} - \langle \hat{b}_{2}^{\dagger2}\rangle e^{+i2\omega_{2}\Delta t}\right) \\ &+ \frac{\sin(2\theta)}{4}i^{\delta}\sqrt{|\omega_{1}|\omega_{2}}\left[\left(\langle \hat{b}_{1}^{\dagger}\hat{b}_{2}\rangle + \langle \hat{b}_{2}\hat{b}_{1}^{\dagger}\rangle\right)e^{-i(\omega_{2}-\omega_{1})\Delta t} + \left(\langle \hat{b}_{1}\hat{b}_{2}^{\dagger}\rangle + \langle \hat{b}_{2}^{\dagger}\hat{b}_{1}\rangle\right)e^{+i(\omega_{2}-\omega_{1})\Delta t}\right] \\ &- \frac{\sin(2\theta)}{4}i^{\delta}\sqrt{|\omega_{1}|\omega_{2}}\left[\left(\langle \hat{b}_{1}\hat{b}_{2}\rangle + \langle \hat{b}_{2}\hat{b}_{1}\rangle\right)e^{-i(\omega_{1}+\omega_{2})\Delta t} + \left(\langle \hat{b}_{1}^{\dagger}\hat{b}_{2}^{\dagger}\rangle + \langle \hat{b}_{2}^{\dagger}\hat{b}_{1}^{\dagger}\rangle\right)e^{+i(\omega_{1}+\omega_{2})\Delta t}\right], \end{split}$$
(A19)

$$\begin{aligned} \langle \hat{x}_{\mathrm{S}}(t)\hat{p}_{\mathrm{S}}(t)\rangle &= i\frac{\cos^{2}(\theta)}{2}i^{\delta}\left(\langle \hat{b}_{1}\hat{b}_{1}^{\dagger}\rangle - \langle \hat{b}_{1}^{\dagger}\hat{b}_{1}\rangle - \langle \hat{b}_{1}^{2}\rangle e^{-i2\omega_{1}\Delta t} + \langle \hat{b}_{1}^{\dagger2}\rangle e^{+i2\omega_{1}\Delta t}\right) \\ &+ i\frac{\sin^{2}(\theta)}{2}\left(\langle \hat{b}_{2}\hat{b}_{2}^{\dagger}\rangle - \langle \hat{b}_{2}^{\dagger}\hat{b}_{2}\rangle - \langle \hat{b}_{2}^{2}\rangle e^{-i2\omega_{2}\Delta t} + \langle \hat{b}_{2}^{\dagger2}\rangle e^{+i2\omega_{2}\Delta t}\right) \\ &+ i\frac{\sin(2\theta)}{4\sqrt{|\omega_{1}|\omega_{2}}}\left[\left(\omega_{1}\langle \hat{b}_{2}\hat{b}_{1}^{\dagger}\rangle - \omega_{2}\langle \hat{b}_{1}^{\dagger}\hat{b}_{2}\rangle\right)e^{-i(\omega_{2}-\omega_{1})\Delta t} - \left(\omega_{1}\langle \hat{b}_{2}^{\dagger}\hat{b}_{1}\rangle - \omega_{2}\langle \hat{b}_{1}\hat{b}_{2}\rangle\right)e^{+i(\omega_{2}-\omega_{1})\Delta t}\right] \\ &- i\frac{\sin(2\theta)}{4\sqrt{|\omega_{1}|\omega_{2}}}\left[\left(\omega_{1}\langle \hat{b}_{2}\hat{b}_{1}\rangle + \omega_{2}\langle \hat{b}_{1}\hat{b}_{2}\rangle\right)e^{-i(\omega_{1}+\omega_{2})\Delta t} - \left(\omega_{1}\langle \hat{b}_{2}^{\dagger}\hat{b}_{1}^{\dagger}\rangle + \omega_{2}\langle \hat{b}_{1}^{\dagger}\hat{b}_{2}^{\dagger}\rangle\right)e^{+i(\omega_{1}+\omega_{2})\Delta t}\right], \end{aligned}$$

$$(A20)$$

where $\Delta t = t + t_0$.

Appendix B: Generalised Paley–Wiener theorem

Let us consider an integral of the form

$$\mathcal{I} = \int_{\varphi_{-}}^{\varphi_{+}} e^{iG(\varphi')} F(\varphi') \mathrm{d}\varphi', \qquad (B1)$$

where F and G are two analytic functions. We assume that G is monotonic and varies over φ scales much shorter than the one of F, while G' is as slow as F. Our goal is to perform an expansion of the integral \mathcal{I} in the ratio of these two φ scales. The situation is indeed analogous to the one discussed in section IV C, where F contains combinations of $\omega_1(t)$, $\omega_2(t)$, $\theta(t)$, $\dot{\omega}_1(t)$, $\dot{\omega}_2(t)$, $\dot{\theta}(t)$, hence varies over time scales of order τ , and G contains $W_i(t)$ for i = 1, 2, hence it varies over time scales ω_i^{-1} while $G' \propto \omega_i$ varies over time scales τ , see eq. (4.5).

We first perform a change of integration variable $\varphi \to G(\varphi)$ such that eq. (B1) takes the form

$$\int_{\varphi_{-}}^{\varphi_{+}} e^{i\varphi'} F(\varphi') \mathrm{d}\varphi' \,, \tag{B2}$$

where F has been redefined according to $F \to F/G'$ and is still a slow function, i.e. it varies over φ scales much larger than one. Then, we split the integral according to

$$\int_{\varphi_{-}}^{\varphi_{+}} e^{i\varphi'} F(\varphi') \mathrm{d}\varphi' = \sum_{\ell} \int_{\varphi_{\ell}}^{\varphi_{\ell+1}} e^{i\varphi'} F(\varphi') \mathrm{d}\varphi'$$
(B3)

where $\varphi_{\ell} = 2\ell\pi$. Within each interval, let us expand

$$F(\varphi') = \sum_{n=0}^{\infty} \frac{F^{(n)}(\varphi_{\ell})}{n!} \left(\varphi' - \varphi_{\ell}\right)^n, \qquad (B4)$$

hence

$$\int_{\varphi_{\ell}}^{\varphi_{\ell+1}} e^{i\varphi'} F(\varphi') \mathrm{d}\varphi' = \sum_{n=1}^{\infty} \frac{F^{(n)}(\varphi_{\ell})}{n!} \mathcal{I}_n$$
(B5)

where

$$\mathcal{I}_n = \int_0^{2\pi} \varphi^n e^{i\varphi} \mathrm{d}\varphi \,. \tag{B6}$$

Integrating by parts n times, one finds

$$\mathcal{I}_n = \sum_{k=1}^n (2\pi)^k \, i^{n-k-1} \frac{n!}{k!} \,. \tag{B7}$$

Therefore, one has

$$\int_{\varphi_{\ell}}^{\varphi_{\ell+1}} e^{i\varphi'} F(\varphi') \mathrm{d}\varphi' = \sum_{n=1}^{\infty} \sum_{k=1}^{n} \frac{(2\pi)^k}{k!} i^{n-k-1} F^{(n)}(\varphi_{\ell})$$
(B8)

$$=\sum_{k=1}^{\infty}\sum_{n=k}^{\infty}\frac{(2\pi)^{k}}{k!}i^{n-k-1}F^{(n)}(\varphi_{\ell}).$$
 (B9)

We would like to rewrite this as

$$\int_{\varphi_{\ell}}^{\varphi_{\ell+1}} H(\varphi') \mathrm{d}\varphi' = \sum_{k=0}^{\infty} H^{(k)}(\varphi_{\ell}) \int_{0}^{2\pi} \frac{(\varphi')^{k}}{k!} \mathrm{d}\varphi'$$
(B10)

$$=\sum_{k=0}^{\infty} H^{(k)}(\varphi_{\ell}) \frac{(2\pi)^{k+1}}{(k+1)!}$$
(B11)

$$=\sum_{k=1}^{\infty} H^{(k-1)}(\varphi_{\ell}) \frac{(2\pi)^k}{k!},$$
 (B12)

where H is a function to determine. By identifying the two expressions one can show that

$$H(\varphi) = -i\sum_{n=1}^{\infty} i^n F^{(n)}(\varphi)$$
(B13)

fulfils that condition, i.e. by deriving the above expression k-1 times one finds indeed that $G^{k-1}(\varphi) = \sum_{n=k}^{\infty} i^{n-k-1} F^{(n)}(\varphi)$. Combining the above results, we have shown that

$$\mathcal{I} = \int_{\varphi_{-}}^{\varphi_{+}} e^{i\varphi'} F(\varphi') \mathrm{d}\varphi' = \sum_{n=0}^{\infty} i^{n-1} \left[F^{(n)}(\varphi) - F^{(n)}(\varphi_{0}) \right].$$
(B14)

Let us now consider the case where $\varphi_{\pm} \to \pm \infty$. If F and all its derivative asymptote zero quickly enough, the above sum vanishes, and one finds $\int_{-\infty}^{+\infty} e^{i\varphi'}F(\varphi')d\varphi' = 0$. This is the case for the model considered in this work, since the interaction (2.23) is exponentially suppressed in the asymptotic past and future. Obviously, this does not mean \mathcal{I} strictly vanishes, but simply that it is a non-analytic function of the inverse φ scale of F. For instance, using the residue theorem, it is easy to see that

$$\int_{-\infty}^{\infty} \frac{e^{it/\epsilon}}{1+t^2} \mathrm{d}t = \pi e^{-\frac{1}{\epsilon}},\tag{B15}$$

which is indeed non-analytic around $\epsilon = 0$. It explains the exponential, non-perturbative behaviour encountered in fig. 13. This generalises the Paley–Wiener theorem [139] (originally derived for functions of compact support).

- N. D. Birrell and P. C. W. Davies, *Quantum Fields in Curved Space*. Cambridge University Press, Cambridge, 002, 1982, 10.1017/CBO9780511622632.
- [2] L. Grishchuk and Y. Sidorov, Squeezed quantum states of relic gravitons and primordial density fluctuations, Phys. Rev. D42 (1990) 3413–3421.
- [3] A. Albrecht, P. Ferreira, M. Joyce and T. Prokopec, Inflation and squeezed quantum states, Phys. Rev. D 50 (1994) 4807-4820, [astro-ph/9303001].
- [4] J. Martin, Inflationary perturbations: The Cosmological Schwinger effect, Lect. Notes Phys. 738 (2008) 193-241, [0704.3540].
- [5] J. Grain and V. Vennin, Canonical transformations and squeezing formalism in cosmology, JCAP 02 (2020) 022, [1910.01916].
- [6] T. Colas, J. Grain and V. Vennin, Four-mode squeezed states: two-field quantum systems and the symplectic group Sp(4, R), The European Physical Journal C 82 (Jan., 2022).
- [7] PLANCK collaboration, Y. Akrami et al., Planck 2018 results. X. Constraints on inflation, Astron. Astrophys. 641 (2020) A10, [1807.06211].
- [8] PLANCK collaboration, Y. Akrami et al., Planck 2018 results. IX. Constraints on primordial non-Gaussianity, Astron. Astrophys. 641 (2020) A9, [1905.05697].
- [9] EBOSS collaboration, M. Rezaie et al., Primordial non-Gaussianity from the completed SDSS-IV extended Baryon Oscillation Spectroscopic Survey – I: Catalogue preparation and systematic mitigation, Mon. Not. Roy. Astron. Soc. 506 (2021) 3439–3454, [2106.13724].
- [10] DES collaboration, C. Doux et al., Dark energy survey year 3 results: cosmological constraints from the analysis of cosmic shear in harmonic space, Mon. Not. Roy. Astron. Soc. 515 (2022) 1942–1972, [2203.07128].
- D. Polarski and A. A. Starobinsky, Semiclassicality and decoherence of cosmological perturbations, Classical and Quantum Gravity 13 (Mar., 1996) 377–391.
- [12] C. Kiefer, D. Polarski and A. A. Starobinsky, Quantum-to-classical transition for fluctuations in the early universe, International Journal of Modern Physics D 07 (June, 1998) 455–462.
- [13] C. Kiefer and D. Polarski, Why do cosmological perturbations look classical to us?, Adv. Sci. Lett. 2 (2009) 164–173, [0810.0087].
- [14] C. Kiefer, I. Lohmar, D. Polarski and A. A. Starobinsky, Pointer states for primordial fluctuations in inflationary cosmology, Class. Quant. Grav. 24 (2007) 1699–1718, [astro-ph/0610700].
- [15] D. Sudarsky, Shortcomings in the understanding of why cosmological perturbations look classical, International Journal of Modern Physics D 20 (Apr., 2011) 509–552.
- [16] C. P. Burgess, R. Holman, G. Tasinato and M. Williams, EFT Beyond the Horizon: Stochastic Inflation and How Primordial Quantum Fluctuations Go Classical, JHEP 03 (2015) 090, [1408.5002].
- [17] J. Martin and V. Vennin, Quantum discord of cosmic inflation: Can we show that cmb anisotropies are of quantum-mechanical origin?, Physical Review D 93 (Jan., 2016).
- [18] J. Martin, A. Micheli and V. Vennin, Discord and decoherence, Journal of Cosmology and Astroparticle Physics 2022 (Apr., 2022) 051.
- [19] S. M. Chandran, K. Rajeev and S. Shankaranarayanan, Real-space quantum-to-classical transition of time dependent background fluctuations, Physical Review D 109 (Jan., 2024).
- [20] D. Campo and R. Parentani, Inflationary spectra and violations of bell inequalities, Physical

Review D **74** (July, 2006).

- [21] J. Maldacena, A model with cosmological bell inequalities, Fortschritte der Physik 64 (Dec., 2015) 10–23.
- [22] J. Martin and V. Vennin, Bell inequalities for continuous-variable systems in generic squeezed states, Physical Review A 93 (June, 2016).
- [23] S. Choudhury, S. Panda and R. Singh, Bell violation in the sky, The European Physical Journal C 77 (Jan., 2017).
- [24] S. Choudhury, S. Panda and R. Singh, Bell violation in primordial cosmology, Universe 3 (Feb., 2017) 13.
- [25] J. Martin and V. Vennin, Obstructions to bell cmb experiments, Physical Review D 96 (Sept., 2017).
- [26] K. Ando and V. Vennin, Bipartite temporal bell inequalities for two-mode squeezed states, Physical Review A 102 (Nov., 2020).
- [27] D. Green and R. A. Porto, Signals of a Quantum Universe, Phys. Rev. Lett. 124 (2020) 251302, [2001.09149].
- [28] L. Espinosa-Portalés and V. Vennin, Real-space bell inequalities in de sitter, Journal of Cosmology and Astroparticle Physics 2022 (July, 2022) 037.
- [29] P. Tejerina-Pérez, D. Bertacca and R. Jimenez, An entangled universe, 2403.15742.
- [30] C. M. Sou, J. Wang and Y. Wang, Cosmological bell tests with decoherence effects, Journal of Cosmology and Astroparticle Physics 2024 (Oct., 2024) 084.
- [31] W. H. Zurek, Pointer Basis of Quantum Apparatus: Into What Mixture Does the Wave Packet Collapse?, Phys. Rev. D 24 (1981) 1516–1525.
- [32] W. H. Zurek, Environment induced superselection rules, Phys. Rev. D 26 (1982) 1862–1880.
- [33] E. Joos and H. Zeh, The Emergence of classical properties through interaction with the environment, Z. Phys. B **59** (1985) 223–243.
- [34] J. Martin and V. Vennin, Observational constraints on quantum decoherence during inflation, JCAP 05 (2018) 063, [1801.09949].
- [35] J. Martin and V. Vennin, Non Gaussianities from Quantum Decoherence during Inflation, JCAP 06 (2018) 037, [1805.05609].
- [36] A. Daddi Hammou and N. Bartolo, Cosmic decoherence: primordial power spectra and non-Gaussianities, JCAP 04 (2023) 055, [2211.07598].
- [37] F. Lopez and N. Bartolo, Quantum signatures and decoherence during inflation from deep subhorizon perturbations, 2503.23150.
- [38] R. H. Brandenberger, R. Laflamme and M. Mijic, Classical Perturbations From Decoherence of Quantum Fluctuations in the Inflationary Universe, Mod. Phys. Lett. A 5 (1990) 2311–2318.
- [39] A. O. Barvinsky, A. Y. Kamenshchik, C. Kiefer and I. V. Mishakov, Decoherence in quantum cosmology at the onset of inflation, Nucl. Phys. B 551 (1999) 374–396.
- [40] F. C. Lombardo, Influence functional approach to decoherence during inflation, Braz. J. Phys. 35 (2005) 391–396, [gr-qc/0412069].
- [41] F. C. Lombardo and D. Lopez Nacir, Decoherence during inflation: The Generation of classical inhomogeneities, Phys. Rev. D 72 (2005) 063506, [gr-qc/0506051].
- [42] P. Martineau, On the decoherence of primordial fluctuations during inflation, Class. Quant. Grav. 24 (2007) 5817–5834, [astro-ph/0601134].
- [43] T. Prokopec and G. I. Rigopoulos, Decoherence from Isocurvature perturbations in Inflation, JCAP 11 (2007) 029, [astro-ph/0612067].
- [44] C. P. Burgess, R. Holman and D. Hoover, Decoherence of inflationary primordial fluctuations, Phys. Rev. D 77 (2008) 063534, [astro-ph/0601646].
- [45] J. W. Sharman and G. D. Moore, Decoherence due to the Horizon after Inflation, JCAP 11 (2007) 020, [0708.3353].

- [46] D. Campo and R. Parentani, Decoherence and entropy of primordial fluctuations. I: Formalism and interpretation, Phys. Rev. D 78 (2008) 065044, [0805.0548].
- [47] E. Nelson, Quantum Decoherence During Inflation from Gravitational Nonlinearities, JCAP 03 (2016) 022, [1601.03734].
- [48] C. P. Burgess, R. Holman, G. Kaplanek, J. Martin and V. Vennin, *Minimal decoherence from inflation*, JCAP 07 (2023) 022, [2211.11046].
- [49] S. Ning, C. M. Sou and Y. Wang, On the decoherence of primordial gravitons, JHEP 06 (2023) 101, [2305.08071].
- [50] T. Colas, J. Grain and V. Vennin, Quantum recoherence in the early universe, EPL 142 (2023) 69002, [2212.09486].
- [51] T. Colas, J. Grain and V. Vennin, Benchmarking the cosmological master equations, Eur. Phys. J. C 82 (2022) 1085, [2209.01929].
- [52] T. Colas, C. de Rham and G. Kaplanek, Decoherence out of fire: purity loss in expanding and contracting universes, JCAP 05 (2024) 025, [2401.02832].
- [53] C. P. Burgess, T. Colas, R. Holman, G. Kaplanek and V. Vennin, Cosmic purity lost: perturbative and resummed late-time inflationary decoherence, JCAP 08 (2024) 042, [2403.12240].
- [54] T. Colas, J. Grain, G. Kaplanek and V. Vennin, In-in formalism for the entropy of quantum fields in curved spacetimes, JCAP 08 (2024) 047, [2406.17856].
- [55] A. Achucarro, J.-O. Gong, S. Hardeman, G. A. Palma and S. P. Patil, Features of heavy physics in the CMB power spectrum, JCAP 01 (2011) 030, [1010.3693].
- [56] S. Cespedes, V. Atal and G. A. Palma, On the importance of heavy fields during inflation, JCAP 05 (2012) 008, [1201.4848].
- [57] A. Achucarro, J.-O. Gong, S. Hardeman, G. A. Palma and S. P. Patil, Effective theories of single field inflation when heavy fields matter, JHEP 05 (2012) 066, [1201.6342].
- [58] V. Assassi, D. Baumann, D. Green and L. McAllister, *Planck-Suppressed Operators*, *JCAP* 01 (2014) 033, [1304.5226].
- [59] X. Tong, Y. Wang and S. Zhou, On the Effective Field Theory for Quasi-Single Field Inflation, JCAP 11 (2017) 045, [1708.01709].
- [60] G. Shiu and J. Xu, Effective Field Theory and Decoupling in Multi-field Inflation: An Illustrative Case Study, Phys. Rev. D 84 (2011) 103509, [1108.0981].
- [61] L. Pinol, Multifield inflation beyond $N_{\text{field}} = 2$: non-Gaussianities and single-field effective theory, JCAP 04 (2021) 002, [2011.05930].
- [62] L. Pinol, S. Aoki, S. Renaux-Petel and M. Yamaguchi, Inflationary flavor oscillations and the cosmic spectroscopy, Phys. Rev. D 107 (2023) L021301, [2112.05710].
- [63] S. Jazayeri and S. Renaux-Petel, Cosmological bootstrap in slow motion, JHEP 12 (2022) 137, [2205.10340].
- [64] N. Turok, String Driven Inflation, Phys. Rev. Lett. 60 (1988) 549.
- [65] T. Damour and A. Vilenkin, String theory and inflation, Phys. Rev. D 53 (1996) 2981-2989, [hep-th/9503149].
- [66] S. Kachru, R. Kallosh, A. D. Linde, J. M. Maldacena, L. P. McAllister and S. P. Trivedi, Towards inflation in string theory, JCAP 10 (2003) 013, [hep-th/0308055].
- [67] A. Krause and E. Pajer, Chasing brane inflation in string-theory, JCAP 07 (2008) 023, [0705.4682].
- [68] X. Chen and Y. Wang, Quasi-Single Field Inflation and Non-Gaussianities, JCAP 04 (2010) 027, [0911.3380].
- [69] S. Pi and M. Sasaki, Curvature Perturbation Spectrum in Two-field Inflation with a Turning Trajectory, JCAP 10 (2012) 051, [1205.0161].
- [70] X. Chen and Y. Wang, Quasi-Single Field Inflation with Large Mass, JCAP 09 (2012) 021, [1205.0160].

- [71] A. J. Tolley and M. Wyman, The Gelaton Scenario: Equilateral non-Gaussianity from multi-field dynamics, Phys. Rev. D 81 (2010) 043502, [0910.1853].
- [72] D. Baumann and L. McAllister, Inflation and String Theory. Cambridge Monographs on Mathematical Physics. Cambridge University Press, 5, 2015, 10.1017/CBO9781316105733.
- [73] C. P. Burgess, T. Colas, R. Holman and G. Kaplanek, Does decoherence violate decoupling?, JHEP 02 (2025) 204, [2411.09000].
- [74] H. P. Breuer and F. Petruccione, The theory of Open Quantum Systems. Oxford University Press, 2002, 10.1093/acprof:oso/9780199213900.001.0001.
- [75] E. A. Calzetta and B.-L. B. Hu, Nonequilibrium Quantum Field Theory. Cambridge Monographs on Mathematical Physics. Cambridge University Press, Sept., 2008, 10.1017/CBO9780511535123.
- [76] D. Boyanovsky, Effective Field Theory out of Equilibrium: Brownian quantum fields, New J. Phys. 17 (2015) 063017, [1503.00156].
- [77] C. P. Burgess and G. Kaplanek, Gravity, Horizons and Open EFTs, 2212.09157.
- [78] C. P. Burgess, Introduction to Effective Field Theory. Cambridge University Press, Dec., 2020, 10.1017/9781139048040.
- [79] T. Colas, Open Effective Field Theories for primordial cosmology : dissipation, decoherence and late-time resummation of cosmological inhomogeneities. PhD thesis, Institut d'astrophysique spatiale, France, AstroParticule et Cosmologie, France, APC, Paris, 2023.
- [80] S. A. Salcedo, T. Colas and E. Pajer, The open effective field theory of inflation, JHEP 10 (2024) 248, [2404.15416].
- [81] S. A. Salcedo, T. Colas and E. Pajer, An Open Effective Field Theory for light in a medium, JHEP 03 (2025) 138, [2412.12299].
- [82] M. Fukuma, Y. Sakatani and S. Sugishita, Master equation for the Unruh-DeWitt detector and the universal relaxation time in de Sitter space, Phys. Rev. D 89 (2014) 064024, [1305.0256].
- [83] D. Boyanovsky, Effective field theory during inflation. II. Stochastic dynamics and power spectrum suppression, Phys. Rev. D 93 (2016) 043501, [1511.06649].
- [84] D. Boyanovsky, Effective field theory during inflation: Reduced density matrix and its quantum master equation, Phys. Rev. D 92 (2015) 023527, [1506.07395].
- [85] C. P. Burgess, R. Holman and G. Tasinato, Open EFTs, IR effects \& late-time resummations: systematic corrections in stochastic inflation, JHEP 01 (2016) 153, [1512.00169].
- [86] T. J. Hollowood and J. I. McDonald, Decoherence, discord and the quantum master equation for cosmological perturbations, Phys. Rev. D 95 (2017) 103521, [1701.02235].
- [87] S. Shandera, N. Agarwal and A. Kamal, Open quantum cosmological system, Phys. Rev. D 98 (2018) 083535, [1708.00493].
- [88] S. Choudhury and S. Panda, Quantum entanglement in de Sitter space from stringy axion: An analysis using α vacua, Nucl. Phys. B 943 (2019) 114606, [1712.08299].
- [89] S. Choudhury and S. Panda, Cosmological Spectrum of Two-Point Correlation Function from Vacuum Fluctuation of Stringy Axion Field in De Sitter Space: A Study of the Role of Quantum Entanglement, Universe 6 (2020) 79, [1809.02905].
- [90] D. Boyanovsky, Imprint of entanglement entropy in the power spectrum of inflationary fluctuations, Phys. Rev. D 98 (2018) 023515, [1804.07967].
- [91] S. Brahma, O. Alaryani and R. Brandenberger, Entanglement entropy of cosmological perturbations, Phys. Rev. D 102 (2020) 043529, [2005.09688].
- [92] M. Rai and D. Boyanovsky, Origin of entropy of gravitationally produced dark matter: The entanglement entropy, Phys. Rev. D 102 (2020) 063532, [2007.09196].
- [93] J. Martin and V. Vennin, Real-space entanglement of quantum fields, Phys. Rev. D 104 (2021) 085012, [2106.14575].
- [94] J. Martin and V. Vennin, Real-space entanglement in the Cosmic Microwave Background, JCAP 10 (2021) 036, [2106.15100].

- [95] S. Banerjee, S. Choudhury, S. Chowdhury, J. Knaute, S. Panda and K. Shirish, Thermalization in quenched open quantum cosmology, Nucl. Phys. B 996 (2023) 116368, [2104.10692].
- [96] S. Brahma, A. Berera and J. Calderón-Figueroa, Quantum corrections to the primordial tensor spectrum: open EFTs & Markovian decoupling of UV modes, JHEP 08 (2022) 225, [2206.05797].
- [97] S. Brahma, J. Calderón-Figueroa, M. Hassan and X. Mi, Momentum-space entanglement entropy in de Sitter spacetime, Phys. Rev. D 108 (2023) 043522, [2302.13894].
- [98] S. Brahma, A. Berera and J. Calderón-Figueroa, Universal signature of quantum entanglement across cosmological distances, Class. Quant. Grav. 39 (2022) 245002, [2107.06910].
- [99] R. Alicki, G. Barenboim and A. Jenkins, The irreversible relaxation of inflation, 2307.04803.
- [100] R. Alicki, G. Barenboim and A. Jenkins, Quantum thermodynamics of de Sitter space, Phys. Rev. D 108 (2023) 123530, [2307.04800].
- [101] P. Creminelli, S. Kumar, B. Salehian and L. Santoni, Dissipative inflation via scalar production, JCAP 08 (2023) 076, [2305.07695].
- [102] A. Bhattacharyya, S. Brahma, S. S. Haque, J. S. Lund and A. Paul, The early universe as an open quantum system: complexity and decoherence, JHEP 05 (2024) 058, [2401.12134].
- [103] C. Anastopoulos and B. L. Hu, A master equation for gravitational decoherence: probing the textures of spacetime, Classical and Quantum Gravity 30 (July, 2013) 165007.
- [104] C. Burrage, C. Käding, P. Millington and J. Minář, Open quantum dynamics induced by light scalar fields, Phys. Rev. D 100 (2019) 076003, [1812.08760].
- [105] C. Cheung, J. Liu and G. N. Remmen, Proof of the Weak Gravity Conjecture from Black Hole Entropy, JHEP 10 (2018) 004, [1801.08546].
- [106] G. Kaplanek and C. P. Burgess, Hot Accelerated Qubits: Decoherence, Thermalization, Secular Growth and Reliable Late-time Predictions, JHEP 03 (2020) 008, [1912.12951].
- [107] S. Akhtar, S. Choudhury, S. Chowdhury, D. Goswami, S. Panda and A. Swain, Open Quantum Entanglement: A study of two atomic system in static patch of de Sitter space, Eur. Phys. J. C 80 (2020) 748, [1908.09929].
- [108] G. Kaplanek and C. P. Burgess, Hot Cosmic Qubits: Late-Time de Sitter Evolution and Critical Slowing Down, JHEP 02 (2020) 053, [1912.12955].
- [109] G. Kaplanek and C. P. Burgess, Qubits on the Horizon: Decoherence and Thermalization near Black Holes, JHEP 01 (2021) 098, [2007.05984].
- [110] G. Kaplanek, C. P. Burgess and R. Holman, *Qubit heating near a hotspot*, *JHEP* 08 (2021) 132, [2106.10803].
- [111] C. P. Burgess, R. Holman and G. Kaplanek, Quantum Hotspots: Mean Fields, Open EFTs, Nonlocality and Decoherence Near Black Holes, Fortsch. Phys. 70 (2022) 2200019, [2106.10804].
- [112] G. Kaplanek and E. Tjoa, Effective master equations for two accelerated qubits, Phys. Rev. A 107 (2023) 012208, [2207.13750].
- [113] S. Cao and D. Boyanovsky, Nonequilibrium dynamics of axionlike particles: The quantum master equation, Phys. Rev. D 107 (2023) 063518, [2212.05161].
- [114] S. Chaykov, N. Agarwal, S. Bahrami and R. Holman, Loop corrections in Minkowski spacetime away from equilibrium. Part II. Finite-time results, JHEP 02 (2023) 094, [2206.11289].
- [115] S. Prudhoe and S. Shandera, Classifying the non-time-local and entangling dynamics of an open qubit system, JHEP 02 (2023) 007, [2201.07080].
- [116] C. Käding and M. Pitschmann, Density Matrix Formalism for Interacting Quantum Fields, Universe 8 (2022) 601, [2210.06991].
- [117] C. Käding, M. Pitschmann and C. Voith, Dilaton-induced open quantum dynamics, Eur. Phys. J. C 83 (2023) 767, [2306.10896].
- [118] B. Bowen, N. Agarwal and A. Kamal, Open system dynamics in interacting quantum field theories, 2403.18907.
- [119] A. Belfiglio, O. Luongo, S. Mancini and S. Tomasi, Entanglement entropy in quantum black holes,

Class. Quant. Grav. 42 (2025) 035006, [2404.00715].

- [120] H.-T. Cho and B.-L. Hu, Non-markovian quantum master and fokker-planck equation for gravitational systems and gravitational decoherence, 2504.11991.
- [121] S. Winitzki, Cosmological particle production and the precision of the WKB approximation, Phys. Rev. D 72 (2005) 104011, [gr-qc/0510001].
- [122] J. Grain and A. Barrau, A WKB approach to scalar fields dynamics in curved space-time, Nucl. Phys. B 742 (2006) 253-274, [hep-th/0603042].
- [123] J. Grain and A. Barrau, Semi-classical scalar propagators in curved backgrounds: Formalism and ambiguities, Phys. Rev. D 76 (2007) 084009, [0705.4393].
- [124] J. Martin and D. J. Schwarz, WKB approximation for inflationary cosmological perturbations, Phys. Rev. D 67 (2003) 083512, [astro-ph/0210090].
- [125] R. Casadio, F. Finelli, M. Luzzi and G. Venturi, Improved WKB analysis of cosmological perturbations, Phys. Rev. D 71 (2005) 043517, [gr-qc/0410092].
- [126] R. Casadio, F. Finelli, M. Luzzi and G. Venturi, Improved WKB analysis of slow-roll inflation, Phys. Rev. D 72 (2005) 103516, [gr-qc/0510103].
- [127] L. Parker and S. A. Fulling, Adiabatic regularization of the energy-momentum tensor of a quantized field in homogeneous spaces, Phys. Rev. D 9 (Jan, 1974) 341–354.
- [128] S. Fulling and L. Parker, Renormalization in the theory of a quantized scalar field interacting with a robertson-walker spacetime, Annals of Physics 87 (1974) 176–204.
- [129] T. S. Bunch, Adiabatic regularisation for scalar fields with arbitrary coupling to the scalar curvature, Journal of Physics A: Mathematical and General 13 (apr, 1980) 1297.
- [130] P. R. Anderson and L. Parker, Adiabatic regularization in closed robertson-walker universes, Phys. Rev. D 36 (Nov, 1987) 2963–2969.
- [131] C. Animali, P. Conzinu and G. Marozzi, On adiabatic renormalization with a physically motivated infrared cut-off, JCAP 05 (2022) 026, [2201.05602].
- [132] A. Serafini, F. Illuminati and S. D. Siena, Symplectic invariants, entropic measures and correlations of gaussian states, Journal of Physics B: Atomic, Molecular and Optical Physics 37 (dec, 2003) L21.
- [133] J. Martin, A. Micheli and V. Vennin, Comparing quantumness criteria, Europhysics Letters 142 (mar, 2023) 18001.
- [134] A. Rényi, On measures of entropy and information, in Proceedings of the fourth Berkeley symposium on mathematical statistics and probability, volume 1: contributions to the theory of statistics, vol. 4, pp. 547–562, University of California Press, 1961.
- [135] J. Kudler-Flam, Rényi Mutual Information in Quantum Field Theory, Phys. Rev. Lett. 130 (2023) 021603, [2211.01392].
- [136] J. Kudler-Flam, L. Nie and A. Vijay, Rényi mutual information in quantum field theory, tensor networks, and gravity, JHEP 06 (2024) 195, [2308.08600].
- [137] A. Serafini, Quantum continuous variables: a primer of theoretical methods. CRC press, 2017.
- [138] T. Colas, J. Grain and V. Vennin, Benchmarking the cosmological master equations, The European Physical Journal C 82 (Dec., 2022).
- [139] P. R. and W. N., Fourier Transforms in the Complex Domain, vol. XIX. American Mathematical Society Colloquium Publications, 1934.
- [140] H.-P. Breuer, E.-M. Laine and J. Piilo, Measure for the degree of non-markovian behavior of quantum processes in open systems, Phys. Rev. Lett. 103 (Nov, 2009) 210401.
- [141] R. Vasile, S. Maniscalco, M. G. A. Paris, H.-P. Breuer and J. Piilo, Quantifying non-markovianity of continuous-variable gaussian dynamical maps, Phys. Rev. A 84 (Nov, 2011) 052118.
- [142] S. Hesabi and D. Afshar, Non-markovianity measure of gaussian channels based on fidelity of teleportation, Physics Letters A 410 (2021) 127482.
- [143] G. Torre, W. Roga and F. Illuminati, Non-markovianity of gaussian channels, Phys. Rev. Lett.

115 (Aug, 2015) 070401.

- [144] L. A. M. Souza, H. S. Dhar, M. N. Bera, P. Liuzzo-Scorpo and G. Adesso, Gaussian interferometric power as a measure of continuous-variable non-markovianity, Phys. Rev. A 92 (Nov, 2015) 052122.
- [145] M. Frigerio, S. Hesabi, D. Afshar and M. G. A. Paris, Exploiting gaussian steering to probe non-markovianity due to the interaction with a structured environment, Phys. Rev. A 104 (Nov, 2021) 052203.
- [146] Ångel Rivas, S. F. Huelga and M. B. Plenio, Quantum non-markovianity: characterization, quantification and detection, Reports on Progress in Physics 77 (aug, 2014) 094001.
- [147] G. Lindblad, Cloning the quantum oscillator, Journal of Physics A: Mathematical and General 33 (jul, 2000) 5059.
- [148] G. Torre, W. Roga and F. Illuminati, Non-Markovianity of Gaussian Channels, Phys. Rev. Lett. 115 (Aug., 2015) 070401, [1504.00671].
- [149] H. Scutaru, Fidelity for displaced squeezed thermal states and the oscillator semigroup, Journal of Physics A Mathematical General 31 (Apr., 1998) 3659–3663, [quant-ph/9708013].
- [150] G. Amato, H.-P. Breuer and B. Vacchini, Generalized trace distance approach to quantum non-Markovianity and detection of initial correlations, Phys. Rev. A 98 (July, 2018) 012120, [1804.06445].
- [151] S. Campbell, M. Popovic, D. Tamascelli and B. Vacchini, Precursors of non-Markovianity, New Journal of Physics 21 (May, 2019) 053036, [1902.03156].