Title

Examining Technology Perspectives of Older Adults with Mild Cognitive Impairment: A Scoping Review

Abstract

Mild cognitive impairment (MCI) may affect up to 20% of people over 65. Global incidence of MCI is increasing, and technology is being explored for early intervention. Theories of technology adoption predict useful and easy-to-use solutions will have higher rates of adoption; however, these models do not specifically consider older people with cognitive impairments, or unique human-computer interaction challenges posed by MCI. Older people with MCI's opinions about technology solutions were extracted from 83 articles, published between Jan 2014 and May 2024, and found in nine databases. Inductive, thematic analysis of feedback Identified five themes (i) purpose and need, (ii) solution design and ease of use, (iii) self-impression, (iv) lifestyle, and (v) interaction modality. Solutions are perceived as useful, even though gaps in functional support exist, however, they are not perceived as entirely easy to use, due to issues related to ease of use and user experience. Devices which are light, portable, common and have large screens, are preferred, as is multimodal interaction, in particular speech, visual/text and touch. This review recommends future work to (i) improve personalisation, (ii) better understand interaction preferences and effectiveness, (iii) enable options for multimodal interaction, and (iv) more seamlessly integrate solutions into users' lifestyles.

Keywords: Mild Cognitive Impairment (MCI), Technology Adoption, Multimodal, Interaction, Preference, Usability

Word count of abstract (excluding keywords) = 200

Author details (see next page)

Word count of article (excluding title, abstract, keywords, author details, tables, figures, references, appendix) = 8532

Author details

Snezna Bizilj Schmidt is a PhD candidate in the School of Information Technology & Systems at the Faculty of Science & Technology, University of Canberra, Bruce, Australian Capital Territory, Australia. <u>snezna.schmidt@canberra.edu.au</u> (corresponding author) ORCID ID: https://orcid.org/0009-0004-2415-1206

Stephen Isbel, HScD, MOT, MHA, BAppSc (OT), GCTE, is Professor, Occupational Therapy, School of Exercise and Rehabilitation Sciences, Faculty of Health, and Theme Lead (Innovative Care Models), Centre for Ageing Research and Translation, Faculty of Health, University of Canberra, Bruce, Australian Capital Territory, Australia. ORCID ID: https://orcid.org/0000-0001-5355-3205

Blooma John, PhD is an Associate Professor and Capability Lead in the School of Information Technology & Systems, Faculty of Science & Technology, University of Canberra, Bruce, Australian Capital Territory, Australia.

ORCID ID: https://orcid.org/0000-0001-6725-6025

Ram Subramanian, PhD, is an Associate Professor in the School of Information Technology & Systems, Faculty of Science & Technology, University of Canberra, Bruce, Australian Capital Territory, Australia.

ORCID ID: https://orcid.org/0000-0001-9441-7074

Nathan M. D'Cunha, PhD (Health), BHumNutr (Hons), is Associate Professor, Human Nutrition, School of Exercise and Rehabilitation Sciences, Faculty of Health, and Theme Lead (Dementia and Cognition), Centre for Ageing Research and Translation, Faculty of Health, University of Canberra, Bruce, Australian Capital Territory, Australia. ORCID ID: https://orcid.org/0000-0002-4616-9931

1. Introduction

Mild cognitive impairment (MCI) affects a person's memory or how they think, feel or behave. It is not a normal part of aging but up to 20% of people over 65 may be affected, and up to 15% of these may progress to dementia (*Dementia Australia*, 2024; *Health Resource Directory*, 2024). Historically, MCI was deemed as a decline in a person's memory, but the criteria and definition of MCI has expanded with more research to include other cognitive domain deficits and affective attributes (Anderson, 2019; Díaz-Mardomingo et al., 2017; Polcher et al., 2022). People with MCI may forget things more frequently, lose items more often, struggle to remember words or have problems with language, have trouble making decisions or following instructions, lose their train of thought, have new difficulties regulating emotions, behave more impulsively, have trouble with visual perception, experience physical changes, or be less able to follow daily routines (*Dementia Australia*, 2024). Given that visual, perceptual, cognitive and behavioural function is needed for human-computer interaction (HCI), the limitations associated with MCI create challenges for HCI, but these can be managed by considered design of technology solutions.

The global prevalence of MCI is increasing and adding stress to both health and aged care services (Gillis et al., 2019). The number of older Australians with MCI is estimated to grow from 884,000 in 2022 to 2.03 million in 2070 (Australian Bureau of Statistics, 2023; *Dementia in Australia*, 2024). The Australian Royal Commission into Aged Care Quality and Safety (Australian Government, 2021) noted aged care services are already under stress and recommended exploring technology options to address the growing needs of older Australians. Australia's National Dementia Action Plan 2024-2034 (Department of Health and Aged Care, 2024 recommended action be taken to (i) implement evidence-based, early interventions to reduce cognitive decline, and (ii) provide support and resources for people with MCI.

Research has shown that technology provides opportunities to increase healthcare service productivity (Almalki & Simsim, 2020) but only if solutions are adopted by the target users. Aging may result in slower cognitive speed, poorer memory, reduced concentration, and negatively impact vision, hearing, speech, dexterity, mobility and learning abilities. These limitations have been found to discourage use of technology (Emery et al., 2002) and studies have shown that use of digital health solutions is lower in older than younger adults (Wildebos et al., 2017). Additionally, as people experience MCI uniquely, older people with MCI will have different and diverse needs for technology support.

2. Literature review

Technology adoption (TA) has been studied from several perspectives. Early models such as the Technology Acceptance Model (TAM) (Davis, 1986), TAM2 (Venkatesh & Davis, 2000), and TAM3 (Venkatesh & Bala, 2008) take a behavioural perspective and consider TA in an organisational context. They describe TA to be dependent on a user's perception of the technology's usefulness, ease-of-use and the determinants of these. The Unified Theory of Acceptance and Use of Technology (UTAUT) (Venkatesh et al., 2003) considers TA from a combined behavioural, psychological and information management perspective and UTAUT2 (Venkatesh et al., 2012) extends UTAUT to consider TA outside of business settings, such as at home, and shows that the context of use has an impact on the relevance and contribution of determinants. However, these models were not developed based on data about older people with cognitive impairment or assessment of healthcare technologies. More recent models such as the Senior Technology Acceptance Model (STAM) (Chen & Chan, 2014) and the Model for the Adoption of Technology by Older Adults (MATOA) (Wang et al., 2017) focus on older users and the effects of physical and cognitive aging on TA. They note that ease of use becomes more important as users age, and MATOA identifies self-management (the extent to which a person can remain independent and maintain control of their life, emotions and role) as a determinant for intention to use. Heckhausen & Schulz, (1995) describe the importance of control in their Theory of

Life-span Control which states that people will attempt to retain control of how they behave and interact with their external environment for as long as possible because control contributes to a sense of well-being. It is therefore relevant to consider *user empowerment* as a valuable design feature in technology solutions designed for older people, and this is supported by a literature review of older people's intention to use technologies (Yap et al., 2022). STAM and MATOA do not specifically consider TA by older people with cognitive impairments or technology designed for healthcare or assistance with activities of daily living (ADL). The Healthcare Technology Acceptance Model (H-TAM) (Harris & Rogers, 2023) describes acceptance of healthcare technologies by older people with hypertension. It includes many factors which appear in TAM-based TA models and proposes *compatibility* (how well the technology integrates into a person's everyday life) as a determinant of facilitating conditions.

A study of people's intention to use service robots by Huang et al. (2024) suggests that TA models may need to be revisited to incorporate the influence of technology innovations such as interactive smart technologies and robots which may be adaptive and exhibit human-like features. These advances have enabled new uses and new modes of interaction, and users can now choose their device and interaction mode, which is empowering. However, it is not clear how this impacts TA for older users with cognitive impairments, in particular perceptions of usefulness and ease of use which have been shown to be determinants of TA. Researchers have investigated effectiveness of unimodal and multimodal interaction for older users and found that modality affects use (Emery et al., 2003; Gao & Sun, 2015; J. Jacko et al., 2004; M. Liu et al., 2023; Nault et al., 2022; Warnock et al., 2013)(Emery et al., 2003; Gao & Sun, 2015; J. Jacko et al., 2004; M. Liu et al., 2023; Nault et al., 2022; Warnock et al., 2013), however these studies did not include older people with cognitive impairments. Mueller et al. (2018) showed that subtle speech differences are observed in people with MCI and literature reviews have reported on the use of voice activated technology solutions by older adults (Jakob, 2022; Pednekar et al., 2023). However, these did not always include older people with cognitive impairment as participants hence there is a need for this study.

There are gaps in understanding the combined impacts of aging and cognitive impairment on factors affecting TA for older people with MCI. It is also unclear how MCI impacts HCI and device and interaction mode preferences. This scoping literature review examines published articles about technology solutions developed for older people with MCI to answer the following research questions:

RQ1: What are the opinions of older people with MCI about the technology solutions which have been proposed for them?

- a) Are they useful?
- b) Are they easy to use or are changes/improvements suggested?

RQ2: What feedback do older people with MCI provide about usage:

- a) Preferred devices?
- b) Interaction modality and ways of use?

To our knowledge, this is the first article which collates opinions and feedback from older people with MCI about technology solutions proposed for them.

3. Research design and methods

This scoping literature review was completed according to (Paré et al., 2015, 2016) and is reported according to the Preferred Reporting Items for Systematic Reviews and Meta-Analyses (PRISMA) guidelines (Page et al., 2021). It was pre-registered on Open Science Framework Storage (United States) (Schmidt et al., 2024).

3.1. Eligibility criteria

An electronic database search was performed to identify articles published between 1 Jan 2014 and 1 May 2024 for studies published in English. A 10-year period is considered sufficient given the fast evolution of technology and the potential for change in peoples' opinions.

3.2. Information sources

The search was performed consistently across nine electronic databases (ACM Digital Library, EBSCOhost CINAHL Plus with Full Text, EBSCOhost Computers and Applied Sciences Complete, Google Scholar, JMIR, IEEE Xplore, EBSCOhost Medline, Scopus, Web of Science Core Collection).

3.3. Search strategy

The search strategy was developed with the assistance of a qualified librarian. The following search query was used in all databases:

((MCI OR "mild cognitive impairment" OR "mild cognitive disability" OR "mild neurocognitive") AND

(technolog* OR ICT OR smart OR wearable* OR computer OR PC OR laptop OR tablet OR "touch screen" OR "touch-screen" OR "mobile phone" OR "mobile device" OR "personal device" OR robot OR reality OR VR OR "assistive technolog*" OR "embodied conversational agent" OR ECA OR multimedia OR "multi-media")

AND

(modalit* OR mode OR channel OR interact* OR engage* OR touch OR type OR voice OR gesture OR use OR usage)

AND

(preference* OR experience* OR perception* OR attitude* OR feeling OR practices OR "technology acceptance" OR qualitative OR "design science" OR "innovation resistance theory"))

3.4. Selection criteria

Studies which satisfied the search criteria were imported into referencing software program *EndNote* (Clarivate Analytics, Philadelphia, Pennsylvania, USA) and then uploaded to *Covidence* (Veritas Health Innovation, Melbourne, Australia) to remove duplicates and for screening. *Covidence* is an effective software tool to manage systematic reviews (Mitterfellner et al., 2024).

Three reviewers and the primary author screened the titles and abstracts of each study and excluded any which did not meet the following inclusion criteria:

- Participants have MCI and are living independently in the community, not in residential aged care.
- Participants used or evaluated the technology solutions or devices.
- The study assessed one or more of participant experiences, feelings or attitudes regarding the technology, and preferences for use.

Where it was unclear if a study met the inclusion criteria, or there was a disagreement among reviewers, the study was carried forward into the full-text review.

Four reviewers and the primary author independently reviewed the full text of the studies extracted from the prior stage based on the following inclusion criteria:

- The study reported on research about participants' use of technology and their experiences, feelings, attitudes, opinions or preferences.
- If multiple participants cohorts were included, the data were identifiable and reported by cohort.
- Participants were assessed for MCI.
- Participants had no co-morbidities which cause neurological issues or affect cognition.

Any disagreements were resolved by the primary author and approximately 10% of decisions were audited by one of the other reviewers to reduce risk of bias.

3.5. Data analysis process

Extracted data was captured in a structured Microsoft Excel spreadsheet, designed by the first author, and evaluated before use by two of the other authors to ensure it was fit-for-purpose. Data were extracted about (i) study details (such as author, location of study, year published, journal name, study aim, study type, technology being evaluated, participant details, etc.), and (ii) participant feedback. Participant feedback was recorded as any reference to: (i) a participant opinion about the technology (usefulness, ease of use, usage, context of use), (ii) how the solution made them feel, (iii) preferences for device or interaction, (iv) issues or challenges with use, and (v) recommendations for changes. Statements were captured as written relating to the type of technology and solution.

All extracted data were reviewed for familiarisation and to start the process of identifying similarities, relationships and trends. Participant feedback was organised and analysed using inductive, thematic analysis as described by (Thomas & Harden, 2008), to ensure transparency and traceability from the data to the outcomes. This process has been used effectively to complete other thematic analyses of qualitative data which describes people's experiences, opinions, and feelings.

Inductive thematic analysis of participant feedback was guided by two research questions and completed in four steps:

- 1. Keyword Allocation: Each feedback item was assigned one or more keyword phrases that succinctly described its meaning. The first author used existing keywords or created new ones as needed.
- 2. Consistency Check: Review of all feedback items with the same keyword to ensure consistent allocation.
- 3. Category Grouping: Related keyword phrases were grouped into higher-level categories, which were then named.
- 4. Theme Creation: The categories were reviewed, and five abstract themes were created to provide meaning to the feedback and answer the research questions.

During the above four-step process, there was a continuous feedback cycle with co-authors.

4. Results

A total of 4,271 studies were imported for screening, 687 duplicates were identified and removed by *Covidence*, and 14 duplicates were identified and removed manually. A total of 3,570 studies were screened against title and abstract, and 3,320 studies were subsequently excluded. The full text of 250 studies were assessed for eligibility and 167 studies were excluded, leaving 83 included studies for data extraction. Figure 1 illustrates the flow of studies through the PRISMA process and Table 1 lists a summary of the studies and extracted data, sorted alphabetically by the article author. Below, we first list four broad categorisations of the examined studies in terms of (i) study details and nature of participants, (ii) purpose of technological solutions, (iii) types of interaction devices and (iv) interaction modalities, and provide a short description of how studies evaluated usability. This is followed by the resulting themes derived from analysis of participant feedback.

4.1. Categorisation of examined study details

4.1.1. Characteristics of included studies and study participants

Over half of the included studies (n=45) were conducted in Europe with almost a quarter (n=10) of these in Italy. Some of the European studies included participants from multiple countries (Contreras-

Somoza et al., 2020; Guzman-Parra et al., 2020; Infarinato et al., 2020; Korchut et al., 2017; Ortega Morán et al., 2024; Quintana et al., 2020; Zafeiridi et al., 2018). Table 1 shows that 61 studies included less than 20 participants, 49 studies included less than 15 participants, 25 studies included less than ten participants, and eight studies included less than five participants. Many studies commented on the lack of cultural diversity among their participants.

Studies used a mixed-methods (n=47), qualitative (n=26) or quantitative (n=10) approach. Studies which did not explicitly declare their type, are classified in this article based on the type of data that was collected. Qualitative studies used semi-structured interviews, focus groups, workshops and observations to collect data. Quantitative studies used surveys or questionnaires with closed questions to gather data. Most studies, regardless of type collected quantitative data about participant demographics. Quantitative data about usability, acceptability, and user experience (UX) were typically gathered using questionnaires with responses on a Likert scale.

Table 1: Summary of extracted data, sorted alphabetically by author

Study details	Study type	Type of technology	Purpose of solution	Participant details
Afifi, T. et al., 2023, USA	Quantitative	VR headset	Social interaction / messaging / chat / information provision	Female - 18, Male - 3, Location - community centre - 9 had MCI
Bartels, S. L. et al., 2020, Netherlands	Mixed methods	Mobile phone	Lifestyle/ADL support, social interaction / companionship	Female - 5, Male - 16, Location - home
Beentjes, K. M. et al., 2021, Netherlands	Mixed methods	Touch screen laptop or tablet	Lifestyle/ADL support, social interaction / companionship - helps people find apps for self- management and meaningful activities	Female - 8 (3 in experimental group, 5 in control group), Male - 12 (7 in experimental group, 5 in control group), Location - home
Bernini, S. et al., 2023, Italy	Mixed methods	Touch screen laptop or tablet	Cognitive behaviour training (CBT)	Female - 5, Male - 5, Location - home
Bernini, S. et al., 2023, Italy	Quantitative	РС	Cognitive behaviour training (CBT)	Female - 17 (telehealth), 13 (in-person), Male - 14 (telehealth), 12 (in-person), Location - clinic (PC) or home (laptop)
Bogza, L. et al., 2020, Canada	Mixed methods	Web / online solution	Decision aid	Female - 6, Male - 6, Location - clinic, research centre, or participant home
Bouzida, A. et al., 2024, USA	Mixed methods	Robot with integrated touch screen	Cognitive behaviour training (CBT)	Female - 1, Male - 2, Location - home
Chang, C. et al., 2022, Taiwan	Quantitative	Screen and gesture sensitive device	Physical and cognitive training	Female - 8, Male - 7, Location - clinic
Chen, K. et al., 2021, Hong Kong	Mixed methods	Touch screen laptop or tablet	Cognitive behaviour training (CBT)	Female - Evaluation - 44, Focus group - 4 (same people), Male - Evaluation - 13, Focus group - 0, Location - clinic
Christiansen, L. et al., 2020, Sweden	Qualitative	No device	Data collection e.g. UI design feedback, about technology use or acceptance, icon design preferences, changes to cognition, cognitive training/games design, needs for robotic assistants	Female - 6 (2 were 70 - 75, 4 were over 81), Male - 12 (4 were 70 - 75, 6 were 76 - 80, 2 were over 81), Location - home (15), lab (3)
Collette, B. et al., 2021, USA	Qualitative	Integrated virtual assistant	Health or medication management e.g. BP, reminders to drink water	Female - 7, Male - 3, Location - clinic
Contreras-Somoza, L. M. et al., 2022, Spain	Qualitative	Touch screen laptop or tablet	Lifestyle/ADL support, social interaction / companionship	Female - 11, Male - 2, Location - clinic
Contreras-Somoza, L. M. et al., 2020, Spain, Italy, Greece, Netherlands, Slovenia, France, Serbia, Israel	Qualitative	Touch screen laptop or tablet	Lifestyle/ADL support, social interaction / companionship	Female - 21, Male - 14, Survey - 35 participants (15 Spain, 4 Netherlands, 2 Italy, 2 France, 4 Israel, 5 Serbia, 3 Slovenia)
Cunnah, K. et al., 2021, United Kingdon	Qualitative	Web / online solution	Social interaction / messaging / chat / information provision	Total - 100, Location - home - 100 dyads, 49 (control) 51 (intervention) - intervention group got 1:1 training, followed by group training, 25% drop-out, 75 dyads completed study (39 control and 36 intervention)
Dekker-van Weering, M. G. H. et al., 2019, Netherlands	Qualitative	Web / online solution	Physical and cognitive training	Female - 43, Male - 14, Location - clinic
Demiris, G. et al., 2016, USA	Mixed methods	Smart conversational assistant with touch screen (e.g. Google Home, Alexa)	Companionship and reminders (virtual pet)	Female - 10, Male - 0, Location - home

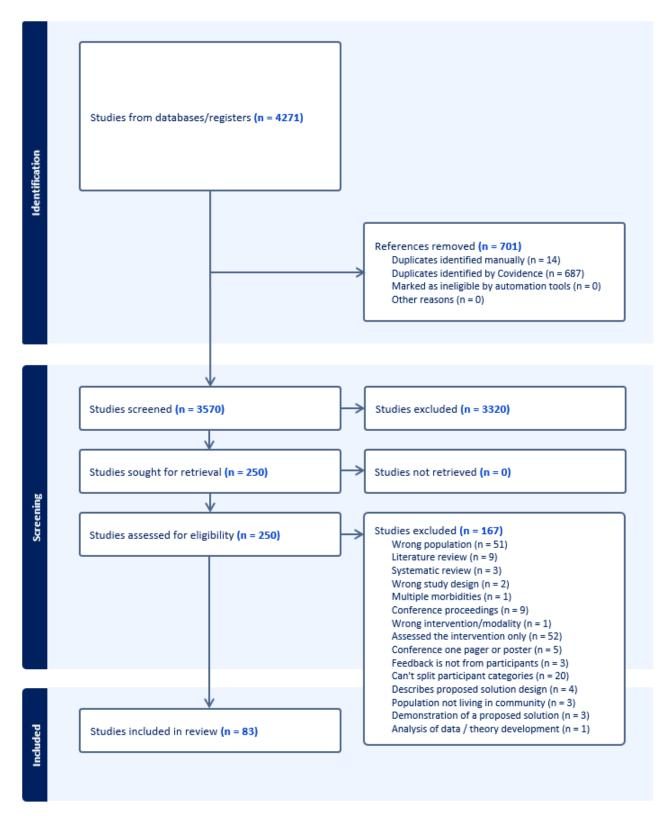
Study details	Study type	Type of technology	Purpose of solution	Participant details
Dixon, E. et al., 2022, USA	Qualitative	No device	Data collection e.g. UI design feedback, about technology use or acceptance, icon design preferences, changes to cognition, cognitive training/games design, needs for robotic assistants	Female - 1, Male - 1, Location - home
Franco-Martín, M. A. et al., 2020, Spain	Qualitative	PC	Cognitive behaviour training (CBT)	Not stated
Gasteiger, N. et al., 2022, Korea, New Zealand	Mixed methods	Robot with integrated touchscreen with pen and magnetic interactive blocks (tactile sensors) Used three robots (Bomy 1, Bomy, and Silbot) in the project	Cognitive behaviour training (CBT)	Not stated, Location - location most convenient to participants, including the university, workplaces, clinic, home, or via Skype (for experts)
Gelonch, O. et al., 2019, Spain	Mixed methods	Wearable camera	Memory aid - digital camera records daily activities	Female - 4, Male - 5, Location - adult day centre
Guzman-Parra, J. et al., 2020, Spain, Sweden	Quantitative	No device	Data collection e.g. UI design feedback, about technology use or acceptance, icon design preferences, changes to cognition, cognitive training/games design, needs for robotic assistants	Female - 576, Male - 510, Location - used secondary data - 1086 Dyads 299 with dementia, 787 with MCI - data not split for the MCI and dementia groups
Haesner, M. et al., 2015, Germany	Qualitative	No device	Data collection e.g. UI design feedback, about technology use or acceptance, icon design preferences, changes to cognition, cognitive training/games design, needs for robotic assistants	Female - 3, Male - 3, Location - clinic
Hassandra, M. et al., 2021, Greece	Mixed methods	VR headset and controller / hand motion trackers / wireless mouse	Physical and cognitive training	Female - 19, Male - 8, Location - clinic
Heatwole, S. and Kendra, S., 2022, USA	Qualitative	No device	Data collection e.g. UI design feedback, about technology use or acceptance, icon design preferences, changes to cognition, cognitive training/games design, needs for robotic assistants	Female - 6, Male - 4, Location - outing location
Hedman, A. et al., 2016, Sweden	Qualitative	No device	Data collection e.g. UI design feedback, about technology use or acceptance, icon design preferences, changes to cognition, cognitive training/games design, needs for robotic assistants	Female - 2, Male - 4, Location - home
Hedman, A. et al., 2018, Sweden	Mixed methods	No device	Data collection e.g. UI design feedback, about technology use or acceptance, icon design preferences, changes to cognition, cognitive training/games design, needs for robotic assistants	Female - 18, Male - 19, Location - home - only 21 participants left at year 5

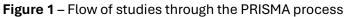
Study details	Study type	Type of technology	Purpose of solution	Participant details
Horn, B. et al., 2023, USA	Qualitative	Mobile phone and smartwatch	Memory aid - facial recognition / aid to identify people	Female - 6, Male - 14, Location - home
Hu, H. et al., 2018, Taiwan	Mixed methods	No device	Data collection e.g. UI design feedback, about technology use or acceptance, icon design preferences, changes to cognition, cognitive training/games design, needs for robotic assistants	Female - 18, Male - 13, Location - clinic
Infarinato, F. et al., 2020, Italy and Austria, Denmark, Netherlands for participants	Mixed methods	Robot and separate touch screen	Physical and cognitive training	Female - 8, Male - 7, Location - home
Irazoki, E. et al., 2021, Spain	Qualitative	Touch screen laptop or tablet	Cognitive training / cognition assessment	Female - 11, Male - 2, Location - clinic
Konstantinos, V. et al., 2015, Greece	Qualitative	Touch screen laptop or tablet	Cognitive behaviour training (CBT)	Total - 17, Location - lab
Korchut, A. et al., 2017, Poland, Spain	Mixed methods	No device	Data collection e.g. UI design feedback, about technology use or acceptance, icon design preferences, changes to cognition, cognitive training/games design, needs for robotic assistants	Female - 36, Male - 21, Survey
Kubota, A. et al., 2022, USA	Qualitative	Robot with integrated touch screen	Cognitive behaviour training (CBT)	Female - 0, Male - 3, Location - virtual session
LaMonica, H. M. et al., 2017, Australia	Quantitative	No device	Data collection e.g. UI design feedback, about technology use or acceptance, icon design preferences, changes to cognition, cognitive training/games design, needs for robotic assistants	Female - 127, Male - 94, Survey - 137 had MCI, 61 had SCI, 23 had dementia
Law, M. et al., 2019, New Zealand	Mixed methods	Robot with integrated touch screen	Cognitive behaviour training (CBT)	Female - 6, Male - 4, Location - lab
Lazarou, I. et al., 2021, Greece	Mixed methods	No device	Data collection e.g. UI design feedback, about technology use or acceptance, icon design preferences, changes to cognition, cognitive training/games design, needs for robotic assistants	Female - 9, Male - 6, Survey
Leese, M. et al., 2021, USA	Mixed methods	Fitness tracker smartwatch	Collect daily movement/exercise data	Female - 1, Male - 14, Location - home
Lindqvist, E. et al., 2018, Sweden	Qualitative	No device	Data collection e.g. UI design feedback, about technology use or acceptance, icon design preferences, changes to cognition, cognitive training/games design, needs for robotic assistants	Total - 5, Location - clinic
Madjaroff, G. and Mentis, H., 2017, USA	Qualitative	No device	Data collection e.g. UI design feedback, about technology use or acceptance, icon design preferences, changes to cognition, cognitive training/games design, needs for robotic assistants	Female - 3, Male - 2, Location - clinic

Study details	Study type	Type of technology	Purpose of solution	Participant details
Maier, A. M. et al., 2015, Denmark	Qualitative	Wearable watch, smartphone and smartboard	Memory aid for daily activities / cognitive support or rehabilitation / share health information	Total - 6, Location - clinic - 3 in focus group, 3 in usability evaluation of 2 prototypes - prototype 1 used a smartphone (not wearable technology), prototype 2 used a smartphone and a smartboard (wall calendar)
Manca, M. et al., 2021, Italy	Mixed methods	Robot with integrated touch screen	Cognitive behaviour training (CBT)	Female - 9, Male - 5, Location - lab
Manera, V. et al., 2016, France	Quantitative	VR headset and controller / wireless mouse AND screen and gesture sensitive device, 3D glasses	Cognitive behaviour training (CBT) - train selective and sustained attention using image based rendered environment	Female - 13, Male - 15, Location - lab
Mathur, N. et al., 2022, USA	Mixed methods	Smart conversational assistant with touch screen (e.g. Google Home, Alexa)	Health or medication management e.g. BP, reminders to drink water	Female - 4 total - phase 1 - 2, phase 2 - 2, Male - 8 total - phase 1 - 5, phase 2 - 3, Location - home
Matsangidou, M. et al., 2023, Cyprus	Mixed methods	VR headset	Regulate emotions and mood	Female - 19, Male - 11, Location - clinic
Mattos, M. K. et al., 2021, USA	Mixed methods	PC and smartwatch	Insomnia intervention / sleep management	Female - 7, Male - 5, Location - home - only 10 completed the study
McCarron, H. R. et al., 2019, USA	Mixed methods	Mobile phone and smartwatch	Memory aid - facial recognition / aid to identify people	Female - 25, Male - 23, Location - home - 29 participants had dementia
Mehrabian, S. et al., 2014, France	Qualitative	Touch screen laptop or tablet	Lifestyle/ADL support, social interaction / companionship	Female - 19, Male - 11, Location - lab
Mondellini, M. et al., 2022, Estonia	Mixed methods	VR headset and controller / hand motion trackers / wireless mouse	Cognitive training / cognition assessment	Female - 14, Male - 1, Location - lab
Moro, C. et al., 2019, Canada	Mixed methods	Humanoid robot, cartoon robot, tablet	Lifestyle/ADL support	Female - 6, Male - 0, Location - kitchen
Mrakic-Sposta, S. et al., 2018, Italy	Mixed methods	VR and stationary bike with controller on handlebars	Physical and cognitive training	Female - 6 - 3 in experimental group, 3 in control group, Male - 4 - 2 in experimental group, 2 in control group, Location - lab
Nieto-Vieites, A. et al., 2023, Spain	Mixed methods	Touch screen laptop or tablet	Cognitive behaviour training (CBT)	Female - Study 2 - 5, Study 3 - unknown, Male - Study 2 - 3, Study 3 - unknown, Location - clinic
Ortega Morán, J. et al., 2024, Spain, Portugal	Qualitative	Touch screen laptop or tablet	Cognitive behaviour training (CBT)	Female - 16, Male - 3, Location - clinic
Park, C. et al., 2022, USA	Quantitative	Touch screen tablet and wearable motion sensor device	Physical and cognitive training	Female - 12, Male - 2, Location - home
Park, J. et al., 2020, Korea	Quantitative	VR headset and controller / hand motion trackers / wireless mouse	Cognitive behaviour training (CBT)	Female - 7 - Control group, 7 - VR group, Male - 3 - Control group, 4 - VR group, Location - clinic
Piasek, J. et al., 2018, Poland	Mixed methods	Robot with integrated touch screen	Physical and cognitive training	Female - 3, Male - 1, Location - home
Pino, M. et al., 2015, France	Mixed methods	Robot with integrated touch screen	Lifestyle/ADL support, social interaction / companionship	Female - 6, Male - 4, Location - clinic
Qiong, N. et al., 2020, USA	Mixed methods	Web / online solution, Webcam	Social interaction / messaging / chat / information provision	Total - 7 - 5 in phase 1 and 2 in phase 2, Location - clinic
Quintana, M. et al., 2020, Sweden, Spain	Mixed methods	Touch screen laptop or tablet with tablet pen	Memory aid for daily activities / cognitive support or rehabilitation / share health information	Female - Sweden - 3 Spain - 5, Male - Sweden - 6, Spain - 5, Location - clinic and home
Rossi, S. et al., 2024, Italy	Mixed methods	Robot with integrated touch screen	Lifestyle/ADL support	Female - Phase 1 - 2, phase - 3, Male - Phase 1 - 2, phase - 4, Location - phase 1 - lab, phase 2 - home
Saini, J. et al., 2018, USA	Mixed methods	Video conferencing (Zoom), Webcam	Cognitive behaviour training (CBT)	Total - 12, Survey - 6 in each randomised group (face-to- face CBT or CBT via video conferencing)

Study details	Study type	Type of technology	Purpose of solution	Participant details
Scase, M. et al., 2018, Italy	Qualitative	Touch screen laptop or tablet	Cognitive behaviour training (CBT)	Female - Development - 3 focus groups - group 1 - 4F, group 2 - 4F, group 3 - 3F, Evaluation - 22F Male - Development - 3 focus groups - group 1 - 5M, group 2 - 1M, group 3 - 1M, Evaluation - 3M Location - clinic and home
Schaham, N. G. et al., 2020, Israel	Mixed methods	Touch screen laptop or tablet	Cognitive behaviour training (CBT)	Female - 13, Male - 15, Location - clinic and home
Scheibe, M. et al., 2021, Germany	Qualitative	TV with remote control or tablet AND sphygmomanometer (to measure blood pressure)	Telemonitoring medical app to communicate with multi-disciplined health professionals	Female - 8, Male - 4, Location - home
Shamir, D. et al., 2024, Israel	Mixed methods	Touch screen laptop or tablet	Cognitive behaviour training (CBT)	Female - 6, Male - 8, Location - home
Shellington, E. M. et al., 2017, Canada	Mixed methods	Mobile phone	Cognitive behaviour training (CBT)	Female - 14, Male - 5, Location - home
Shin, M. H. et al., 2022, USA	Qualitative	Remote controlled robot (robot is not with user, but controlled via app on PC, tablet or mobile phone	Lifestyle/ADL support	Female - 0, Male - 6, Location - clinic or home
Stogl, D. et al., 2019, Germany	Quantitative	Robotic walker - user holds handles and pushes device to exercise	Physical and cognitive training	Female - 2, Male - 8, Location - clinic
Stramba-Badiale, C. et al., 2024, Italy	Mixed methods	VR (or TV), joystick and foot pad/rudder	Assist with navigation and training of spatial memory	Female - 4, Male - 3, Location - lab
Tuena, C.et al., 2023, Italy	Mixed methods	VR (or TV), joystick and foot pad/rudder, 3D glasses	Assist with navigation and training of spatial memory	Female - 2, Male - 6, Location - lab
Van Assche, M. et al., 2024, Belgium	Qualitative	Robot with integrated touch screen	Data collection and design guidance for robot use cases	Female - 16, Male - 14, Location - home
Wargnier, P. et al., 2018, France	Mixed methods	Smart conversational assistant with touch screen (e.g. Google Home, Alexa)	Health or medication management e.g. BP, reminders to drink water	Female - 11, Male - 3, Location - clinic - 5 had AD
Wolf, D. et al., 2019, Germany	Mixed methods	VR headset	Lifestyle/ADL support	Female - 6, Male - 0, Location - clinic kitchen
Wu, Y. et al., 2016, France	Qualitative	No device	Data collection e.g. UI design feedback, about technology use or acceptance, icon design preferences, changes to cognition, cognitive training/games design, needs for robotic assistants	Female - Focus group 4, interview 12, Male - Focus group 1, interview 3, Location - lab
Wu, Y. et al., 2014, France	Mixed methods	Robot with integrated touch screen	Lifestyle/ADL support	Total - 6, Location - clinic
Yamazaki, R. et al., 2021, Japan	Qualitative	Robot - sitting on table, programmed to interact with user, sing, talk and respond to spoken words	Companionship	Female - 2, Male - 0, Location - home
Yun, S. J. et al., 2020, Korea	Quantitative	VR headset and controller / hand motion trackers / wireless mouse	Cognitive behaviour training (CBT)	Female - 6, Male - 5, Location - clinic
Yurkewich, A. et al., 2018, Canada	Mixed methods	Touch screen laptop or tablet	Social interaction / messaging / video chat / information provision	Female - 6, Male - 2, Location - home
Zafeiridi, P.et al., 2018, Italy, Spain, France, United Kingdom	Mixed methods	Web / online solution	Lifestyle/ADL support, social interaction / companionship	Female - 14, Male - 10, Location - home
Zedda, E. et al., 2023, Italy	Mixed methods	Robot with integrated touch screen	Cognitive behaviour training (CBT)	Female - 6, Male - 10, Location - clinic

Study details	Study type	Type of technology	Purpose of solution	Participant details
Zhang, B. and Gao, Y., 2023, China	Mixed methods	No device	Data collection e.g. UI design feedback, about technology use or acceptance, icon design preferences, changes to cognition, cognitive training/games design, needs for robotic assistants	Total - 5, Location - clinic
Zhang, Q. and Liu, Y., 2024, China	Mixed methods	Touch screen laptop or tablet with foot stand with pressure sensors	Physical and cognitive training	Female - 79, Male - 58, Location - survey and usability evaluation in lab - 137 responses for phase 1 (requirements gathering) but only 30 responses were from people with MCI - 107 responses were from family of people with MCI
Zhu, D. et al., 2024, China	Mixed methods	Mobile phone	Memory aid - digital story telling	Female - 9, Male - 3, Location - clinic
Zubatiy, T. et al., 2021, USA	Mixed methods	Smart conversational assistant with touch screen (e.g. Google Home, Alexa)	Lifestyle/ADL support	Female - 4, Male - 6, Location - home - MCI/caregiver dyads included in study





4.1.2. Purpose of technology solutions in studies

Over a third (n=32) of solutions provide cognitive training in the form of cognitive behavioural therapy (CBT) (n=21), a combination of CBT and physical training (n=9) or CBT and cognitive assessment (n=2). Other functions mentioned as needs by participants and supported by solutions were lifestyle/ADL support (n=13), memory training/management (n=6), health and medication management (n=4),

staying in touch with family/friends, social engagement, entertainment (n=4), assistance with getting around/orientation (n=2), companionship (n=2), sleep management (n=1) and daily exercise monitoring (n=1). Solutions also provided support for mood regulation (n=1) and decision support (n=1), but these were not identified as needs by participants. Further needs identified by participants but not supported by solutions were management of finances and help to locate lost items. Sixteen studies were designed to collect data to (i) guide design of future solutions, (ii) inform amendments for existing solutions, or (iii) collect information about needs of people with MCI.

4.1.3. Interaction devices

Studies included various technology platforms and devices as illustrated in Table 2 in the Appendix. Almost half (n=37) of the proposed solutions include a touch screen as a component of a laptop or tablet (n=17), a robot (n=14) or a mobile phone (n=6). This reflects research by (Gao & Sun, 2015; Motti et al., 2017) which showed that touch screen devices are effective and easy to use by older people. Some (n=4) robot solutions did not include sound, but the majority (n=12) included voice or sound. Eleven solutions involved the use of Virtual Reality (VR). Eight solutions included wearables (other than VR headsets or 3D glasses) in the form of a smartwatch (n=5), a wearable motion sensor (n=1), a sphygmomanometer to measure blood pressure (n=1) and a wearable camera (n=1). Six studies included a mobile phone among which 3 paired the phone with a smartwatch. Five studies used a conversational agent such as Google Home (n=3), an integrated conversational agent on a laptop (n=1) and a virtual pet avatar (n=1).

4.1.4. Interaction modalities

The variety of technology and devices made different options available for users to interact with the solutions and vice-versa. Over half the studies (n=48) involved touch interaction either as unimodal (n=24) or multimodal (n=24). Seven of these touch solutions could also be used with a keyboard and mouse. This reflects research by (Gao & Sun, 2015; Motti et al., 2017) that touch screen interaction is an effective interaction mode for both old and young users even with some usability issues. Nine studies combined a touch screen device with speech output, while 13 studies combined a touch screen device with speech input and output. Combining visual and speech modalities is supported by research findings that multimodal interaction is more effective and usable for older adults (Lee et al., 2009), as compared to unimodal touch or speech (Jian et al., 2014). Voice or sound was associated with 29 solutions; 13 studies involved solutions which provided speech/sound outputs, and 16 studies involved solutions which afforded speech/sound input and output. Voice or sound outputs were associated with VR solutions (n=4), robots (n=6), tablet device solutions (n=2) and a web/online solution (n=1). Voice or sound input-plus-output was associated with VR solutions (n=2), robots (n=6), tablet device solutions (n=3), ECA solutions (n=4) and a mobile phone app (n=1). Only two studies used gesture as an interaction modality; one used a robot which gestured to the user as a demonstration of extraversion (Zedda et al., 2023), and the other was a cognitive game based on Tetris which included a user gesture capture device (Chang et al., 2022). Four studies used haptic (vibration) interaction via a smartwatch and a touch screen device (n=2), a vibrating keyboard with a touch screen device (n=1) or a vibrating handset as part of a VR solution (n=1). Additional interaction modalities provided by VR solutions included joysticks or pedals/rudders (n=4) and robot solutions with lights, facial expressions and movement (n=7). Table 2 in the Appendix lists the device and interaction modality combinations for each study.

4.1.5. How studies evaluated usability

Studies used different methods to evaluate usability. Some studies used the System Usability Scale (SUS) (Bernini, Panzarasa, et al., 2023; Bogza et al., 2020; Bouzida et al., 2024; Chang et al., 2022; Hassandra et al., 2021; Mathur et al., 2022; Matsangidou et al., 2023; Nie et al., 2020; Quintana et al., 2020; Stramba-Badiale et al., 2024; Tuena et al., 2023; Weering et al., 2019) which is a simple, ten-item Likert scale used to assess usability (Brooke, 1996). Research by Hyzy et al. (2022) has shown that the

SUS is suitable for evaluating digital health application. Some studies of robotic solutions used the Almere questionnaire, which is based on UTAUT and developed by Heerink et al. (2010) to evaluate acceptance of assistive social agents by older people (Moro et al., 2019; Piasek & Wieczorowska-Tobis, 2018; Pino et al., 2015; Rossi et al., 2024; Wargnier et al., 2018; Wu et al., 2014). Several studies designed their own questionnaires based on TAM, TAM3, STAM, MATOA or UTAUT.

4.2. Themes derived from thematic analysis of participant feedback

Inductive, thematic analysis of extracted data identified five themes (i) purpose and need, (ii) solution design and ease of use, (iii) self-impression (how does the solution make the user feel), (iv) lifestyle (how well the solution fits with the user's life and routines), and (v) interaction modality.

4.2.1. Purpose and need

Participants identified that improving or maintaining their existing cognition level is the priority need, and over a third of solutions focussed on this function. Remaining studies reveal other needs identified by participants, and only two studies provided solutions for activities which were not identified as needs. Assistance with managing personal finances was identified as a need (Lindqvist et al., 2018; Madjaroff & Mentis, 2017); however, none of the studies provided a solution to this end. Being able to manage one's own finances decreases vulnerability and is an important enabler for independence. Further investigation is needed to determine how to support older people with MCI to have control of and manage their finances in a safe and secure manner. Participants also identified help to find lost items as a need (Piasek & Wieczorowska-Tobis, 2018), which was again not supported by other studies. The answer to RQ1a is that proposed solutions for older people with MCI are perceived as useful, but there are also gaps where functional support is missing. Given the demonstrated importance of perceived usefulness for TA, this is an area where further work is needed.

4.2.2. Solution design and ease of use

Study participants reported a variety of usability and usage issues and noted that an ability to configure and personalise a solution provides flexibility and increases usability.

"There's all grades of dementia as well isn't there. And some would need more help than others" (Gasteiger et al., 2022a).

Participants said it would be useful if they could adjust (i) solution tasks to match user skills (Bernini, Panzarasa, et al., 2023; Collette et al., 2021; Cunnah et al., 2021; Haesner et al., 2015), (ii) task complexity (Bouzida et al., 2024; Franco-Martín et al., 2020; Gasteiger et al., 2022; Matsangidou et al., 2023), (iii) task workflow (Yurkewich et al., 2018), (iv) timing of reminders (Horn et al., 2023), (v) user interface design (colours of background, text and widgets (Gasteiger et al., 2022; Scase et al., 2018), size of text and widgets (Chen et al., 2021; Hu et al., 2018), colour contrast (Gasteiger et al., 2022), (vi) speed, volume and accent of speech (Gasteiger et al., 2022; Quintana et al., 2020), (vii) language formal/casual (Wargnier et al., 2018), (viii) robotic facial features and height (Korchut et al., 2017; Moro et al., 2019; Pino et al., 2015; Wu et al., 2014), and (ix) avatar image (Contreras-Somoza et al., 2022).

Consistent design, labelling and widget placement were mentioned as important enablers of usability (Nie et al., 2020; Zhu et al., 2024) and this is especially critical for users with cognitive impairments or memory concerns. Participants added that they may use multiple toolsets and that seamless integration and consistency across these toolsets would increase usefulness and ease of use.

Participants provided ideas about how to increase usability of solutions, such as (i) reduce or eliminate the need to remember passwords or specific trigger words because this increases complexity (Zubatiy et al., 2021), (ii) make messages specific and include sufficient detail so the message is actionable (Mathur et al., 2022), (iii) provide sufficient time to read text messages

(Bernini, Panzarasa, et al., 2023; Irazoki et al., 2021; Tuena et al., 2023), (iv) use language appropriate for older users (Scase et al., 2018), (v) use simple, familiar and common words (Nie et al., 2020; Quintana et al., 2020), (vi) use sound as well as visual indicators to make it obvious that an action was performed successfully (Quintana et al., 2020), (vii) avoid loud noises and too many animations because these create a distraction (Haesner et al., 2015), and (viii) make task steps simple (Q. Zhang & Liu, 2022a). Participants prefer solutions which provide immediate feedback about task progress and task completion because they are engaging and provide motivation and incentives for use (Haesner et al., 2015; Hedman et al., 2016; Leese et al., 2021; Mathur et al., 2022a; Ortega Morán et al., 2024). This illustrates how UX can influence TA.

Specific feedback about user interfaces were (i) layout should be simple and not too busy or overwhelming so that controls are obvious and that the interface does not overstimulate or place a burden on the user's cognition (Bogza et al., 2020; Irazoki et al., 2021; Nie et al., 2020; Zhu et al., 2024), (ii) use visual aids (Kubota et al., 2022), (iii) use simple images so the item is easily recognisable (Hu et al., 2018; Wolf et al., 2019), (iv) use intuitive and simple navigation (Beentjes et al., 2020; Votis et al., 2015), (v) use bright and contrasting colours (Nieto-Vieites et al., 2024; Scase et al., 2018; Votis et al., 2015), (vi) use large text, buttons and widgets (Bartels et al., 2020; Nie et al., 2020; Votis et al., 2015), (vii) ensure all options are visible so information is transparent (Bogza et al., 2020), and (viii) list options in order of user priorities because users often select the first option listed (Bogza et al., 2020). These comments are consistent with design principles proposed by (Nielsen, 2024; Pitale & Bhumgara, 2019; Shneiderman, 2022).

Reliable technology creates trust, confidence and feelings of empowerment (Pino et al., 2015; Quintana et al., 2020). Studies where participants experienced technical issues (Gasteiger et al., 2022; Infarinato et al., 2020; Law et al., 2019; Wargnier et al., 2018) or if the device had a low battery life or charged slowly (Scheibe et al., 2021) resulted in frustration and negative feedback.

Participants commented that age-related physical limitations may affect how they use technology and so accessibility is an important design feature of technology solutions for older people with MCI (Bartels et al., 2020; Quintana et al., 2020; Scase et al., 2018; Zubatiy et al., 2021). Context of use and location were also raised as considerations in this regard (e.g. rural vs metropolitan, speed of internet connection) (Franco-Martín et al., 2020).

Studies showed that older people with MCI prioritise security and privacy (Christiansen et al., 2020; Pino et al., 2015). Some participants said they prefer robots to have mechanical features and to be shorter than a person (Pino et al., 2015; Wu et al., 2014) because they felt less under surveillance. This preference has been reported by other research (Yuan et al., 2022). Safety was also identified as a priority, related to both (i) personal safety when using technology (especially robots or VR solutions), and (ii) online activity such as internet and social media use (Christiansen et al., 2020). Participants said that even though privacy is a need, they are willing to compromise privacy and share personal data or their location with medical professionals or carers in an emergency (Lazarou et al., 2021). Some participants said that it would be useful to receive regular reminders of what data is being shared (Zafeiridi et al., 2018).

Given the breadth of usability issues reported, and the number of changes suggested, the answer to RQ1b is that proposed solutions for older people with MCI are not perceived as completely easy to use, and this is an area where future technologies need to focus.

4.2.3. Self-impression

Participants commented that the feelings they experience while using a solution can positively or negatively affect their comfort, confidence and overall well-being. The wearable camera solution made participants feel uncomfortable because it drew attention to them.

"the camera is black and people look at it a lot. I think that if it were a more natural colour, people would look at it less", and they felt conspicuous "if people don't know you, they look at you as if they are thinking "well, what is he doing?"" (Gelonch et al., 2019).

Participants also felt vulnerable because the camera may capture private moments, such as when they are going to the bathroom. Some participants said that technology would be useful for other people, but not themselves.

"The telecare system would be useful for me if I had more deficits. But so far, I can manage by myself at home" (Mehrabian et al., 2014).

Technology is often associated with negative aspects of ageing such as loneliness or ill-health (Wu et al., 2016) because it advertises the user's limitations and lack of independence. Participants said they want solutions to reflect their identity and present a positive self-image. They suggest that solutions should (i) use affirming language which does not remind them about their cognitive limitations (Bartels et al., 2020; Irazoki et al., 2021; Law et al., 2019; Madjaroff & Mentis, 2017), (ii) include non-directive task workflows (e.g. participants prefer a system to check-in rather than remind) (Mathur et al., 2022), and (iii) not draw attention to the user or the solution, which is especially true for robotic solutions (Pino et al., 2015; Wu et al., 2014, 2016) and the wearable camera (Gelonch et al., 2019). Self-concept and social presence have been shown to be determinants of TA in the MATOA model, and a literature review by Holthe et al. (2018) describes similar feedback.

Participant personality traits did not appear to affect acceptance of robots in the long term (Rossi et al., 2024); however, differences were observed over the study duration. Some participants felt comfortable engaging with a robot and interacted with it in a human-like manner (Moro et al., 2019; Van Assche et al., 2024). They said a robot is novel and suggested that it should be human-like with autonomy, be able to perform simple tasks and interact via two-way communication (Bouzida et al., 2024; Korchut et al., 2017). This is consistent with existing research (Kan John et al., 2022) which demonstrated that robots which take-initiative, exhibit more activity, and are extraverted, are better accepted by users.

"I don't see much difference between [my doctors] and the robot except one is ran by electricity and the other one is a human being" (Bouzida et al., 2024).

Other participants said they want to engage with real people rather than anthropomorphic technology. They value human connection (Nie et al., 2020; Van Assche et al., 2024; Wu et al., 2016) and there is a concern that use of technology will reduce their existing human contact. These participants preferred more machine-like robots which did not imitate human traits.

"A robot doesn't have a heart", "It must be for people who are very handicapped. It's not for me . . . It makes me think that my life is terminated. I'd rather die than live with a robot" (Wu et al., 2014).

Other concerns identified by participants relating to the use of robot solutions were that the robot would (i) be hard to use or experience technical problems, (ii) not do what they needed/wanted it to do, (iii) be expensive, (iv) increase isolation, or (v) make them too dependent on the robot (Pino et al., 2015; Wu et al., 2014, 2016). Nevertheless, many participants felt optimistic about anthropomorphic solutions and recognised their potential

"The human aspect, the "feeling", is hard to create with a robot. But there is an enormous progress in that world and I do believe in it. Of course, still in combination with us, humans" (Van Assche et al., 2024).

Participants who said they prefer more machine-like robots were less willing to create an emotional connection with the robot (Wu et al., 2014, 2016). However, some participants got very attached to

their robot solutions, treated the robot like a friend, and became sad when the study ended (Demiris et al., 2016; Korchut et al., 2017; Manca et al., 2021; Yamazaki et al., 2021). This raises important issues for designers about how to support users if technology solutions fail or become unavailable.

4.2.4. Lifestyle

Participants said that independence and autonomy are important, and some said they felt a responsibility to their relatives and carers to maintain their self-sufficiency (Bouzida et al., 2024). Participants want to feel in control of their lives (Bouzida et al., 2024; Contreras-Somoza et al., 2020; Haesner et al., 2015; Lindqvist et al., 2018; Madjaroff & Mentis, 2017; Mathur et al., 2022; Nie et al., 2020; Stogl et al., 2019; Wu et al., 2016) and technology solutions which create a sense of user empowerment are preferred rather than solutions which impose mandatory interventions or training (Haesner et al., 2015). While participants appreciate the increased independence technology can provide (Madjaroff & Mentis, 2017), they are also concerned about receiving too much assistance (from technology or people) in case they become reliant on this and lose their autonomy (Wu et al., 2016) or independence (Korchut et al., 2017; Madjaroff & Mentis, 2017). The studies reinforced that IT literacy, training and availability of support from carers and family are enablers for acceptance and on-going use of technology acceptance models. However, it is important that technology solutions do not create a dependence on support services which in turn would erode independence.

Cost was identified by study participants as an important factor when considering adoption of a technology solution (Hedman et al., 2016; Mehrabian et al., 2014; Pino et al., 2015; Van Assche et al., 2024; Wu et al., 2014). This is consistent with UTAUT2 and H-TAM which include cost, price/value or perceived benefit as determinants of adoption.

Physical comfort and convenience are important considerations for use of technology. Most participants enjoyed the novelty of VR solutions; however, some experienced visual discomfort or nausea, found the headsets uncomfortable, or said the VR solutions were not practical (Manera et al., 2016; Matsangidou et al., 2023; Wolf et al., 2019).

"Well, I liked it, but it was too heavy and big for me. I had difficulty breathing because it wasn't staying in place and fell into my face blocking my nose" (Matsangidou et al., 2023).

The answer to RQ2a is that participants prefer devices which are light and portable (mobile phone or tablet), commonly owned (mobile phone), readily available, and have a reasonably large screen (Leese et al., 2021; Mehrabian et al., 2014; Q. Zhang & Liu, 2022; Zhu et al., 2024). This review also identified that older people with MCI do not like small wearable technology such as watches, because the screens are too small, and many participants said that watches are not convenient because they are no longer part of their everyday toolset (Leese et al., 2021). In addition, the physical size of the technology solution and its placement in the home, affects ease of access and contributes to convenience e.g. smaller robots take up less room and are less intrusive in a home setting (Bouzida et al., 2024; Van Assche et al., 2024).

Studies where solutions integrated into participants' existing lifestyles and routines made participants feel comfortable, confident and more in control. This is consistent with the STAM, MATOA and H-TAM models, which show that compatibility, ease of use and maintaining a sense of control are important for older users of technology.

"I like that Google kind of feels like a part of the house, and not something that I have to keep answering to all the time like my morning alarm" (Mathur et al., 2022).

4.2.5. Interaction modality

Study participants provided positive feedback for voice interaction and said it was intuitive and easier than writing (Bouzida et al., 2024). They also mentioned challenges such as (i) the solution's accent was hard to understand or the solution did not understand the user's accent or speech pattern (Gasteiger et al., 2022; Law et al., 2019), (ii) the speech was too fast or the volume was too loud/soft (Irazoki et al., 2021; Manca et al., 2021), (iii) the solution spoke for too long (Wargnier et al., 2018), (iv) the solution only recognised a limited vocabulary and participants had to remember specific 'trigger' words to activate the solution or give it commands (Demiris et al., 2016; Wolf et al., 2019; Zubatiy et al., 2021).

"If it was more New Zealand English spoken it would be easier for me I think" (Gasteiger et al., 2022).

Similar feedback has been documented by other researchers studying voice interaction with older users (Nault et al., 2022; Pednekar et al., 2023). Research by Mueller et al. (2018) demonstrated that subtle differences in speech can be observed in older people with MCI and Müller et al. (2016) showed that people with cognitive decline speak slower, in smaller chunks, pause more often, have longer silences and respond slower to questions with shorter answers. This highlights the importance of including older people with cognitive impairments when designing and evaluating voice interaction solutions. Mozilla (Common Voice, 2024) is leading the world's largest open-source voice data project called 'Common Voice'. The project is building and refining a voice dataset which is being used to teach machines to speak. To date, it includes 131 languages and 32,584 hours of recorded voice data, however analysis by Reid (2024) shows that people over the age of ninety are represented only in the Mongolian and Polish language and people in their eighties are only represented in the Esperanto, Turkish, Abkhazian, Toki Pona and Hebrew languages. Of the English contributing voices, there are 0.01% in their seventies, 0.04% in their sixties, 0.05% in their fifties, 0.09% in their forties, 0.14% in their thirties, 0.25% in their twenties, 0.06% in their teens and 0.36% of unspecified age. It is not known if any of the recorded voices are from older people with MCI. Technology solutions utilising speech interaction increase their risk of error if they cannot recognise the speech of older users or speech of people who are cognitively impaired. Users' current optimism creates an opportunity to invest in voice interaction to improve its usability and effectiveness.

Participants said that touch interaction is effective and easy, especially for less IT literate people (Franco-Martín et al., 2020; Votis et al., 2015), but they have difficulties such as (i) trouble dragging items across the screen, (ii) knowing how much pressure to use (Shamir et al., 2024), (iii) small screen/widget size making it hard to select the target accurately, and (iv) using the touch screen if the user has dexterity problems (Beentjes et al., 2020; Law et al., 2019; Quintana et al., 2020; Shamir et al., 2024). Some participants chose to use an instrument to avoid these challenges (Beentjes et al., 2020; Quintana et al., 2020).

"I have a problem only with, first, with the gentleness of the finger. My finger isn't the gentlest thing" (Shamir et al., 2024).

These findings are consistent with outcomes from a literature review by Motti et al. (2017) of studies investigating use of touch screens use by older users, and Gao & Sun (2015) who investigated usability issues associated with clicking, dragging, zooming, and rotating on a touch-device for both older and younger users. Based on feedback from study participants in this review, it appears that these challenges have not been fully resolved.

Participants said robotic assistants should be able to engage in both a verbal and non-verbal manner, and they preferred robots which can speak, listen and answer questions rather than those with one way interaction via a touch screen (Bouzida et al., 2024; Korchut et al., 2017). If the solution is embodied, they want to be able to touch it physically and interact with it rather than view it on a screen (Demiris et al., 2016). Active robots which performed tasks were deemed more pleasant (Rossi et al., 2024). This is

consistent with findings by Nault et al. (2022) that robots with unimodal auditory two-way feedback are highly usable and acceptable for older people.

Participants were agnostic to haptic interaction, except for conveying that a smartwatch was not a preferred device, and suggested that it is useful to be able to control technology remotely (Wargnier et al., 2018; Q. Zhang & Liu, 2022) which supports the need for comfort and convenience.

The answer to RQ2b is that participants prefer multimodal interaction, in particular speech, visual/text and touch (Haesner et al., 2015; Mathur et al., 2022; Nie et al., 2020; Yurkewich et al., 2018; B.-Y. Zhang & Gao, 2023; Zubatiy et al., 2021) because it is flexible, provides options for use if people have physical or cognitive limitations, and makes solutions accessible to people with poor hearing or vision/speech limitations. This supports existing research about effectiveness of different interaction modalities for older users which showed that multimodal interaction is most effective (J. Jacko et al., 2004; Proctor & Vu, 2012; Warnock et al., 2013)(J. Jacko et al., 2004; Proctor & Vu, 2012; Warnock et al., 2013) and that effectiveness of interaction modalities and multi-modalities is task and user-dependant (J. Jacko et al., 2004; H. Liu et al., 2023; M. Liu et al., 2023)(J. Jacko et al., 2004; H. Liu et al., 2023; M. Liu et al., 2023). However, no studies included older people with cognitive impairment which creates a gap in understanding the effectiveness of different interaction modality combinations for this population.

5. Discussion

Participants across studies reported similar needs but in a different priority order, and this scoping review is not able to (i) recommend a definitive priority order of needs, (ii) identify if needs are relatable to technologies or devices, or (iii) attribute differences to the context of use, cultural differences, participant demographics, or the way MCI is affecting participants' lives. Mondellini et al. (2022) found that user needs appear to be location-specific but further research is required to understand which needs are location-specific versus generalised.

Fadzil et al. (2024) completed a review of existing technology solutions for older people with cognitive impairments and found that current solutions are focused on (i) caregiver support, (ii) strengthening cognition, (iii) cognitive rehabilitation, and (iv) using technology for disease prevention and/or self-management. Fadzil et al. (2024) does not comment on reported needs, technology preferences, or opinions about existing solutions. Neither does it describe how well existing technology supports user needs, or how well technology is aligned to users' preferred ways of doing things. This gap contributes to the lack of understanding of TA by older people with MCI.

Our review identified that security and privacy are important for older people with MCI, nonetheless they are prepared to compromise these to feel safe. However, they do not want to be continuously watched or feel like they are under surveillance. Nastjuk et al. (2024) used the term 'techno-invasion' to describe the stress caused by constant observation and monitoring. Solutions must balance the need for the user's privacy and security with their need for safety and well-being.

A positive UX is a significant enabler for technology acceptance, and ease of use contributes greatly to UX, which suggests that designers must give both priority. User attitude has been identified in technology acceptance models as a determinant of use, and several studies commented that MCI has an impact on a person's attitude to technology use (Christiansen et al., 2020; Leese et al., 2021). This observation has also been made by other researchers (Bernini et al., 2023) who noted that we need greater understanding about how sociodemographic factors and cognition affect attitude.

Some older people with MCI are not willing to connect with a robot because they prefer to interact with a human, while others are comfortable engaging with anthropomorphic solutions. Our review identified that participants who created an emotional connection with an anthropomorphic solution were vulnerable to becoming depressed once the solution was no longer available. This raises important

issues for designers about how to support users if technology solutions fail, and ethical issues about how to manage emotional connection and attachment to more anthropomorphic solutions. It illustrates that technology represents part of the solution but not the entire solution (Lindqvist et al., 2018), and that service providers must balance the need for human connection with the need to increase efficiency and reduce demand on health services.

Our review found that participants experience a variety of usability and usage issues, and that flexibility of use and an ability to configure a solution increases ease of use. Older people with MCI feel more comfortable, confident and in control when solutions are consistent, predictable and integrate into their existing lifestyles and routines. People who use multiple toolsets would benefit from consistency and seamless integration of these, and this should be considered by technology providers. Overall, our analysis reveals that technology solutions should support how people behave and live, not require them to change and adapt to how the technology operates.

Some studies recommend that technology solutions for older people with MCI should be designed together with this population (Christiansen et al., 2020; Lazarou et al., 2021; Leese et al., 2021; Quintana et al., 2020; Shin et al., 2022; Votis et al., 2015; Zafeiridi et al., 2018) to ensure that all needs are identified and appropriately prioritised. This recommendation is supported by our findings which shows that while there is consistency in the top priority need, there are differences in how participants in different locations prioritise the order of needs. Existing research shows that there is cultural and contextual influence on TA and Kolkowska & Soja (2017) identified differences in the needs and priorities for independent living of older people in Sweden and Poland, and the technologies they would consider using. Given the evidence for the importance of perceived usefulness and ease of use as factors for TA, it is critical to understand the needs and characteristics of the target user base so we can design to maximise TA. User centred design (UCD), first proposed by Kling (1977), is a design methodology which focuses on usability and UX. UCD promotes inclusion of end users in every stage of solution creation, starting with initial data gathering to understand users' characteristics, environment of use and requirements. UCD is iterative and incorporates regular artefact evaluation and refinement based on user feedback. Köhler et al. (2024) describes how UCD processes and techniques were applied to design assistive technologies for people with dementia and notes it is an effective way to accurately capture requirements and ensure solution usability and acceptance.

5.1. Scope of future work

This review revealed that older people with MCI have opinions about how and when they want to use technology, and it is imperative that future solutions are designed collaboratively with this population. Research is needed to accurately identify the needs of older people with MCI so we understand what would be considered useful, and how best to position technology in their lives. It would also be beneficial to identify which needs are common and which needs vary depending on demographics, location or other factors.

Solutions designed for older people with MCI must create a positive experience because this affects a user's comfort, confidence and overall well-being. This review collated suggestions from participants, but more research is required to fully understand the factors to be considered.

Participant feedback suggests that personalisation and control/enablement are important for older people, but it is not clear how choice with respect to technology, device and interaction modality affects TA. This review identified that older people with MCI do have preferred devices and interaction modalities, however further work is needed to fully understand effectiveness of different combinations of interaction modalities and how these are influenced by effects of MCI, context of use, device being used and task being performed.

Based on the findings, older people with MCI want to have autonomy, independence, and feel safe. They are accepting of technology if it positively contributes to their lifestyle and provides a sense of wellbeing. Future research should aim to provide clarity about how to effectively meet safety, privacy and security needs, and establish technology as an enabler for independence and autonomy in older age.

Finally, collection of longitudinal data about technology use by older people with MCI would capture changes to usage patterns, preferences and adoption factors as MCI advances, and enable us to understand how solution designs should allow for adaption to support MCI progression.

5.2. Study strengths and limitations

This review comprehensively searched nine databases for studies over a 10-year period. It considered research about a broad set of technology solutions proposed for older people with MCI, in the pre and post Covid-19 environments.

However, the study is not without limitations. This scoping review only included studies in English, so it is possible untranslated relevant studies were overlooked. Most studies published their outcomes promptly after data collection, however (Gasteiger et al., 2022) began data gathering in 2016 but did not publish the results until 2022. This is a long time in terms of technology evolution and potential for change in peoples' opinions and attitudes. Some studies did not analyse non-verbal feedback, so it is possible that important information was missed (Contreras-Somoza et al., 2022; Irazoki et al., 2021).

Most studies established an MCI diagnosis using the Montreal Cognitive Assessment (MoCA) (Nasreddine et al., 2005) and/or the Mini-Mental State Examination (Folstein et al., 1975) or Petersen's criteria (Petersen et al., 1999). However, the cut-off criteria for each assessment tool were not applied consistently across studies.

The definition of 'older adult' is not consistent across the 83 studies. Most studies considered 65+ as 'older', some studies nevertheless included participants aged between 48-59 (Afifi et al., 2023; Bartels et al., 2020; Contreras-Somoza et al., 2022; Gasteiger et al., 2022; Hassandra et al., 2021; Hedman et al., 2018; Matsangidou et al., 2023; Zafeiridi et al., 2018). Some studies did not have an equal representation of genders.

Many studies listed small participant numbers or a lack of cultural diversity as limitations, and most studies included participants from only one location, meaning it may not be possible to generalise outcomes. Less than half the studies were completed in a real-life setting, so outcomes may not be fully representative of real-life results.

Studies did not collect a consistent set of participant data (such as IT literacy, existing devices and technology being used, education level, or profession) so it is not possible to comment on how these may have impacted participants' opinions, although age, sex, education level or experience are listed as moderators in existing technology acceptance models such as TAM, UTAUT and MATOA.

Some studies did not have people with MCI represented in all phases or excluded people with physical limitations, so the opinions of these people have not been considered.

6. Conclusions

This scoping review identified that improving or maintaining their current level of cognition is the priority need for older people with MCI. Proposed technology solutions are perceived as useful by this population, even though gaps exist where functional support is missing. However, they are not perceived as completely easy to use, due to a variety of usability issues. In addition, technology solutions may have a positive or negative effect on the user's comfort, confidence, self-esteem, self-

image, and overall well-being, depending on the feelings and emotions triggered by the solution design. Older people with MCI have preferences for how they use and interact with technology, and which devices they use. They prefer multimodal interaction, especially speech, visual/text and touch, because it is effective and provides options for use, and devices which are comfortable, convenient, light, readily available, cost-effective, and have large screens. Future work should focus on (i) gathering information about needs of older people with MCI and clarifying how these are dependent on location, demographics or other factors (ii) improving ease of use and UX, (iii) enabling customisation and personalisation, (iv) further exploring interaction preferences and effectiveness of different interaction modes, (v) providing options for multimodal interaction, and (vi) integrating technology solutions more seamlessly into people's existing lifestyle and routines.

Acknowledgements

The authors would like to thank University of Canberra librarian Murray Turner for his advice regarding databases to search.

Funding

The first author wishes to gratefully acknowledge the support of her research by an 'Australian Government Research Training Program Scholarship'.

Conflict of interest

The authors declare no conflict of interest.

Ethics approval

No ethics approval was required for this paper.

References

- Afifi, T., Collins, N., Rand, K., Otmar, C., Mazur, A., Dunbar, N. E., Fujiwara, K., Harrison, K., & Logsdon, R. (2023). Using Virtual Reality to Improve the Quality of Life of Older Adults with Cognitive Impairments and their Family Members who Live at a Distance. *Health Communication*, 38(9), 1904–1915. https://doi.org/10.1080/10410236.2022.2040170
- Almalki, Z. S., & Simsim, D. A. (2020). The Role of Health Technology in Transforming Healthcare Delivery and Enhancing Spending Efficiency . *Global Journal of Medical Therapeutics*, 2(3). https://doi.org/10.46982/gjmt.2020.107
- Anderson, N. D. (2019). State of the science on mild cognitive impairment (MCI). *CNS Spectrums*, 24(1), 78–87. https://doi.org/10.1017/S1092852918001347
- Australian Bureau of Statistics. (2023, November 23). *Population Projections, Australia*. https://www.abs.gov.au/statistics/people/population/population-projections-australia/latestrelease
- Australian Government. (2021, March 1). *Final Report: Care, Dignity and Respect*. https://www.royalcommission.gov.au/aged-care/final-report
- Bartels, S. L., van Knippenberg, R. J. M., Malinowsky, C., Verhey, F. R. J., & de Vugt, M. E. (2020). Smartphone-Based Experience Sampling in People With Mild Cognitive Impairment: Feasibility and Usability Study. *JMIR Aging*, *3*(2), e19852. https://doi.org/10.2196/19852
- Beentjes, K. M., Kerkhof, Y. J. F., Neal, D. P., Ettema, T. P., Koppelle, M. A., Meiland, F. J. M., Graff, M., & Dröes, R.-M. (2020). Process evaluation of the FindMyApps program trial among people with dementia or MCI and their caregivers based on the MRC guidance. *Gerontechnology*, 20(1), 1–15. https://doi.org/10.4017/gt.2020.20.406.11
- Bernini, S., Ballante, E., Fassio, F., Panzarasa, S., Quaglini, S., Riccietti, C., Costa, A., Cappa, S. F., Tassorelli, C., Vecchi, T., & Bottiroli, S. (2023). In person versus remote cognitive rehabilitation in patients with subjective cognitive decline or neurocognitive disorders: what factors drive patient's preference? *Frontiers in Psychology*, *14*. https://doi.org/10.3389/fpsyg.2023.1266314
- Bernini, S., Panzarasa, S., Quaglini, S., Costa, A., Picascia, M., Cappa, S. F., Cerami, C., Tassorelli, C., Vecchi, T., & Bottiroli, S. (2023). HomeCoRe system for telerehabilitation in individuals at risk of dementia: A usability and user experience study. *Frontiers in Medicine*, 10. https://doi.org/10.3389/fmed.2023.1129914
- Bogza, L.-M., Patry-Lebeau, C., Farmanova, E., Witteman, H. O., Elliott, J., Stolee, P., Hudon, C., & Giguere, A. M. C. (2020). User-Centered Design and Evaluation of a Web-Based Decision Aid for Older Adults Living With Mild Cognitive Impairment and Their Health Care Providers: Mixed Methods Study. *Journal of Medical Internet Research*, *22*(8), e17406. https://doi.org/10.2196/17406
- Bouzida, A., Kubota, A., Cruz-Sandoval, D., Twamley, E. W., & Riek, L. D. (2024). CARMEN: A Cognitively Assistive Robot for Personalized Neurorehabilitation at Home. *Proceedings of the* 2024 ACM/IEEE International Conference on Human-Robot Interaction, 55–64. https://doi.org/10.1145/3610977.3634971
- Chang, C.-H., Yeh, C.-H., Chang, C.-C., & Lin, Y.-C. (2022). Interactive Somatosensory Games in Rehabilitation Training for Older Adults With Mild Cognitive Impairment: Usability Study. *JMIR Serious Games*, *10*(3), e38465. https://doi.org/10.2196/38465
- Chen, K., & Chan, A. H. S. (2014). Gerontechnology acceptance by elderly Hong Kong Chinese: a senior technology acceptance model (STAM). *Ergonomics*, *57*(5), 635–652. https://doi.org/10.1080/00140139.2014.895855
- Chen, K., Lou, V. W. Q., & Lo, S. S. C. (2021). Exploring the acceptance of tablets usage for cognitive training among older people with cognitive impairments: A mixed-methods study. *Applied Ergonomics*, 93, 103381. https://doi.org/10.1016/j.apergo.2021.103381
- Christiansen, L., Lindberg, C., Sanmartin Berglund, J., Anderberg, P., & Skär, L. (2020). Using Mobile Health and the Impact on Health-Related Quality of Life: Perceptions of Older Adults with Cognitive Impairment. *International Journal of Environmental Research and Public Health*, 17(8), 2650. https://doi.org/10.3390/ijerph17082650

Collette, B., Shotwell, J., Shepherd, A., Shepherd, K., Renzi-Hammond, L. M., & Beer, J. M. (2021). Developing an Integrated Virtual Assistant (IVA): Feasibility of a Behavior Tracking and Reminder Prototype Solution to Assist Persons with Dementia and Their Care Partners. *Proceedings of the Human Factors and Ergonomics Society Annual Meeting*, 65(1), 16–20. https://doi.org/10.1177/1071181321651279

Common voice. (2024, December 18). https://commonvoice.mozilla.org/en

- Contreras-Somoza, L. M., Irazoki, E., Castilla, D., Botella, C., Toribio-Guzmán, J. M., Parra-Vidales, E., Suso-Ribera, C., Suárez-López, P., Perea-Bartolomé, M. V., & Franco-Martín, M. Á. (2020). Study on the Acceptability of an ICT Platform for Older Adults with Mild Cognitive Impairment. *Journal of Medical Systems*, 44(7), 120. https://doi.org/10.1007/s10916-020-01566-x
- Contreras-Somoza, L. M., Toribio-Guzmán, J. M., Sánchez-Gómez, M. C., Irazoki, E., Martín-Cilleros, M. V., Verdugo-Castro, S., Parra-Vidales, E., Perea-Bartolomé, M. V., & Franco-Martín, M. Á. (2022). Perceptions of Older People with Cognitive Impairment, Caregivers, and Professionals about ehcoBUTLER (Tablet Health Care Platform): A Qualitative Focus Group Study. *International Journal of Environmental Research and Public Health*, *19*(11), 6761. https://doi.org/10.3390/ijerph19116761
- Cunnah, K., Howe, D., Thorpe, J., Dunn, R., Platt, R., White, C., Paulson, K., & Wolverson, E. (2021). Training people with dementia/cognitive impairment and their carers in the use of web-based supportive technologies (Innovative practice). *Dementia*, 20(2), 796–806. https://doi.org/10.1177/1471301219887592
- Davis, F. D. (1986). A technology acceptance model for empirically testing new end-user information systems: theory and results. [[Online]. Available from: http://dspace.mit.edu/handle/1721.1/15192].
- Dementia Australia. (2024, December 17). https://www.dementia.org.au
- Dementia in Australia. (2024, September 13). https://www.aihw.gov.au/reports/dementia/dementia-in-aus/contents/population-health-impacts-of-dementia/prevalence-of-dementia
- Demiris, G., Thompson, H. J., Lazar, A., & Lin, S.-Y. (2016). Evaluation of a Digital Companion for Older Adults with Mild Cognitive Impairment. *AMIA* ... *Annual Symposium Proceedings*. *AMIA Symposium*, 2016, 496–503.
- Department of Health and Aged Care. (2024, December). *National Dementia Action Plan 2024-2034*. https://www.health.gov.au/sites/default/files/2024-12/national-dementia-action-plan-2024-2034.pdf
- Díaz-Mardomingo, M., García-Herranz, S., Rodríguez-Fernández, R., Venero, C., & Peraita, H. (2017).
 Problems in Classifying Mild Cognitive Impairment (MCI): One or Multiple Syndromes? *Brain Sciences*, 7(9), 111. https://doi.org/10.3390/brainsci7090111
- Emery, V. K., Edwards, P. J., Jacko, J. A., Moloney, K. P., Barnard, L., Kongnakorn, T., Sainfort, F., & Scott,
 I. U. (2002). Toward achieving universal usability for older adults through multimodal feedback. *Proceedings of the 2003 Conference on Universal Usability*, 46–53.
 https://doi.org/10.1145/957205.957214
- Fadzil, N. H. M., Shahar, S., Singh, D. K. A., Rajikan, R., Vanoh, D., Mohamad Ali, N., & Mohd Noah, S. A. (2024). Mapping the landscape: A bibliometric analysis of information and communication technology adoption by older adults with cognitive frailty or impairment. *Geriatrics & Gerontology International*, 24(3), 251–262. https://doi.org/10.1111/ggi.14814
- Folstein, M. F., Folstein, S. E., & McHugh, P. R. (1975). "Mini-mental state." *Journal of Psychiatric Research*, *12*(3), 189–198. https://doi.org/10.1016/0022-3956(75)90026-6
- Franco-Martín, M. A., Diaz-Baquero, A. A., Bueno-Aguado, Y., Cid-Bartolomé, M. T., Parra Vidales, E., Perea Bartolomé, M. V., de la Torre Díez, I., & van der Roest, H. G. (2020). Computer-based cognitive rehabilitation program GRADIOR for mild dementia and mild cognitive impairment: new features. *BMC Medical Informatics and Decision Making*, 20(1), 274. https://doi.org/10.1186/s12911-020-01293-w
- Gao, Q., & Sun, Q. (2015). Examining the Usability of Touch Screen Gestures for Older and Younger Adults. *Human Factors: The Journal of the Human Factors and Ergonomics Society*, *57*(5), 835– 863. https://doi.org/10.1177/0018720815581293
- Gasteiger, N., Ahn, H. S., Lee, C., Lim, J., MacDonald, B. A., Kim, G. H., & Broadbent, E. (2022b). Participatory Design, Development, and Testing of Assistive Health Robots with Older Adults: An

International Four-year Project. *ACM Transactions on Human-Robot Interaction*, *11*(4), 1–19. https://doi.org/10.1145/3533726

- Gelonch, O., Ribera, M., Codern-Bové, N., Ramos, S., Quintana, M., Chico, G., Cerulla, N., Lafarga, P., Radeva, P., & Garolera, M. (2019). Acceptability of a lifelogging wearable camera in older adults with mild cognitive impairment: a mixed-method study. *BMC Geriatrics*, *19*(1), 110. https://doi.org/10.1186/s12877-019-1132-0
- Gillis, C., Mirzaei, F., Potashman, M., Ikram, M. A., & Maserejian, N. (2019). The incidence of mild cognitive impairment: A systematic review and data synthesis. *Alzheimer's & Dementia: Diagnosis, Assessment & Disease Monitoring, 11*(1), 248–256. https://doi.org/10.1016/j.dadm.2019.01.004
- Guzman-Parra, J., Barnestein-Fonseca, P., Guerrero-Pertiñez, G., Anderberg, P., Jimenez-Fernandez, L., Valero-Moreno, E., Goodman-Casanova, J. M., Cuesta-Vargas, A., Garolera, M., Quintana, M., García-Betances, R. I., Lemmens, E., Sanmartin Berglund, J., & Mayoral-Cleries, F. (2020).
 Attitudes and Use of Information and Communication Technologies in Older Adults With Mild Cognitive Impairment or Early Stages of Dementia and Their Caregivers: Cross-Sectional Study. *Journal of Medical Internet Research*, *22*(6), e17253. https://doi.org/10.2196/17253
- Haesner, M., O'Sullivan, J. L., Gövercin, M., & Steinhagen-Thiessen, E. (2015). Requirements of older adults for a daily use of an internet-based cognitive training platform. *Informatics for Health and Social Care*, 40(2), 139–153. https://doi.org/10.3109/17538157.2013.879149
- Harris, M. T., & Rogers, W. A. (2023). Developing a Healthcare Technology Acceptance Model (H-TAM) for Older Adults with Hypertension. *Ageing and Society*, *43*(4), 814–834. https://doi.org/10.1017/S0144686X21001069
- Hassandra, M., Galanis, E., Hatzigeorgiadis, A., Goudas, M., Mouzakidis, C., Karathanasi, E. M., Petridou, N., Tsolaki, M., Zikas, P., Evangelou, G., Papagiannakis, G., Bellis, G., Kokkotis, C., Panagiotopoulos, S. R., Giakas, G., & Theodorakis, Y. (2021). A Virtual Reality App for Physical and Cognitive Training of Older People With Mild Cognitive Impairment: Mixed Methods Feasibility Study. JMIR Serious Games, 9(1), e24170. https://doi.org/10.2196/24170
- Health Resource Directory. (2024, December 17). https://healthresourcedirectory.org.au
- Heckhausen, J., & Schulz, R. (1995). A life-span theory of control. *Psychological Review*, *102*(2), 284–304. https://doi.org/10.1037/0033-295X.102.2.284
- Hedman, A., Kottorp, A., Almkvist, O., & Nygård, L. (2018). Challenge levels of everyday technologies as perceived over five years by older adults with mild cognitive impairment. *International Psychogeriatrics*, 30(10), 1447–1454. https://doi.org/10.1017/S1041610218000285
- Hedman, A., Lindqvist, E., & Nygård, L. (2016). How older adults with mild cognitive impairment relate to technology as part of present and future everyday life: a qualitative study. *BMC Geriatrics*, *16*(1), 73. https://doi.org/10.1186/s12877-016-0245-y
- Heerink, M., Kröse, B., Evers, V., & Wielinga, B. (2010). Assessing Acceptance of Assistive Social Agent Technology by Older Adults: the Almere Model. *International Journal of Social Robotics*, *2*(4), 361–375. https://doi.org/10.1007/s12369-010-0068-5
- Holthe, T., Halvorsrud, L., Karterud, D., Hoel, K.-A., & Lund, A. (2018). Usability and acceptability of technology for community-dwelling older adults with mild cognitive impairment and dementia: a systematic literature review. *Clinical Interventions in Aging, Volume 13*, 863–886. https://doi.org/10.2147/CIA.S154717
- Horn, B. L., Albers, E. A., Mitchell, L. L., Jutkowitz, E., Finlay, J. M., Millenbah, A. N., Seifert, G. J., Hedin, D. S., Knutson, M. J., Kramer, K. M., & Mikal, J. P. (2023). Can Technology-Based Social Memory Aids Improve Social Engagement? Perceptions of a Novel Memory Aid for Persons With Memory Concerns. *Journal of Applied Gerontology*, *42*(3), 399–408. https://doi.org/10.1177/07334648221134869
- Hu, H.-J.-X., Chen, L.-H., & Liu, Y.-C. (2018). Simplicity is Not Always Best. *Proceedings of the 2018* ACM International Conference on Interactive Surfaces and Spaces, 375–380. https://doi.org/10.1145/3279778.3279910
- Huang, D., Chen, Q., Huang, S. (Sam), & Liu, X. (2024). Consumer intention to use service robots: a cognitive–affective–conative framework. *International Journal of Contemporary Hospitality Management*, 36(6), 1893–1913. https://doi.org/10.1108/IJCHM-12-2022-1528

- Hyzy, M., Bond, R., Mulvenna, M., Bai, L., Dix, A., Leigh, S., & Hunt, S. (2022). System Usability Scale Benchmarking for Digital Health Apps: Meta-analysis. *JMIR MHealth and UHealth*, *10*(8), e37290. https://doi.org/10.2196/37290
- Infarinato, F., Jansen-Kosterink, S., Romano, P., van Velsen, L., op den Akker, H., Rizza, F., Ottaviani, M., Kyriazakos, S., Wais-Zechmann, B., Garschall, M., Bonassi, S., & Hermens, H. J. (2020).
 Acceptance and Potential Impact of the eWALL Platform for Health Monitoring and Promotion in Persons with a Chronic Disease or Age-Related Impairment. *International Journal of Environmental Research and Public Health*, *17*(21), 7893. https://doi.org/10.3390/ijerph17217893
- Irazoki, E., Sánchez-Gómez, M. C., Contreras-Somoza, L. M., Toribio-Guzmán, J. M., Martín-Cilleros, M. V., Verdugo-Castro, S., Jenaro-Río, C., & Franco-Martín, M. A. (2021). A Qualitative Study of the Cognitive Rehabilitation Program GRADIOR for People with Cognitive Impairment: Outcomes of the Focus Group Methodology. *Journal of Clinical Medicine*, *10*(4), 859. https://doi.org/10.3390/jcm10040859
- Jacko, J., Emery, V. K., Edwards, P. J., Ashok, M., Barnard, L., Kongnakorn, T., Moloney, K. P., & Sainfort, F. (2004). The effects of multimodal feedback on older adults' task performance given varying levels of computer experience. *Behaviour & Information Technology*, 23(4), 247–264. https://doi.org/10.1080/01449290310001659213
- Jakob, D. (2022). Voice Controlled Devices and Older Adults A Systematic Literature Review (pp. 175–200). https://doi.org/10.1007/978-3-031-05581-2_14
- Jian, C., Shi, H., Sasse, N., Rachuy, C., Schafmeister, F., Schmidt, H., & von Steinbüchel, N. (2014). Modality Preference in Multimodal Interaction for Elderly Persons (pp. 378–393). https://doi.org/10.1007/978-3-662-44485-6_26
- Kan John, P., Zhu, X., Gedeon, T., & Zhu, W. (2022). Evaluating Human Impressions of an Initiativetaking Robot. *CHI Conference on Human Factors in Computing Systems Extended Abstracts*, 1– 7. https://doi.org/10.1145/3491101.3519633
- Kling, R. (1977). The Organizational Context of User-Centered Software Designs. *MIS Quarterly*, 1(4), 41. https://doi.org/10.2307/249021
- Köhler, S., Perry, J., Biernetzky, O. A., Kirste, T., & Teipel, S. J. (2024). Ethics, design, and implementation criteria of digital assistive technologies for people with dementia from a multiple stakeholder perspective: a qualitative study. *BMC Medical Ethics*, 25(1), 84. https://doi.org/10.1186/s12910-024-01080-6
- Kolkowska, E., & Soja, E. (2017). International Conference on ICT Management for Global Competitiveness and Economic Growth in Emerging Economies Wrocław, Poland, October 23-24, 2017. Attitudes towards ICT Solutions for Independent Living among Older Adults in Sweden and Poland: A Preliminary Study, 36–46.
- Korchut, A., Szklener, S., Abdelnour, C., Tantinya, N., Hernández-Farigola, J., Ribes, J. C., Skrobas, U., Grabowska-Aleksandrowicz, K., Szczęśniak-Stańczyk, D., & Rejdak, K. (2017). Challenges for Service Robots—Requirements of Elderly Adults with Cognitive Impairments. *Frontiers in Neurology*, 8. https://doi.org/10.3389/fneur.2017.00228
- Kubota, A., Cruz-Sandoval, D., Kim, S., Twamley, E. W., & Riek, L. D. (2022). Cognitively Assistive Robots at Home: Translating Clinical Interventions to Robots. *Alzheimer's & Dementia*, *18*(S2). https://doi.org/10.1002/alz.062600
- Law, M., Ahn, H. S., MacDonald, B., Vasjakovic, D.-S., Lim, J., Lee, M. H., Sutherland, C., Peri, K., Kerse, N., & Broadbent, E. (2019). User Testing of Cognitive Training Games for People with Mild Cognitive Impairment: Design Implications (pp. 464–473). https://doi.org/10.1007/978-3-030-35888-4_43
- Lazarou, I., Stavropoulos, T. G., Mpaltadoros, L., Nikolopoulos, S., Koumanakos, G., Tsolaki, M., & Kompatsiaris, I. (Yiannis). (2021). Human Factors and Requirements of People with Cognitive Impairment, Their Caregivers, and Healthcare Professionals for mHealth Apps Including Reminders, Games, and Geolocation Tracking: A Survey-Questionnaire Study. *Journal of Alzheimer's Disease Reports*, 5(1), 497–513. https://doi.org/10.3233/ADR-201001
- Lee, J.-H., Poliakoff, E., & Spence, C. (2009). *The Effect of Multimodal Feedback Presented via a Touch Screen on the Performance of Older Adults* (pp. 128–135). https://doi.org/10.1007/978-3-642-04076-4_14

- Leese, M. I., Dorociak, K. E., Noland, M., Gaugler, J. E., Mattek, N., & Hughes, A. (2021). Use of in-home activity monitoring technologies in older adult veterans with mild cognitive impairment: The impact of attitudes and cognition. *Gerontechnology*, 20(2), 1–12. https://doi.org/10.4017/gt.2021.20.2.10.06
- Lindqvist, E., PerssonVasiliou, A., Hwang, A. S., Mihailidis, A., Astelle, A., Sixsmith, A., & Nygård, L. (2018). The contrasting role of technology as both supportive and hindering in the everyday lives of people with mild cognitive deficits: a focus group study. *BMC Geriatrics*, *18*(1), 185. https://doi.org/10.1186/s12877-018-0879-z
- Liu, H., Wang, W., Liu, Y., Song, F., Wang, S., & Guo, H. (2023). Study on the Differences of Icon Cognition of Graphical Interface for Age-Friendly Design. *Journal of Gerontological Social Work*, 66(5), 662–679. https://doi.org/10.1080/01634372.2022.2139319
- Liu, M., Wang, C., & Hu, J. (2023). Older adults' intention to use voice assistants: Usability and emotional needs. *Heliyon*, 9(11), e21932. https://doi.org/10.1016/j.heliyon.2023.e21932
- Madjaroff, G., & Mentis, H. (2017). Narratives of Older Adults with Mild Cognitive Impairment and Their Caregivers. *Proceedings of the 19th International ACM SIGACCESS Conference on Computers and Accessibility*, 140–149. https://doi.org/10.1145/3132525.3132554
- Manca, M., Paternò, F., Santoro, C., Zedda, E., Braschi, C., Franco, R., & Sale, A. (2021). The impact of serious games with humanoid robots on mild cognitive impairment older adults. *International Journal of Human-Computer Studies*, *145*, 102509. https://doi.org/10.1016/j.ijhcs.2020.102509
- Manera, V., Chapoulie, E., Bourgeois, J., Guerchouche, R., David, R., Ondrej, J., Drettakis, G., & Robert, P. (2016). A Feasibility Study with Image-Based Rendered Virtual Reality in Patients with Mild Cognitive Impairment and Dementia. *PLOS ONE*, *11*(3), e0151487. https://doi.org/10.1371/journal.pone.0151487
- Mathur, N., Dhodapkar, K., Zubatiy, T., Li, J., Jones, B., & Mynatt, E. (2022a). A Collaborative Approach to Support Medication Management in Older Adults with Mild Cognitive Impairment Using Conversational Assistants (CAs). *Proceedings of the 24th International ACM SIGACCESS Conference on Computers and Accessibility*, 1–14. https://doi.org/10.1145/3517428.3544830
- Matsangidou, M., Solomou, T., Frangoudes, F., Ioannou, K., Theofanous, P., Papayianni, E., & Pattichis, C. S. (2023). Affective Out-World Experience via Virtual Reality for Older Adults Living with Mild Cognitive Impairments or Mild Dementia. *International Journal of Environmental Research and Public Health*, 20(4), 2919. https://doi.org/10.3390/ijerph20042919
- Mehrabian, S., Extra, J., Pino, M., Traykov, L., Rigaud, A.-S., & Wu, Y.-H. (2014). The perceptions of cognitively impaired patients and their caregivers of a home telecare system. *Medical Devices: Evidence and Research*, 21. https://doi.org/10.2147/MDER.S70520
- Mitterfellner, R., D'Cunha, N. M., & Isbel, S. (2024). Occupation-Based Interventions to Improve Occupational Performance Among Older Adults Living in Long-Term Care: A Systematic Review. *The American Journal of Occupational Therapy*, *78*(1). https://doi.org/10.5014/ajot.2024.050441
- Mondellini, M., Arlati, S., Gapeyeva, H., Lees, K., Märitz, I., Pizzagalli, S. L., Otto, T., Sacco, M., & Teder-Braschinsky, A. (2022). User Experience during an Immersive Virtual Reality-Based Cognitive Task: A Comparison between Estonian and Italian Older Adults with MCI. *Sensors*, *22*(21), 8249. https://doi.org/10.3390/s22218249
- Moro, C., Lin, S., Nejat, G., & Mihailidis, A. (2019). Social Robots and Seniors: A Comparative Study on the Influence of Dynamic Social Features on Human–Robot Interaction. *International Journal of Social Robotics*, *11*(1), 5–24. https://doi.org/10.1007/s12369-018-0488-1
- Motti, L., Nadine, V., & Gorce, P. (2017). Interaction techniques for older adults using touchscreen devices: a literature review from 2000 to 2013. *Journal d'Interaction Personne-Système, Volume 3, Issue 2*(Special Issue "the best...). https://doi.org/10.46298/jips.3180
- Mueller, K. D., Hermann, B., Mecollari, J., & Turkstra, L. S. (2018). Connected speech and language in mild cognitive impairment and Alzheimer's disease: A review of picture description tasks. *Journal* of *Clinical and Experimental Neuropsychology*, 40(9), 917–939. https://doi.org/10.1080/13803395.2018.1446513
- Müller, S., Mychajliw, C., Reichert, C., Melcher, T., & Leyhe, T. (2016). Autobiographical Memory Performance in Alzheimer's Disease Depends on Retrieval Frequency. *Journal of Alzheimer's Disease*, *52*(4), 1215–1225. https://doi.org/10.3233/JAD-151071

- Nasreddine, Z. S., Phillips, N. A., Bédirian, V., Charbonneau, S., Whitehead, V., Collin, I., Cummings, J. L., & Chertkow, H. (2005). The Montreal Cognitive Assessment, MoCA: A Brief Screening Tool For Mild Cognitive Impairment. *Journal of the American Geriatrics Society*, 53(4), 695–699. https://doi.org/10.1111/j.1532-5415.2005.53221.x
- Nastjuk, I., Trang, S., Grummeck-Braamt, J.-V., Adam, M. T. P., & Tarafdar, M. (2024). Integrating and synthesising technostress research: a meta-analysis on technostress creators, outcomes, and IS usage contexts. *European Journal of Information Systems*, *33*(3), 361–382. https://doi.org/10.1080/0960085X.2022.2154712
- Nault, E., Baillie, L., & Broz, F. (2022). Investigating the Usability of a Socially Assistive Robotic Cognitive Training Task with Augmented Sensory Feedback Modalities for Older Adults. 2022 31st IEEE International Conference on Robot and Human Interactive Communication (RO-MAN), 735– 742. https://doi.org/10.1109/RO-MAN53752.2022.9900825
- Nie, Q., Nguyen, L. T., Myers, D., Gibson, A., Kerssens, C., Mudar, R. A., & Rogers, W. A. (2020). Design guidance for video chat system to support social engagement for older adults with and without mild cognitive impairment. *Gerontechnology : International Journal on the Fundamental Aspects of Technology to Serve the Ageing Society*, 20(1).
- Nielsen, J. (2024, January 30). *10 Usability Heuristics for User Interface Design*. https://www.nngroup.com/articles/ten-usability-heuristics/
- Nieto-Vieites, A., Mallo, S. C., Pérez-Blanco, L., Felpete-López, A., Lojo-Seoane, C., Facal, D., Juncos-Rabadán, O., & Pereiro, A. X. (2024). A narrative video game for adults with subjective and objective cognitive impairment. Design and preliminary results on user-interaction and efficacy. *Behaviour & Information Technology*, *43*(8), 1518–1530. https://doi.org/10.1080/0144929X.2023.2220042
- Ortega Morán, J. F., Pagador, J. B., Gilete Preciado, V., Moyano-Cuevas, J. L., Rodríguez Domínguez, T., Santurino Muñoz, M., & Sánchez Margallo, F. M. (2024). A Serious Game for Cognitive Stimulation of Older People With Mild Cognitive Impairment: Design and Pilot Usability Study. *JMIR Aging*, *7*, e41437–e41437. https://doi.org/10.2196/41437
- Page, M. J., McKenzie, J. E., Bossuyt, P. M., Boutron, I., Hoffmann, T. C., Mulrow, C. D., Shamseer, L., Tetzlaff, J. M., Akl, E. A., Brennan, S. E., Chou, R., Glanville, J., Grimshaw, J. M., Hróbjartsson, A., Lalu, M. M., Li, T., Loder, E. W., Mayo-Wilson, E., McDonald, S., ... Moher, D. (2021). The PRISMA 2020 statement: an updated guideline for reporting systematic reviews. *BMJ*, n71. https://doi.org/10.1136/bmj.n71
- Pednekar, S., Dhirawani, P., Shah, R., Shekokar, N., & Ghag, K. (2023). Voice-Based Interaction for an Aging Population: A Systematic Review. 2023 3rd International Conference on Intelligent Communication and Computational Techniques (ICCT), 1–8. https://doi.org/10.1109/ICCT56969.2023.10075801
- Petersen, R. C., Smith, G. E., Waring, S. C., Ivnik, R. J., Tangalos, E. G., & Kokmen, E. (1999). Mild Cognitive Impairment. *Archives of Neurology*, *56*(3), 303. https://doi.org/10.1001/archneur.56.3.303
- Piasek, J., & Wieczorowska-Tobis, K. (2018). Acceptance and Long-Term Use of a Social Robot by Elderly Users in a Domestic Environment. *2018 11th International Conference on Human System Interaction (HSI)*, 478–482. https://doi.org/10.1109/HSI.2018.8431348
- Pino, M., Boulay, M., Jouen, F., & Rigaud, A.-S. (2015). "Are we ready for robots that care for us?" Attitudes and opinions of older adults toward socially assistive robots. *Frontiers in Aging Neuroscience*, 7. https://doi.org/10.3389/fnagi.2015.00141
- Pitale, A., & Bhumgara, A. (2019). Human Computer Interaction Strategies Designing the User Interface. 2019 International Conference on Smart Systems and Inventive Technology (ICSSIT), 752–758. https://doi.org/10.1109/ICSSIT46314.2019.8987819
- Polcher, A., Wolfsgruber, S., Peters, O., Frölich, L., Wiltfang, J., Kornhuber, J., Hüll, M., Rüther, E., Lewczuk, P., Maier, W., Jessen, F., & Wagner, M. (2022). A Comparison of Operational Definitions for Mild Cognitive Impairment. *Journal of Alzheimer's Disease*, 88(4), 1663–1678. https://doi.org/10.3233/JAD-215548
- Proctor, R. W., & Vu, K. P. L. (2012). Human information processing: An overview for human-computer interaction. In The Human-Computer Interaction Handbook: Fundamentals, Evolving Technologies, and Emerging Application (J. A. Jacko, Ed.; 3rd ed.). Taylor and Francis Group.

- Quintana, M., Anderberg, P., Sanmartin Berglund, J., Frögren, J., Cano, N., Cellek, S., Zhang, J., & Garolera, M. (2020). Feasibility-Usability Study of a Tablet App Adapted Specifically for Persons with Cognitive Impairment—SMART4MD (Support Monitoring and Reminder Technology for Mild Dementia). *International Journal of Environmental Research and Public Health*, *17*(18), 6816. https://doi.org/10.3390/ijerph17186816
- Reid, K. (2024, September). *Mozilla Common Voice v19 dataset metadata coverage*. https://observablehq.com/@kathyreid/mozilla-common-voice-v19-dataset-metadata-coverage
- Rossi, S., Di Napoli, C., Garramone, F., Salvatore, E., & Santangelo, G. (2024). Personality-Based Adaptation of Robot Behaviour: Acceptability Results on Individuals with Cognitive Impairments. *International Journal of Social Robotics*, *16*(1), 211–226. https://doi.org/10.1007/s12369-023-01074-1
- Scase, M., Kreiner, K., & Ascolese, A. (2018). Development and Evaluation of Cognitive Games to Promote Health and Wellbeing in Elderly People with Mild Cognitive Impairment. *Studies in Health Technology and Informatics*, *248*, 255–262.
- Scheibe, M., Lang, C., Druschke, D., Arnold, K., Luntz, E., Schmitt, J., & Holthoff-Detto, V. (2021). Independent Use of a Home-Based Telemonitoring App by Older Patients With Multimorbidity and Mild Cognitive Impairment: Qualitative Study. *JMIR Human Factors*, 8(3), e27156. https://doi.org/10.2196/27156
- Schmidt, S., Isbel, S., John, B., Subramanian, R., & D'Cunha, N. (2024). Opinions of older people with mild cognitive impairment (MCI) about technology solutions, preferred devices, uses and interaction modality. https://doi.org/10.17605/OSF.IO/QVCX4
- Shamir, D., Loubani, K., Schaham, N. G., Buckman, Z., & Rand, D. (2024). Experiences of Older Adults with Mild Cognitive Impairment from Cognitive Self-Training Using Touchscreen Tablets. *Games for Health Journal*, *13*(1), 13–24. https://doi.org/10.1089/g4h.2023.0017
- Shin, M. H., McLaren, J., Ramsey, A., Sullivan, J. L., & Moo, L. (2022). Improving a Mobile Telepresence Robot for People With Alzheimer Disease and Related Dementias: Semistructured Interviews With Stakeholders. *JMIR Aging*, 5(2), e32322. https://doi.org/10.2196/32322
- Shneiderman, B. (2022). *Human-Centered AI*. Oxford University PressOxford. https://doi.org/10.1093/oso/9780192845290.001.0001
- Stogl, D., Armbruster, O., Mende, M., Hein, B., Wang, X., & Meyer, P. (2019). Robot-Based Training for People With Mild Cognitive Impairment. *IEEE Robotics and Automation Letters*, *4*(2), 1916–1923. https://doi.org/10.1109/LRA.2019.2898470
- Stramba-Badiale, C., Tuena, C., Goulene, K. M., Cipresso, P., Morelli, S., Rossi, M., D'Avenio, G., Stramba-Badiale, M., & Riva, G. (2024). Enhancing spatial navigation skills in mild cognitive impairment patients: a usability study of a new version of ANTaging software. *Frontiers in Human Neuroscience*, 17. https://doi.org/10.3389/fnhum.2023.1310375
- Tuena, C., Serino, S., Stramba-Badiale, C., Pedroli, E., Goulene, K. M., Stramba-Badiale, M., & Riva, G.
 (2023). Usability of an Embodied CAVE System for Spatial Navigation Training in Mild Cognitive Impairment. *Journal of Clinical Medicine*, *12*(5), 1949. https://doi.org/10.3390/jcm12051949
- Van Assche, M., Petrovic, M., Cambier, D., Calders, P., Van Gelder, P., & Van de Velde, D. (2024). The perspectives of older adults with mild cognitive impairment and their caregivers on the use of socially assistive robots in healthcare: exploring factors that influence attitude in a preimplementation stage. *Disability and Rehabilitation: Assistive Technology*, 19(1), 222–232. https://doi.org/10.1080/17483107.2022.2075477
- Venkatesh, Morris, Davis, & Davis. (2003). User Acceptance of Information Technology: Toward a Unified View. *MIS Quarterly*, *27*(3), 425. https://doi.org/10.2307/30036540
- Venkatesh, Thong, & Xu. (2012). Consumer Acceptance and Use of Information Technology: Extending the Unified Theory of Acceptance and Use of Technology. *MIS Quarterly*, 36(1), 157. https://doi.org/10.2307/41410412
- Venkatesh, V., & Bala, H. (2008). Technology Acceptance Model 3 and a Research Agenda on Interventions. *Decision Sciences*, *39*(2), 273–315. https://doi.org/10.1111/j.1540-5915.2008.00192.x
- Venkatesh, V., & Davis, F. D. (2000). A Theoretical Extension of the Technology Acceptance Model: Four Longitudinal Field Studies. *Management Science*, *4*6(2), 186–204. https://doi.org/10.1287/mnsc.46.2.186.11926

- Votis, K., Giakoumis, D., Vasileiadis, M., Doumpoulakis, S., Segkoyli, S., & Tzovaras, D. (2015). Mobile Cognitive Training Games for older adults with mild cognitive impairment. *Proceedings of the* 17th International Conference on Human-Computer Interaction with Mobile Devices and Services Adjunct, 932–935. https://doi.org/10.1145/2786567.2794307
- Wang, K. H., Chen, G., & Chen, H.-G. (2017). A model of technology adoption by older adults. *Social Behavior and Personality: An International Journal*, *45*(4), 563–572. https://doi.org/10.2224/sbp.5778
- Wargnier, P., Benveniste, S., Jouvelot, P., & Rigaud, A.-S. (2018). Usability assessment of interaction management support in LOUISE, an ECA-based user interface for elders with cognitive impairment. *Technology and Disability*, *30*(3), 105–126. https://doi.org/10.3233/TAD-180189
- Warnock, D., McGee-Lennon, M., & Brewster, S. (2013). Multiple notification modalities and older users. *Proceedings of the SIGCHI Conference on Human Factors in Computing Systems*, 1091–1094. https://doi.org/10.1145/2470654.2466139
- Weering, M., Jansen-Kosterink, S., & Tabak, M. (2019). The Implementation, Actual Use and User Experience of an Online Home Exercise Program That Fits the Needs of Older Adults with Mild Cognitive Impairments. Proceedings of the 5th International Conference on Information and Communication Technologies for Ageing Well and E-Health, 189–196. https://doi.org/10.5220/0007696801890196
- Wildebos, G., Peute, L., & Jaspers, M. (2017). Facilitators and Barriers of Electronic Health Record Patient Portal Adoption by Older Adults: A Literature Study. *Studies in Health Technology and Informatics*, *235*, 308–312. https://doi.org/doi:10.3233/978-1-61499-753-5-308
- Wolf, D., Besserer, D., Sejunaite, K., Schuler, A., Riepe, M., & Rukzio, E. (2019). A demonstration of cARe. *Proceedings of the 18th International Conference on Mobile and Ubiquitous Multimedia*, 1–4. https://doi.org/10.1145/3365610.3368472
- Wu, Y.-H., Cristancho-Lacroix, V., Fassert, C., Faucounau, V., de Rotrou, J., & Rigaud, A.-S. (2016). The Attitudes and Perceptions of Older Adults With Mild Cognitive Impairment Toward an Assistive Robot. *Journal of Applied Gerontology*, 35(1), 3–17. https://doi.org/10.1177/0733464813515092
- Wu, Y.-H., Wrobel, J., Cornuet, M., Kerhervé, H., Damnée, S., & Rigaud, A.-S. (2014). Acceptance of an assistive robot in older adults: a mixed-method study of human–robot interaction over a 1-month period in the Living Lab setting. *Clinical Interventions in Aging*, 801. https://doi.org/10.2147/CIA.S56435
- Yamazaki, R., Nishio, S., Nagata, Y., Satake, Y., Suzuki, M., Yamakawa, M., Figueroa, D., Ikeda, M., & Ishiguro, H. (2021). *A Preliminary Study of Robotic Media Effects on Older Adults with Mild Cognitive Impairment in Solitude* (pp. 453–463). https://doi.org/10.1007/978-3-030-90525-5_39
- Yap, Y.-Y., Tan, S.-H., & Choon, S.-W. (2022). Elderly's intention to use technologies: A systematic literature review. *Heliyon*, 8(1), e08765. https://doi.org/10.1016/j.heliyon.2022.e08765
- Yuan, F., Anderson, J. G., Wyatt, T. H., Lopez, R. P., Crane, M., Montgomery, A., & Zhao, X. (2022). Assessing the Acceptability of a Humanoid Robot for Alzheimer's Disease and Related Dementia Care Using an Online Survey. *International Journal of Social Robotics*, 14(5), 1223–1237. https://doi.org/10.1007/s12369-021-00862-x
- Yurkewich, A., Stern, A., Alam, R., & Baecker, R. (2018). A Field Study of Older Adults with Cognitive Impairment using Tablets for Communication at Home. *International Journal of Mobile Human Computer Interaction*, 10(2), 1–30. https://doi.org/10.4018/IJMHCI.2018040101
- Zafeiridi, P., Paulson, K., Dunn, R., Wolverson, E., White, C., Thorpe, J. A., Antomarini, M., Cesaroni, F., Scocchera, F., Landrin-Dutot, I., Malherbe, L., Lingiah, H., Bérard, M., Gironès, X., Quintana, M., Cortés, U., Barrué, C., Cortés, A., Paliokas, I., ... Tzovaras, D. (2018a). A Web-Based Platform for People With Memory Problems and Their Caregivers (CAREGIVERSPRO-MMD): Mixed-Methods Evaluation of Usability. *JMIR Formative Research*, 2(1), e4. https://doi.org/10.2196/formative.9083
- Zedda, E., Manca, M., Paterno, F., & Santoro, C. (2023). MCI Older Adults' User Experience with Introverted and Extraverted Humanoid Robot Personalities. *Proceedings of the 15th Biannual Conference of the Italian SIGCHI Chapter*, 1–12. https://doi.org/10.1145/3605390.3605405
- Zhang, B.-Y., & Gao, Y.-M. (2023). Evaluation of Older Adults' Preference Factors for Serious Games. 2023 9th International Conference on Control, Automation and Robotics (ICCAR), 324–329. https://doi.org/10.1109/ICCAR57134.2023.10151718

- Zhang, Q., & Liu, Y. (2022a). Home-based Dual Task Training for Older People with Mild Cognitive Impairment. *Proceedings of the Tenth International Symposium of Chinese CHI*, 196–202. https://doi.org/10.1145/3565698.3565784
- Zhang, Q., & Liu, Y. (2022b). Home-based Dual Task Training for Older People with Mild Cognitive Impairment. *Proceedings of the Tenth International Symposium of Chinese CHI*, 196–202. https://doi.org/10.1145/3565698.3565784
- Zhu, D., Al Mahmud, A., & Liu, W. (2024a). Digital Storytelling Intervention for Enhancing the Social Participation of People With Mild Cognitive Impairment: Co-Design and Usability Study. *JMIR Aging*, 7, e54138. https://doi.org/10.2196/54138
- Zhu, D., Al Mahmud, A., & Liu, W. (2024b). Digital Storytelling Intervention for Enhancing the Social Participation of People With Mild Cognitive Impairment: Co-Design and Usability Study. *JMIR Aging*, 7, e54138. https://doi.org/10.2196/54138
- Zubatiy, T., Vickers, K. L., Mathur, N., & Mynatt, E. D. (2021). Empowering Dyads of Older Adults With Mild Cognitive Impairment And Their Care Partners Using Conversational Agents. *Proceedings of the 2021 CHI Conference on Human Factors in Computing Systems*, 1–15. https://doi.org/10.1145/3411764.3445124

Appendix

Tables

Table 1: Summary of extracted data, sorted alphabetically by author

Study details	Study type	Type of technology	Purpose of solution	Participant details
Afifi, T. et al., 2023, USA	Quantitative	VR headset	Social interaction / messaging / chat / information provision	Female - 18, Male - 3, Location - community centre - 9 had MCI
Bartels, S. L. et al., 2020, Netherlands	Mixed methods	Mobile phone	Lifestyle/ADL support, social interaction / companionship	Female - 5, Male - 16, Location - home
Beentjes, K. M. et al., 2021, Netherlands	Mixed methods	Touch screen laptop or tablet	Lifestyle/ADL support, social interaction / companionship - helps people find apps for self- management and meaningful activities	Female - 8 (3 in experimental group, 5 in control group), Male - 12 (7 in experimental group, 5 in control group), Location - home
Bernini, S. et al., 2023, Italy	Mixed methods	Touch screen laptop or tablet	Cognitive behaviour training (CBT)	Female - 5, Male - 5, Location - home
Bernini, S. et al., 2023, Italy	Quantitative	PC	Cognitive behaviour training (CBT)	Female - 17 (telehealth), 13 (in-person), Male - 14 (telehealth), 12 (in-person), Location - clinic (PC) or home (laptop)
Bogza, L. et al., 2020, Canada	Mixed methods	Web / online solution	Decision aid	Female - 6, Male - 6, Location - clinic, research centre, or participant home
Bouzida, A. et al., 2024, USA	Mixed methods	Robot with integrated touch screen	Cognitive behaviour training (CBT)	Female - 1, Male - 2, Location - home
Chang, C. et al., 2022, Taiwan	Quantitative	Screen and gesture sensitive device	Physical and cognitive training	Female - 8, Male - 7, Location - clinic
Chen, K. et al., 2021, Hong Kong	Mixed methods	Touch screen laptop or tablet	Cognitive behaviour training (CBT)	Female - Evaluation - 44, Focus group - 4 (same people), Male - Evaluation - 13, Focus group - 0, Location - clinic
Christiansen, L. et al., 2020, Sweden	Qualitative	No device	Data collection e.g. UI design feedback, about technology use or acceptance, icon design preferences, changes to cognition, cognitive training/games design, needs for robotic assistants	Female - 6 (2 were 70 - 75, 4 were over 81), Male - 12 (4 were 70 - 75, 6 were 76 - 80, 2 were over 81), Location - home (15), lab (3)
Collette, B. et al., 2021, USA	Qualitative	Integrated virtual assistant	Health or medication management e.g. BP, reminders to drink water	Female - 7, Male - 3, Location - clinic
Contreras-Somoza, L. M. et al., 2022, Spain	Qualitative	Touch screen laptop or tablet	Lifestyle/ADL support, social interaction / companionship	Female - 11, Male - 2, Location - clinic

Study details	Study type	Type of technology	Purpose of solution	Participant details
Contreras-Somoza, L. M. et al., 2020, Spain, Italy, Greece, Netherlands, Slovenia, France, Serbia, Israel	Qualitative	Touch screen laptop or tablet	Lifestyle/ADL support, social interaction / companionship	Female - 21, Male - 14, Survey - 35 participants (15 Spain, 4 Netherlands, 2 Italy, 2 France, 4 Israel, 5 Serbia, 3 Slovenia)
Cunnah, K. et al., 2021, United Kingdon	Qualitative	Web / online solution	Social interaction / messaging / chat / information provision	Total - 100, Location - home - 100 dyads, 49 (control) 51 (intervention) - intervention group got 1:1 training, followed by group training, 25% drop-out, 75 dyads completed study (39 control and 36 intervention)
Dekker-van Weering, M. G. H. et al., 2019, Netherlands	Qualitative	Web / online solution	Physical and cognitive training	Female - 43, Male - 14, Location - clinic
Demiris, G. et al., 2016, USA	Mixed methods	Smart conversational assistant with touch screen (e.g. Google Home, Alexa)	Companionship and reminders (virtual pet)	Female - 10, Male - 0, Location - home
Dixon, E. et al., 2022, USA	Qualitative	No device	Data collection e.g. UI design feedback, about technology use or acceptance, icon design preferences, changes to cognition, cognitive training/games design, needs for robotic assistants	Female - 1, Male - 1, Location - home
Franco-Martín, M. A. et al., 2020, Spain	Qualitative	PC	Cognitive behaviour training (CBT)	Not stated
Gasteiger, N. et al., 2022, Korea, New Zealand	Mixed methods	Robot with integrated touch screen with pen and magnetic interactive blocks (tactile sensors) Used three robots (Bomy 1, Bomy, and Silbot) in the project	Cognitive behaviour training (CBT)	Not stated, Location - location most convenient to participants, including the university, workplaces, clinic, home, or via Skype (for experts)
Gelonch, O. et al., 2019, Spain	Mixed methods	Wearable camera	Memory aid - digital camera records daily activities	Female - 4, Male - 5, Location - adult day centre
Guzman-Parra, J. et al., 2020, Spain, Sweden	Quantitative	No device	Data collection e.g. UI design feedback, about technology use or acceptance, icon design preferences, changes to cognition, cognitive training/games design, needs for robotic assistants	Female - 576, Male - 510, Location - used secondary data - 1086 Dyads 299 with dementia, 787 with MCI - data not split for the MCI and dementia groups
Haesner, M. et al., 2015, Germany	Qualitative	No device	Data collection e.g. UI design feedback, about technology use or acceptance, icon design preferences, changes to cognition, cognitive training/games design, needs for robotic assistants	Female - 3, Male - 3, Location - clinic
Hassandra, M. et al., 2021, Greece	Mixed methods	VR headset and controller / hand motion trackers / wireless mouse	Physical and cognitive training	Female - 19, Male - 8, Location - clinic
Heatwole, S. and Kendra, S., 2022, USA	Qualitative	No device	Data collection e.g. UI design feedback, about technology use or acceptance, icon design preferences, changes to cognition, cognitive training/games design, needs for robotic assistants	Female - 6, Male - 4, Location - outing location

Study details	Study type	Type of technology	Purpose of solution	Participant details
Hedman, A. et al., 2016, Sweden	Qualitative	No device	Data collection e.g. UI design feedback, about technology use or acceptance, icon design preferences, changes to cognition, cognitive training/games design, needs for robotic assistants	Female - 2, Male - 4, Location - home
Hedman, A. et al., 2018, Sweden	Mixed methods	No device	Data collection e.g. UI design feedback, about technology use or acceptance, icon design preferences, changes to cognition, cognitive training/games design, needs for robotic assistants	Female - 18, Male - 19, Location - home - only 21 participants left at year 5
Horn, B. et al., 2023, USA	Qualitative	Mobile phone and smartwatch	Memory aid - facial recognition / aid to identify people	Female - 6, Male - 14, Location - home
Hu, H. et al., 2018, Taiwan	Mixed methods	No device	Data collection e.g. UI design feedback, about technology use or acceptance, icon design preferences, changes to cognition, cognitive training/games design, needs for robotic assistants	Female - 18, Male - 13, Location - clinic
Infarinato, F. et al., 2020, Italy and Austria, Denmark, Netherlands for participants	Mixed methods	Robot and separate touch screen	Physical and cognitive training	Female - 8, Male - 7, Location - home
Irazoki, E. et al., 2021, Spain	Qualitative	Touch screen laptop or tablet	Cognitive training / cognition assessment	Female - 11, Male - 2, Location - clinic
Konstantinos, V. et al., 2015, Greece	Qualitative	Touch screen laptop or tablet	Cognitive behaviour training (CBT)	Total - 17, Location - lab
Korchut, A. et al., 2017, Poland, Spain	Mixed methods	No device	Data collection e.g. UI design feedback, about technology use or acceptance, icon design preferences, changes to cognition, cognitive training/games design, needs for robotic assistants	Female - 36, Male - 21, Survey
Kubota, A. et al., 2022, USA	Qualitative	Robot with integrated touch screen	Cognitive behaviour training (CBT)	Female - 0, Male - 3, Location - virtual session
LaMonica, H. M. et al., 2017, Australia	Quantitative	No device	Data collection e.g. UI design feedback, about technology use or acceptance, icon design preferences, changes to cognition, cognitive training/games design, needs for robotic assistants	Female - 127, Male - 94, Survey - 137 had MCI, 61 had SCI, 23 had dementia
Law, M. et al., 2019, New Zealand	Mixed methods	Robot with integrated touch screen	Cognitive behaviour training (CBT)	Female - 6, Male - 4, Location - lab
Lazarou, I. et al., 2021, Greece	Mixed methods	No device	Data collection e.g. UI design feedback, about technology use or acceptance, icon design preferences, changes to cognition, cognitive training/games design, needs for robotic assistants	Female - 9, Male - 6, Survey
Leese, M. et al., 2021, USA	Mixed methods	Fitness tracker smartwatch	Collect daily movement/exercise data	Female - 1, Male - 14, Location - home

Study details	Study type	Type of technology	Purpose of solution	Participant details
Lindqvist, E. et al., 2018, Sweden	Qualitative	No device	Data collection e.g. UI design feedback, about technology use or acceptance, icon design preferences, changes to cognition, cognitive training/games design, needs for robotic assistants	Total - 5, Location - clinic
Madjaroff, G. and Mentis, H., 2017, USA	Qualitative	No device	Data collection e.g. UI design feedback, about technology use or acceptance, icon design preferences, changes to cognition, cognitive training/games design, needs for robotic assistants	Female - 3, Male - 2, Location - clinic
Maier, A. M. et al., 2015, Denmark	Qualitative	Wearable watch, smartphone and smartboard	Memory aid for daily activities / cognitive support or rehabilitation / share health information	Total - 6, Location - clinic - 3 in focus group, 3 in usability evaluation of 2 prototypes - prototype 1 used a smartphone (not wearable technology), prototype 2 used a smartphone and a smartboard (wall calendar)
Manca, M. et al., 2021, Italy	Mixed methods	Robot with integrated touch screen	Cognitive behaviour training (CBT)	Female - 9, Male - 5, Location - lab
Manera, V. et al., 2016, France	Quantitative	VR headset and controller / wireless mouse AND screen and gesture sensitive device, 3D glasses	Cognitive behaviour training (CBT) - train selective and sustained attention using image based rendered environment	Female - 13, Male - 15, Location - lab
Mathur, N. et al., 2022, USA	Mixed methods	Smart conversational assistant with touch screen (e.g. Google Home, Alexa)	Health or medication management e.g. BP, reminders to drink water	Female - 4 total - phase 1 - 2, phase 2 - 2, Male - 8 total - phase 1 - 5, phase 2 - 3, Location - home
Matsangidou, M. et al., 2023, Cyprus	Mixed methods	VR headset	Regulate emotions and mood	Female - 19, Male - 11, Location - clinic
Mattos, M. K. et al., 2021, USA	Mixed methods	PC and smartwatch	Insomnia intervention / sleep management	Female - 7, Male - 5, Location - home - only 10 completed the study
McCarron, H. R. et al. , 2019, USA	Mixed methods	Mobile phone and smartwatch	Memory aid - facial recognition / aid to identify people	Female - 25, Male - 23, Location - home - 29 participants had dementia
Mehrabian, S. et al., 2014, France	Qualitative	Touch screen laptop or tablet	Lifestyle/ADL support, social interaction / companionship	Female - 19, Male - 11, Location - lab
Mondellini, M. et al., 2022, Estonia	Mixed methods	VR headset and controller / hand motion trackers / wireless mouse	Cognitive training / cognition assessment	Female - 14, Male - 1, Location - lab
Moro, C. et al., 2019, Canada	Mixed methods	Humanoid robot, cartoon robot, tablet	Lifestyle/ADL support	Female - 6, Male - 0, Location - kitchen
Mrakic-Sposta, S. et al., 2018, Italy	Mixed methods	VR and stationary bike with controller on handlebars	Physical and cognitive training	Female - 6 - 3 in experimental group, 3 in control group, Male - 4 - 2 in experimental group, 2 in control group, Location - lab
Nie, Q. et al., 2020, USA	Mixed methods	Web / online solution, Webcam	Social interaction / messaging / chat / information provision	Total - 7 - 5 in phase 1 and 2 in phase 2, Location - clinic
Nieto-Vieites, A. et al., 2023, Spain	Mixed methods	Touch screen laptop or tablet	Cognitive behaviour training (CBT)	Female - Study 2 - 5, Study 3 - unknown, Male - Study 2 - 3, Study 3 - unknown, Location - clinic
Ortega Morán, J. et al., 2024, Spain, Portugal	Qualitative	Touch screen laptop or tablet	Cognitive behaviour training (CBT)	Female - 16, Male - 3, Location - clinic
Park, C. et al., 2022, USA	Quantitative	Touch screen tablet and wearable motion sensor device	Physical and cognitive training	Female - 12, Male - 2, Location - home

Study details	Study type	Type of technology	Purpose of solution	Participant details
Park, J. et al., 2020, Korea	Quantitative	VR headset and controller / hand motion trackers / wireless mouse	Cognitive behaviour training (CBT)	Female - 7 - Control group, 7 - VR group, Male - 3 - Control group, 4 - VR group, Location - clinic
Piasek, J. et al., 2018, Poland	Mixed methods	Robot with integrated touch screen	Physical and cognitive training	Female - 3, Male - 1, Location - home
Pino, M. et al., 2015, France	Mixed methods	Robot with integrated touch screen	Lifestyle/ADL support, social interaction / companionship	Female - 6, Male - 4, Location - clinic
Quintana, M. et al., 2020, Sweden, Spain	Mixed methods	Touch screen laptop or tablet with tablet pen	Memory aid for daily activities / cognitive support or rehabilitation / share health information	Female - Sweden - 3 Spain - 5, Male - Sweden - 6, Spain - 5, Location - clinic and home
Rossi, S. et al., 2024, Italy	Mixed methods	Robot with integrated touch screen	Lifestyle/ADL support	Female - Phase 1 - 2, phase - 3, Male - Phase 1 - 2, phase - 4, Location - phase 1 - lab, phase 2 - home
Saini, J. et al., 2018, USA	Mixed methods	Video conferencing (Zoom), Webcam	Cognitive behaviour training (CBT)	Total - 12, Survey - 6 in each randomised group (face-to- face CBT or CBT via video conferencing)
Scase, M. et al., 2018, Italy	Qualitative	Touch screen laptop or tablet	Cognitive behaviour training (CBT)	Female - Development - 3 focus groups - group 1 - 4F, group 2 - 4F, group 3 - 3F, Evaluation - 22F Male - Development - 3 focus groups - group 1 - 5M, group 2 - 1M, group 3 - 1M, Evaluation - 3M Location - clinic and home
Schaham, N. G. et al., 2020, Israel	Mixed methods	Touch screen laptop or tablet	Cognitive behaviour training (CBT)	Female - 13, Male - 15, Location - clinic and home
Scheibe, M. et al., 2021, Germany	Qualitative	TV with remote control or tablet AND sphygmomanometer (to measure blood pressure)	Telemonitoring medical app to communicate with multi-disciplined health professionals	Female - 8, Male - 4, Location - home
Shamir, D. et al., 2024, Israel	Mixed methods	Touch screen laptop or tablet	Cognitive behaviour training (CBT)	Female - 6, Male - 8, Location - home
Shellington, E. M. et al., 2017, Canada	Mixed methods	Mobile phone	Cognitive behaviour training (CBT)	Female - 14, Male - 5, Location - home
Shin, M. H. et al., 2022, USA	Qualitative	Remote controlled robot (robot is not with user, but controlled via app on PC, tablet or mobile phone	Lifestyle/ADL support	Female - 0, Male - 6, Location - clinic or home
Stogl, D. et al., 2019, Germany	Quantitative	Robotic walker - user holds handles and pushes device to exercise	Physical and cognitive training	Female - 2, Male - 8, Location - clinic
Stramba-Badiale, C. et al., 2024, Italy	Mixed methods	VR (or TV), joystick and foot pad/rudder	Assist with navigation and training of spatial memory	Female - 4, Male - 3, Location - lab
Tuena, C.et al., 2023, Italy	Mixed methods	VR (or TV), joystick and foot pad/rudder, 3D glasses	Assist with navigation and training of spatial memory	Female - 2, Male - 6, Location - lab
Van Assche, M. et al., 2024, Belgium	Qualitative	Robot with integrated touch screen	Data collection and design guidance for robot use cases	Female - 16, Male - 14, Location - home
Wargnier, P. et al., 2018, France	Mixed methods	Smart conversational assistant with touch screen (e.g. Google Home, Alexa)	Health or medication management e.g. BP, reminders to drink water	Female - 11, Male - 3, Location - clinic - 5 had AD
Wolf, D. et al., 2019, Germany	Mixed methods	VR headset	Lifestyle/ADL support	Female - 6, Male - 0, Location - clinic kitchen
Wu, Y. et al., 2016, France	Qualitative	No device	Data collection e.g. UI design feedback, about technology use or acceptance, icon design preferences, changes to cognition, cognitive training/games design, needs for robotic assistants	Female - Focus group 4, interview 12, Male - Focus group 1, interview 3, Location - lab

Study details	Study type	Type of technology	Purpose of solution	Participant details
Wu, Y. et al., 2014, France	Mixed methods	Robot with integrated touch screen	Lifestyle/ADL support	Total - 6, Location - clinic
Yamazaki, R. et al., 2021, Japan	Qualitative	Robot - sitting on table, programmed to interact with user, sing, talk and respond to spoken words	Companionship	Female - 2, Male - 0, Location - home
Yun, S. J. et al., 2020, Korea	Quantitative	VR headset and controller / hand motion trackers / wireless mouse	Cognitive behaviour training (CBT)	Female - 6, Male - 5, Location - clinic
Yurkewich, A. et al., 2018, Canada	Mixed methods	Touch screen laptop or tablet	Social interaction / messaging / video chat / information provision	Female - 6, Male - 2, Location - home
Zafeiridi, P.et al., 2018, Italy, Spain, France, United Kingdom	Mixed methods	Web / online solution	Lifestyle/ADL support, social interaction / companionship	Female - 14, Male - 10, Location - home
Zedda, E. et al., 2023, Italy	Mixed methods	Robot with integrated touch screen	Cognitive behaviour training (CBT)	Female - 6, Male - 10, Location - clinic
Zhang, B. and Gao, Y., 2023, China	Mixed methods	No device	Data collection e.g. UI design feedback, about technology use or acceptance, icon design preferences, changes to cognition, cognitive training/games design, needs for robotic assistants	Total - 5, Location - clinic
Zhang, Q. and Liu, Y., 2024, China	Mixed methods	Touch screen laptop or tablet with foot stand with pressure sensors	Physical and cognitive training	Female - 79, Male - 58, Location - survey and usability evaluation in lab - 137 responses for phase 1 (requirements gathering) but only 30 responses were from people with MCI - 107 responses were from family of people with MCI
Zhu, D. et al., 2024, China	Mixed methods	Mobile phone	Memory aid - digital story telling	Female - 9, Male - 3, Location - clinic
Zubatiy, T. et al., 2021, USA	Mixed methods	Smart conversational assistant with touch screen (e.g. Google Home, Alexa)	Lifestyle/ADL support	Female - 4, Male - 6, Location - home - MCI/caregiver dyads included in study

	Hand					Fo	ot	Auditory			Visual	Haptic			
Authors	Touch screen	Keyboard and/or mouse	Controller	Joystick	Push	Gesture	Cycle	Pedal /rudder /mat	Speech (out only)	Speech (in/out)	Video	Facial expression on solution	Light display	Robot moves	Vibrate
Afifi, T. et al.										\checkmark					
Bartels, S. L. et al.	\checkmark														
Beentjes, K. M. et al.	\checkmark														
Bernini, S. et al.		\checkmark													
Bernini, S. et al.	\checkmark														
Bogza, L. et al.		\checkmark													
Bouzida, A. et al.	\checkmark								\checkmark					\checkmark	
Chang, C. et al.						\checkmark									
Chen, K. et al.	\checkmark														
Christiansen, L. et al.															
Collette, B. et al.	\checkmark														
Contreras-Somoza, L. M. et al.	\checkmark														
Contreras-Somoza, L. M. et al.	\checkmark														
Cunnah, K. et al.		\checkmark													
Dekker-van Weering, M. G. H. et al.	\checkmark	\checkmark							\checkmark						
Demiris, G. et al.	\checkmark									\checkmark					
Dixon, E. et al.															
Franco-Martín, M. A. et al.	\checkmark	\checkmark													
Gasteiger, N. et al.	\checkmark								\checkmark						
Gelonch, O. et al.	\checkmark														
Guzman-Parra, J. et al.															
Haesner, M. et al.															
Hassandra, M. et al.			\checkmark												
Heatwole, S. and Kendra, S.															
Hedman, A. et al.															
Hedman, A. et al.															
Horn, B. et al.	\checkmark														
Hu, H. et al.															
Infarinato, F. et al.	\checkmark														
Irazoki, E. et al.	\checkmark								√						

Table 2: Summary of device and interaction modality for studies (the greyed-out cells indicate studies where no device was used)

Authors			На	ind			Foot		Auditory		Visual			Haptic	
	Touch screen	Keyboard and/or mouse	Controller	Joystick	Push	Gesture	Cycle	Pedal /rudder /mat	Speech (out only)	Speech (in/out)	Video	Facial expression on solution	Light display	Robot moves	Vibrate
Konstantinos, V. et al.	\checkmark														
Korchut, A. et al.															
Kubota, A. et al.	\checkmark									\checkmark					
LaMonica, H. M. et al.															
Law, M. et al.	\checkmark								\checkmark						
Lazarou, I. et al.															
Leese, M. et al.	\checkmark														
Lindqvist, E. et al.															
Madjaroff, G. and Mentis, H.															
Maier, A. M. et al.	\checkmark														√
Manca, M. et al.	\checkmark								\checkmark			\checkmark	\checkmark	√	
Manera, V. et al.		\checkmark													
Mathur, N. et al.	√									\checkmark					
Matsangidou, M. et al.									\checkmark						
Mattos, M. K. et al.		\checkmark													
McCarron, H. R. et al.	\checkmark	\checkmark													√
Mehrabian, S. et al.	\checkmark														
Mondellini, M. et al.			\checkmark												√
Moro, C. et al.	\checkmark								√				\checkmark	√	
Mrakic-Sposta, S. et al.			\checkmark				\checkmark								
Nieto-Vieites, A. et al.	\checkmark														
Ortega Morán, J. et al.	\checkmark														
Park, C. et al.	\checkmark								√						
Park, J. et al.			\checkmark												
Piasek, J. et al.	\checkmark			\checkmark											
Pino, M. et al.	\checkmark														
Qiong, N. et al.	√	\checkmark								√					
Quintana, M. et al.	√														
Rossi, S. et al.	√													√	
Saini, J. et al.	-														1
Scase, M. et al.	√														
Schaham, N. G. et al.	√														+
Scheibe, M. et al.	1		√						1	1		1			<u> </u>

			На	ind			Foot		Auditory		Visual			Haptic	
Authors	Touch screen	Keyboard and/or mouse	Controller	Joystick	Push	Gesture	Cycle	Pedal /rudder /mat	Speech (out only)	Speech (in/out)	Video	Facial expression on solution	Light display	Robot moves	Vibrate
Shamir, D. et al.	\checkmark														
Shellington, E. M. et al.	\checkmark														
Shin, M. H. et al.	\checkmark	\checkmark													
Stogl, D. et al.					\checkmark										
Stramba-Badiale, C. et al.		\checkmark		\checkmark				\checkmark	\checkmark						
Tuena, C.et al.			\checkmark					\checkmark	\checkmark						
Van Assche, M. et al.	\checkmark									\checkmark					
Wargnier, P. et al.	\checkmark									\checkmark					
Wolf, D. et al.										\checkmark					
Wu, Y. et al.															
Wu, Y. et al.	\checkmark									\checkmark	\checkmark				
Yamazaki, R. et al.										\checkmark			\checkmark	√	
Yun, S. J. et al.			\checkmark												
Yurkewich, A. et al.	\checkmark	\checkmark								\checkmark					\checkmark
Zafeiridi, P.et al.		\checkmark													
Zedda, E. et al.	√					\checkmark				\checkmark				√	
Zhang, B. and Gao, Y.															
Zhang, Q. and Liu, Y.	\checkmark							\checkmark		\checkmark					
Zhu, D. et al.	\checkmark									\checkmark					
Zubatiy, T. et al.	\checkmark									\checkmark					

Figures

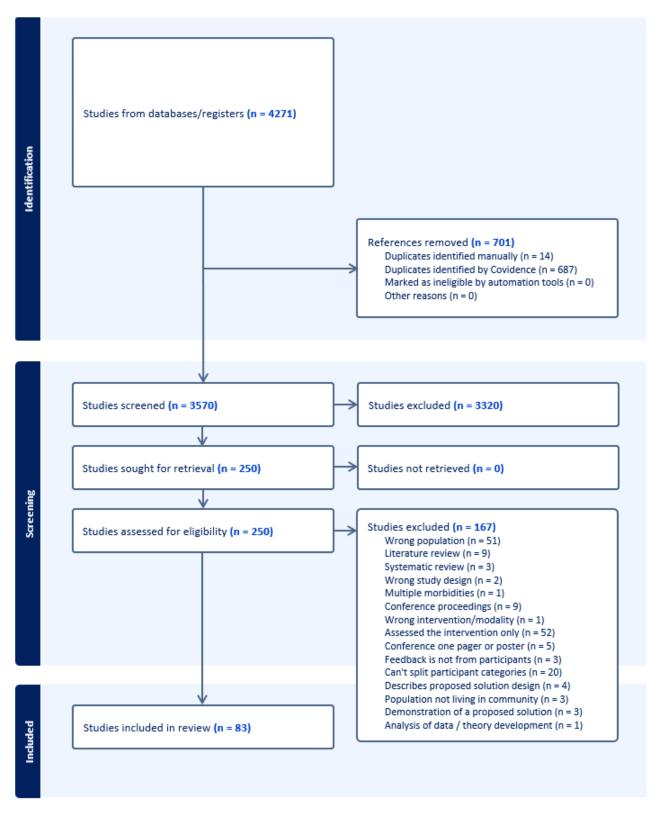


Figure 1 – Flow of studies through the PRISMA process

List of tables

Table 1: Summary of extracted data, sorted alphabetically by author**Table 2:** Summary of device and interaction modality for studies

List of figures

Figure 1 – Flow of studies through the PRISMA process