# NativQA Framework: Enabling LLMs with Native, Local, and Everyday Knowledge

Firoj Alam,<sup>1</sup> Md Arid Hasan,<sup>2</sup> Sahinur Rahman Laskar,<sup>3</sup> Mucahid Kutlu,<sup>4</sup> Shammur Absar Chowdhury<sup>1</sup>

<sup>1</sup>Oatar Computing Research Institute, Oatar,

<sup>2</sup>University of New Brunswick, Canada, <sup>3</sup>UPES, India, <sup>4</sup>Qatar University, Qatar

fialam@hbku.edu.ga, arid.hasan@unb.ca

https://gitlab.com/nativqa/nativqa-framework

#### Abstract

The rapid advancement of large language models (LLMs) has raised concerns about cultural bias, fairness, and their applicability in diverse linguistic and underrepresented regional contexts. To enhance and benchmark the capabilities of LLMs, there is a need to develop largescale resources focused on multilingual, local, and cultural contexts. In this study, we propose a framework, *NativQA*, that can seamlessly construct large-scale, culturally and regionally aligned QA datasets in native languages. The framework utilizes user-defined seed queries and leverages search engines to collect locationspecific, everyday information. It has been evaluated across 39 locations in 24 countries and in 7 languages, ranging from extremely lowresource to high-resource languages, which resulted over 300K Question Answer (QA) pairs. The developed resources can be used for LLM benchmarking and further fine-tuning. The framework has been made publicly available for the community.

#### 1 Introduction

Large Language Models (LLMs) have exhibited cultural bias toward certain cultures, largely due to the predominance of training data in high-resource languages and the limited digital representation of low-resource languages (Li et al., 2024a; Pawar et al., 2024; Durmus et al., 2024). Given that most LLMs are trained primarily on English or translated data, which often fails to capture how people naturally speak, ask questions, and express their needs in their native languages and dialects. Since the emergence of LLMs, there has been growing concern about how to develop and benchmark models that perform equitably across diverse languages and cultures (Li et al., 2024b; Myung et al., 2024; Kim et al., 2024; Pawar et al., 2024). In addition to cultural representation,<sup>1</sup> there is also concern

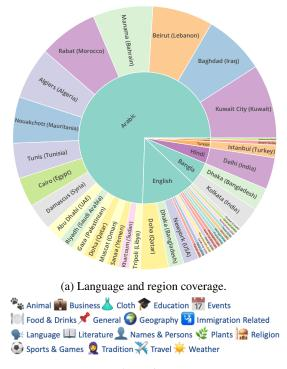




Figure 1: *NativQA* framework has already been used to collect QA pairs from 39 locations, 24 countries and covering 7 languages. (a) The plot shows city-level data distribution grouped by language. The inner circle represents languages, and the outer wedges represent cities (with country names). The size of each wedge corresponds to the number of samples. (b) topics that has been evaluated with the associated datasets.

about whether LLMs can effectively respond to everyday, long-form, and complex queries that require paragraph-length answers (Arora et al., 2024; Myung et al., 2024; Hasan et al., 2024). These concerns have driven efforts to develop multilingual (Üstün et al., 2024; Touvron et al., 2023; Team et al., 2024) and language-specific (Team et al., 2025; Nahin et al., 2025; Nguyen et al., 2024)

<sup>&</sup>lt;sup>1</sup>Cultural ability includes understanding the diversity of cultural elements across different cultures (Pawar et al., 2024).

In the context of cultural QA, it can be defined as question answering that reflects the types of questions likely to be asked and answered by people of a particular culture, either in their native or second language (Arora et al., 2024).

closed and open-source LLMs.

To benchmark and fine-tune models with regionand culture-specific knowledge, there have been efforts to develop language- and culture-specific resources, along with benchmarked and fine-tuned models (Chiu et al., 2024; Shi et al., 2024; Li et al., 2024a). Methodologies involved in these efforts include collecting QA pairs from community question-answering forums (Shi et al., 2024), hiring native speakers to write questions and answers (Chiu et al., 2024), translating content from English into local languages (Myung et al., 2024), and using LLMs to generate QA pairs (Putri et al., 2024). A common finding across studies is that while most LLMs perform reasonably well on high-resource languages, they tend to struggle with mid- and lowresource languages (Myung et al., 2024). Several studies have demonstrated that fine-tuning with culture-specific knowledge can improve model performance, even in smaller or quantized models (Li et al., 2024a,b; Hasan et al., 2024). These findings suggest that achieving inclusivity in LLMs requires datasets that reflect diverse regions, cultures, and content generated by native users.

One of the key challenges in creating linguistically and culturally rich datasets is the substantial manual effort they require. As LLMs evolve, there is a growing need for scalable tools to build culturally and geographically relevant datasets. However, current resources often lack support for location- and language-specific development, limiting broader inclusivity and applicability. To bridge this gap, we propose NativQA framework-a system that enables communities to easily build culture-specific QA datasets for enriching and benchmarking LLMs. The NativQA framework takes a seed query (e.g., "visit Baladna Farm in Qatar") and a location specifier (e.g., "qa") as inputs, and generates a list of QA pairs as output, as illustrated in Figure 2. We evaluated NativQA framework for 39 locations, from 24 countries covering 7 languages and 18 topics, which resulted over 300K data points as shown in Figure A2. To summarize, the contributions of our study are as follows.

• We propose the *NativQA framework* for creating culture- and region-specific natural questionanswering datasets. This framework aims to promote inclusivity in LLMs by empowering the community to develop diverse, culturally aligned QA resources and comprehensive benchmark datasets.

- *NativQA framework* offers several key features: *(i)* seamless integration of both user- and LLM-generated queries to collect QA pairs; *(ii)* location-agnostic users can collect data from any region; *(iii)* support for multiple search engines; *(iv)* image search capability; *(v)* automated removal of duplicate QA pairs; *(vi)* domain reliability checks; and *(vii)* an efficient caching mechanism to reduce redundant API calls, leading to cost savings and mitigating time-out issues.
- We conducted an extensive evaluation of *NativQA framework* to assess its feasibility for broader adoption and demonstrated that it can be effectively used across different locations, cultures, and languages.
- We have made the *NativQA framework* publicly available for the community.

## 2 NativQA framework

In Figure 2, we present the *NativQA framework* consisting of three inter-connected modules such as (*i*) Query Collection, (*ii*) QA Collection and (*iii*) QA Validation. The top part of the figure shows the entire process while the bottom part shows an example from query collection to QA validation. In the below sections we discuss them in details.

## 2.1 Query Collection (QC) Module

The objective of this module is to collect openended queries focused on various *predetermined topics* derived from common concepts in everyday communication. The set of topics should be established prior to beginning the query collection process, as this facilitates the gathering of topicspecific queries. As shown in Figure A2, the framework has been evaluated using a predetermined set of 18 topics that are culture- or region-dependent (e.g., Events, Literature, etc.). However, the topics can be anything and can be task specific. The query collection process can be carried out using three different approaches:

- Manual query collection: Involves asking annotators to write topic-specific queries they might pose when seeking everyday information.
- **Template-based generation:** Defines templates for different topics with a placeholder for the location. For example, "*main cultural festivals in [LOCATION]*", where LOCATION can be a city, country, or region name.
- LLM-based generation: Uses LLMs to generate queries.

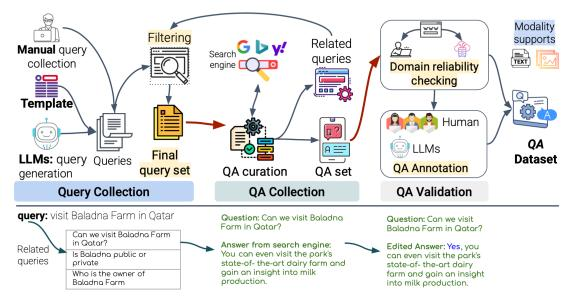


Figure 2: *NativQA framework*, demonstrating the entire pipeline, from query collection to the final dataset development process.

The manual query collection process requires recruiting location- or region-specific annotators. Moreover, like any other annotation task, it is time-consuming and requires monitoring for both progress and quality. For example, in Hasan et al. (2024), country-specific annotators were hired to manually write topic specific queries. In contrast, the latter approaches are more cost- and timeeffective. The template-based approach involves defining location-agnostic templates, which can be seamlessly adapted for different locations. The LLM-based approach requires prompt engineering to generate appropriate queries. We use the term seed query  $(Q_0)$  to refer to the queries generated by all approaches. These queries are then used in later steps by the QA collection module to gather QA pairs and additional queries.

**Filtering:** Given that queries can have exact and/or near duplicates, it is important to remove such duplicates as part of the filtering process. The *filtering* module handles this by using exact matching for exact duplicates and a similarity-based approach for near duplicates. These steps results in the *final set of queries*.

## 2.2 QA Collection (QAC) Module

The next step is to collect QA pairs that potentially cover the topics represented by a search engine, e.g., Google. Most search engines support features like "People also ask" or "Related queries," which list questions asked by real users that are potentially relevant to the initial seed query, as shown in Figure A1. Moreover, these questions are accompanied by answers extracted by the search engine, along with links to the sources of the answers.

The QA collection module implements Algorithm 1 (outlined in Appendix). It takes the seed queries  $Q_0$  and the number of iterations  $N_{\text{iter}}$  as input. For each iteration  $i \in N_{\text{iter}}$ , it collects QA pairs  $P_{QA}^i$  and related queries  $S_{\text{rel}}^i$  for each query  $q \in Q$ , then passes them to the filtering module and updates the current query set Q. This process is repeated for all iterations to obtain the final QA set,  $S_{QA}$ , for the enriched queries Q. The idea of the filtering module is to remove duplicates that may arise in different iterations.

The QA collection module leverages search engine APIs to collect QA pairs, allowing location and language to be specified in the API call. These parameters define the search criteria. Location parameter is especially important, as the focus is on collecting QA pairs from specific regions. The module also stores relevant metadata (e.g., answer source URL) for later use.

#### 2.3 QA Validation (QAV) Module

The next step of the framework is to validate the QA pairs. It is important for several reasons: *(i)* the retrieved related queries might be less relevant, *(ii)* answers might be incomplete, *(iii)* the source of the answer can be less reliable. Therefore, we opted to validate the QA pairs using the following two approaches.

**Domain Reliability Checking (DRC).** The answers collected by *NativQA framework* include a link to the source web page from which the answer

was extracted. Therefore, the aim of the DRC approach is to retain QA pairs based on the reliability of the web domain where the answer appears. We hypothesize that answers from pages hosted on reliable domains are more likely to be trustworthy and can be directly included in the dataset. *NativQA framework* currently supports two options for DRC:

- Based on the domains of the QA pairs listed in  $S_{QA}$ , annotators manually check and label them as very reliable, partially reliable, not sure, or completely unreliable. For this task, the annotation guidelines proposed in Hasan et al. (2024) can be adopted.
- In the current implementation, *NativQA frame-work* provides 2,080 source URLs obtained from the *MultiNativQA* dataset (Hasan et al., 2024), where annotators identified them as very reliable.

This approach is more practical and scalable for developing large-scale fine- and instruction-tuning data, as it reduces the manual effort required to obtain hand-curated answers. However, due to the semi-supervised nature of the approach, it has certain limitations. Some domains are authentic (e.g., Google, Facebook); however, the content they host might not be reliable due to user-generated content of questionable quality.

**QA Annotation (QAA).** To increase more reliability of the curated questions with answers, different steps can be taken. Currently *NativQA framework* supports two different approaches:

• Manual annotation: This approach involves manually reviewing and editing the answers for the QA pairs. It includes three types of annotations. (i) Question validation: Human annotators assess the quality of the questions by assigning one of the following labels: good or bad. A "good question" is defined as a fact-seeking question that can be answered with an entity or an explanation. In contrast, a "bad question" is either ambiguous, incomprehensible, based on a clear false presupposition, opinion-seeking, or does not seek factual information. (ii) Answer editing: If a given answer does not fully address the question, or includes extra or incorrect information, the annotator must edit the answer using content from the source web page to ensure completeness and accuracy. Annotators can only use the provided source web pages to maintain the scope and the reliability of the answers. (iii) Location relevance: This task involves determining

whether the question is relevant to the specified [LOCATION].

LLM-based annotation: While manual annotation by humans is more reliable, it is also time-consuming and costly. To reduce such effort, *NativQA framework* supports the use of LLM-based approaches as models like GPT-4 and other large LLMs have demonstrated effectiveness in improving task-specific model performance (Li et al., 2023, 2024c). In the LLM-based approach, a concise version of the annotation guidelines and task definitions is adapted into the prompt to check the question, edit the answer, and identify location relevance.

#### 2.4 Executing the Framework

Once the seed queries are curated, running *NativQA framework* is straightforward – executed with a single command and customizable parameters. It reads the *seed queries* from the specified input file (-input\_file  $\langle file \rangle$ ) and, for each query, calls the search API with additional parameters such as -country\_code  $\langle c \rangle$ , -location  $\langle l \rangle$ , and the number of iterations n (-limit  $\langle n \rangle$ ). An example command is provided below. The *NativQA framework* is equipped with other scripts (e.g., domain reliability checking), which are detailed as a part of the framework's documentation.

\$python -m nativqa --engine google
--search\_type text --input\_file
<data/test\_query.csv> --country\_code
qa --location <"Doha, Qatar"> --env
<envs/api\_key.env> --n\_iter n

## 3 Evaluation of NativQA framework

**Evaluated in multiple studies.** The *NativQA framework* used in (Hasan et al., 2024) to collect data from 9 locations in 7 languages, where seed queries and QA validation performed manually. This effort resulted in approximately 64K annotated QA pairs. Mousi et al. (2025) used the framework for Arabic cultural and dialectal QA data collection to benchmark the cultural and dialectal capabilities of LLMs.

**Evaluation through additional data collection.** We further evaluated the framework for additional 30 locations by creating seed query templates. We developed Arabic and English seed query templates from the seed queries that were used to collect the MultiNativQA dataset (Hasan et al., 2024). We selected seed queries that contain mentions of locations in the MultiNativQA, which were then used with the [LOCATION] template (e.g., women's wedding attire in [LOCATION]). The [LOCATION] template was subsequently replaced with other locations to create seed queries for different regions. We manually validated the seed queries generated from the template and removed those that were specific to a particular location (e.g., 1971 liberation war in Bangladesh/[LOCATION]). For Arabic, we used only the seed queries from the template that were employed to collect QA data for Qatar, while the English queries were adopted from the manual seed queries for both Bangladesh and New York. In Figure A2, we report the distribution of the locations and languages for which data has been collected using the NativQA framework. The reported distribution includes datasets from Multi-NativQA as well as additional datasets we collected to evaluate the efficacy of the framework.

**Capitalizing LLMs.** In the *NativQA framework*, we used LLMs in two stages: (*i*) query generation and (*ii*) QA validation.

**Query generation.** For query generation, we designed prompts specifying the location and topic, and used LLMs to generate queries. To assess the quality of the generated queries, we manually reviewed a random sample and found that they were reasonable and reflected the specified location and topic. Notably, most of them matched humangenerated queries at the surface level. Generating a reasonable set of queries requires some prompt engineering. We will release the scripts with prompts used as part of the framework.

**QA validation.** For QA validation, we manually evaluated the output of LLMs on 500 QA pairs collected from Egypt. We only selected due to the availability of annotators from Egypt. The goal was to assess whether human annotators preferred the LLM-edited answers or the ones retrieved from a search engine. We provided clear instructions to the annotators to select the better answer based on accuracy, clarity and readability, as well as completeness and relevance. Annotators were given three options: (i) Answer 1 (our original answer), (ii) LLM-edited answer, and (iii) neither. We recruited two annotators who are native Arabic speakers residing in Egypt. They were compensated at a standard rate managed by a third-party company. We computed inter-annotator agreement using observed agreement, Gwet's AC1 (Gwet, 2008), and Cohen's Kappa. The observed agreement was 0.842, indicating strong overall alignment. Gwet's AC1 was 0.806, while Cohen's Kappa was relatively low ( $\kappa = 0.147$ ), reflecting the known limitation of Kappa in skewed distributions—since annotators selected the *LLM-edited answer* in the majority of cases, Cohen's method underestimates agreement when one class dominates. The high observed agreement suggests that using LLMs to edit answers may be a promising direction.

For both query generation and QA validation we used GPT-40 (version: 2024-11-20). However, any models can be used for such tasks.

## 4 Features of NativQA framework

*NativQA framework* features a generic framework that is agnostic to both location and language. It enables a scalable regional and language data collection process while offering simplicity in implementation and flexibility in customization.

**Modularity.** The *NativQA framework*, as shown in Figure 2, follows loosely coupled design principles, effectively separating the seed query collection, QA curation, and QA validation components. Their interactions ensure a modular and flexible architecture.

**Generality.** The framework is designed to offer generality, allowing effortless customization of location, language, preferred search engines, and modalities. It supports both text- and image-based search functionalities. Data, along with metadata, are stored in JSON and JSONL formats. Overall, the framework provides a high level of generality and can be readily applied and adapted to a wide range of use cases and research scenarios.

**Caching.** One of the significant challenges when accessing APIs is managing timeouts and other failure issues. This often requires re-running experiments involving API calls, which not only demands additional effort but also increases costs. To address this problem, we have developed a caching mechanism that allows users to bypass API calls for queries that have already been successfully processed. Specifically, all intermediate outputs are saved when processing a data sample. During a re-run, samples with cached model responses do not access the API.

**Open-source.** We made *NativQA framework* accessible to the community by releasing it as opensource. This will also enable the continued development of the framework within the community.

## 5 Related Work

#### 5.1 Local and Cultural Knowledge in LLMs

LLMs have consistently demonstrated strong performance across a wide range of NLP tasks, with numerous efforts evaluating their capabilities on standard benchmarks (Achiam et al., 2023; Touvron et al., 2023; Bubeck et al., 2023; Bang et al., 2023; Ahuja et al., 2023; Hendy et al., 2023; Abdelali et al., 2024). However, despite their scale and generalization abilities, LLMs often underperform on tasks that require culturally or locally grounded knowledge, particularly in low-resource languages and dialectal varieties (Pawar et al., 2024). This limitation has sparked critical questions around the need for more culturally inclusive models. Recent work emphasizes the importance of enhancing LLMs to understand, reason about, and generate content grounded in everyday experiences, linguistic forms, and societal norms of diverse user communities (Li et al., 2024b,a; Shi et al., 2024). A culturally inclusive model should be capable of interpreting how topics such as healthcare, education, or cuisine are framed in local contexts across different languages and dialects. Yet, current models often fall short in medium- to low-resource settings due to limited exposure to region-specific expressions, indigenous knowledge, and local conversations (Myung et al., 2024; Chiu et al., 2024).

## 5.2 Cultural, Information-Seeking, and Multilingual Resources

Focusing on cultural aspects, there have been efforts to develop datasets that benchmark and fine-tune LLMs for diverse languages and regions (Arora et al., 2024; Shi et al., 2024; Li et al., 2024b). In addition to cultural knowledge, there have also been initiatives to build resources that reflect everyday information-seeking behavior (Myung et al., 2024). Efforts targeting everyday information-seeking queries include the development of mono- and multilingual resources by collecting data from diverse sources such as Wikipedia (Yang et al., 2018; Kwiatkowski et al., 2019), Google Search QA (Khashabi et al., 2021), Reddit forums (Fan et al., 2019), and question-answer pairs written directly by native speakers (Clark et al., 2020). Other approaches include combining native and machine-translated content (Arora et al., 2024; Longpre et al., 2021; Asai et al., 2021), as well as generating QA data using LLMs (Putri et al., 2024; Li et al., 2024b).

#### 5.3 Motivation for *NativQA framework*

The above studies make significant contributions toward incorporating native language questions and local cultural content. Early efforts such as TyDi QA (Clark et al., 2020), BLEnD (Myung et al., 2024), and CaLMQA (Arora et al., 2024) expanded the coverage of culturally specific knowledge. Search enginebased datasets (e.g., NQ (Kwiatkowski et al., 2019), MS MARCO (Nguyen et al., 2016), and GooQA (Khashabi et al., 2021)) demonstrated scalability and real-world relevance, although they often focus on a single dominant language. Despite this progress, the field still lacks a unified framework that jointly addresses multilinguality, location specificity, and scalability. NativQA framework sets itself apart by combining scalability with cultural specificity: it leverages real-world search queries and results to collect data at scale, while explicitly capturing native phrasing and culturally grounded contexts in underrepresented languages. This blend of scale and cultural relevance makes the NativQA framework a uniquely valuable tool for data collection that supports the training and evaluation of large language models (LLMs). As LLM development progresses, frameworks like NativQA fill a critical gap by providing native QA data essential for truly localized AI - an aspect only partially addressed by prior datasets.

#### 6 Conclusions and Future Work

In this study, we propose the *NativQA framework*, which a scalable, language-independent framework to build culturally and regionally aligned QA datasets in native languages. It utilized search engines capabilities to collect questions and answers based on seed queries that native users ask. Based on the seed queries and target search locale one can collect a large number of QA pairs relatively quickly. The framework has already been used in published studies. We additionally evaluated its utility for another 30 locations from different countries and languages. Its functionality for multimodalities can enable further research in this area and caching mechanism will help in reducing the search engines API cost. In future we aim to extend NativQA framework for other modalities such as audio/video and extensively evaluate for more under-representative locations.

### 7 Limitations

The proposed *NativQA framework* enables the development of datasets with cultural and native information for everyday knowledge. The *NativQA framework* currently uses human-in-the-loop processes in different phases such as seed query creation and manual revision of QA pairs. Though it also supports LLMs for seed query generation and QA validation, however, it is important to have a human-in-the-loop setup of the LLMs outputs. The framework does not include a built-in annotation platform for manual QA verification. However, any annotation platform (e.g., Pybossa<sup>2</sup>) can be adapted for this purpose.

#### **Ethics Statement**

The proposed *NativQA framework* does not involve collecting any personally identifiable information. Therefore, we do not foresee any issues that may lead to potential risks.

#### References

- Ahmed Abdelali, Hamdy Mubarak, Shammur Chowdhury, Maram Hasanain, Basel Mousi, Sabri Boughorbel, Samir Abdaljalil, Yassine El Kheir, Daniel Izham, Fahim Dalvi, Majd Hawasly, Nizi Nazar, Youssef Elshahawy, Ahmed Ali, Nadir Durrani, Natasa Milic-Frayling, and Firoj Alam. 2024. LAraBench: Benchmarking Arabic AI with large language models. In Proceedings of the 18th Conference of the European Chapter of the Association for Computational Linguistics (Volume 1: Long Papers), pages 487–520, St. Julian's, Malta. Association for Computational Linguistics.
- Josh Achiam, Steven Adler, Sandhini Agarwal, Lama Ahmad, Ilge Akkaya, Florencia Leoni Aleman, Diogo Almeida, Janko Altenschmidt, Sam Altman, Shyamal Anadkat, et al. 2023. Gpt-4 technical report. *arXiv preprint arXiv:2303.08774*.
- Kabir Ahuja, Harshita Diddee, Rishav Hada, Millicent Ochieng, Krithika Ramesh, Prachi Jain, Akshay Nambi, Tanuja Ganu, Sameer Segal, Mohamed Ahmed, Kalika Bali, and Sunayana Sitaram. 2023.
  MEGA: Multilingual evaluation of generative AI. In Proceedings of the 2023 Conference on Empirical Methods in Natural Language Processing, pages 4232–4267, Singapore. Association for Computational Linguistics.
- Shane Arora, Marzena Karpinska, Hung-Ting Chen, Ipsita Bhattacharjee, Mohit Iyyer, and Eunsol Choi. 2024. CaLMQA: Exploring culturally specific longform question answering across 23 languages. arXiv preprint arXiv:2406.17761.

- Akari Asai, Jungo Kasai, Jonathan Clark, Kenton Lee, Eunsol Choi, and Hannaneh Hajishirzi. 2021. XOR QA: Cross-lingual open-retrieval question answering. In Proceedings of the 2021 Conference of the North American Chapter of the Association for Computational Linguistics: Human Language Technologies, pages 547–564, Online. Association for Computational Linguistics.
- Yejin Bang, Samuel Cahyawijaya, Nayeon Lee, Wenliang Dai, Dan Su, Bryan Wilie, Holy Lovenia, Ziwei Ji, Tiezheng Yu, Willy Chung, Quyet V. Do, Yan Xu, and Pascale Fung. 2023. A multitask, multilingual, multimodal evaluation of ChatGPT on reasoning, hallucination, and interactivity. In Proceedings of the 13th International Joint Conference on Natural Language Processing and the 3rd Conference of the Asia-Pacific Chapter of the Association for Computational Linguistics (Volume 1: Long Papers), pages 675—718, Indonesia. Association for Computational Linguistics.
- Sébastien Bubeck, Varun Chandrasekaran, Ronen Eldan, Johannes Gehrke, Eric Horvitz, Ece Kamar, Peter Lee, Yin Tat Lee, Yuanzhi Li, Scott Lundberg, Harsha Nori, Hamid Palangi, Marco Tulio Ribeiro, and Yi Zhang. 2023. Sparks of artificial general intelligence: Early experiments with GPT-4. Technical report, Microsoft Research.
- Yu Ying Chiu, Liwei Jiang, Bill Yuchen Lin, Chan Young Park, Shuyue Stella Li, Sahithya Ravi, Mehar Bhatia, Maria Antoniak, Yulia Tsvetkov, Vered Shwartz, et al. 2024. CulturalBench: a robust, diverse and challenging benchmark on measuring the (lack of) cultural knowledge of llms. *arXiv preprint arXiv:2410.02677*.
- Jonathan H. Clark, Eunsol Choi, Michael Collins, Dan Garrette, Tom Kwiatkowski, Vitaly Nikolaev, and Jennimaria Palomaki. 2020. TyDi QA: A benchmark for information-seeking question answering in typologically diverse languages. *Transactions of the Association for Computational Linguistics*, 8:454–470.
- Esin Durmus, Karina Nguyen, Thomas Liao, Nicholas Schiefer, Amanda Askell, Anton Bakhtin, Carol Chen, Zac Hatfield-Dodds, Danny Hernandez, Nicholas Joseph, Liane Lovitt, Sam McCandlish, Orowa Sikder, Alex Tamkin, Janel Thamkul, Jared Kaplan, Jack Clark, and Deep Ganguli. 2024. Towards measuring the representation of subjective global opinions in language models. In *First Conference on Language Modeling*.
- Angela Fan, Yacine Jernite, Ethan Perez, David Grangier, Jason Weston, and Michael Auli. 2019. ELI5: Long form question answering. In Proceedings of the 57th Annual Meeting of the Association for Computational Linguistics, pages 3558–3567, Florence, Italy. Association for Computational Linguistics.
- Kilem Li Gwet. 2008. Computing inter-rater reliability and its variance in the presence of high agreement. *British Journal of Mathematical and Statistical Psychology*, 61(1):29–48.
- Md Arid Hasan, Maram Hasanain, Fatema Ahmad, Sahinur Rahman Laskar, Sunaya Upadhyay,

<sup>&</sup>lt;sup>2</sup>https://github.com/Scifabric/pybossa

Vrunda N Sukhadia, Mucahid Kutlu, Shammur Absar Chowdhury, and Firoj Alam. 2024. NativQA: Multilingual culturally-aligned natural query for llms.

- Amr Hendy, Mohamed Abdelrehim, Amr Sharaf, Vikas Raunak, Mohamed Gabr, Hitokazu Matsushita, Young Jin Kim, Mohamed Afify, and Hany Hassan Awadalla. 2023. How good are GPT models at machine translation? a comprehensive evaluation. *arXiv preprint arXiv:2302.09210*.
- Daniel Khashabi, Amos Ng, Tushar Khot, Ashish Sabharwal, Hannaneh Hajishirzi, and Chris Callison-Burch. 2021. GooAQ: Open question answering with diverse answer types. In *Findings of the Association for Computational Linguistics: EMNLP 2021*, pages 421–433, Punta Cana, Dominican Republic. Association for Computational Linguistics.
- Eunsu Kim, Juyoung Suk, Philhoon Oh, Haneul Yoo, James Thorne, and Alice Oh. 2024. CLIcK: A benchmark dataset of cultural and linguistic intelligence in Korean. In Proceedings of the 2024 Joint International Conference on Computational Linguistics, Language Resources and Evaluation (LREC-COLING 2024), pages 3335–3346, Torino, Italia. ELRA and ICCL.
- Tom Kwiatkowski, Jennimaria Palomaki, Olivia Redfield, Michael Collins, Ankur Parikh, Chris Alberti, Danielle Epstein, Illia Polosukhin, Jacob Devlin, Kenton Lee, Kristina Toutanova, Llion Jones, Matthew Kelcey, Ming-Wei Chang, Andrew M. Dai, Jakob Uszkoreit, Quoc Le, and Slav Petrov. 2019. Natural questions: A benchmark for question answering research. *Transactions of the Association for Computational Linguistics*, 7:452–466.
- Cheng Li, Mengzhuo Chen, Jindong Wang, Sunayana Sitaram, and Xing Xie. 2024a. CultureLLM:: Incorporating cultural differences into large language models. *Advances in Neural Information Processing Systems*, 37:84799–84838.
- Cheng Li, Damien Teney, Linyi Yang, Qingsong Wen, Xing Xie, and Jindong Wang. 2024b. CulturePark: Boosting cross-cultural understanding in large language models. In Advances in Neural Information Processing Systems, volume 37, pages 65183–65216.
- Yinheng Li, Rogerio Bonatti, Sara Abdali, Justin Wagle, and Kazuhito Koishida. 2024c. Data generation using large language models for text classification: An empirical case study. *arXiv preprint arXiv:2407.12813*.
- Zhuoyan Li, Hangxiao Zhu, Zhuoran Lu, and Ming Yin. 2023. Synthetic data generation with large language models for text classification: Potential and limitations. In Proceedings of the 2023 Conference on Empirical Methods in Natural Language Processing, pages 10443–10461, Singapore. Association for Computational Linguistics.
- Shayne Longpre, Yi Lu, and Joachim Daiber. 2021. MKQA: A linguistically diverse benchmark for multilingual open domain question answering. *Transactions of the Association for Computational Linguistics*, 9:1389–1406.

- Basel Mousi, Nadir Durrani, Fatema Ahmad, Md Arid Hasan, Maram Hasanain, Tameem Kabbani, Fahim Dalvi, Shammur Absar Chowdhury, and Firoj Alam. 2025. AraDiCE: Benchmarks for dialectal and cultural capabilities in LLMs. In *Proceedings of the 31st International Conference on Computational Linguistics*, pages 4186–4218, Abu Dhabi, UAE. Association for Computational Linguistics.
- Junho Myung, Nayeon Lee, Yi Zhou, Jiho Jin, Rifki Afina Putri, Dimosthenis Antypas, Hsuvas Borkakoty, Eunsu Kim, Carla Perez-Almendros, Abinew Ali Ayele, et al. 2024. BLEnD: A benchmark for llms on everyday knowledge in diverse cultures and languages. In *Proceedings of the 38th Conference on Neural Information Processing Systems* (*NeurIPS*), Vancouver, Canada.
- Shahriar Kabir Nahin, Rabindra Nath Nandi, Sagor Sarker, Quazi Sarwar Muhtaseem, Md Kowsher, Apu Chandraw Shill, Md Ibrahim, Mehadi Hasan Menon, Tareq Al Muntasir, and Firoj Alam. 2025. TituLLMs: A family of bangla llms with comprehensive benchmarking. arXiv preprint arXiv:2502.11187.
- Tri Nguyen, Mir Rosenberg, Xia Song, Jianfeng Gao, Saurabh Tiwary, Rangan Majumder, and Li Deng. 2016. MS MARCO: A human generated machine reading comprehension dataset. *choice*, 2640:660.
- Xuan-Phi Nguyen, Wenxuan Zhang, Xin Li, Mahani Aljunied, Zhiqiang Hu, Chenhui Shen, Yew Ken Chia, Xingxuan Li, Jianyu Wang, Qingyu Tan, Liying Cheng, Guanzheng Chen, Yue Deng, Sen Yang, Chaoqun Liu, Hang Zhang, and Lidong Bing. 2024. SeaLLMs - large language models for Southeast Asia. In *Proceedings of the 62nd Annual Meeting of the Association for Computational Linguistics (Volume 3: System Demonstrations)*, pages 294–304, Bangkok, Thailand. Association for Computational Linguistics.
- Siddhesh Pawar, Junyeong Park, Jiho Jin, Arnav Arora, Junho Myung, Srishti Yadav, Faiz Ghifari Haznitrama, Inhwa Song, Alice Oh, and Isabelle Augenstein. 2024. Survey of cultural awareness in language models: Text and beyond. *arXiv preprint arXiv:2411.00860*.
- Rifki Afina Putri, Faiz Ghifari Haznitrama, Dea Adhista, and Alice Oh. 2024. Can llm generate culturally relevant commonsense qa data? case study in indonesian and sundanese. *arXiv preprint arXiv:2402.17302*.
- Weiyan Shi, Ryan Li, Yutong Zhang, Caleb Ziems, Sunny Yu, Raya Horesh, Rogério Abreu De Paula, and Diyi Yang. 2024. CultureBank: An online community-driven knowledge base towards culturally aware language technologies. In *Findings of the* Association for Computational Linguistics: EMNLP 2024, pages 4996–5025, Miami, Florida, USA. Association for Computational Linguistics.
- Fanar Team, Ummar Abbas, Mohammad Shahmeer Ahmad, Firoj Alam, Enes Altinisik, Ehsannedin Asgari, Yazan Boshmaf, Sabri Boughorbel, Sanjay Chawla, Shammur Chowdhury, Fahim Dalvi, Kareem Darwish, Nadir Durrani, Mohamed Elfeky, Ahmed Elmagarmid, Mohamed Eltabakh, Masoomali Fatehkia,

Anastasios Fragkopoulos, Maram Hasanain, Majd Hawasly, Mus'ab Husaini, Soon-Gyo Jung, Ji Kim Lucas, Walid Magdy, Safa Messaoud, Abubakr Mohamed, Tasnim Mohiuddin, Basel Mousi, Hamdy Mubarak, Ahmad Musleh, Zan Naeem, Mourad Ouzzani, Dorde Popovic, Amin Sadeghi, Husrev Taha Sencar, Mohammed Shinoy, Omar Sinan, Yifan Zhang, Ahmed Ali, Yassine El Kheir, Xiaosong Ma, and Chaoyi Ruan. 2025. Fanar: An arabic-centric multimodal generative ai platform.

- Gemma Team, Thomas Mesnard, Cassidy Hardin, Robert Dadashi, Surya Bhupatiraju, Shreya Pathak, Laurent Sifre, Morgane Rivière, Mihir Sanjay Kale, Juliette Love, et al. 2024. Gemma: Open models based on gemini research and technology. *arXiv preprint arXiv:2403.08295*.
- Hugo Touvron, Louis Martin, Kevin Stone, Peter Albert, Amjad Almahairi, Yasmine Babaei, Nikolay Bashlykov, Soumya Batra, Prajjwal Bhargava, Shruti Bhosale, et al. 2023. Llama 2: Open foundation and fine-tuned chat models. *arXiv preprint arXiv:2307.09288*.
- Ahmet Üstün, Viraat Aryabumi, Zheng-Xin Yong, Wei-Yin Ko, Daniel D'souza, Gbemileke Onilude, Neel Bhandari, Shivalika Singh, Hui-Lee Ooi, Amr Kayid, et al. 2024. Aya model: An instruction finetuned open-access multilingual language model. *arXiv preprint arXiv:2402.07827*.
- Zhilin Yang, Peng Qi, Saizheng Zhang, Yoshua Bengio, William Cohen, Ruslan Salakhutdinov, and Christopher D. Manning. 2018. HotpotQA: A dataset for diverse, explainable multi-hop question answering. In Proceedings of the 2018 Conference on Empirical Methods in Natural Language Processing, pages 2369–2380, Brussels, Belgium. Association for Computational Linguistics.

## Appendix

## A QA from Search Engines

In Figure A1, we present a screenshot of a Google search results page for the query "visit Baladna Farm in Qatar." The "People also ask" section contains related questions, which we used to collect question-answer (QA) pairs. These questions were subsequently used as queries to collect additional QA pairs.

## **B** Algorithm for QA Collection

# Algorithm 1: Collecting QA Pairs from Search Queries.

For QA collection we report Algorithm 1. It outlines a bootstrapped approach for collecting question-answer (QA) pairs using an initial set of seed queries  $Q_0$ . The process is iterative, aiming to expand the query set and extract more QA pairs

G visit Baladna Farm in Qatar						× 🌷 😨 🤇			
All	Images	Videos	Short videos	News	Maps	Forums	: N	lore	
Q	Visit Qata https://visit		) Best Parks in (	Qatar 🚦					
Baladna Farm & Park Baladna Park is 2.4 million square metres of lush, manicured lawns and gardens and a popular family edutainment destination. It offers a plethora of exciting									
People also ask :									
Can we visit Baladna Farm in Qatar?									
ls B	aladna pu	ıblic or pı	ivate?						
Who	o is the ov	vner of B	aladna Farm?						

What is the biggest farm in Qatar?

Figure A1: QA list in response to a query obtained from Google.

at each step. The algorithm takes as input a predefined set of seed queries  $Q_0$  and the number of iterations  $N_{\rm iter}$ .

At each iteration, for every query in the current set  $S\rho$ , we retrieve QA pairs and related queries using the functions ExtractQA(\*) and ExtractRelatedQueries(\*), respectively. ExtractQA(\*) returns a set of question-answer pairs  $P_{QA}^i$  with corresponding attribution labels L, while ExtractRelatedQueries(\*) retrieves additional queries that are semantically or topically related to the input query.

Duplicate QA pairs are removed through the DeDuplication(\*) function to ensure the uniqueness of the collected data. The new QA pairs are added to the global set  $S_{QA}$ , and the related queries are incorporated into the query pool  $S\rho$  for use in subsequent iterations.

This approach enables iterative enrichment of both the query pool and the QA dataset, facilitating broader coverage of topics while maintaining data quality through deduplication.

## C Distribution of Additional Dataset

In Figure A2, we show the distribution of the dataset across major cities and languages. The QA dataset covers seven major languages—Arabic, English, Hindi, Bangla, Turkish, Assamese, and Nepali—capturing a rich linguistic landscape spanning 39 global cities. Arabic QA pairs come from a variety of MENA countries, including Egypt, Iraq, Lebanon, and Qatar. English content is drawn from both Western countries (e.g., the USA and

**Algorithm 1** Collecting QA pairs using seed queries  $\rho_0$ .  $P_{QA}^i$ : QA pair,  $S\rho_{rel}^i$ : related queries. ExtractQA(\*) and ExtractRelatedQueries (\*) are functions that return questions, Q-answers, A pairs with attribution L, and related queries, respectively, which are obtained from the search engine for a given query, q. DeDuplication (\*) removes any duplicate entries from the set to ensure uniqueness.

1: Input: 2: Seed queries:  $\rho_0 = \{\hat{\rho_1}, \hat{\rho_2}, \dots, \hat{\rho_m}\}$ 3: Number of iterations:  $N_{iter}$ 4: Output: 5: Set of QA pairs:  $S_{QA}$ 6: Set of enriched queries:  $S\rho$ 7:  $S_{QA} \leftarrow \emptyset$ 8:  $S \varrho \leftarrow \varrho_0$ 9: for i from 1 to  $N_{iter}$  do 10:  $P_{QA}^i \leftarrow \emptyset$ 11:  $S\varrho_{rel}^i \leftarrow \emptyset$ for  $q \in S \varrho$  do 12:  $(Q^q, \tilde{A}^q, L^q) \leftarrow \text{ExtractQA}(q)$ 13:  $P^i_{QA} \ \leftarrow \ P^i_{QA} \ \cup \ \{(q',a',l') \ \mid \ q' \ \in \ Q^q,a' \ \in$ 14:  $A^q, l' \in \check{L}^q$  $S \varrho^i_{rel} \leftarrow S \varrho^i_{rel} \cup \text{ExtractRelatedQueries}(q)$ 15: 16: end for  $P_{QA}^{i} \leftarrow \text{DeDuplication}(P_{QA}^{i})$ 17: 18:  $S_{QA} \leftarrow S_{QA} \cup P_{QA}^i$  $S\varrho \leftarrow S\varrho \cup S\varrho^i_{rel}$ 19: 20: end for 21: return  $S_{QA}, S_{\varrho}$ 

Canada) and multilingual regions such as Qatar and Bangladesh. South Asian languages like Hindi, Bangla, Assamese, and Nepali are represented through key urban centers including Delhi, Dhaka, Assam, Kolkata, and Kathmandu.

# D Annotation Guideline for Selecting the Best Answer

#### **D.1** Objective

The purpose of this task is to evaluate two possible answers for a given question and select the one that is more accurate, clear, and well-structured.

Each question will have two answer options, and your task is to choose the better answer based on the evaluation criteria provided below.

## D.2 Annotation Task

For each question, you will see two answer options. Carefully compare them and select the one that best meets the following criteria:

## 1. Accuracy

The answer must be factually correct and free from misinformation. It should properly address the question and not introduce unrelated details.

## 2. Clarity & Readability

The answer should be grammatically correct,

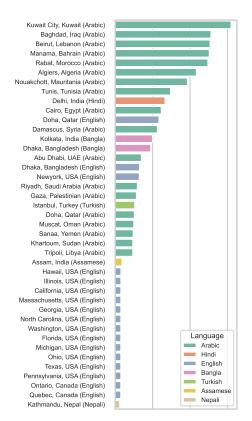


Figure A2: Distribution of the dataset collected using *NativQA* framework across different languages, and locations.

well-structured, and easy to read. It should avoid ambiguity, repetition, or fragmented sentences. The information should be presented in a logical and coherent way.

## 3. Completeness & Relevance

The answer should provide enough relevant information to fully respond to the question. It should avoid unnecessary details that do not contribute to answering the question. If an answer is too short or vague, it may be less useful than a more complete response.

ما الفرق بين برج القاهرة وبرج إيفل؟

# Example Question:

**Option 1:** 

## **Option 2:**

## **Evaluation:**

Option 2 is the better choice because:

- It provides accurate numerical information about both towers.
- It is clear and well-structured, while Option 1 contains fragmented and unclear phrasing.
- It avoids redundant details and presents the comparison concisely.

## **Final Selection: Option 2**

## **D.3** Annotation Instructions

- Carefully read the question and both answer options.
- Evaluate both answers based on the three main criteria:
  - Accuracy (Is the information correct?)
  - Clarity (Is it well-written and easy to understand?)
  - Completeness & Relevance (Does it fully answer the question?)
- Choose the better answer based on these criteria.
- If both answers are of equal quality, select the one that is more precise and easier to understand.
- If neither answer is acceptable (e.g., both contain major errors), select "neither" and leave a comment explaining why.

## D.4 Special Cases & Edge Cases

- ► If both answers contain incorrect information → Select "Neither" and provide feedback.
- ► If one answer is correct but unclear, and the other is incorrect but well-written → Prefer the correct answer, and edit.
- ► If both answers are equally valid → Select the one that is clearer and more structured.
- ► If neither answer makes sense → Select "Neither" and provide feedback.

## E Release

The *NativQA framework* is released under the CC BY-NC-SA 4.0 – Creative Commons Attribution 4.0 International License: https://creativecommons.org/licenses/by-nc-sa/4.0/.