

ElementaryNet: A Non-Strategic Neural Network for Predicting Human Behavior in Normal-Form Games

GREG D'EON, University of British Columbia, Canada

HALA MURAD, University of British Columbia, Canada

KEVIN LEYTON-BROWN, University of British Columbia, Canada

JAMES R. WRIGHT, University of Alberta, Canada

Models of human behavior in game-theoretic settings often distinguish between strategic behavior, in which a player both reasons about how others will act and best responds to these beliefs, and “level-0” non-strategic behavior, in which they do not respond to explicit beliefs about others. The state of the art for predicting human behavior on unrepeated simultaneous-move games is GameNet, a neural network that learns extremely complex level-0 specifications from data. The current paper makes three contributions. First, it shows that GameNet’s level-0 specifications are too powerful, because they are capable of strategic reasoning. Second, it introduces a novel neural network architecture (dubbed ElementaryNet) and proves that it is only capable of nonstrategic behavior. Third, it describes an extensive experimental evaluation of ElementaryNet. Our overall findings are that (1) ElementaryNet dramatically underperforms GameNet when neither model is allowed to explicitly model higher level agents who best-respond to the model’s predictions, indicating that good performance on our dataset requires a model capable of strategic reasoning; (2) that the two models achieve statistically indistinguishable performance when such higher-level agents are introduced, meaning that ElementaryNet’s restriction to a non-strategic level-0 specification does not degrade model performance; and (3) that this continues to hold even when ElementaryNet is restricted to a set of level-0 building blocks previously introduced in the literature, with only the functional form being learned by the neural network.

1 Introduction

Models of human behavior in game-theoretic settings often distinguish between strategic behavior, in which a player both reasons about how others will act and best responds to these beliefs, and non-strategic behavior, which does not consist of both forming and responding to such beliefs. For example, the “level-0” agents in Level- k [Costa-Gomes et al., 2001, Nagel, 1995] and Cognitive Hierarchy [Camerer et al., 2004] models are non-strategic in this sense, playing actions uniformly at random. Choosing a good specification of level-0 behavior is critical to a model’s predictive performance, affecting both the behavior of level-0 agents and the responses of strategic agents. Indeed, Wright and Leyton-Brown [2019] showed that specifying richer level-0 behavior based on heuristics from cognitive science can substantially improve predictive performance.

It is then natural to develop yet more complex specifications of level-0 behavior. This focus was a core idea of GameNet [Hartford et al., 2016], a deep learning model for predicting human behavior in normal-form games. GameNet combines “feature layers”—a neural network built to output a level-0 behavior prediction for an arbitrary normal-form game—with an iterative strategic reasoning model. The entire model is then jointly optimized, learning a level-0 specification entirely from data. Although GameNet is a state-of-the-art model for predicting human behavior in normal-form games, it is reasonable to question whether the extremely complex level-0 specifications produced by GameNet truly qualify as non-strategic.

Partly in response to such concerns, Wright and Leyton-Brown [2022] developed a formal definition of non-strategic behavior. They discovered a nontrivial sufficient condition for a behavioral model to qualify as non-strategic, and a large family of behavioral models (dubbed *elementary models*) that satisfy this condition. Furthermore, they proved that all of the heuristic models of level-0 behavior described above are members of this family, and are therefore non-strategic. However, their characterization does not apply to GameNet’s feature layers, and so it is not clear *a priori* whether GameNet’s level-0 model is non-strategic.

We make three main contributions in this paper. First, in Section 3, we show that GameNet’s feature layers *are* capable of strategic reasoning, and are hence inappropriate to use for describing level-0 agents. Our proof is constructive: we give a specific setting of its parameters that computes quantal best response to maxmax, a well-known strategic model.

Second, in Section 4, we introduce a novel neural network architecture that addresses these problems, which we dub ElementaryNet. Inspired by the family of elementary models, ElementaryNet differs from GameNet in that it begins by applying simple potential functions to map the joint payoffs realized in each outcome of the game into a single number; it then transforms this potential matrix in a second stage via arbitrarily complex neural network layers. We prove that ElementaryNet is indeed a combination of elementary models, and is therefore only capable of nonstrategic behavior. Intuitively, reducing joint payoffs to a single number prohibits the model from both forming rich beliefs about the opponent, such as “she will play her dominant strategy” (which requires examining the opponent’s payoffs) and best responding to them (which requires examining one’s own payoffs).

Third, in Section 5, we describe an extensive experimental evaluation of ElementaryNet. Overall, we find that (1) ElementaryNet dramatically underperforms GameNet when neither model is allowed to explicitly model higher level agents who best-respond to the model’s predictions, indicating that good performance on our dataset requires a model capable of strategic reasoning; (2) the two models achieve statistically indistinguishable performance when such higher-level agents are introduced, meaning that ElementaryNet’s restriction to a non-strategic level-0 specification does not degrade model performance; and (3) this continues to hold even when ElementaryNet is

restricted to the level-0 building blocks explicitly specified by Wright and Leyton-Brown [2019], with only the functional form being learned by the neural network.

2 Preliminaries

We begin by defining notation and models that we will use throughout the paper.

A 2-player $n \times m$ normal-form game is a tuple $G = (A, u)$, where $A = A_1 \times A_2$ is the set of action profiles; $A_1 = \{1, \dots, n\}$ and $A_2 = \{1, \dots, m\}$ are the sets of actions available to agents 1 and 2, respectively; and $u = \{u_1, u_2\}$ is the set of utility functions $u_i : A \rightarrow \mathbb{R}$, each of which maps an action profile to a real-valued utility for agent i . For convenience, we will sometimes refer to the utility matrices $U^1 = [u_1(a_i, a_j)]_{ij}$ and $U^2 = [u_2(a_i, a_j)]_{ij}$.

A behavior is an element of the simplex $s_i \in \Delta(A_i)$, representing a distribution over agent i 's actions; we use the non-standard terminology "behavior", rather than the more standard "strategy", to avoid other awkward terminology, such as a "non-strategic strategy". A behavior profile is a tuple of behaviors $s = (s_1, s_2)$. Overloading notation, we write $u_i(s) = \mathbb{E}_{a \sim s} u_i(a)$ to denote an agent's expected utility. For either agent i , we use the notation s_{-i} to represent the behavior of the other agent, and (s_i, s_{-i}) to refer to a behavior profile. A behavioral model is a function f_i that maps a game $G = (A, u)$ to a behavior $f_i(G) \in \Delta(A_i)$.

2.1 Existing Behavioral Models

We now describe several common behavioral models used in prior behavioral game theory work.

A common building block of many behavioral models is the concept of a quantal best-response.

Definition 2.1 (Quantal best-response). *The (logit) quantal best-response to a strategy s_{-i} is*

$$QBR_i(s_{-i}; \lambda, G)(a_i) = \exp[\lambda \cdot u_i(a_i, s_{-i})] / Z,$$

where λ (the precision parameter) controls the agent's sensitivity to differences in utilities, and $Z = \sum_{a'_i} \exp[\lambda \cdot u_i(a'_i, s_{-i})]$ is a normalizing constant.

The quantal cognitive hierarchy model [e.g., Wright and Leyton-Brown, 2017] combines quantal best response with a model of iterative reasoning.

Definition 2.2 (Quantal cognitive hierarchy). *Let G be a game, $\lambda \in \mathbb{R}$ be a precision, s^0 be a profile of level-0 behaviors in G , and D be a probability distribution over levels. Then, the level- k quantal hierarchical behavior is defined as*

$$s_i^k = QBR_i(s_{-i}^{0:k-1}, \lambda, G),$$

where $s_i^{0:k-1}(a_i) = \sum_{m=0}^{k-1} D(m) s_i^m(a_i)$. The quantal cognitive hierarchy behavior is the weighted average of these behaviors $QCH_i(a_i) = \sum_k D(k) s_i^k(a_i)$.

Quantal cognitive hierarchy models depend critically on a specification of level-0 behavior. Indeed, observe that the level-0 model not only determines the behavior of level-0 agents, but also the behavior of higher levels, who react both to level-0 behavior and to each other. A natural but simplistic choice is the uniform distribution, which was originally used in the Level- k [Costa-Gomes et al., 2001, Nagel, 1995] and Cognitive Hierarchy [Camerer et al., 2004] models. However, Wright and Leyton-Brown [2019] showed that it is possible to improve model performance by using more complex level-0 models based on heuristics from cognitive science. They evaluated several such heuristics—maxmax, maxmin, minmax regret, max symmetric, maxmax fairness, and maxmax welfare—which we formally define below.

Maxmax. An action is a *maxmax* action for agent i if it maximizes their best-case utility. The *maxmax behavioral model* uniformly randomizes over an agent's maxmax actions:

$$f_i^{\maxmax}(a_i) \propto \begin{cases} 1, & a_i \in \arg \max_{a'_i} \arg \max_{a_{-i}} u_i(a'_i, a_{-i}); \\ 0, & \text{otherwise.} \end{cases}$$

Maxmin. An action is a *maxmin* action for agent i if it maximizes their worst-case utility. The *maxmin behavioral model* uniformly randomizes over an agent's maxmin actions:

$$f_i^{\maxmin}(a_i) \propto \begin{cases} 1, & a_i \in \arg \max_{a'_i} \arg \min_{a_{-i}} u_i(a'_i, a_{-i}); \\ 0, & \text{otherwise.} \end{cases}$$

Minimax regret. In an action profile (a_i, a_{-i}) , agent i 's *regret* is the maximum amount of utility they could gain by deviating to another action:

$$r(a_i, a_{-i}) = \max_{a'_i} u_i(a'_i, a_{-i}) - u_i(a_i, a_{-i}).$$

The *minimax regret behavioral model* uniformly randomizes over actions that minimize the agent's worst-case regret:

$$f_i^{\minimax \text{ regret}}(a_i) \propto \begin{cases} 1, & a_i \in \arg \min_{a_i} \arg \max_{a_{-i}} r(a_i, a_{-i}); \\ 0, & \text{otherwise.} \end{cases}$$

Max symmetric and max diagonal. A game is *symmetric* if the players' roles are interchangeable: that is, if the action spaces $A_1 = A_2$ are identical, and the utility functions $U_1 = U_2^T$ are unchanged by switching the identities of the players. In a symmetric game, an action is a *max symmetric* action for agent i if it maximizes their utility under the assumption that the opponent plays the same action. The *max symmetric behavioral model* uniformly randomizes over max symmetric actions: for all symmetric games,

$$f_i^{\max \text{ symmetric}}(a_i) \propto \begin{cases} 1, & a_i \in \arg \max_{a_i} u_i(a_i, a_i); \\ 0, & \text{otherwise.} \end{cases}$$

This model is not defined for games that are not symmetric; it can be taken to output the uniform distribution on those games. The *max diagonal behavioral model* is defined similarly, applying to all games with equal-sized action spaces $A_1 = A_2$ regardless of the utility functions, and outputting the uniform distribution otherwise.

Maxmax fairness. An action profile is a *maxmax fairness* action profile if it minimizes the absolute difference between the players' utilities. The *maxmax fairness behavioral model* uniformly randomizes over actions that appear in a maxmax fairness action profile:

$$f_i^{\maxmax \text{ fairness}}(a_i) \propto \begin{cases} 1, & a_i \in \arg \min_{a_i} \arg \min_{a_{-i}} |u_1(a_i, a_{-i}) - u_2(a_i, a_{-i})|; \\ 0, & \text{otherwise.} \end{cases}$$

Maxmax welfare. An action profile is a *maxmax welfare* action profile if it maximizes the sum of the players' utilities. The *maxmax welfare behavioral model* uniformly randomizes over actions that appear in a maxmax welfare action profile:

$$f_i^{\maxmax \text{ welfare}}(a_i) \propto \begin{cases} 1, & a_i \in \arg \max_{a_i} \arg \max_{a_{-i}} u_1(a_i, a_{-i}) + u_2(a_i, a_{-i}); \\ 0, & \text{otherwise.} \end{cases}$$

Notice that each of these heuristics each operate on different transformations of the utility functions. The maxmax, maxmin, minmax regret, max symmetric, and max diagonal heuristics are all functions of the agent's utility u_i , neglecting the opponent's utility u_{-i} . Similarly, maxmax fairness is a function of the difference between the utilities $u_1(a) - u_2(a)$, and maxmax welfare is a function of the sum $u_1(a) + u_2(a)$.

2.2 GameNet

GameNet [Hartford et al., 2016] is a deep learning architecture for predicting human strategic behavior. Broadly, GameNet consists of two distinct parts: *feature layers*, which transform a game into a prediction of level-0 behavior, and *action response (AR) layers*, which perform iterative strategic reasoning. AR layers may be understood as a generalization of the QCH model, with additional parameters independently controlling the precision of each level, the distribution over lower levels to which agents respond, and the transformed utility matrices which they use for this response. We devote more attention to the feature layers, as they are a central topic of this paper.

Let the 0th hidden layer consist of the two matrices $H^{0,1} = U^1$ and $H^{0,2} = U^2$. For each hidden layer $0 \leq \ell < L$, the matrices are first transformed by *pooling units* into

$$P^{\ell,c} = \begin{cases} H^{\ell,c} & \text{if } c \leq C_\ell; \\ \text{rowmax}(H^{\ell,c-C_\ell}) & \text{if } C_\ell < c \leq 2C_\ell; \\ \text{colmax}(H^{\ell,c-2C_\ell}) & \text{if } 2C_\ell < c \leq 3C_\ell, \end{cases}$$

where rowmax and colmax are functions that replace each entry of a matrix with the maximum value in its row or column, respectively; that is, for all $X \in \mathbb{R}^{n \times m}$, $\text{rowmax}(X)_{ij} = \max_{1 \leq a \leq m} X_{ia}$ and $\text{colmax}(X)_{ij} = \max_{1 \leq a \leq n} X_{aj}$. Then, the next layer's *hidden units* are

$$H^{\ell,c} = \text{relu} \left(\sum_{c'=1}^{3C_{\ell-1}} w_{c,c'}^\ell P^{\ell-1,c'} + b_c^\ell \right),$$

where $\{C_\ell\}_{0:L}$ describe the sizes of each hidden layer, including the input layer with size $C_0 = 2$, and the ReLU operation $\text{relu}(x) = \max\{0, x\}$ is applied pointwise. After the final hidden layer, the matrices $\{H^{L,c}\}_{c=1:C_L}$ are transformed into a single distribution over the row player's actions by computing

$$f = \sum_{c=1}^{C_L} w_c f^c,$$

where $f_i^c = \text{softmax}(\sum_j H_{i,j}^{L,c})$, $\text{softmax}(x)_i = \exp(x_i) / \sum_{i'} \exp(x_{i'})$, and the weights $w_c \in \Delta(C_L)$ are subject to simplex constraints. An analogous predicted distribution over the column player's actions is made by replacing the input utility matrices U^1 and U^2 with $(U^2)^T$ and $(U^1)^T$, respectively. This architecture is summarized in Figure 1.

Compared to a more standard, off-the-shelf architecture—for instance, flattening the utility matrices into a vector of length $2nm$ and applying a feedforward neural network—feature layers have several advantages. One is that they are *permutation equivariant*, which guarantees that permuting the utility matrices will permute the output predictions correspondingly. Permutation equivariance lowers the number of parameters of the network, making it learn more efficiently and removing the need for data augmentation. Another advantage is that feature layers are agnostic to the size of the game, making it possible to learn from heterogeneous data with a variety of action spaces or generalize to games of new sizes.

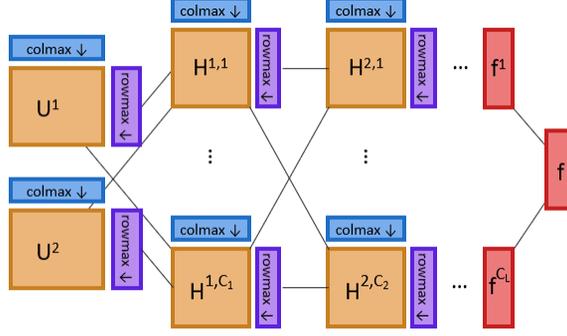


Fig. 1. GameNet's feature layers.

2.3 Non-Strategic Behavioral Models

To make precise claims about whether or not a model is strategic, we adopt a formal definition of (non-)strategic behavior from Wright and Leyton-Brown [2022]. In particular, we use their definition of a *weakly non-strategic model*, which requires the following supporting definition.

Definition 2.3 (Dominance responsiveness). *We say that an action a_i^+ in a game $G = (A, u)$ is ζ -dominant if $u_i(a_i^+, a_{-i}) > u_i(a_i, a_{-i}) + \zeta$ for all $a_i \neq a_i^+$ and $a_{-i} \in A_{-i}$. Then, a behavioral model f_i is dominance responsive if there exists some $\zeta > 0$ such that, in all games G with a ζ -dominant action a_i^+ , the mode of f_i is a_i^+ : that is, $f_i(G)(a_i^+) > f_i(G)(a_i)$ for all $a_i \neq a_i^+$.*

Definition 2.4 (Weakly non-strategic). *A behavioral model f_i is weakly non-strategic if it cannot be represented as quantal best response to some dominance-responsive model f_{-i} .*

Wright and Leyton-Brown [2022] also define a large class of non-strategic behavioral models called *elementary models*. Intuitively, elementary models independently compute a “score” for each outcome in the game, then predict a distribution based only on these scores; this information bottleneck precludes them from representing strategic behavior. Formalizing this intuition requires the following two definitions:

Definition 2.5 (Dictatorial function). *A function $\varphi : \mathbb{R}^2 \rightarrow \mathbb{R}$ is dictatorial iff it is completely determined by one input: that is, either $\varphi(x, y) = \varphi(x, y')$ for all $x, y, y' \in \mathbb{R}$, or $\varphi(x, y) = \varphi(x', y)$ for all $x, x', y \in \mathbb{R}$.*

Definition 2.6 (Non-encoding function). *A function $\varphi : \mathbb{R}^2 \rightarrow \mathbb{R}$ is non-encoding iff, for all $i \in \{1, 2\}$ and $b > 0$, there exist $x, x' \in \mathbb{R}^2$ such that $\varphi(x) = \varphi(x')$ but $|x_i - x'_i| > b$.*

These two definitions allow us to rule out potential functions that compress multiple utilities into a single real number, insisting that the potential functions provide a significant information bottleneck.

Definition 2.7 (Elementary model). *An elementary behavioral model is a model of the form $f_i(G) = h_i(\Phi(G))$, where*

- (1) Φ maps an $n \times m$ game G to a potential matrix $\Phi(G)$ by applying a potential function $\varphi : \mathbb{R}^2 \rightarrow \mathbb{R}$ to each utility vector $(u_1(a), u_2(a))$;
- (2) φ is either dictatorial or non-encoding; and
- (3) h_i is an arbitrary function mapping an $n \times m$ potential matrix to a vector of n probabilities.

The key property of elementary models that we will leverage for our results is that convex combinations of elementary models are weakly non-strategic.

Theorem 2.8. [Wright and Leyton-Brown, 2022, Theorem 5.] Let $f_i(G) = \sum_{k=1}^K w_k g_i^k(G)$ be a convex combination of elementary behavioral models. Then, f_i is weakly non-strategic.

It is worth noting that elementary models do not just disagree with quantal best response on isolated games, but rather are incapable of representing some broad categories of reasoning that quantal best response can perform. For any dominance-responsive model f_{-i} and any positive precision $\lambda > 0$, the quantal best response model $QBR_i(f_{-i}; \lambda, G)$ is sensitive to the utilities in two ways. First, as actions become dominated by a sufficiently large margin, it plays them with probability approaching 0. Second, it is *other-responsive*: changing the opponent’s utilities can (sometimes) affect its behavior. In their proof of Theorem 2.8, Wright and Leyton-Brown prove a stronger result that any convex combination of elementary models can be sensitive to their inputs in one of these two ways, but not both.

Lemma 2.9. Let $f_i(G) = \sum_{k=1}^K w_k g_i^k(G)$ be a convex combination of elementary behavioral models. Then, either a) f_i plays dominated actions with probability bounded away from 0, or b) f_i does not depend on the opponent’s utility function.

Intuitively, the restrictions on the potential functions ensure that they either have arbitrarily wide level curves, making it impossible for the model to detect whether an action is dominated, or depend solely on the agent’s own utility, making it impossible for the model to be sensitive to changes in the opponent’s utility function.

3 GameNet is Strategic

With this background, we now have a framework with which we can formally study GameNet’s feature layers. Recall that GameNet used its feature layers to output a predicted level-0 behavior, which was then used to seed an iterative reasoning model in the action response layers; indeed, the feature layers are flexible enough to represent many existing level-0 models, such as maxmax, maxmax-fairness, and maxmax-welfare. However, as we will show, this flexibility is a double-edged sword.

Our first main result is that GameNet can represent quantal best response to maxmax—a weakly strategic model—to arbitrary precision.

Theorem 3.1 (GameNet’s level-0 model is strategic). Let $q_1(G) = QBR_1(\text{maxmax}_2(G); 1, G)$. Let \mathcal{G}^* be the set of all games where all utilities are between $-C_{\max}$ and C_{\max} , and all pairs of utilities differ by at least C_{gap} , where $C_{\max}, C_{\text{gap}} > 0$ are arbitrary constants. Then, there exists an instantiation of GameNet’s feature layers that coincides with $q_1(G)$ for all $G \in \mathcal{G}^*$.

Our proof is constructive: we provide concrete parameter values for a 3-layer network that approximates this strategic model.

PROOF. We will first give a series of computations that are equivalent to $q_1(G)$ for all $G \in \mathcal{G}^*$, then give parameter values for GameNet’s feature layers that perform these computations.

Let

$$\begin{aligned} M_c &= \text{colmax}(U^2), \\ M_* &= \text{rowmax}(M_c), \\ B &= \text{relu}(M_c/C_{\text{gap}} - M_*/C_{\text{gap}} + 1), \\ E &= \text{relu}(U^1 + 2C_{\max}B - C_{\max}), \text{ and} \\ Q &= \text{softmax}(\text{rowmax}(E)). \end{aligned}$$

First, M_c is a matrix with each column containing the maximum utility that player 2 could realize by playing that action. M_* is then a constant matrix containing player 2’s maxmax value. Then,

assuming that all utilities differ by at least C_{gap} , B is a matrix containing a column of ones for player 2's maxmax action and zeros in all other columns. (Note that because all of the utilities are distinct, they have a unique maxmax action.) Assuming that all utilities are between $-C_{max}$ and C_{max} , E is a matrix containing player 1's utilities plus C_{max} in player 2's maxmax column and zeros elsewhere. Finally, because adding a constant to player 1's expected utilities does not affect their quantal best response, Q is a vector containing player 1's quantal best response to the maxmax action. Therefore, $Q = q_i(G)$.

It remains to be shown that GameNet can represent each of these computations. We will use three hidden layers, with the first two layers each containing two hidden units and the final layer containing one hidden unit; all weights and biases are zero except where specified otherwise. In the first hidden layer, we can compute $H^{1,1} = U^1$ by setting $w_{1,2}^1 = 1$ and $H^{1,2} = M_c$ by setting $w_{2,6}^1 = 1$. Then, in the second hidden layer, we can compute $H^{2,1} = U^1$ by setting $w_{1,1}^2 = 1$ and $H^{2,2} = B$ by setting $w_{2,2}^2 = 1/C_{gap}$, $w_{2,4}^2 = -1/C_{gap}$, and $b_2^2 = 1$. Finally, in the last hidden layer, we can compute $H^{3,1} = E$ by setting $w_{1,1}^3 = 1$, $w_{1,2}^3 = 2C_{max}$, and $b_1^3 = -C_{max}$. The softmax operations at the end of the feature layers complete the computation. \square

4 ElementaryNet: A Non-Strategic Neural Network

Motivated by this failure, we next introduce a new neural network architecture and show that it is provably unable to represent strategic reasoning.

4.1 ElementaryNet

In Theorem 2.8, we saw that it is possible to construct non-strategic behavioral models by composing a potential function with an arbitrary response function, as long as the potential function is either dictatorial or non-encoding. Intuitively, this function composition adds an information bottleneck to the model, ensuring that some information about the agents' utilities must be discarded before the response function can perform more complex computations.

This inspires ElementaryNet, a new neural network architecture that combines a simple, restricted potential function with a flexible feature-layer response function. ElementaryNet is a model of the form

$$f_i(G) = \sum_{p=1}^P w_p \cdot h_i^p(\Phi^p(G)),$$

where Φ^p are parameterized *potential functions* applied elementwise to the utility matrices; h^p are parameterized response functions analogous to GameNet's feature layers; and w_p is a vector of probabilities.

We will study two particular instantiations of this model, differing in the specification of their potential functions. The first instantiation, which we dub *ElementaryNet-Frozen*, uses four linear potential functions:

$$\begin{aligned} \varphi_{\text{own}}(x, y) &= x, \\ \varphi_{\text{opp}}(x, y) &= y, \\ \varphi_{\text{sum}}(x, y) &= x + y, \text{ and} \\ \varphi_{\text{diff}}(x, y) &= x - y. \end{aligned}$$

These four potential functions are special in that they can be used to implement the features used in WLB's linear level-0 models. Specifically, φ_{own} can be used to represent the maxmax, maxmin, maxmin-regret, and max-diagonal features; φ_{opp} for the same features from the opponent's point of view; φ_{sum} for the maxmax-welfare feature; and φ_{diff} for the maxmax-fairness feature. Thus,

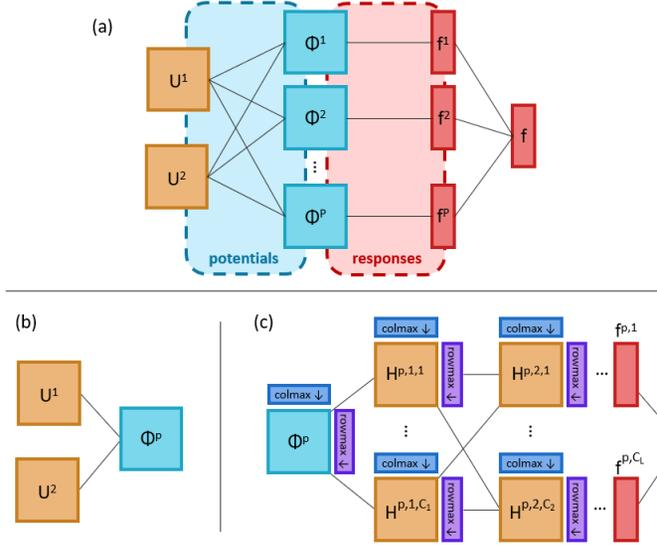


Fig. 2. The ElementaryNet architecture, showing (a) the full model; (b) a single potential function; and (c) a single response function.

ElementaryNet-Frozen has no trainable parameters in its potential functions; its parameters consist of those in the response functions h^p and the convex combination w_p .

The second instantiation, which we dub *ElementaryNet-Linear*, slightly loosens the restrictions on the potential functions, allowing them to be arbitrary linear functions:

$$\varphi^p(x, y) = \theta_x^p x + \theta_y^p y,$$

where the coefficients θ^p are trainable parameters. This model is able to represent any behavior that can be represented by ElementaryNet-Frozen, but is also more flexible, being able to use other potential functions if they are justified by the training data.

4.2 ElementaryNet is Non-Strategic

Our second theoretical result is that both instantiations of ElementaryNet are weakly non-strategic: that is, they cannot represent quantal best-response to any dominance-responsive behavioral model.

Theorem 4.1. *ElementaryNet-Frozen and ElementaryNet-Linear are weakly non-strategic.*

PROOF. We first show that linear potential functions are either dictatorial or non-encoding. Let $\varphi(x, y) = \theta_x x + \theta_y y$ be a linear potential function. If $\theta_x = 0$ or $\theta_y = 0$, then φ is dictatorial, and we are done. Otherwise, let $b > 0$ be arbitrary. Let $(x_1, y_1) = (-b, \frac{\theta_x b}{\theta_y})$ and $(x_2, y_2) = (b, -\frac{\theta_x b}{\theta_y})$; we have $\varphi(x_1, y_1) = \varphi(x_2, y_2) = 0$ but $|x_1 - x_2| = 2b > b$, as required. Similarly, let $(x_3, y_3) = (\frac{\theta_x b}{\theta_y}, -b)$ and $(x_4, y_4) = (-\frac{\theta_x b}{\theta_y}, b)$; we have $\varphi(x_3, y_3) = \varphi(x_4, y_4) = 0$ but $|y_3 - y_4| = 2b > b$. Therefore, φ is non-encoding.

Then, ElementaryNet-Frozen and ElementaryNet-Linear are both convex combinations of elementary models. The remainder of the proof follows from Theorem 2.8, which shows that any such model is weakly non-strategic. \square

Name	Source	Games	Obs.
SW94	[Stahl and Wilson, 1994]	10	400
SW95	[Stahl and Wilson, 1995]	12	576
CGCB98	[Costa-Gomes et al., 2001]	18	1296
GH01	[Goeree and Holt, 2001]	10	500
CVH03	[Cooper and Van Huyck, 2003]	8	2992
HSW01	[Haruvy et al., 2001]	15	869
HS07	[Haruvy and Stahl, 2007]	20	2940
SH08	[Stahl and Haruvy, 2008]	18	1288
RPC08	[Rogers et al., 2009]	17	1210
CGW08	[Costa-Gomes and Weizsäcker, 2008]	14	1792
FL19	[Fudenberg and Liang, 2019]	200	8250
CHW23	[Chui et al., 2023]	24	4440
ALL12	Union of above	366	26553

Table 1. Data used in our experiments. The “Games” column lists the number of unique games we included from each source, and “Obs.” columns list the total number of observations.

Intuitively, linear functions have linear level curves, which are either axis-aligned (implying that the function is dictatorial) or extend arbitrarily far in both dimensions (implying that the function is non-encoding). In either case, linear potential functions discard a sufficient amount of information to ensure that the surrounding model cannot represent strategic reasoning. Because elementary models are allowed to have arbitrary response functions, the particular architecture used to map these potential functions into predicted probability distributions is immaterial: it is the information bottleneck in the potential functions that guarantees that the model is non-strategic.

It is worth noting that the stronger result in Lemma 2.9 also applies to ElementaryNet. It can fail to be “other-responsive”, disregarding the other player’s preferences entirely; such a model is certainly non-strategic, as it cannot possibly be responding to accurate beliefs about an opponent. Otherwise, if it is other-responsive, it can then be made to play dominated actions with some probability bounded away from zero, regardless of how large the losses in utility are. Thus, ElementaryNet does not just disagree with quantal best response on a single game, but is fundamentally incapable of representing broad types of reasoning that strategic models require.

5 Experiments

While the constraints on ElementaryNet make it unable to represent strategic reasoning, it is plausible that they might also make it a poor model of human behavior. We now turn to an experimental investigation to test how well it works in practice. We show that when used without a model of strategic reasoning, ElementaryNet is a poor predictor of human behavior, indicating that good performance on our dataset requires a model capable of strategic reasoning; but when used as the level-0 specification for an iterative reasoning model, it performs similarly to GameNet.

5.1 Experiment Setup

Data. Our dataset draws on 12 experimental studies, which are summarized in Table 1. The first ten were used in past work performing comprehensive evaluations of behavioral game theory models [Wright and Leyton-Brown, 2017, 2019]; the remaining two studies, by Fudenberg and Liang [2019] and Chui et al. [2023], investigated large-scale experiments on Amazon Mechanical

Turk. To aid in model training, we preprocessed the data by standardizing the payoff matrices in each game, normalizing them to have zero mean and unit variance. This transformation also controls for inflation during the three decades that the data span, as well as any differences between experiment payment protocols (with some experiments paying participants for their performance in all games, and others paying participants for one random game).

Models. We evaluated a total of 15 deep learning models:

- **GameNet:** we combined GameNet’s feature layers with seven strategic models (1 to 3 AR layers, QCH with 1 to 3 levels, and a pure level-0 model). In each of these models, the feature layers had 2 hidden layers of 20 hidden units.
- **ElementaryNet:** we combined ElementaryNet-Linear and Elementary-Frozen with four strategic models (QCH with 1 to 3 levels and a pure level-0 model). Each of these ElementaryNet models had four potential functions. For the ElementaryNet-Frozen models, we used each of our four fixed potential functions once. All of the feature layers used for response models had 2 hidden layers of 10 hidden units.

We also evaluated two baseline models: QCH-Poisson with a uniform level-0 model, and QCH-Linear2 with the maxmax-fairness and maxmax-diagonal features.¹ These models have 2 and 5 parameters, respectively.

Training. We trained each deep learning model as follows. We first randomly selected 10% of the games to use as a validation set and 10% to use as a test set, using the remaining 80% as a training set. Then, we trained each model using L1 regularization coefficients of 10^{-3} , 10^{-4} , 10^{-5} , and 10^{-6} , and dropout probabilities of 0, 0.1, and 0.2, training a total of 12 models. For each training run, we ran Adam [Kingma and Ba, 2017] for 20,000 epochs with a learning rate of $3 \cdot 10^{-4}$, using the projected gradient algorithm to obey simplex constraints where necessary. We report the test loss at the hyperparameters and epoch that had the lowest validation loss, using the squared L2 error between the predicted distribution and empirical distribution as our loss function [d’Eon et al., 2024]. For our baseline models, we instead ran 5 repetitions of 10-fold cross-validation.

Confidence intervals. This training and evaluation procedure had high variance due to the small size of our dataset and the comparative flexibility of our models, as the losses depended heavily on precisely which games were put into the training, validation, and test sets. To obtain more precise estimates of each model’s performance, we repeated the procedure 250 times. We report bias-corrected accelerated bootstrapped confidence intervals [Efron, 1987] of each model’s mean test loss with confidence levels of both 66% and 95%.

Computational resources. We ran our experiments on a shared computer cluster having 14,672 CPUs, using a total of 16 CPU-years of computation time. We elected to train our models on CPUs rather than GPUs, as we found that models of this size were not dramatically accelerated by GPUs.

5.2 Results

Our results are summarized in Figure 3.

GameNet. For our GameNet models, we found that GameNet’s feature layers alone, with no strategic model, had comparable performance to QCH-Linear2. This performance is consistent with our theoretical result that GameNet’s feature layers can approximate strategic behavior: even without giving GameNet an explicit way to express strategic reasoning, it is able to match the

¹We found that Linear2 with these features had the best performance among many such models with 2 features, and comparable performance with models extended to include additional features.

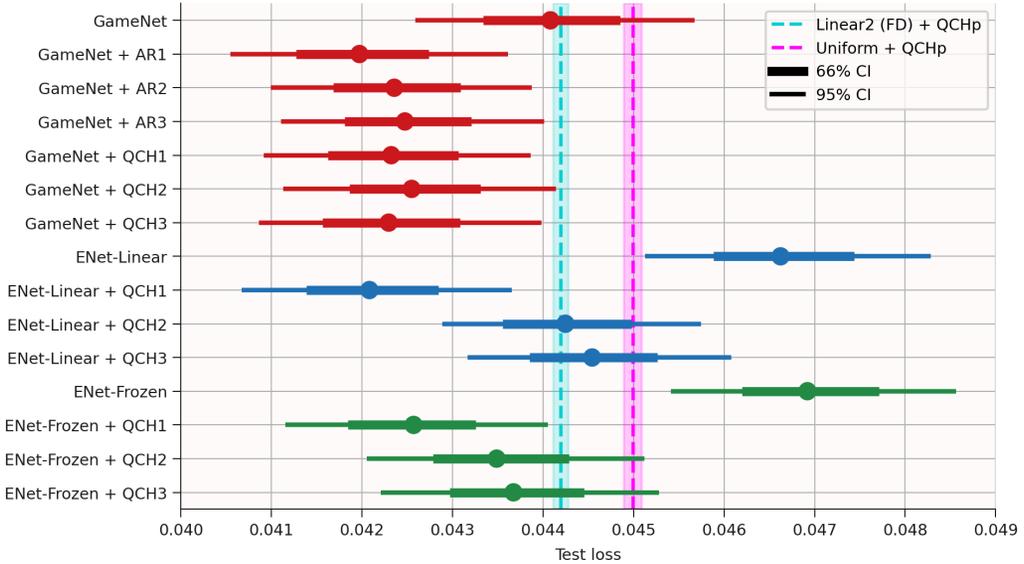


Fig. 3. Experimental results. Each row gives 66% and 95% bootstrapped confidence intervals from training and evaluating 250 models.

performance of a model that *can* perform strategic reasoning. We then found that adding either AR or QCH layers on top of GameNet’s level-0 model gave a substantial boost to performance, with the specific choice of strategic model causing only relatively small differences in performance.

ElementaryNet without strategic reasoning. In comparison with GameNet, we found that both of our ElementaryNet models performed extremely poorly when used directly to predict behavior with no strategic component, failing to even match the performance of QCH-Uniform—a model with 2 parameters. This lack of performance indicates that the constraints on ElementaryNet’s architecture are significant, stopping it from even closely approximating any strategic reasoning that is present in the data.

ElementaryNet with QCH. When combined with a 1-level QCH model, we found that both ElementaryNet architectures’ performance drastically improved, becoming comparable with GameNet. Thus, the inability of ElementaryNet’s level-0 model to represent strategic reasoning does not hinder it from being an effective component in a model of human behavior. Additionally, we found that ElementaryNet-Frozen and ElementaryNet-Linear had similar performance. This suggests that it is not necessary for the potential functions to be particularly expressive; instead, the building blocks already created by past behavioral game theory work are an excellent foundation for a model.

It is perhaps surprising that combining either ElementaryNet architecture with 2- or 3-level QCH models substantially degrades its performance. We believe that this effect deserves further study. One potential theory is that it is the result of overfitting, with level-2 and -3 models allowing more expressive response functions to overfit to the training data.

6 Conclusions and Discussion

It is often the case that model performance comes at the cost of interpretability. In this work, we showed that it is possible to match the performance of GameNet, an opaque, state-of-the-art predictor of human strategic behavior, with a model that leverages many key ideas and building blocks from behavioral game theory. ElementaryNet takes a simple existing functional form for representing non-strategic behavior and generalizes it in a straightforward way, parameterizing arbitrary response functions as neural networks. The resulting neural network is provably non-strategic, partitioning learned behavior between a non-strategic deep learning model and a structured strategic model in a way that GameNet did not.

We see several promising directions for future work; we describe several here.

More expressive potential functions. In our experiments, we saw that ElementaryNet-Linear was only a marginal improvement over ElementaryNet-Frozen. This result suggests that allowing the model to learn linear potential functions, rather than restricting to those used in past behavioral game theory work, does not substantially improve performance. Is there an alternative specification of these potential functions that performs better? Finding more classes of parameterized functions that are guaranteed to be dictatorial or non-encoding would make it possible to test even more expressive non-strategic level-0 models.

Interpreting ElementaryNet's parameters. Cleanly separating models of behavior into strategic and non-strategic behavior makes these models rich for interpretation. In this work, we scratched the surface of this interpretation problem, showing that fixing the potentials to particular linear functions did not harm performance. There are many more questions that one can ask: What potentials has ElementaryNet-Linear learned? Do different ElementaryNet models lead to substantially different fitted parameters in the accompanying strategic model? How can we gain insights about the learned response functions, which are still opaque, black-box models?

Alternative models of strategic behavior. In recent work, Zhu et al. [2024] presented an alternative method for improving existing behavioral game theory models, using a neural network to control the parameters of a strategic quantal response model. Our work complements theirs in a way: we focused on making richer non-strategic models, while they focused on improving strategic models. Finding ways to fuse these two methods together could be a productive way to make factorized and interpretable, yet highly predictive, models of human behavior.

References

- Colin F. Camerer, Teck-Hua Ho, and Juin-Kuan Chong. 2004. A cognitive hierarchy model of games. *The Quarterly Journal of Economics* 119, 3 (2004), 861–898.
- Daniel Chui, Jason Hartline, and James R. Wright. 2023. Non-strategic econometrics (for initial play). In *AAMAS 2023*. 634–642.
- David J. Cooper and John B. Van Huyck. 2003. Evidence on the equivalence of the strategic and extensive form representation of games. *Journal of Economic Theory* 110, 2 (2003), 290–308.
- Miguel A. Costa-Gomes, Vincent P. Crawford, and Bruno Broseta. 2001. Cognition and behavior in normal-form games: An experimental study. *Econometrica* 69, 5 (2001), 1193–1235.
- Miguel A. Costa-Gomes and Georg Weizsäcker. 2008. Stated beliefs and play in normal-form games. *The Review of Economic Studies* 75, 3 (2008), 729–762.
- Greg d'Eon, Sophie Greenwood, Kevin Leyton-Brown, and James R. Wright. 2024. How to evaluate behavioral models. *Proceedings of the AAAI Conference on Artificial Intelligence* (2024).
- Bradley Efron. 1987. Better bootstrap confidence intervals. *Journal of the American statistical Association* 82, 397 (1987), 171–185.
- Drew Fudenberg and Annie Liang. 2019. Predicting and understanding initial play. *American Economic Review* 109, 12 (2019), 4112–4141.

- Jacob K. Goeree and Charles A. Holt. 2001. Ten little treasures of game theory and ten intuitive contradictions. *American Economic Review* 91, 5 (2001), 1402–1422.
- Jason S. Hartford, James R. Wright, and Kevin Leyton-Brown. 2016. Deep learning for predicting human strategic behavior. In *NIPS 2016*.
- Ernan Haruvy and Dale O. Stahl. 2007. Equilibrium selection and bounded rationality in symmetric normal-form games. *Journal of Economic Behavior & Organization* 62, 1 (2007), 98–119.
- Ernan Haruvy, Dale O. Stahl, and Paul W. Wilson. 2001. Modeling and testing for heterogeneity in observed strategic behavior. *Review of Economics and Statistics* 83, 1 (2001), 146–157.
- Diederik P. Kingma and Jimmy Ba. 2017. Adam: a method for stochastic optimization. arXiv:1412.6980 [cs.LG] <https://arxiv.org/abs/1412.6980>
- Rosemarie Nagel. 1995. Unraveling in guessing games: An experimental study. *The American economic review* 85, 5 (1995), 1313–1326.
- Brian W. Rogers, Thomas R. Palfrey, and Colin F. Camerer. 2009. Heterogeneous quantal response equilibrium and cognitive hierarchies. *Journal of Economic Theory* 144, 4 (2009), 1440–1467.
- Dale O. Stahl and Ernan Haruvy. 2008. Level-n bounded rationality and dominated strategies in normal-form games. *Journal of Economic Behavior & Organization* 66, 2 (2008), 226–232.
- Dale O. Stahl and Paul W. Wilson. 1994. Experimental evidence on players' models of other players. *Journal of Economic Behavior & Organization* 25, 3 (1994), 309–327.
- Dale O Stahl and Paul W Wilson. 1995. On players' models of other players: Theory and experimental evidence. *Games and Economic Behavior* 10, 1 (1995), 218–254.
- James R. Wright and Kevin Leyton-Brown. 2017. Predicting human behavior in unrepeated, simultaneous-move games. *Games and Economic Behavior* 106 (2017), 16–37.
- James R. Wright and Kevin Leyton-Brown. 2019. Level-0 models for predicting human behavior in games. *Journal of Artificial Intelligence Research* 64 (2019), 357–383.
- James R. Wright and Kevin Leyton-Brown. 2022. A Formal Separation Between Strategic and Nonstrategic Behavior. arXiv:1812.11571 [cs.GT]
- Jian-Qiao Zhu, Joshua C. Peterson, Benjamin Enke, and Thomas L. Griffiths. 2024. Capturing the Complexity of Human Strategic Decision-Making with Machine Learning. arXiv:2408.07865 [econ.GN]