Cryptanalysis on Lightweight Verifiable Homomorphic Encryption

Jung Hee Cheon^{1,2}, Daehyun Jang¹

 Seoul National University, Seoul, Republic of Korea {jhcheon, jadh0309}@snu.ac.kr
 CryptoLab Inc., Seoul, Republic of Korea

Abstract. Verifiable Homomorphic Encryption (VHE) is a cryptographic technique that integrates Homomorphic Encryption (HE) with Verifiable Computation (VC). It serves as a crucial technology for ensuring both privacy and integrity in outsourced computation, where a client sends input ciphertexts ct and a function f to a server and verifies the correctness of the evaluation upon receiving the evaluation result $f(\operatorname{ct})$ from the server.

At CCS, Chatel et al. [CKP⁺24] introduced two lightweight VHE schemes: Replication Encoding (REP) and Polynomial Encoding (PE). A similar approach to REP was used by Albrecht et al. [ADDG24] in Eurocrypt to develop a Verifiable Oblivious PRF scheme (vADDG). A key approach in these schemes is to embed specific secret information within HE ciphertexts to verify homomorphic evaluations.

This paper presents efficient attacks that exploit the homomorphic properties of encryption schemes. The one strategy is to retrieve the secret information in *encrypted state* from the input ciphertexts and then leverage it to modify the resulting ciphertext without being detected by the verification algorithm. The other is to exploit the secret embedding structure to modify the evaluation function f into f' which works well on input values for verification purposes.

Our forgery attack on vADDG demonstrates that the proposed 80-bit security parameters in fact offer less than 10-bits of concrete security. Our attack on REP and PE achieves a probability 1 attack with linear time complexity when using fully homomorphic encryption.

Keywords: Homomorphic Encryption \cdot Verifiable Computation \cdot VO-PRF \cdot Cryptanalysis

1 Introduction

Verifiable Computation (VC) is a technique that guarantees the correctness of the result of a computation outsourced by a client [GGP10]. This technique allows the client to detect and prevent erroneous or malicious computations by the server. This ensures the integrity of the computations. On the other hand, Homomorphic Encryption (HE) allows computations to be performed on encrypted data without having to decrypt. HE allows the privacy of sensitive information

to be maintained while complex calculations are outsourced to the server. Overall, in outsourced computing, VC ensures the integrity of the computational results, while HE guarantees the privacy of the client's data. Verifiable Homomorphic Encryption (VHE) is the combination of these two technologies. A naive approach to VHE is the use of the SNARK or other VC techniques for homomorphic computation on encrypted data [ABPS24]. However, this approach results in a highly inefficient solution due to several complex operations required in HE, such as bootstrapping and relinearization. These operations are difficult to integrate seamlessly with existing VC techniques.

Alternatively, other lines of research [CKP $^+24$, ADDG24] have explored the design of efficient verifiable homomorphic encryption schemes without using general VC techniques. These schemes aim to achieve verifiability at lower computational cost by concealing specific secret informations within the ciphertext and leveraging their confidentiality to ensure integrity. In this paper, we review such 'lightweight' verifiable homomorphic encryption schemes and demonstrate that these approaches have been unsuccessful, highlighting the need for further investigation and improvement.

1.1 Lightweight Verifiable Homomorphic Encryptions

vADDG. Albrecht *et al.* [ADDG24] proposed a new candidate for an Oblivious Pseudorandom Function (OPRF), called the ADDG scheme, using TFHE [CGGI20]. They extended it to a Verifiable OPRF (VOPRF), called the vADDG scheme. When two parties need to jointly compute a PRF where the PRF key is privately held by one party \mathcal{A} and the inputs and outputs are privately held by another party \mathcal{B} , homomorphic encryption provides a solution: \mathcal{B} encrypts the inputs using an HE scheme and sends them to \mathcal{A} . Then \mathcal{A} homomorphically evaluates the PRF using its own private key and sends the result to \mathcal{B} . Finally, \mathcal{B} decrypts the received ciphertext to obtain the result.

For the verifiability extension, vADDG uses the following method: First \mathcal{A} publishes κ verification values (i.e. challenge) \mathbf{x}_k^{\star} for $1 \leq k \leq \kappa$ and their PRF evaluations $\{\mathbf{z}_k^{\star}\}$ with zero-knowledge proofs. If \mathcal{B} wants to evaluate \mathbf{x}_i for $1 \leq i \leq \alpha$ with verification, \mathcal{B} generates a vector of length $\gamma = \alpha \nu + \beta$, consisting of randomly permuted ν copies of each \mathbf{x}_i and β verification values from $\{\mathbf{x}_k^{\star}\}_{1 \leq k \leq \kappa}$. To verify the integrity of the result after outsourcing, \mathcal{B} first recovers the random permutation, then checks whether the evaluation of \mathbf{x}_k^{\star} 's matches that of \mathbf{z}_k^{\star} 's. It also checks that the ν copies of each \mathbf{z}_i all have the same value. Then \mathcal{B} accepts the \mathbf{z}_i 's as honest results. The suggested parameters for achieving 80-bit security in verification are $(\alpha, \beta, \nu) = (105, 10, 11)$. A notable feature of this (v)ADDG scheme is that the homomorphic computation of this PRF circuit requires only one level of bootstrapping depth by removing the key-switching key.

VERITAS. Chatel *et al.* [CKP⁺24] proposed a novel VHE scheme, called Veritas, which supports all operations in BFV and BGV. Compared to the baseline HE schemes, Veritas introduces an overhead ranging from a factor of 1 to a two-digit factor, depending on the characteristics of the circuit. The scheme's main

idea is to use random values and their precomputed results: For a given circuit, the client, acting as the verifier, holds random verification values and their precomputed results. The client then encrypts a message along with the verification values using specially designed encoders, namely Replication Encoding (REP) and Polynomial Encoding (PE). If the homomorphic computation is correct, the decrypted result will contain both the precomputed results and the desired computational result. To verify the integrity of the result, the client checks whether the computed values match the previously known values. If they do, along with additional verifications, the client accepts the result as valid.

Replication Encoding. REP encodes given messages and verification values as follows: Let n be a power of two. Among the slots indexed from 1 to n, the challenge values v_i 's are placed in certain slots indexed by $S \subset \{1, \ldots, n\}$ with |S| = n/2. Meanwhile, the other slots indexed by $S^c = \{1, \ldots, n\} \setminus S$ are repeatedly filled with the message m. For example, if n = 4 and $S = \{1, 4\}$, the client creates a vector (v_1, m, m, v_2) for a message m and challenge values v_1, v_2 . We refer to the former as the verification slots and the latter as the computation slots. If the computation is correctly performed, the resulting vector will be $(f(v_1), f(m), f(v_2))$. The client verifies as follows: Check that all values in the verification slots match the precomputed values $f(v_i)$'s and that the values in the computation slots are identical. If both conditions are satisfied, the client accepts the computation result as f(m).

Polynomial Encoding and ReQuadratization. PE, the other encoding method in [CKP+24], encodes a message $\mathbf{m} \in \mathbb{Z}_t^N$ as follows: the client randomly chooses $\alpha \leftarrow \mathbb{Z}_t^\times$ and a verification value $\mathbf{v} \leftarrow \mathbb{Z}_t^N$. Next, the client interpolates \mathbf{m}, \mathbf{v} at Y=0 and $Y=\alpha$, respectively. As a result, the client obtains a linear polynomial $\mathbf{m} + \left(\frac{\mathbf{v}-\mathbf{m}}{\alpha}\right)Y \in \mathbb{Z}_t^N[Y]$. Then, this polynomial is coefficient-wisely encrypted to a ciphertext polynomial $\operatorname{ct}_0 + \operatorname{ct}_1Y \in \mathcal{R}_q^2[Y]$. The operations in $\mathcal{R}_q^2[Y]$ are performed as a polynomial in Y, where the operations on the coefficients are homomorphic operations. For verification, the client checks whether $\operatorname{Dec}(\mathsf{F}(\alpha)) = f(\mathbf{v})$, and if they match, the constant term $\operatorname{Dec}(\mathsf{F}(0))$ is accepted as the desired computation result $f(\mathbf{m})$.

However, the computation cost of PE increases exponentially with the multiplication depth: squaring $\mathsf{ct}_0 + \mathsf{ct}_1 Y$ yields $\mathsf{ct}_0' + \mathsf{ct}_1' Y + \mathsf{ct}_2' Y^2$, and squaring it again results in $\mathsf{ct}_0'' + \cdots + \mathsf{ct}_4'' Y^4$. This results in a significant performance degradation. To address this issue, [CKP⁺24] proposed the ReQuadratization (ReQ), a client-aided protocol that transforms a quartic ciphertext polynomial into a quadratic ciphertext polynomial. See Section V.D and Appendix E of [CKP⁺24] for more details.

1.2 Attack Description on Lightweight VHE schemes

For the attacks on these lightweight VHE schemes, the server can forge ciphertexts without knowing the secret information, but only with the secret information in the *encrypted state* by utilizing homomorphic computation.

Attack on vADDG. For the vADDG scheme, the essential step of the forgery attack is to homomorphically recover the positions in the encrypted state where identical values appear. However, since the ADDG scheme utilizes the TFHE scheme which supports only a single level of bootstrapping depth, it is difficult to carry out the forgery attack using the published verification values. To address this, we propose a method for extracting positions by evaluating a characteristic function. Specifically, the adversary can construct a characteristic function that takes each TFHE ciphertext string as input and outputs an encryption of 0 or 1 and then adds that output to the ciphertext string itself. The forgery attack succeeds if this characteristic function outputs 0 at the verification value and outputs 1 at one of the computation values.

Using this approach, we can construct a circuit that achieves forgery with probability approximately $2^{-\beta} = 2^{-10}$ under the given 80-bit security parameter $(\alpha, \beta, \gamma) = (105, 10, 11)$. This probability does not change significantly with a decrease in α or an increase in ν , and it satisfies λ -bit security only when $\beta > \lambda$.

Attack on Replication Encoding. Similar to the previous forgery attack on vADDG, in REP the server can forge the ciphertexts without knowing the verification slot, but only with their information in the encrypted state by utilizing homomorphic computation. The essential step of this attack is to identify the computation slots S^c in the encrypted state.

The adversary can evaluate a cheating circuit that extracts the position of a common value among the n slots. For example, when n = 4, a circuit

$$(v_1, m, m, v_2) \mapsto (0, 1, 1, 0)$$

enables the adversary to obtain the information of the verification slot in the encrypted state. We designed a simple circuit that extracts this information from the fresh ciphertext using homomorphic comparison over \mathbb{Z}_t . After recovering the verification slots in the encrypted state, the adversary can forge the computational result. For example, the following vector

$$(f(v_1), f(m), f(m), f(v_2)) \odot (1, 0, 0, 1) + (g(v_1), g(m), g(m), g(v_2)) \odot (0, 1, 1, 0)$$

has the verification values $f(v_i)$'s in the verification slots and the malicious result g(m) in the computation slots, where g is any other circuit different from f, possibly malicious.

Attack on Replication Encoding with Multiple Secret Keys. The above attack circuit utilizes homomorphic comparisons to identify the positions of repeated values. To block this attack, one could disallow comparisons by not providing the rotation key with index 1 to the server; however, this measure also prevents bootstrapping, which is not an acceptable solution in many cases. Instead, comparisons can be prevented by employing multiple secret keys. In this approach, while still granting the server sufficient computational power including bootstrapping, it prevents the adversary from executing the previous attack. We denote this variant of REP as REP^{msk}.

However, REP^{msk} can also be attacked in the same manner as the attack on vADDG. By evaluating a pseudo-random characteristic function χ_A on each slot for a randomly chosen A, if a value in a slot belongs to the set $A \subset \mathbb{Z}_t$, then after evaluation that slot will contain 1; otherwise, it will include 0. Therefore, if A contains only the message and not the verification value, this forgery attack will succeed. We present a pseudo-random characteristic function that can be implemented in BFV with a cost of $O(\log t)$. When the adversary implements this characteristic function, the attack success probability becomes greater than $(e(1+n/2))^{-1}$, which is not negligible. In contrast to the cryptanalysis on vADDG, where security could be ensured by adjusting parameters, in this case, an attack success probability of $O(n^{-1})$ always occurs regardless of the parameter choice. However, this patch transformed the deterministic attack into a probabilistic one, which allows it to operate under scenarios on a covert adversary [AL07].

Attack on Polynomial Encoding. We now present attacks on PE assuming access to the ReQ protocol, which enables the server to perform a circuit with large multiplicative depth. In the previous attack, the secret information required for encoding, the verification slots S, was recovered in an encrypted state and exploited in a forgery attack. In PE, the secret information needed for encoding is α ; however, obtaining a ciphertext $\operatorname{ct} \in \mathcal{R}^2_q$ that contains information about α by homomorphic computation is difficult, since even if the adversary recovers the decryption key sk , α is used solely to interpolate random values, which guarantees its zero-knowledge property. ³.

Nevertheless, unlike the previous case, there is another way to attack it: There exists a vulnerability in the encoding structure. Since the encoding method of PE is an interpolation at Y=0 and $Y=\alpha$. by leveraging the algebraic properties of $\alpha \in \mathbb{Z}_t$, it is possible to interpolate the desired computed ciphertexts at Y=0 and $Y=\alpha$ without obtaining any information about α or its encryption.

Let $F(Y) \in \mathcal{R}_q^2[Y]$ denote the honest output requested by the client, and let $G(Y) \in \mathcal{R}_q^2[Y]$ denote any malicious output. We define H(Y) as follows:

$$\mathsf{H}(Y) = \mathsf{G}(Y) + \Big(\mathsf{F}(Y) - \mathsf{G}(Y)\Big) \cdot Y^{\phi(t)}.$$

We design a polynomial circuit that operates on $\mathcal{R}_q^2[Y]$ and deterministically outputs $\mathsf{H}(Y)$ (up to the ReQ protocol) in $O(\log t)$. Consequently, the output $\mathsf{H}(Y)$ will pass the client's verification, that is, $\mathsf{Dec}(\mathsf{H}(\alpha)) = \mathsf{Dec}(\mathsf{F}(\alpha)) = f(\mathbf{v})$, while $\mathsf{H}(0) = \mathsf{G}(0)$ is decrypted to yield a forged result.

1.3 Methodology: Homomorphic Cryptanalysis

The attacks presented in this paper rely on neither deep mathematics nor sophisticated arguments, but instead maximize the potential power of homomorphic

³ However, one might regard $\mathsf{Enc}(0,\ldots,0) + \mathsf{Enc}(1,\ldots,1)Y \in \mathcal{R}_q^2[Y]$ as an encryption of α . See Discussion in Section 7.

computation to exploit the weakness of the schemes. It is valuable to examine our methodology in a more abstract way, as it may offer further applications in the design of VHE.

The fundamental approach to achieving verifiability in these lightweight schemes is to introduce an additional secret value alongside the secret key of HE. Both vADDG and REP adopt an index set S as a secret value, which determines the slot or ciphertext position. Similarly, in the case of PE, the element α from \mathbb{Z}_t^{\times} serves as the secret value. If an adversary obtains knowledge of these secret values, i.e., S and α , a forgery attack becomes trivial by manipulating the secret encryption. Therefore, these schemes conceal the secret values within ciphertexts.

Our approach to attack the schemes is to obtain the secret values encrypted states and use them to generate a cheating circuit. In the case of vADDG and REP scheme, the core part of the attack is to check if two ciphertexts encrypt the same plaintext in encrypted states. It is used to generate an encryption of 1 in the position of ciphertexts with identical values through homomorphic operations. Similarly, in the case of PE, knowing α can break the scheme since verification is done by evaluating Y at α . In the current attack, however, some re-randomized procedure is adopted to prevent the computation of α and our attacks detour this obstacle by considering a special circuit from interpolation at Y=0 and $Y=\alpha$.

In any case, even without knowing the secret value itself, the adversary can homomorphically implement a cheating circuit by leveraging the functionalities of homomorphic encryption. If the cheating circuit cannot be evaluated within this homomorphic capacity, the attack fails. The vADDG scheme relies on this property; however, our attack circumvents this limitation by constructing a depth-1 cheating circuit.

1.4 Related Works

There are two major security concerns in information security: integrity and confidentiality. As data utilization expands beyond mere storage to computational applications, these concerns have evolved into Verifiable Computation (VC) and Homomorphic Encryption (HE), respectively. To achieve VC, various cryptographic primitives have been proposed, including SNARKs [LHW⁺25], Homomorphic MACs [CF13, GW13], and Homomorphic Signatures [CCRS24]. Meanwhile, since Gentry's groundbreaking discovery [Gen09], HE has seen continuous advancements in both functionality and efficiency. Notable schemes such as BGV, BFV, TFHE, and CKKS [BGV12, FV12, CGGI20, CKKS17] have significantly improved HE's practical applicability.

A natural follow-up question is whether VC and HE can be integrated, allowing both concerns to be addressed simultaneously. The client would be able to ensure not only the privacy of their data but also the integrity of the computation results. However, integrating verifiability into HE is not merely about verifying the correctness of homomorphic computations. Due to the inherent malleability of FHE ciphertexts, an active adversary—if integrity measures are absent—can

manipulate ciphertexts to intentionally trigger incorrect decryption, leading to the IND-CPA D attack and undermining confidentiality [LM21,CCP $^+$ 24]. Therefore, ensuring the integrity of homomorphic computations is not just an extension of verifiability but a critical requirement for achieving malicious security.

However, adding verifiability to HE is a non-trivial task. It is not even clear what the precise definition of VFHE should be. Although there exists research on maliciously secure FHE that proposes new security notions for ensuring integrity [MN24, BSW11], a well-established and standardized definition has yet to be clearly formulated. In practice, there are two major ways to construct Verifiable HE. One way is to apply integrity mechanisms to the ciphertext operations of HE. However, conventional integrity mechanisms such as SNARKs conflict with HE's non-arithmetic ciphertext operations. [ABPS24,BCFK21,FGP14, FNP20,GNSV23]. Another research direction attempts to achieve verifiability by generating SNARK-based proof in encrypted computation [ACGaSV24,GGW24, GBK⁺24]. The state-of-the-art study in this field [GBK⁺24] claims that its approach is four orders of magnitude faster than methods that generate proof for heavy HE operations. However, these approaches fail to prevent IND-CPA^D attacks since integrity can only be verified after decryption.

The verifiable homomorphic encryption scheme targeted in this paper follows a different approach from the two major existing methods. These prior approaches aim to ensure integrity by leveraging the confidentiality of HE and by modifying the message encoding structure of existing HE schemes [CKP⁺24, ADDG24, SXLS24]. However, there is no well-established hardness assumption or security proof that justifies a reduction from the confidentiality of HE to its integrity, making the connection between the two notions unclear. Thus, these approaches are constrained by weaker adversary models: [CKP⁺24] assumes a covert adversary model, while [ADDG24] assumes an adversary capable of performing bootstrapping only once.

Our attack leverages the homomorphic properties of HE to forge the underlying encoding structure. This idea was implicitly suggested in [CHLR18], and later formalized in the construction of vADDG [ADDG24], where the authors proposed a naive hardness assumption: that constructing such a cheating circuit within shallow depth is infeasible. This suggests the need for a deeper exploration of what kinds of computations are possible in various homomorphic encryption settings.

2 Preliminaries

In this section, we present the formal definitions and necessary background required for this paper. In particular, regarding the formal definition and security of the verifiable homomorphic encryption, we follow the definition from [VKH23] with the necessary modifications.

2.1 Homomorphic Encryption

Let \mathcal{M} be a plaintext space and let $\mathcal{F} \subset \{f_{\alpha} \mid f_{\alpha} : \mathcal{M}^{n_{\alpha}} \to \mathcal{M}\}$ be a set of functions on tuples of \mathcal{M} . Then Homomorphic Encryption (over \mathcal{F}) is stated as follows.

Definition 1 (Homomorphic Encryption). A Homomorphic Encryption over \mathcal{F} is a tuple of PPT algorithms

$$\Pi = (KeyGen, Enc, Eval, Dec)$$

satisfying the following:

```
-(pk, sk) \leftarrow \text{KeyGen}(1^{\lambda}, \mathcal{F}): pk includes evaluation keys evk.

-ct_x \leftarrow \text{Enc}_{pk}(x) for x \in \mathcal{M}

-ct_y \leftarrow \text{Eval}_{f,evk}(ct_x) for y = f(x) where f \in \mathcal{F}.

-y \leftarrow Dec_{sk}(ct_y).
```

Definition 2 (δ -Correcteness). Let Π be a Homomorphic Encryption scheme. Π is δ -Correct if the evaluation on the ciphertext decrypts to the correct result.

$$\Pr \begin{bmatrix} (\textit{pk}, \textit{sk}) \leftarrow \mathsf{KeyGen}(1^{\lambda}, \mathcal{F}) \\ \textit{Dec}_{\mathsf{sk}}(\textit{ct}_y) = f(x) : & \textit{ct}_x \leftarrow \textit{Enc}_{\textit{pk}}(x) \\ & \textit{ct}_y \leftarrow \textit{Eval}_{f,\textit{evk}}(\textit{ct}_x) \end{bmatrix} \geq 1 - \delta.$$

Bootstrapping. In many homomorphic encryption schemes, errors accumulate with each operation. Bootstrapping is a technique used to remove these errors and refresh the ciphertext. If computations can be performed without limit, the scheme is called Fully Homomorphic Encryption (FHE); otherwise, it is known as Somewhat Homomorphic Encryption (SHE). In many cases, bootstrapping transforms SHE into FHE.

TFHE. TFHE [CGGI20] is a FHE scheme that supports gate-level bootstrapping, where the (v)ADDG scheme is instantiated with. Its plaintext space is \mathbb{Z}_Q and the message space \mathbb{Z}_P is encoded into \mathbb{Z}_Q for P < Q. Thereafter a plaintext is encrypted into the ciphertext space $\mathcal{C} = \mathbb{Z}_Q^{n+1}$ where n is determined by the security parameter.

TFHE bootstrapping requires a bootstrapping key btk for evaluation, which is an encryption of the secret key sk under a different secret key sk'. This bootstrapping key transforms a ciphertext under sk into a ciphertext under sk', and a ciphertext under sk' can be switched back to one under sk by using the keyswitching key ksk. The TFHE bootstrapping has an additional feature beyond error refreshing. A lookup table evaluation can be implemented during the bootstrapping process. This bootstrapping technique is called Programmable Bootstrapping (PBS) or functional bootstrapping. PBS enables the homomorphic evaluation of non-linear functions in TFHE. For more details, see [Joy22].

BFV. BFV is an RLWE-based HE scheme that supports the computation of vectors of integers [Bra12, FV12], and it is the scheme in which VERITAS is instantiated. Its message space is \mathbb{Z}^N_t , where $t=p^r$ is a power of a prime p. The ciphertext space is $\mathcal{R}^2_q = \mathbb{Z}_q[X]/(\Phi_M(X))$ for q>t, where $\Phi_M(X) \in \mathbb{Z}[X]$ is the M-th cyclotomic polynomial with degree $N=\varphi(M)$. Its multiplication is the Hadamard multiplication. One of the notable features of this scheme is that it supports rotation, $\sigma_i: \mathbb{Z}^N_t \to \mathbb{Z}^N_t$, which is the shifting action on \mathbb{Z}^N_t with the aid of the rotation key rtk_i. Also, the multiplication between two BFV ciphertexts relies on the relinearization key rlk. As far as known, BFV bootstrapping requires the evaluation keys rtk₁ and rlk.

The BFV scheme is a RLWE based homomorphic encryption scheme that enables computations over vectors of integers. It serves as the underlying encryption scheme for Veritas. The message space of BFV is \mathbb{Z}^N_t , where $t=p^r$ denotes a prime power. Its ciphertext space is defined as $\mathcal{R}^2_q = \mathbb{Z}_q[X]/(\Phi_M(X))$, where $\Phi_M(X) \in \mathbb{Z}[X]$ is the M-th cyclotomic polynomial of degree $N = \varphi(M)$, and q > t is a ciphertext modulus.

Multiplication in BFV is performed component-wise using Hadamard multiplication. A notable feature of BFV is its support for rotation operations $\sigma_i: \mathbb{Z}_t^N \to \mathbb{Z}_t^N$, which cyclically shift the message vector and require a corresponding rotation key rtk_i. Furthermore, ciphertext-ciphertext multiplications are enabled through the use of a relinearization key rlk. As of current knowledge, bootstrapping in BFV necessitates both the rotation keys rtk₁ and the relinearization key rlk. For further technical details, refer to [GV23].

2.2 Verifiable Homomorphic Encryption

Verifiable Homomorphic Encryption is stated as follows. Many works in the literature introduce a tag as part of the output of Enc and Eval, but we will treat it as part of the ciphertext, when it exists. Let \mathcal{M} be a plaintext space and let $\mathcal{F} \subset \{f_{\alpha} \mid f_{\alpha} : \mathcal{M}^{n_{\alpha}} \to \mathcal{M}\}$ be a set of functions on tuples of \mathcal{M} .

Definition 3. A Verifiable Homomorphic Encryption over \mathcal{F} is a tuple of PPT algorithms

$$\Pi = (KeyGen, Enc, Eval, Verify, Dec)$$

satisfying the following:

```
- pk, sk \leftarrow \text{KeyGen}(1^{\lambda}, \mathcal{F}):

- ct_x \leftarrow \text{Enc}_{pk}(x) for x \in \mathcal{M}.

- ct_y \leftarrow \text{Eval}_{f,\text{evk}}(ct_x) for y = f(x) where f \in \mathcal{F}.

- b \leftarrow \text{Verify}_{sk}(ct_y), the client accepts if b = 0 and rejects if b = 1.

- y \leftarrow \text{Dec}_{sk}(ct_y).
```

Definition 4 (δ -Completeness). A Verifiable Homomorphic Encryption scheme Π is δ -complete if the client always accepts a correct output.

$$\Pr \begin{bmatrix} \textit{pk}, \textit{sk} \leftarrow \mathsf{KeyGen}(1^{\lambda}, \mathcal{F})) \\ 0 \leftarrow \mathsf{Verify_{sk}}(\textit{ct}_y) : & \textit{ct}_x \leftarrow \textit{Enc_{pk}}(x) \\ & \textit{ct}_y \leftarrow \textit{Eval}_{f,\textit{evk}}(\textit{ct}_x) \end{bmatrix} \geq 1 - \delta$$

Malicious Adversary Model. We now formally define the security of VHE. We assume that the underlying scheme Π satisfies both δ -correctness and δ -completeness for some negligible δ . Throughout this work, we consider two types of adversaries: malicious and covert.

Definition 5 (Security against Malicious Adversary, modified from [VKH23]).

A Verifiable Homomorphic Encryption scheme Π is sound in the presence of malicious adversaries if the client rejects an incorrect output with overwhelming probability in λ for any malicious PPT adversary \mathcal{A}_{mal} .

$$\Pr \begin{bmatrix} 0 \leftarrow \mathsf{Verify}_{\mathsf{sk}}(\mathsf{ct}_y) & \mathsf{pk}, \mathsf{sk} \leftarrow \mathsf{KeyGen}(1^\lambda, \mathcal{F})) \\ \mathsf{Dec}_{\mathsf{sk}}(\mathsf{ct}_y) \neq f(x) & \mathsf{ct}_x \leftarrow \mathsf{Enc}_{\mathsf{pk}}(x) \\ & \mathsf{ct}_y \leftarrow \mathcal{A}^{\mathsf{evk}}_{\mathsf{mal}}(\mathsf{ct}_x) \end{bmatrix} \text{ is negligible.}$$

Covert Adversary. Originally introduced in the context of secure multiparty computation in [AL07], the covert adversary model can be extended to the VHE setting, given that HE can be regarded as a special case of two-party computation, and considered in [CKP+24]. The ε -covert adversary model, or simply the covert adversary model, assumes that any adversarial deviation is detected with probability at least ε . A customary choice of the deterrence factor ε is a noticeable probability $(1/\text{poly}(\lambda))$.Unless otherwise stated, we use the term *covert adversary* to refer to a $1/\text{poly}(\lambda)$ -covert adversary. In this paper, we provide an informal definition of the covert adversary model. For a formal treatment, we refer the reader to the Definition 3.4 from [AL07].

Definition 6 (Security against Covert Adversaries, informal). Let $\varepsilon \in [0,1]$. A Verifiable Homomorphic Encryption scheme Π is sound in the presence of ε -covert adversaries if for any PPT adversary A, any deviation from the prescribed protocol is detected with probability at least ε .

Access to Oracles. We assume that the adversary can access to the evaluation keys, but not to the decryption, verification, or encryption oracles. In the attack on REP and PE, we always assume that the adversary has rlk, and in the attack on vADDG, we assume that the adversary has btk. The only exception is that in the case of PE, we assume that the adversary can access the ReQ protocol. We denote adversary models as follows: for example, $\mathcal{A}_{mal}^{rtk_1,\mathcal{O}_{ReQ}}$ denotes a malicious adversary who can access rtk₁, rlk, and ReQ, while \mathcal{A}_{cov} denotes an $1/poly(\lambda)$ -covert adversary who can access only rlk. (Since we always assume that all adversaries can access rlk, we omit it from the notation.)

3 Cryptanalysis on vADDG

3.1 (v)ADDG Scheme

In [ADDG24], Albrecht et al. presented an Oblivious PRF candidate and its extension to a verifiable OPRF, known as the ADDG and vADDG schemes,

respectively. The ADDG scheme utilizes TFHE to construct an OPRF candidate: the client outsources homomorphic encryption of a bit string \mathbf{x} , and the server homomorphically computes $\mathbf{z} = \mathbf{F}(\mathbf{k}, \mathbf{x})$ with its PRF key \mathbf{k} and returns it to the client. In this process, the OPRF protocol requires that the server does not learn either \mathbf{x} or \mathbf{z} .

We briefly explain how the PRF $F(\mathbf{k}, \mathbf{x})$ is homomorphically calculated in ADDG. For the TFHE ciphertext space \mathcal{C} , we denote by $[x]_P \in \mathcal{C}$ a TFHE encryption of $x \in \mathbb{Z}_P$. For $\mathbf{x} = (x_1, \dots, x_k) \in \mathbb{Z}_P^k$, we denote

$$[\mathbf{x}]_P = ([x_1]_P, [x_2]_P, \dots, [x_k]_P) \in \mathcal{C}^k.$$

First, the client inputs an encryption of a 128-bit string $\mathbf{x} \in \mathbb{Z}_2^{128}$. Then, using only homomorphic additions and constant multiplications without bootstrapping, the server homomorphically evaluates $\mathbf{y} \in \mathbb{Z}_2^{256}$ using the PRF key \mathbf{k} . Next, the server performs $\mathsf{CPPBS}_{(2,3)}$ (Circuit Privacy Programmable Bootstrapping), a programmable bootstrapping with functionalities

$$\mathsf{CPPBS}_{(2,3)} = \begin{cases} [0]_2 \mapsto [0]_3, \\ [1]_2 \mapsto [1]_3, \end{cases}$$

to obtain an encryption of \mathbf{y} over \mathbb{Z}_3^{256} . Finally, again using only homomorphic additions and constant multiplications, the server computes an encryption of an 82-trit string $\mathbf{z} \in \mathbb{Z}_3^{82}$, which is the output of the homomorphic evaluation of the PRF. A notable feature of the (v)ADDG scheme is that it consumes only a bootstrapping depth of one: By the removal of the key-switching key, this scheme prevents further bootstrapping executions after one bootstrapping.

$$\mathsf{Eval}_{F_{\mathbf{k}}}: [\mathbf{x}]_2^\mathsf{sk} \in \mathcal{C}^{128} \mapsto [\mathbf{y}]_2^\mathsf{sk} \in \mathcal{C}^{256} \overset{\mathsf{CPPBS}_{(2,3)}}{\mapsto} [\mathbf{y}]_3^\mathsf{sk'} \in \mathcal{C}^{256} \mapsto [\mathbf{z}]_3^\mathsf{sk'} \in \mathcal{C}^{82}$$

Fig. 1: Workflow of the Homomorphic PRF suggested in [ADDG24]. The superscripted sk denotes that the secret key is sk.

Verifiability through Replication. For the extension from ADDG to vADDG for verifiability, [ADDG24] suggested the following method: assume that a client wishes to evaluate $F(\mathbf{k}, \mathbf{x}_i)$ for distinct inputs \mathbf{x}_i where $i = 1, \ldots, \alpha$, and \mathbf{k} is the server's secret PRF key.

1. First, the server publishes κ verification values

$$\mathfrak{R} = \{ (\mathbf{x}_k^{\star}, \mathbf{z}_k^{\star}) \}_{1 \le k \le \kappa} \quad (\mathbf{z}_k^{\star} = F(\mathbf{k}, \mathbf{x}_k^{\star}))$$

in plaintext, along with zero-knowledge proofs that enable the client to verify the integrity of these results. 2. The client prepares and encrypts a vector of strings

$$\left(\overbrace{\mathbf{x}_{1},\ldots,\mathbf{x}_{1}}^{\nu \text{ copies}},\ldots,\overbrace{\mathbf{x}_{\alpha},\ldots,\mathbf{x}_{\alpha}}^{\nu \text{ copies}}, \overbrace{\mathbf{x}_{k_{1}}^{\star},\ldots,\mathbf{x}_{k_{\beta}}^{\star}}^{\text{ verification values}}\right) \in (\mathbb{Z}_{2}^{128})^{\gamma}$$

where $(\mathbf{x}_{k_i}^{\star}, \mathbf{z}_{k_i}^{\star}) \stackrel{\$}{\leftarrow} \mathfrak{R}$ and $\gamma = \alpha \nu + \beta$.

- 3. Permute the γ ciphertexts using a random permutation $\rho: \{1, \ldots, \gamma\} \to \{1, \ldots, \gamma\}$, and then send them to the server. After the server evaluate the PRF $F(\mathbf{k}, \mathbf{x}_i)$ on each input \mathbf{x}_i , apply the inverse permutation ρ^{-1} and decrypt the ciphertexts to obtain γ 82-trit strings $Z = (\mathbf{z}_s) \in (\mathbb{Z}_3^{82})^{\gamma}$ for $1 \leq s \leq \gamma$.
- 4. Client verifies whether the followings are correct.
 - (a) For sets $\{\mathbf{z}_1, \ldots, \mathbf{z}_{\nu}\}$, $\{\mathbf{z}_{\nu+1}, \ldots, \mathbf{z}_{2\nu}\}$, ..., $\{\mathbf{z}_{(\alpha-1)\nu+1}, \ldots, \mathbf{z}_{\alpha\nu}\}$, each set contains a common single value, and all these α values are distinct.
 - (b) $\mathbf{z}_{\alpha\nu+j} = \mathbf{z}_{k_i}^{\star}$

The suggested parameters for 80-bit security for verifiability is $(\alpha, \beta, \nu) = (105, 10, 11)$.

3.2 Attack on vADDG

The vADDG scheme is designed to prevent forgery attacks by leveraging the assumed hardness of building deep circuits under depth restrictions [CHLR18], and by restricting bootstrapping to a single level. In [ADDG24], the authors propose a concrete attack strategy under this model and determine secure parameters to resist such attacks, leading to the choice of $(\alpha, \beta, \nu) = (105, 10, 11)$. However, we show that a successful forgery remains possible under this parameter set with non-negligible probability.

The idea behind this attack is to create a pseudo-random characteristic function and implement it homomorphically. To build such a function, we follow the following procedure. First, the adversarial server receives the inputs $\mathsf{ct}_s := [\mathbf{x}_s]_2$ for all $1 \leq s \leq \gamma$ where each $\mathbf{x}_s \in \mathbb{Z}_2^{128}$ is a 128-bit string. We design a homomorphic characteristic function $\chi: \mathcal{C}^{128} \to \mathcal{C}, \mathsf{ct}_s \mapsto \overline{\mathsf{ct}_{s,u}}$ as follows: First, Let an index $u \in \{1, \dots, 128\}$ be given. Next, for each ciphertext string ct_s , evaluate

$$\overline{\mathsf{ct}_{s,u}} := \mathsf{CPPBS}_{(2,3)}(\mathsf{ct}_{s,u}).$$

Then, this characteristic function $\chi: \mathsf{ct}_s \mapsto \overline{\mathsf{ct}_{s,u}}$ is a homomorphic pseudorandom function which outputs $[1]_3$ with approximate probability 1/2, otherwise $[0]_3$. With these γ outputs $(\overline{\mathsf{ct}_{s,u}})_{1 \leq s \leq \gamma}$, the adversary can try to forge the PRF F by adding $(\overline{\mathsf{ct}_{s,u}})_{1 \leq s \leq \gamma}$ to the output strings $(\mathsf{Eval}_{F(\mathbf{k},-)}(\mathsf{ct}_s))_{1 \leq s \leq \gamma}$. For example, for $\mathbf{t} = (1,0,\ldots,0)$, we can forge the PRF by evaluating

$$\mathsf{Eval}_{F(\mathbf{k},-)}(\mathsf{ct}_s) + \mathbf{t} \cdot \chi(\mathsf{ct}_s).$$

Note that $\chi(\mathsf{ct}_s)$ is the same for the same inputs and so this forgery is not detected if $\chi(\mathsf{ct}_s)$ is 0 for the all β verification values. The success probability is given in Theorem 1.

Algorithm 1 Attack on vADDG

```
1: procedure vADDG Attack((ct<sub>s</sub>)<sub>1<s<\gamma</sub>, u)
                                                                                                                                                                   \triangleright u \in \{1, \dots, 128\}
                                                                                       \mathsf{ct}_s = [\mathbf{x}_s]_2 = ([x_{s,1}]_2, \dots, [x_{s,128}]_2) \text{ for } 1 \le s \le \gamma.
               \mathbf{t} \leftarrow \mathbb{Z}_3^{82} \text{ for } \mathbf{t} \neq (0, 0, \dots, 0)
2:
                                                                                                                                                ▷ Select the trits to forge.
3:
               for s = 1 to \gamma do
                        \overline{\mathsf{ct}_{s,u}} \leftarrow \mathsf{CPPBS}_{(2,3)}([x_{s,u_1}]_2)
4:
                         \begin{aligned} & [\mathbf{z}_s]_3 \leftarrow \mathsf{Eval}_{F(\mathbf{k},-)}(\mathsf{ct}_s) \\ & \mathsf{ct}_s^\mathsf{forged} \leftarrow [\mathbf{z}_s]_3 + \overline{\mathsf{ct}_{s,u}} \cdot \mathbf{t} \end{aligned} 
                                                                                                                                      \triangleright [\mathbf{z}_s]_3 = ([z_{s,1}]_3, \dots, [z_{s,82}]_3).
5:
6:
               end for
7:
               return (\mathsf{ct}_s^{\mathsf{forged}})_{1 \leq s \leq \gamma}
8:
9: end procedure
```

Theorem 1. For a given parameter (α, β, ν) , the expected probability that the depth one circuit in Algorithm 1 successfully forges the output is

$$(1-(1/2)^{\alpha})\cdot (1/2)^{\beta}$$
.

over the all random inputs.

Proof. The forgery succeeds when $\overline{\operatorname{ct}_{s,u}} = [0]_3$ for all s correspond to the β verification values and at least one $\overline{\operatorname{ct}_{s,u}} = [1]_3$ for s corresponds to α message values. Let p be the probability that $\overline{\operatorname{ct}_{s,u}}$ became an encryption of 1. In the Algorithm 1, the expected value of p over all input values is 1/2. The attack success probability is obtained by subtracting the probability that all values become zero, $(1-p)^{\alpha+\beta}$, from the probability that all s corresponding to β become zero, $(1-p)^{\beta}$. Thus, the success probability is given by $Q(p) := (1-p)^{\beta} - (1-p)^{\alpha+\beta}$. Substituting p = 1/2, we have the desired result $(1-(1/2)^{\alpha}) \cdot (1/2)^{\beta}$.

Corollary 1. The vADDG scheme with parameters $(\alpha, \beta, \nu) = (105, 10, 11)$ provides at most 10-bit security against a malicious adversary.

In the covert adversary setting, this forgery is detected if at least one of the β verification values is altered, which occurs with probability $1-(1/2)^{\beta}$. Therefore, a covert adversary cannot successfully carry out this attack.

Parameter Selection for vADDG. The success probability of this attack does not change with an increase in the parameter ν . Also, the probability does not change significantly with a decrease in the parameter α , since $Q(p) = (1 - (1/2)^{\alpha})(1/2)^{\beta}$ has a lower bound of $(1/2) \cdot (1/2)^{\beta}$ and an upper bound of $(1/2)^{\beta}$, which are both independent of α . Thus in our discussion of parameters, we only concerns β . To ensure 80-bit security, β must exceed 80.

In [ADDG24], other cheating strategies are mentioned with success probabilities of $1/\binom{\gamma}{\beta}$ and $\alpha/\binom{\gamma}{\nu}$. By setting $\beta=80$, we obtain the following two new parameter sets that satisfy 80-bit security:

$$(\alpha, \beta, \nu) = (28440, 80, 6), \text{ or } (189, 80, 10).$$

The first parameter has an overhead size $((\alpha \nu + \beta)/\alpha)$ of approximately ×6.0 but requires a larger set of inputs, meanwhile the second parameter has an overhead size of approximately ×10.4 but requires a smaller set of inputs.

4 Cryptanalysis on Replication Encoding

We recall the Replication Encoding (REP) and its verification procedure described in [CKP⁺24] which is implemented within BFV. For the convenience of presentation, we describe our attack assuming the evaluation of a polynomial $f: \mathbb{Z}_t \to \mathbb{Z}_t$ on a ciphertext encrypted using homomorphic encryption $\operatorname{Enc}: \mathbb{Z}_t^N \to \mathbb{R}_q^2$ where $t=p^r$ is a power of a prime. However, it is straightforward to extend it to a multivariate polynomial circuit $f: \mathbb{Z}_t^\mu \to \mathbb{Z}_t^\nu$ for $\mu, \nu \in \mathbb{Z}^+$ where an element in \mathbb{Z}_t^μ is considered as an (extended) slot element.

4.1 Replication Encoding

Let f be a circuit that the client requested to evaluate. The REP proceeds as follows.

- 1. The client randomly selects a subset $S \subset \{1, ..., n\}$ with size |S| = n/2 for a positive integer n dividing N.
- 2. The slots indexed by $S^c = \{1, ..., n\} \setminus S$ are filled with a same message m, and the complement slots indexed by S are filled with n/2 random values $v_i \stackrel{\$}{\leftarrow} \mathbb{Z}_t$.

We call the slots indexed by S as verification slots, and the slots indexed by S^c as computation slots. After evaluating f to the ciphertext, its decryption contains $f(v_i)$'s in the verification slots and f(m) in the computation slots. For verification, it is assumed that the client knows $f(v_i)$'s and their integrity in advance, either by outsourcing the computation of $f(v_i)$'s without encryption to a third party using existing verifiable computation techniques or by securely computing them himself. Note that the verification values are not published, unlike the VOPRF scheme in [ADDG24]. The client verifies as follows:

- 1. Decrypt the ciphertext to get a vector (z_i) for $i = 1, \ldots, n$.
- 2. Check whether $z_i = f(v_i)$ for verification slots $i \in S$.
- 3. Check whether z_i are equal for computation slots $i \in S^c$.

If these conditions are satisfied, the common value in the computation slots is accepted as f(m). See [CKP⁺24] for more details.

4.2 Attacks on REP

Learning or guessing $S \subset \{1, ..., n\}$ is not easy. Instead of recovering S, we take a similar approach to the attack on vADDG: To learn S in *encrypted state* by computing $\mathsf{Enc}(J_S)$ for $J_S := (j_1, ..., j_n)$ where $j_i = 1$ if $i \in S$ and $j_i = 0$

otherwise. Once the adversary recovers $Enc(J_S)$, the ciphertext can be easily forged by computing the following:

$$\mathsf{ct}_{\mathsf{forged}} := \mathsf{Mult}(\mathsf{Enc}(J_S), \mathsf{Eval}_f(\mathsf{ct})) + \mathsf{Mult}(\mathsf{Enc}(J_{S^c}), \mathsf{Eval}_g(\mathsf{ct})), \tag{1}$$

where f is the circuit that the client requested to evaluate, and g is any modified circuit by the adversary. (Note that $\operatorname{Enc}(J_{S^c}) = \mathbf{1}^N - \operatorname{Enc}(J_S)$, thus computing $\operatorname{Enc}(J_{S^c})$ is equivalent to computing $\operatorname{Enc}(J_S)$.)

Then $\mathsf{ct}_\mathsf{forged}$ provides the client with a malicious result g(m) but successfully passes the verification step.

To recover $\mathsf{Enc}(J_{S^c})$, we designed a circuit to extract the position vector of the common values. Figure 2 shows the functionality of the desired algorithm; If the *i*th slot is chosen, the output of this algorithm is the position vector of the slots equal to this value. We do not consider the case where $v_i = m$ for some $i \in S$, as in such case the client would already have attained $f(v_i) = f(m)$.

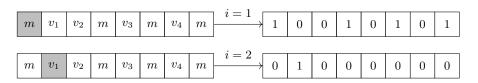


Fig. 2: Finding Common Values among n Slots.

We first define two functions $\mathsf{Duplicate}_i$ and $\mathsf{Compare}$ as follows:

- $\begin{array}{l} \ \mathsf{Duplicate}_i: \mathbb{Z}^n_t \to \mathbb{Z}^n_t \ \text{is a function that maps} \ (x_1, \dots, x_i, \dots, x_n) \mapsto (x_i, \dots, x_i) \\ \ \mathsf{Compare}(x,y): \mathbb{Z}^2_t \to \mathbb{Z}_t \ \text{is 1 if} \ x = y \ \text{and 0 if} \ x \neq y. \end{array}$
- We note that $\mathsf{Eval}_{\mathsf{Compare}}$ in BFV can be computed by Fermat's little theorem when its plaintext modulus t is a prime, with $\lceil \log t \rceil$ homomorphic multiplications. But if $t = p^r$ for an integer r > 1, we need a little modification.

Lemma 1. Eval_{Compare} can be executed within $O(\log t)$ homomorphic multiplications in BFV, both for t = p and $t = p^r$ where r > 1.

Proof. Consider $e(x) = 1 - x^{\phi(t)}$ where ϕ is the Euler's totient function so that e(x-y) = 0 if $x-y \in \mathbb{Z}_t^{\times}$, and otherwise e(x-y) = 1. If t=p, e(x-y) is the desired Compare(x,y) function. Now suppose that $t=p^r$ and define a polynomial α as $\alpha(x) := e(x) \cdot \prod_{u \in \mathbb{Z}_t^{\times} \setminus \{1\}} (x+1-u)$.

Note that
$$\prod_{u \in \mathbb{Z}_{+}^{\times} \setminus \{1\}} (x+1-u) = \frac{(x+1)^{\phi(t)} - 1}{(x+1) - 1} = \sum_{i=0}^{\phi(t)-1} (x+1)^{i}, \text{ thus } \alpha \text{ can}$$

be evaluated within $O(\log t)$ homomorphic multiplications. Now we have three possible cases:

1. If x = 0, then $\alpha(0) = e(0) \cdot \phi(t) = \phi(t)$.

- 2. If $x \in \mathbb{Z}_t^{\times}$, then e(x) = 0 thus $\alpha(x) = 0$.
- 3. If x is a nonzero and non-unit, then $x+1 \in \mathbb{Z}_t^{\times} \setminus \{1\}$. Thus $\alpha(x) = e(x) \left(\prod_{u \in \mathbb{Z}_t^{\times} \setminus \{1\}} (x+1-u) \right) = e(x) \cdot 0 = 0$.

Therefore for $x, y \in \mathbb{Z}_t$, interpolating $\alpha(x - y)$ as $\phi(t) \mapsto 1$ and $0 \to 0$ would give the desired Compare(x, y) function.

Now we introduce Algorithm 2 to construct the desired circuit and describe its properties.

Algorithm 2 Finding Common Value Slots

- 1: **Input:** A ciphertext **ct** encrypted via REP and an index i.
- 2: Output: A ciphertext $\mathsf{ct}_{\mathsf{CVS},i}$, possibly an encryption of the vector J_{S^c} if $i \in S^c$.
- 3: **procedure** CVS(ct, i)
- 4: $\operatorname{ct}' \leftarrow \operatorname{Eval}_{\operatorname{Duplicate}_{i}}(\operatorname{ct})$

 $ho \operatorname{\mathsf{ct}}' = \operatorname{\mathsf{Enc}}((x_i,\ldots,x_i))$

- 5: $\mathsf{ct}_{\mathsf{CVS},i} \leftarrow \mathsf{Eval}_{\mathsf{Compare}}(\mathsf{ct}',\mathsf{ct})$
- 6: return $ct_{CVS,i}$
- 7: end procedure

Theorem 2. For $i \stackrel{\$}{\leftarrow} \{1, \ldots, n\}$, $\mathsf{CVS}(\mathsf{ct}, i)$ in the algorithm 2 outputs $\mathsf{Enc}(J_{S^c})$ with probability of |S|/n = 1/2 in $O(\log t)$ homomorphic multiplications and rotations.

Proof. Let ct be an encryption of a vector that has m in computational slots S^c . If $i \in S^c$, then $\mathsf{ct}' \leftarrow \mathsf{Eval}_{\mathsf{Duplicate}_i}(\mathsf{ct})$ is an encryption of (m, \ldots, m) . Consequently, $\mathsf{Eval}_{\mathsf{Compare}}(\mathsf{ct}', \mathsf{ct})$ returns $\mathsf{Enc}(J_{S^c})$.

 $\mathsf{Eval}_{\mathsf{Duplicate}_i}$ requires one masking by the i-th elementary vector and a partial rotation sum within each message slot of length n that takes $\lceil \log n \rceil$ homomorphic rotation. Also we showed that $\mathsf{Eval}_{\mathsf{Compare}}$ needs $O(\log t)$ homomorphic multiplications. Since $n \leq \phi(t)$, the total complexity is $O(\log t)$ homomorphic multiplications/rotations.

Thus, REP is not sound in the presence of the malicious adversary with rotation key with index 1.

Corollary 2. REP is not sound in the presence of $\mathcal{A}^{rtk_1}_{mal}.$

If the attack fails, (i.e. $i \in S$) then the output of $\mathsf{ct}_{\mathsf{forged}}$ of 1 where $\mathsf{Enc}(J_{S^c}) \leftarrow \mathsf{CVS}(\mathsf{ct}, i)$ is detected by the client. Thus this attack does not show that the REP is not sound in the presence of the covert adversary.

Increasing Attack Success Probability. Now we show how to increase the success probability of the attack by repeating Algorithm 2 for different i's. For any fixed i, if we sum up the values in the n slots of $\mathsf{ct}_{\mathsf{cvs},i}$, it outputs |S| or 1 depending on whether $i \in S$ or not. i.e. the server can homomorphically distinguish whether $i \in S$ or not. Using this principle, by repeating the algorithm 2, the adversary can construct a cheating circuit that deterministically outputs $\mathsf{Enc}(J_{S^c})$. See Algorithm 3.

To design such circuit, first we define three functions RotSum, Interpolate and $Normalize_k$ as follows:

$$\begin{aligned} \operatorname{RotSum}: \ (x_1,\ldots,x_n) \mapsto \left(\sum_{i=1}^n x_i,\ldots,\sum_{i=1}^n x_i\right) \\ \operatorname{Interpolate}: \begin{cases} 1 \mapsto 0 \\ n/2 \mapsto 1 \\ \operatorname{otherwise anywhere.} \end{cases} & \operatorname{Normalize}_k: \begin{cases} 0 \mapsto 0 \\ 1,\ldots,k \mapsto 1, \\ \operatorname{otherwise anywhere.} \end{cases} \end{aligned}$$

Note that $\mathsf{Eval}_{\mathsf{RotSum}}$ can be evaluated within $\lceil \log n \rceil$ homomorphic rotations, and $\mathsf{Eval}_{\mathsf{Interpolate}}$, $\mathsf{Eval}_{\mathsf{Normalize}_k}$ can be evaluated within O(1) and $O(\log k)$ homomorphic multiplication respectively.

Algorithm 3 Deterministic Recovery of Encryption of S

```
1: Input: A ciphertext ct encrypted via REP and an index i.
 2: Output: A ciphertext \mathsf{ct}_{\mathsf{bool},i} which is an encryption of 0^N if i \in S and 1^N other-
       wise.
 3: procedure is in set_S(ct, i)
  4:
             \mathsf{ct}_{\mathsf{cvs},i} \leftarrow \mathsf{CVS}(\mathsf{ct},i)
             \mathsf{ct_{rs}} \leftarrow \mathsf{RotSum}(\mathsf{ct_{cvs}},_i)
                                                                            \triangleright \mathsf{ct}_{\mathsf{rs}} = \mathsf{Enc}(1,\ldots,1) \text{ or } \mathsf{Enc}(n/2,\ldots,n/2)
 5:
 6:
             \mathsf{ct}_{\mathsf{bool},i} \leftarrow \mathsf{Eval}_{\mathsf{Interpolate}}(\mathsf{ct}_{\mathsf{rs}})
             \mathbf{return}\ \mathsf{ct}_{\mathsf{bool},i}
                                                                                   \triangleright \mathsf{ct}_{\mathsf{bool},i} = \mathsf{Enc}(0,\ldots,0) \text{ or } \mathsf{Enc}(1,\ldots,1)
 7:
 8: end procedure
 9:
10: Input: A ciphertext ct encrypted via REP and an index i, an integer k.
11: Output: A ciphertext ct possibly encrypting J_{S^c}
12: procedure Recover_{S^c}(\mathsf{ct}, k)
                                                                                          \triangleright Deterministically outputs \mathsf{Enc}(J_{S^c})
                                                                                                                             when k = n/2 + 1.
             \mathsf{ct}_{\mathsf{cvs},i} \leftarrow \mathsf{CVS}(\mathsf{ct},i)
13:
14:
             \mathsf{ct}_{\mathsf{bool},i} \leftarrow \mathsf{is}_i\mathsf{n}_s\mathsf{et}_s(\mathsf{ct},i)
             \mathsf{ct}' \leftarrow \sum_{i=1}^k \mathsf{Mult}(\mathsf{ct}_{\mathsf{bool},i}, \mathsf{ct}_{\mathsf{cvs},i})
15:
16:
             \mathsf{ct}_{S^c} \leftarrow \mathsf{Eval}_{\mathsf{Normalize}_k}(\mathsf{ct}')
             return ctsc
17:
18: end procedure
```

Theorem 3. If the rotation key with index 1 is given, $Recover_{S^c}(\mathsf{ct}, k)$ in Algorithm 3 can be evaluated within a computational cost of $O(k \log t)$, outputting $Enc(J_{S^c})$ with probability

$$1 - \frac{\binom{n/2}{k}}{\binom{n}{k}}.$$

Otherwise, it outputs an encryption of zero vector Enc(0, ..., 0).

Proof. Since the slots in $\operatorname{ct}_{\mathsf{cvs},i}$ contain n/2 ones if $i \in S^c$, and a single one if $i \in S$, applying $\mathsf{Eval}_{\mathsf{RotSum}}$ yields either $\mathsf{Enc}\left(\frac{n}{2},\dots,\frac{n}{2}\right)$ or $\mathsf{Enc}(1,\dots,1)$. Consequently, by interpolation, the output $\mathsf{ct}_{\mathsf{bool},i}$ is a vector of Boolean values, either $(1,\dots,1)$ or $(0,\dots,0)$. Thus, for $i=1,\dots,k$, the sum of the $\mathsf{ct}_{\mathsf{cvs},i}$ after homomorphic multiplication with $\mathsf{ct}_{\mathsf{bool},i}$ decrypts to the same value as $|S^c \cap \{1,\dots,k\}| \cdot \mathsf{Enc}(J_{S^c})$. Since $S \subset \{1,\dots,n\}$ is a random subset of size $n/2, |S^c \cap \{1,\dots,k\}|$ is zero with probability $\frac{\binom{n/2}{k}}{\binom{n}{k}}$ and otherwise nonzero. Thus, after evaluating $\mathsf{Normalize}_k$, we obtain $\mathsf{Enc}(0,\dots,0)$ with probability $\frac{\binom{n/2}{k}}{\binom{n}{k}}$, or $\mathsf{Enc}(J_{S^c})$ with probability $1-\frac{\binom{n/2}{k}}{\binom{n}{k}}$. Furthermore, the procedure $\mathsf{Recover}_{S^c}(\mathsf{ct})$ calls CVS_i for $i=1,\dots,k$, which

Furthermore, the procedure $\mathsf{Recover}_{S^c}(\mathsf{ct})$ calls CVS_i for $i=1,\ldots,k$, which incurs a cost of $O(k\log t)$ homomorphic operations. The cost of the remaining operations does not exceed $O(k\log t)$.

By taking k = n/2 + 1, this attack can achieve a 100% success rate⁴. Even when k < n, the failure probability of the attack is bounded by $\frac{\binom{n/2}{k}}{\binom{n}{k}} \leq 2^{-k}$, which decreases exponentially with k. Therefore, if the adversary is willing to trade off success probability for reduced circuit latency, they may choose a sufficiently small value of k. Moreover, since the algorithm Recover_{Sc}(ct, k) is parallelizable, increasing k may not lead to increased latency, depending on the adversary's computational capabilities.

Even if the attack fails, the output remains $\mathsf{Enc}(0,\ldots,0)$, and thus, by the definition of $\mathsf{ct}_{\mathsf{forged}}$ in 1, the attack remains undetected. Hence, the attack can still be carried out by a covert adversary, even when k is sufficiently small.

Corollary 3. The scheme REP is not secure against the covert adversary $\mathcal{A}_{cov}^{rtk_1}$.

The following result follows directly from Corollaries 2 and 3.

Corollary 4. If BFV bootstrapping requires the key rtk_1 , then REP is either not bootstrappable or insecure against covert/malicious adversaries.

4.3 Attack on Replication Encoding with Multiple Secret Keys

Patch on REP using Multiple Secret Keys. We introduce REP^{msk} , a countermeasure to the previous deterministic attack. The previous attack evaluates

⁴ With only negligible probability of failure, due to the properties of the underlying RLWE scheme; see Definitions 2 and 4

homomorphic rotations to compare values in different slots and recover $\mathsf{Enc}(J_{S^c})$. Notably, a rotation key with index 1 is essential for executing this attack. Meanwhile, in REP, a single value m is encoded into n slots. Therefore, to perform operations on two values m_1 and m_2 encoded via REP, only rotation keys whose index is a multiple of n will be required. Nevertheless, we note that a rotation key with index 1 remains essential for the bootstrapping of homomorphic encryption. Thus, the idea of preventing the above attack by not providing a rotation key with index 1 is not adequate.

Instead of restricting the rotation key with index 1, we consider the following possibility: Replicate the messages into n different ciphertexts encrypted with different keys. This would prevent interoperability between ciphertexts, making it difficult for the adversary to homomorphically determine in which slots the messages belong to. First, prepare a random subset $S \subset \{1,\ldots,n\}$ with |S| = n/2, a message $m \in \mathbb{Z}_t$, and verification values $v_i \leftarrow \mathbb{Z}_t$ for $i \in S$. Next, generate n different keys $\{\mathsf{pk}_i, \mathsf{sk}_i, \mathsf{evk}_i\}$ for $i \in \{1,\ldots,n\}$. Now, instead of encrypting messages as a vector, we encrypt them elementwisely, i.e. $\mathsf{ct}_i = \mathsf{Enc}_{\mathsf{pk}_i}(m)$ for $i \in S$ and $\mathsf{ct}_i = \mathsf{Enc}_{\mathsf{pk}_i}(v_i)$ for $i \notin S$. Then, the server can compute those ciphertexts with different evk_i 's. This patch achieves the same effect as the original REP while preventing the previous attack in Algorithm 3 by restricting the homomorphic comparison, while still providing the bootstrapping functionality.



However, we can also attack REP^{msk} similarly to our attack on vADDG, namely, by implementing a pseudorandom characteristic function. It is possible since the evaluation does not rely on homomorphic rotation or comparison but only on slot-wise operations. We analyze how this attack applies to this variant. Moreover, in vADDG, it was able to patch the attack by increasing the number of verification values by adjusting some parameters. We intend to investigate whether the same approach can be applied to patch REP^{msk} or not.

Attack on REP^{msk}. First, let the adversary fix a random subset $A \subset \mathbb{Z}_t$ where the message m is expected to belong. Next, evaluate χ_A homomorphically on a ciphertext. After evaluating χ_A , it becomes possible to forge the values that exactly belong to A. If $\{m, v_i : i \in S\} \cap A = \{m\}$, then CMult between $\operatorname{ct}_S :=$

 $\text{Eval}_{\chi_A}(\mathsf{ct})$ and the encoding of the vector $(1,\ldots,1,0,\ldots,0)$ is an encryption of

a vectorus salkulate whe attack success probability with respect to the size of A. Since A is chosen randomly, the success probability of the attack depends only on the size of A. Let p = |A|/t be the probability of each element m or v_i belonging to the set A. Set q := 1 - p and $\mu := |\{m, v_i : i \in S\}| = 1 + \frac{n}{2}$.

Algorithm 4 Extended Attack on REP

- 1: **Input:** A ciphertext ct encrypted via REP and a subset $A \subset \mathbb{Z}_t$.
- 2: Output: A ciphertext possibly encrypting J_{S^c} in the first n slots.
- $3: \mathbf{procedure} \; \mathsf{Extended_Attack}(\mathsf{ct}, A)$
- 4: $\mathsf{ct}_{\mathsf{bool}} \leftarrow \mathsf{Eval}_{\chi_A}(\mathsf{ct})$
- 5: $\mathsf{pt}_{\mathsf{Masking}} \leftarrow (\overbrace{1,\ldots,1}^n,\overbrace{0,\ldots,0}^{N-n})$
- 6: $\mathsf{ct}_{S^c} \leftarrow \mathsf{CMult}(\mathsf{ct}_{\mathsf{bool}}, \mathsf{pt}_{\mathsf{Masking}})$
- 7: return ct_{S^c}
- 8: end procedure

Theorem 4. Let A be a randomly chosen subset of \mathbb{Z}_t with size $|A| = p \cdot t$. For $ct_{S^c} \leftarrow \mathsf{Extended}$ Attack(ct, A) in the Algorithm 4, the probability

$$\Pr\left[\mathsf{Dec}(\mathsf{ct}_{S^c}) = (J_{S^c} \| \overbrace{0\dots 0}^{N-n}) \right] =: Q(p)$$

is maximized when $p = \mu^{-1} = \frac{1}{1 + (n/2)}$. Also $Q(p) > e^{-1}p$ when restricted to $p = \mu^{-1}$.

Proof. Let's define $\mathcal{V} := \{m, v_i : i \in S\}$. Then, there are three possible cases:

- Case (1): $\mathcal{V} \cap A = \emptyset$. The probability is q^{μ} .
- Case (2): $\{v_i : i \in S\} \cap A \neq \emptyset$. The probability is $1 q^{\mu 1}$.
- Case (3): $\mathcal{V} \cap A = \{m\}$. The probability is $q^{\mu-1} q^{\mu}$.

Nothing happens in the case (1), and the adversary is caught in the case (2). The case (3) is the case of a successful attack. Now represent the probability of case (3) Q(p) in terms of p: $Q(p) = q^{\mu-1} - q^{\mu} = (1-p)^{\mu-1} - (1-p)^{\mu}$.

By simple calculus, one can verify that $\frac{dQ}{dp}(\mu^{-1}) = 0$ and Q(p) is maximized when $p = \mu^{-1}$: $Q(\mu^{-1}) = (1 - \mu^{-1})^{\mu - 1} - (1 - \mu^{-1})^{\mu} = (1 - p)^{(1/p) - 1} - (1 - p)^{(1/p)}$. Now let $R(p) := (1 - p)^{(1/p) - 1} - (1 - p)^{(1/p)}$. Then, $\lim_{p \to 0+} \frac{dR}{dp}(p) = e^{-1}$ and $\frac{d^2R}{dp^2} > 0$. Thus $R(p) > e^{-1}p$.

Therefore, for any given parameter $\mu = 1 + (n/2)$, if the adversary randomly chooses a subset A so that p = |A|/t is approximately μ^{-1} , and homomorphically evaluates χ_A , then the adversary's advantage is maximized with a probability at least $(e\mu)^{-1}$.

Thus, unlike in the vADDG attack where a countermeasure was possible by adjusting parameters, in this variant of REP a forgery attack can be mounted with non-negligible probability. However, under the assumption of a covert adversary model, such an attack is not feasible.

Pseudo-Random Characteristic Function on BFV. The attack cost in Theorem 4 is determined by the evaluation cost of the characteristic function. In the attack on vADDG, the evaluation was straightforward since extracting encrypted bits from the TFHE ciphertext string was easy. However, in BFV, homomorphically evaluating χ_A for any randomly given subset A with the full support \mathbb{Z}_t generally requires $O(\sqrt{t})$ homomorphic operations, which results in an exponential cost with respect to $\log t$. Therefore, it is necessary to devise an efficient method for evaluating a pseudorandom characteristic function over \mathbb{Z}_t .

Before constructing a pseudo-random characteristic function, we note that the pseudorandom characteristic function used in this attack does not need to be cryptographically secure; rather, it is sufficient for it to be a function that heuristically produces an unbiased uniform distribution.

To construct an efficient pseudo-random characteristic function, we assume the pseudo-randomness of the distribution of the roots of unity in \mathbb{Z}_t : For an integer t and $d \mid \phi(t)$, let $U_{t,d} := \{x \in \mathbb{Z}_t^{\times} : x^{\phi(t)/d} = 1\} \subset \mathbb{Z}_t^{\times}$. We assume that this subset $U_{t,d}$ of size $\phi(t)/d$ is an unbiased sample from a uniform distribution of $(\phi(t)/d)$ -combinations from \mathbb{Z}_t^{\times} . Specifically, for a large odd prime p, $U_{p,2}$ is the set of quadratic residues modulo p, whose pseudo-randomness is utilized to construct the Legendre PRF [Dam90].

Now we state the property of the characteristic function $\chi_{U_{t,d}}: \mathbb{Z}_t \to \{0,1\}$ for $t = p^r$. Before proof, note that $a \in \mathbb{Z}_{p^r}$ is a zero divisor if and only if $a \equiv 0 \pmod{p}$.

Lemma 2. For $t = p^r$ and $d \mid (p-1)$, we have

$$d \cdot \chi_{U_{t,d}}(x) = x^{\phi(t)} \cdot \sum_{i=0}^{d-1} \left(x^{\phi(t)/d} \right)^i.$$

- *Proof.* 1. First, suppose that x is a non-unit. Then the left-hand side (LHS) is zero. Also as x is a multiple of p, the right-hand side (RHS) is also 0 since it would be multiple of $p^{\phi(t)} \equiv 0 \pmod{p^r}$.
- 2. Next, suppose that $x \in U_{t,d}$. Since x is a unit, $x^{\phi(t)} = 1$. Also $x^{\phi(t)/d} = 1$ by definition. Thus both LHS and RHS are equal to d.
- 3. Lastly, suppose that $x \in \mathbb{Z}_t^\times \setminus U_{t,d}$. Since x is a unit, $x^{\phi(t)} = 1$. Also $x^{\phi(t)/d} \neq 1$ by definition, while $(x^{\phi(t)/d})^d 1 = (x^{\phi(t)/d} 1) \left(\sum_{i=0}^{d-1} \left(x^{\phi(t)/d}\right)^i\right) = 0$. Thus, $\sum_{i=0}^{d-1} \left(x^{\phi(t)/d}\right)^i = 0$ or both $x^{\phi(t)/d} 1$, $\sum_{i=0}^{d-1} \left(x^{\phi(t)/d}\right)^i$ are zero-divisors. We exclude the second case to conclude that RHS = 0: For $y = x^{\phi(t)/d}$, if y 1 is a zero divisor, then y = pm + 1 for some integer m, consequently $\sum_{i=0}^{d-1} \left(x^{\phi(t)/d}\right)^i \equiv d \not\equiv 0 \pmod{p}$. Thus it is not a zero divisor, a contradiction.

Note that if t is a prime, then the $x^{\phi(t)}$ term in RHS is not needed. Also, note that this function can be homomorphically evaluated using $O(\log t)$ homomorphic multiplications with a multiplication depth of $\lceil \log \phi(t) \rceil$.

By homomorphically evaluating $\chi_{U_{t,d}}(x+a)$ for a random integer a and appropriate $d \mid (p-1)$ with asymptotic size $d \approx \mu$, the adversary can construct a characteristic function χ_A with an asymptotic size of $|A| = \phi(t)/d \approx \lfloor t/\mu \rfloor$ to achieve the maximal attack probability in the Theorem 4. If necessary, the adversary may evaluate several characteristic functions to construct another size of characteristic function.⁵

Corollary 5. REP^{msk} is not secure against the presence of A_{mal} .

Whether there exists a method to successfully execute a forgery attack with overwhelming probability remains an open question.

5 Cryptanalysis on Polynomial Encoding

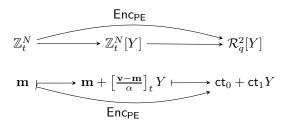
5.1 Polynomial Encoding

There is another suggested scheme for verifiable HE in [CKP $^+$ 24], the Polynomial Encoding (PE). Its plaintext space and ciphertext space are BFV plaintext/ciphertext space but with a new indeterminate Y. More precisely, its encryption is

$$\mathbb{Z}_t^N[Y] \stackrel{\mathsf{Enc}_{\mathsf{PE}}}{\longrightarrow} \mathcal{R}_q^2[Y],$$

where the $\mathsf{Enc}_{\mathsf{PE}}$ is the coefficient-wise BFV encryption. To avoid confusion, we represent the elements of $\mathcal{R}^2_q[Y]$ using capitalized sans-serif font: $\mathsf{F}(Y) = \mathsf{ct}_0 + \mathsf{ct}_1 Y + \dots + \mathsf{ct}_d Y^d$. We refer to $\mathsf{F}(Y)$ as a ciphertext polynomial and each of its coefficients as a ciphertext.

Encryption in PE proceeds as follows: For the number of slots N, a random verification value $\mathbf{v} = (v_1, \dots, v_N) \in \mathbb{Z}_t^N$ and a secret value $\alpha \in \mathbb{Z}_t^\times$ are chosen. Then, the message $\mathbf{m} = (m_1, \dots, m_N) \in \mathbb{Z}_t^N$ and the verification value \mathbf{v} are interpolated at Y = 0 and $Y = \alpha$, respectively. After that, each message is encrypted coefficient-wisely:



The server coefficient-wisely performs homomorphic operations like addition, constant multiplication, rotation, and even bootstrapping, except for multiplication. The multiplication is evaluated as a polynomial in Y: For example, the multiplication between two ciphertext polynomials $\mathsf{ct}_0 + \mathsf{ct}_1 Y$ and $\mathsf{ct}_2 + \mathsf{ct}_3 Y$ is

$$\mathsf{Mult}(\mathsf{ct}_0,\mathsf{ct}_2) + \mathsf{Mult}(\mathsf{ct}_1,\mathsf{ct}_2)Y + \mathsf{Mult}(\mathsf{ct}_0,\mathsf{ct}_3)Y + \mathsf{Mult}(\mathsf{ct}_1,\mathsf{ct}_3)Y^2.$$

⁵ For example, one may utilize the formula $\chi_A(x) \cdot \chi_B(x) = \chi_{A \cap B}(x)$.

If the server has performed the operations correctly, the result $F(Y) \in \mathcal{R}^2_q[Y]$ satisfies $Dec(F(0)) = f(\mathbf{m})$ and $Dec(F(\alpha)) = f(\mathbf{v})$. In the verification step, the client checks whether $Dec(F(\alpha)) = f(\mathbf{v})$ and if it is correct, accepts Dec(F(0)) as $f(\mathbf{m})$.

Re-Quadratization Protocol. As the computation progresses, the degree of Y increases exponentially, leading to significant computational overhead. To mitigate this, $[CKP^+24]$ proposed a client-assisted computing protocol called the Re-Quadratization (ReQ) protocol. This protocol makes a quartic polynomial $Q_4(Y) \in \mathcal{R}_q^2[Y]$ into a quadratic polynomial $Q_2(Y) \in \mathcal{R}_q^2[Y]$ while ensuring that $Dec(Q_4(0)) = Dec(Q_2(0))$.

However, if $Dec(Q_4(\alpha)) = \mathbf{a}$, then $Dec(Q_2(\alpha)) = \mathbf{a} + \mathbf{r}$ for some uniform random blinding vector $\mathbf{r} \in \mathbb{Z}_t^N$. Because of this random blinding vector \mathbf{r} , the client must compute and handle the deviations of the circuit introduced by \mathbf{r} . For instance, when performing squaring $(\mathbf{a} + \mathbf{r})^2 = \mathbf{a}^2 + 2\mathbf{ar} + \mathbf{r}^2$, the user must compute the deviation $2\mathbf{ar} + \mathbf{r}^2$ and subtract it to recover \mathbf{a}^2 in the ReQ protocol. This self-correctness property through client-side computation forces the client to perform as much computation as if the client itself were running the delegated computation in plaintext, negating much of the intended benefit of HE.

Despite this drawback, the ReQ protocol reduces the computational overhead of homomorphic computation via PE. If the server multiplies two quadratic polynomials $Q_2(Y)$, $Q_2'(Y)$ and gets a quartic polynomial $Q_4(Y)$, then the server can use ReQ to reduce $Q_4(Y)$ back to a quadratic polynomial $Q_2''(Y)$. Therefore the server can evaluate a deep circuit avoiding an exponential overhead. See V.D. and Appendix E in [CKP⁺24] for details. Here, we only use ReQ protocol as an oracle for avoiding overhead in deep circuit evaluation.

5.2 Attack on Polynomial Encoding

Now we present the attack on the Polynomial Encoding. We assume that the ReQ protocol serves as a subroutine in the computation.

Let $f(x_1, ..., x_k)$ be an honest polynomial circuit that operates on the ciphertext polynomial space $\mathcal{R}_q^2[Y]$. Given k inputs $\mathsf{L}_i(Y) = \mathsf{ct}_i^{(0)} + \mathsf{ct}_i^{(1)}Y$ for i = 1, ..., k, the polynomial circuit f processes these inputs and produces the output $f(\mathsf{L}_1(Y), ..., \mathsf{L}_k(Y)) = \mathsf{F}(Y) \in \mathcal{R}_q^2[Y]$. When evaluated at $Y = \alpha$, we obtain

$$\mathsf{F}(\alpha) = \mathsf{Eval}_f(\mathsf{ct}_1^{(0)} + \alpha \cdot \mathsf{ct}_1^{(1)}, \dots, \mathsf{ct}_k^{(0)} + \alpha \cdot \mathsf{ct}_k^{(1)}) = \mathsf{Enc}(f(v_1, \dots, v_k)).$$

Now let g be any malicious polynomial circuit that outputs $\mathsf{G}(Y)$. Similarly, when evaluated at Y=0, it has

$$\mathsf{G}(0) = \mathsf{Eval}_g(\mathsf{ct}_0^{(0)}, \dots, \mathsf{ct}_k^{(0)}) = \mathsf{Enc}(g(m_1, \dots, m_k)).$$

Since only the result G(0) will be needed, the circuit g does not need to act on the entire ciphertext polynomial; it only needs to operate on its constant

term, namely $\mathsf{ct}_0^{(0)}, \dots, \mathsf{ct}_k^{(0)}$. Consequently, the evaluation of g does not require ReQ. To forge the result, we introduce a trick: define $\mathsf{L}^\star(Y) := \mathsf{Enc}(u_1, \dots, u_N)Y$ where all $u_i \in \mathbb{Z}_t^\times$. For the polynomial circuit $p(y) := y^{\phi(t)}$, evaluating p at $\mathsf{L}^\star(Y)$ yields $\mathsf{P}(Y)$ which satisfies

$$P(0) = p(L^{\star}(0)) = Enc(0, ..., 0), \quad P(\alpha) = p(L^{\star}(\alpha)) = Enc(1, ..., 1).$$

Thus, if we evaluate the following polynomial circuit

$$h(y_1, \dots, y_k, \ell^*) := g(\tilde{y}_1, \dots, \tilde{y}_k) + (f(y_1, \dots, y_k) - g(\tilde{y}_1, \dots, \tilde{y}_k))p(\ell^*)$$

at $(y_1, \ldots, y_k, \ell^*) \leftarrow (\mathsf{L}_1(Y), \ldots, \mathsf{L}_k(Y), \mathsf{L}^*(Y))$ where $\tilde{y}_i = \mathsf{L}_i(0)$ for $y_i = \mathsf{L}_i(Y)$, the output $\mathsf{H}(Y)$ satisfies

$$\mathsf{Dec}(\mathsf{H}(0)) = \mathsf{Dec}(\mathsf{G}(0)), \quad \mathsf{Dec}(\mathsf{H}(\alpha)) = \mathsf{Dec}(\mathsf{F}(\alpha))$$

which successfully passes the verification and gives the forged results.

1: **Input:** $\{L_i(Y)\}_{1 \le i \le k}$ are input points and F(Y) is a honest result.

Algorithm 5 Attack against PE

```
2: Output: H(Y), a forged ciphertext polynomial.
3: procedure PE_Attack({L<sub>i</sub>(0)}, F(Y))
4: ct<sub>forged</sub> ← Eval<sub>g</sub>(L<sub>1</sub>(0),..., L<sub>k</sub>(0))  ▷ g is any circuit different from f.
5: L*(Y) ← Enc(u<sub>1</sub>,..., u<sub>N</sub>)Y  ▷ Every u<sub>i</sub> is a unit.
```

6: $\mathsf{P}(Y) \leftarrow p(\mathsf{L}^{\star}(Y))$

 $\triangleright p(y) = y^{\phi(t)}.$

7: $\mathsf{H}(Y) \leftarrow \mathsf{ct}_{\mathsf{forged}} + (\mathsf{F}(Y) - \mathsf{ct}_{\mathsf{forged}}) \cdot \mathsf{P}(Y)$

8: return H(Y)

9: end procedure

Theorem 5. If the adversary can access the ReQ protocol, Algorithm 5 can be executed within the cost of $O(\log t)$ with deterministic output H(Y).

Proof. The correctness of the attack circuit is given above. Take g to be a constant circuit different from f. Then the computational cost is determined by evaluating $p(y) = y^{\phi(t)}$ at $y = \mathsf{L}^{\star}(Y)$, which requires $\lceil \log(\phi(t)) \rceil$ multiplications in $\mathcal{R}^2_q[Y]$ and ReQ protocol. Therefore the total computational complexity is $O(\log t)$.

Corollary 6. PE is not secure against the presence of $\mathcal{A}_{cov}^{\mathcal{O}_{ReQ}}$.

However, this attack can be detected by counting the number of ReQ calls. The honest output is $\mathsf{F}(Y)$, and in order to compute H(Y), one must additionally compute $\mathsf{P}(Y)$ and then multiply it by $\mathsf{F}(Y) - \mathsf{ct}_{\mathsf{forged}}$. Therefore, compared to the honest circuit, the number of ReQ calls increases by at least $\lceil \log \phi(t) \rceil$. Thus, in this case, the adversary needs to deceive the client about the number of ReQ calls required to evaluate the honest circuit.

6 Attack Implementation on REP and REP^{msk}

We implemented our attacks in the Veritas library, which is based on the Lattigo BFV Implementation [MBTPH20]. Specifically, we implemented the attack on REP (Algorithm 3) as well as the attack on REP^{msk} (Algorithm 4). Since the Lattigo library currently does not support BFV bootstrapping, we modified the value of t in the parameters provided by the example code in the Veritas library to ensure that the forgery circuit operates without bootstrapping. However, when bootstrapping is supported, the attack remains feasible regardless of the value of t. Specific parameters are given in table 1.

As for vADDG, since the verifiable variant is not implemented, we did not implement the attack. However, since the attack circuit is very shallow and simple, and in particular very similar to the attack on REP^{msk}, the feasibility of the attack on vADDG is straightforward even without a demonstration via implementation.

6.1 Attack Description

The attack on REP and REP^{msk} aims to implement the following circuit:

$$\mathsf{Mult}(\mathsf{Eval}_f(\mathsf{ct}), \mathsf{Enc}(J_S)) + c \cdot \mathsf{Enc}(J_{S^c})$$

for some nonzero constant c. Since $\mathsf{Enc}(J_S) = (1, \ldots, 1) - \mathsf{Enc}(J_{S^c})$, the attack reduces to recovering a scalar multiple of $\mathsf{Enc}(J_{S^c})$. Therefore, the attack cost corresponds to the amount of resources required to recover a scalar multiple of $\mathsf{Enc}(J_{S^c})$.

6.2 Attack Results

The experiments were performed on an Intel(R) Xeon(R) Silver 4114 CPU at 2.20GHz running Linux in a single-threaded environment. The attack results are summarized in Tables 2, 3. The time cost only measured evaluation time for $Enc(J_{S^c})$.

Attack on REP. In experiment 1 to 4, we implement the attack on REP described in Algorithm 3 with various k=1,2,4,33. We generated keys whose rotation indices are divisors of n, assuming a scenario in the adversarial server needs to bootstrap with these rotation keys. We optimized the attack circuit described in Algorithm 3 as follows. Instead of evaluating $\text{Eval}_{\text{Interpolate}}$, which maps $\text{Enc}(1,\ldots,1)$ to $\text{Enc}(0,\ldots,0)$ and $\text{Enc}(n/2,\ldots,n/2)$ to $\text{Enc}(1,\ldots,1)$, we directly performed the subtraction $\text{ct} \mapsto \text{ct} - \text{Enc}(1,\ldots,1)$. This operation maps

⁶ For PE, t must be of size roughly equal to the security parameter λ , since the secret α is chosen from \mathbb{Z}_t^{\times} . With this parameter setting, the implementation of the attack is not feasible without bootstrapping. Thus, we did not implement attack on PE due to the lack of bootstrapping functionality.

 $\operatorname{Enc}(1,\ldots,1)$ to $\operatorname{Enc}(0,\ldots,0)$ and $\operatorname{Enc}(n/2,\ldots,n/2)$ to $\operatorname{Enc}(n/2-1,\ldots,n/2-1)$. As a result, we obtain a ciphertext that corresponds to a constant multiple of J_{S^c} .

According to Theorem 3, the expected attack success probabilities given by $1-\binom{32}{k}/\binom{64}{k}$ are 50%, 75.40%, 94.34%, and 100% for $k=1,\,2,\,4$, and 33, respectively. This attack circuit can be implemented without bootstrapping under the parameters ($\log N=15, \log PQ=880, \log Q=759, t=2^{16}+1$). As shown in Table 2, the attack time increases linearly with k. We note that Algorithm 3 is inherently parallelizable, as it performs $\mathsf{CVS}(\mathsf{ct},i)$ and is_in_set(ct,i) independently for each $i=1,\ldots,k$. Thus, by parallelizing the execution of $\mathsf{CVS}(\mathsf{ct},i)$, the overall attack time can be reduced to under one minute even with k=33. In addition, leveraging GPU-based optimizations could potentially reduce the runtime to just a few seconds. This assumption is realistic, given that adversaries in the context of HE are typically assumed to have access to significant computational resources.

Attack on REP^{msk}. We implement the attack on REP^{msk} described in Algorithm 4. Since this attack naturally applies to REP, without any modification to the REP scheme we implemented this attack: Specifically, we did not generate the rtk₁.

Since $\phi(t)=2^{16}$, when constructing the characteristic function in Lemma 2, we can choose d to be a power of 2. In Experiment 5, where n=64, we set $d=32\cong\mu=33$ for the characteristic function. As a result, the output becomes a scalar multiple of $\operatorname{Enc}(J_{S^c})$ with non-negligible probability. According to Theorem 4, the corresponding expected attack success probability is $\left(1-\frac{2^{11}}{2^{16}+1}\right)^{32}-\left(1-\frac{2^{11}}{2^{16}+1}\right)^{33}\cong 1.13\%$. Also in Experiment 6, where n=32, we set $d=16\cong\mu=17$. The corresponding expected attack success probability is $\left(1-\frac{2^{12}}{2^{16}+1}\right)^{16}-\left(1-\frac{2^{12}}{2^{16}+1}\right)^{17}\cong 2.22\%$.

Due to the lack of BFV bootstrapping functionality in the Lattigo library, we implemented the attacks on REP and REP^{msk} only for specific parameter settings, and did not implement the attack on PE. However, we note that in a bootstrappable setting, not only is an attack on PE feasible, but the above attacks can also be carried out independently of the parameter settings.

7 Discussion

7.1 Homomorphic Cryptanalysis

To provide verifiability, the VHE schemes in [CKP⁺24, ADDG24] utilized auxiliary secret information as well as the secret key of the HE: a set of indices S in REP and an element $\alpha \in \mathbb{Z}_t^{\times}$ in PE. Attacks against the schemes described in this paper consist of two steps as follows;

- 1. Recover secret values S or α in encrypted state.
- 2. Modify a legitimate ciphertext using the encryption of secret values.

Parameters		$\log N$	$\log PQ$	$\log Q$	t	$ S = \{1, \dots, n\} $	k
REP Attack	Exp1 Exp2 Exp3 Exp4	15	880	759	$2^{16} + 1$		1 2 4 33
$REP^{msk}\mathrm{Attack}$	Exp5	15	880	750	$2^{16} + 1$	64	ı
INLI Attack	Exp6	10	000	100	_ 1	32	-

Table 1: Parameters Selection

Evaluation 7 (Sec/op)		Attack Time (Evaluating $Enc(J_{S^c})$)	Remark	
REP Attack	Exp1	8.37s		
	Exp2	15.91s	rtk ₁ generated.	
	Exp3	29.67s	rtki generated.	
	Exp4	246.54s		
REP ^{msk} Attack	Exp5	6.05s	-	
	Exp6	6.36s	-	

Table 2: Attack Circuit Evaluation Cost

Probability			Experimental Attack Success Probability	# of Iterations
REP Attack	Exp1	50.00%	51.8%	1000
	Exp2	75.40%	75.5%	1000
	Exp3	94.34%	93.4%	1000
	Exp4	100%	100%	1
REP ^{msk} Attack	Exp5		0.8%	1000
	Exp6	2.22%	1.8%	1000

Table 3: Attack Success Probability (1000 iterations unless otherwise noted)

Step 1: Recovering Secret Information in an encrypted state. The first step is to recover secret values, S or α , in an encrypted state. For REP, we homomorphically find S in two other ways: one way is based on the homomorphic comparison which deterministically recovers $\mathsf{Enc}(S)$, and the other way is based on the random characteristic function evaluation, which probabilistically outputs $\mathsf{Enc}(S)$ with non-negligible probability.

For PE, if $\mathsf{Enc}(\alpha)$ is recovered we can modify a legitimate ciphertext easily. However, ReQ adopted a re-randomized process to make recovering $\mathsf{Enc}(\alpha)$ hard. Here the proposed attack does not learn the phase of learning α . This is not only because, as mentioned earlier, PE encoding can be performed without knowledge of α or $\mathsf{Enc}(\alpha)$, but it can also be explained from the following perspective: We can think of the ciphertext polynomial $\mathsf{F}(Y) \in \mathcal{R}^2_q[Y]$ as a ciphertext with two secret keys

$$(1, s) \otimes (1, \alpha, \dots, \alpha^{\deg F}), (1, s) \otimes (1, 0, \dots, 0).$$

For example, we think of the ciphertext $\mathsf{ct}_0 + \mathsf{ct}_1 Y$ as an ciphertext with two secret keys $(1,s) \otimes (1,\alpha) = (1,s,\alpha,\alpha s)$ and $(1,s) \otimes (1,0) = (1,s,0,0)$, in the meaning that $(\mathsf{ct}_0,\mathsf{ct}_1) = ((b_0,a_0),(b_1,a_1))$ would be decrypted by the secret key $(1,s,\alpha,\alpha s)$ or (1,s,0,0). In this sense,

$$((b_0, a_0), (b_1, a_1)) = (\mathsf{Enc}(0, \dots, 0), \mathsf{Enc}(1, \dots 1))$$

is an encryption of α under $(1, s, \alpha, \alpha s)$ and an encryption of 0 under (1, s, 0, 0). Indeed, one of the possible choice of $\mathsf{L}^\star(Y)$ is $\mathsf{Enc}(0, \ldots, 0) + \mathsf{Enc}(1, \ldots, 1)Y$, which is as an encryption of α and 0 in this very sense.

Step 2: Modify a legitimate ciphertext The second step is to homomorphically generate a cheating circuit using the information on secret values α or S. In the plaintext state, the forgery of the secret encoding is just a composition of decoding and encoding, where the decoding and encoding are performed with the aid of the secret values S or α , namely $\operatorname{Dcd}_{\mathsf{sv}}$ and $\operatorname{Ecd}_{\mathsf{sv}}$ where sv stands for secret values S or α . Thus the attack is just a homomorphic evaluation of such cheating circuits, with the aid of the information of S or α in an encrypted state: See Fig. 3.

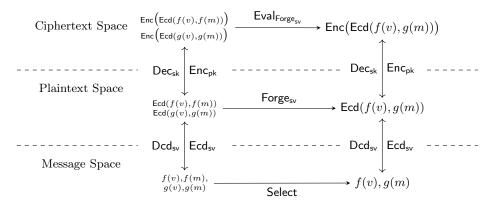


Fig. 3: An Overview of Homomorphic Forgery on Lightweight VHE. f and g denote the requested circuit and a malicious circuit, respectively.

For REP, the secret value for Decoding and Encoding is the verification slot S. Accordingly, the homomorphic decoding is just masking a ciphertext by multiplying the encryption of J_S and J_{S^c} , and the homomorphic encoding is adding ciphertexts masked by J_S and J_{S^c} .

For PE, the decoding involves evaluating at $Y = \alpha$ and Y = 0, while the encoding process interpolates $\mathbf{m}, \mathbf{v} \in \mathbb{Z}_t^N$ at Y = 0 and $Y = \alpha$ to obtain

$$\mathbf{m} + (\mathbf{v} - \mathbf{m})\alpha^{-1} \cdot Y.$$

According to the earlier perspective that $\mathsf{L}^\star := \mathsf{Enc}(0) + \mathsf{Enc}(1)Y$ can be seen as an encryption of 0 and α , interpolating the two ciphertext polynomials F and G yields

$$\begin{aligned} \mathsf{G} + (\mathsf{F} - \mathsf{G}) \cdot (\mathsf{L}^{\star})^{-1} Y \\ = & \mathsf{G} + (\mathsf{F} - \mathsf{G}) \cdot (\mathsf{L}^{\star})^{\phi(t) - 1} Y. \end{aligned}$$

This exhibits the structure of the previously discussed cheating circuit.

8 Conclusion

In this paper, we proposed the attack against verifiable homomorphic encryption schemes introduced in [CKP⁺24, ADDG24].

For the vADDG scheme in [ADDG24], we introduced a shallow pseudorandom characteristic function to overcome the limitation of bootstrapping depth. The attack probability is $(1-(1/2)^{\alpha})\cdot(1/2)^{\beta}$ with computational cost $O(\gamma)$. For REP in [CKP+24], we constructed a circuit that homomorphically calculates the position vector of the common values. This attack has cost $O(k \log t)$ with probability 1 when k=n/2+1. Our patching solution using multiple secret keys lowers the success probability into $O(n^{-1})$, which provides very weak security, possibly against a covert adversary. For PE, we exploit Euler's theorem to construct a deterministic forgery attack with computational cost $O(\log t)$.

One meaningful approach to decrease the success probability of attacks was to restrict the circuit depth that is homomorphically evaluated. However, as seen in the attack on vADDG, a cheating circuit can still be constructed even at shallow depths. Moreover, an adversary can perform forgery despite risking computation failure due to error robustness. Thus, this approach of limiting depth requires further precise analysis.

Acknowledgement

We would like to thank Damien Stehlé and Changmin Lee for his guidance and valuable comments on this research.

References

ABPS24. Shahla Atapoor, Karim Baghery, Hilder V. L. Pereira, and Jannik Spiessens. Verifiable FHE via lattice-based SNARKs. *IACR Communications in Cryptology*, 1(1), 2024.

ACGaSV24. Diego F. Aranha, Anamaria Costache, Antonio Guimarães, and Eduardo Soria-Vazquez. Heliopolis: Verifiable computation over homomorphically encrypted data from interactive oracle proofs is practical. In Advances in Cryptology – ASIACRYPT 2024: 30th International Conference on the Theory and Application of Cryptology and Information Security, Kolkata, India, December 9–13, 2024, Proceedings. Part V, page 302–334, Berlin, Heidelberg, 2024. Springer-Verlag.

- ADDG24. Martin R. Albrecht, Alex Davidson, Amit Deo, and Daniel Gardham. Crypto dark matter on the torus: Oblivious PRFs from shallow PRFs and TFHE. In Advances in Cryptology EUROCRYPT 2024: 43rd Annual International Conference on the Theory and Applications of Cryptographic Techniques, Zurich, Switzerland, May 26–30, 2024, Proceedings, Part VI, page 447–476, Berlin, Heidelberg, 2024. Springer-Verlag.
- AL07. Yonatan Aumann and Yehuda Lindell. Security against covert adversaries: efficient protocols for realistic adversaries. In *Proceedings of the 4th Conference on Theory of Cryptography*, TCC'07, page 137–156, Berlin, Heidelberg, 2007. Springer-Verlag.
- BCFK21. Alexandre Bois, Ignacio Cascudo, Dario Fiore, and Dongwoo Kim. Flexible and efficient verifiable computation on encrypted data. In *Public-Key Cryptography PKC 2021: 24th IACR International Conference on Practice and Theory of Public Key Cryptography, Virtual Event, May 10–13, 2021, Proceedings, Part II*, page 528–558, Berlin, Heidelberg, 2021. Springer-Verlag.
- BGV12. Zvika Brakerski, Craig Gentry, and Vinod Vaikuntanathan. (leveled) fully homomorphic encryption without bootstrapping. In *Proceedings of the 3rd Innovations in Theoretical Computer Science Conference*, ITCS '12, page 309–325, New York, NY, USA, 2012. Association for Computing Machinery.
- Bra
12. Zvika Brakerski. Fully homomorphic encryption without modulus switching from classical gapsvp. In Reihaneh Safavi-Naini and Ran Canetti, editors, Advances in Cryptology CRYPTO 2012, pages 868–886, Berlin, Heidelberg, 2012. Springer Berlin Heidelberg.
- BSW11. Dan Boneh, Gil Segev, and Brent Waters. Targeted malleability: Homomorphic encryption for restricted computations. *IACR Cryptology ePrint Archive*, 2011:311, 01 2011.
- CCP⁺24. Jung Hee Cheon, Hyeongmin Choe, Alain Passelègue, Damien Stehlé, and Elias Suvanto. Attacks against the ind-cpad security of exact fhe schemes. In *Proceedings of the 2024 on ACM SIGSAC Conference on Computer and Communications Security*, CCS '24, page 2505–2519, New York, NY, USA, 2024. Association for Computing Machinery.
- CCRS24. Davide Carnemolla, Dario Catalano, Mario Di Raimondo, and Federico Savasta. Implementation and performance analysis of homomorphic signature schemes. Cryptology ePrint Archive, Paper 2024/655, 2024.
- CF13. Dario Catalano and Dario Fiore. Practical homomorphic macs for arithmetic circuits. In Thomas Johansson and Phong Q. Nguyen, editors, Advances in Cryptology – EUROCRYPT 2013, pages 336–352, Berlin, Heidelberg, 2013. Springer Berlin Heidelberg.
- CGGI20. Ilaria Chillotti, Nicolas Gama, Mariya Georgieva, and Malika Izabachène. TFHE: Fast fully homomorphic encryption over the torus. *J. Cryptol.*, 33(1):34–91, January 2020.
- CHLR18. Hao Chen, Zhicong Huang, Kim Laine, and Peter Rindal. Labeled psi from fully homomorphic encryption with malicious security. In *Proceedings of the 2018 ACM SIGSAC Conference on Computer and Communications Security*, CCS '18, page 1223–1237, New York, NY, USA, 2018. Association for Computing Machinery.
- CKKS17. Jung Hee Cheon, Andrey Kim, Miran Kim, and Yongsoo Song. Homomorphic encryption for arithmetic of approximate numbers. In Tsuyoshi Tak-

- agi and Thomas Peyrin, editors, Advances in Cryptology ASIACRYPT 2017, pages 409–437, Cham, 2017. Springer International Publishing.
- CKP⁺24. Sylvain Chatel, Christian Knabenhans, Apostolos Pyrgelis, Carmela Troncoso, and Jean-Pierre Hubaux. VERITAS: Plaintext encoders for practical verifiable homomorphic encryption. CCS '24, New York, NY, USA, 2024. Association for Computing Machinery.
- Dam
90. Ivan Bjerre Damgård. On the randomness of Legendre and Jacobi sequences. In Shafi Goldwasser, editor, *Advances in Cryptology* —
 CRYPTO' 88, pages 163–172, New York, NY, 1990. Springer New York.
- FGP14. Dario Fiore, Rosario Gennaro, and Valerio Pastro. Efficiently verifiable computation on encrypted data. In *Proceedings of the 2014 ACM SIGSAC Conference on Computer and Communications Security*, CCS '14, page 844–855, New York, NY, USA, 2014. Association for Computing Machinery.
- FNP20. Dario Fiore, Anca Nitulescu, and David Pointcheval. Boosting verifiable computation on encrypted data. In Aggelos Kiayias, Markulf Kohlweiss, Petros Wallden, and Vassilis Zikas, editors, *Public-Key Cryptography PKC 2020*, pages 124–154, Cham, 2020. Springer International Publishing.
- FV12. Junfeng Fan and Frederik Vercauteren. Somewhat practical fully homomorphic encryption. Cryptology ePrint Archive, Paper 2012/144, 2012. https://eprint.iacr.org/2012/144.
- GBK⁺24. Mariana Gama, Emad Heydari Beni, Jiayi Kang, Jannik Spiessens, and Frederik Vercauteren. Blind zkSNARKs for private proof delegation and verifiable computation over encrypted data. Cryptology ePrint Archive, Paper 2024/1684, 2024.
- Gen09. Craig Gentry. Fully homomorphic encryption using ideal lattices. In Proceedings of the Forty-First Annual ACM Symposium on Theory of Computing, STOC '09, page 169–178, New York, NY, USA, 2009. Association for Computing Machinery.
- GGP10. Rosario Gennaro, Craig Gentry, and Bryan Parno. Non-interactive verifiable computing: Outsourcing computation to untrusted workers. In Tal Rabin, editor, *Advances in Cryptology CRYPTO 2010*, pages 465–482, Berlin, Heidelberg, 2010. Springer Berlin Heidelberg.
- GGW24. Sanjam Garg, Aarushi Goel, and Mingyuan Wang. How to prove statements obliviously? In Advances in Cryptology CRYPTO 2024: 44th Annual International Cryptology Conference, Santa Barbara, CA, USA, August 18–22, 2024, Proceedings, Part X, page 449–487, Berlin, Heidelberg, 2024. Springer-Verlag.
- GNSV23. Chaya Ganesh, Anca Nitulescu, and Eduardo Soria-Vazquez. Rinocchio: Snarks for ring arithmetic. *Journal of Cryptology*, 36, 2023.
- GV23. Robin Geelen and Frederik Vercauteren. Bootstrapping for BGV and BFV revisited. *J. Cryptol.*, 36(2), March 2023.
- GW13. Rosario Gennaro and Daniel Wichs. Fully homomorphic message authenticators. In Kazue Sako and Palash Sarkar, editors, *Advances in Cryptology ASIACRYPT 2013*, pages 301–320, Berlin, Heidelberg, 2013. Springer Berlin Heidelberg.
- Joy22. Marc Joye. Guide to fully homomorphic encryption over the [discretized] torus. IACR Transactions on Cryptographic Hardware and Embedded Systems, 2022(4):661–692, Aug. 2022.

- LHW⁺25. Junkai Liang, Daqi Hu, Pengfei Wu, Yunbo Yang, Qingni Shen, and Zhonghai Wu. SoK: Understanding zk-SNARKs: The gap between research and practice. Cryptology ePrint Archive, Paper 2025/172, 2025.
- LM21. Baiyu Li and Daniele Micciancio. On the security of homomorphic encryption on approximate numbers. In Anne Canteaut and François-Xavier Standaert, editors, *Advances in Cryptology EUROCRYPT 2021*, pages 648–677, Cham, 2021. Springer International Publishing.
- MBTPH20. Christian Vincent Mouchet, Jean-Philippe Bossuat, Juan Ramón Troncoso-Pastoriza, and Jean-Pierre Hubaux. Lattigo: A multiparty homomorphic encryption library in go. page 64–70, 2020.
- MN24. Mark Manulis and Jérôme Nguyen. Fully homomorphic encryption beyond ind-cca1 security: Integrity through verifiability. In Marc Joye and Gregor Leander, editors, *Advances in Cryptology EUROCRYPT 2024*, pages 63–93, Cham, 2024. Springer Nature Switzerland.
- SXLS24. Muhammad Husni Santriaji, Jiaqi Xue, Qian Lou, and Yan Solihin. Dataseal: Ensuring the verifiability of private computation on encrypted data. CoRR, abs/2410.15215, 2024.
- VKH23. Alexander Viand, Christian Knabenhans, and Anwar Hithnawi. Verifiable fully homomorphic encryption, 2023.

