Stochastic Kinetics of mRNA Molecules in a General Transcription Model

Yuntao Lu *and Yunxin Zhang †

School of Mathematical Sciences, Fudan University, Shanghai 200433, People's Republic of China

May 2, 2025

Abstract

Stochastic gene expression is a fundamental yet complicated problem in biophysics, aiming to quantitatively describe the central dogma. Lack of thorough analysis and computationally efficient approach for fine-grained transcription models has confined relevant research to canonical Telegraph model. We study a general model of transcription and exactly solve the time-dependent chemical master equation. An approach high-lighting computational efficiency is presented and analyzed for stationary distribution of mRNA molecules. Distribution of mRNA copy number is found to be upper-bounded by a constant multiple of Poisson distribution. Our result features generality, profundity and outstanding computational performance, unifying existing theoretical results on transcription kinetics and exhibiting broader applicability in practical implementation.

1 Introduction

The central dogma states that gene expression consists of transcription and translation. Transcription, synthesis of messenger RNA (mRNA) directed by genetic information encoded in DNA, is fundamental to almost all biophysical processes. Inherent stochasticity of transcription stems from stochastic nature of biochemical reactions, and becomes dominant due to low copy number of mRNA and existence of DNA as individual molecules [11, 21]. This intrinsic fluctuation contributes prominently to the phenotypic heterogeneity [32], and is studied extensively both experimentally and mathematically [3]. In particular, an overarching theoretical perspective is provided in [29].

^{*}Email: yuntaolu22@m.fudan.edu.cn

[†]Email: xyz@fudan.edu.cn

The canonical mathematical formulation of transcription is Telegraph model, where gene switches memorylessly between active and inactive states [30]. Telegraph model is widely used to quantitatively study the bursting kinetics [26, 36] and transcriptional regulation [31], because it admits a concise and computationally tractable expression of steady-state distribution of mRNA molecules. However, Telegraph model is an overly simplified description of transcription [18]. Substantial experimental evidence suggests that transcription is a complex process governed by intricate mechanism [5]. In particular, holding time of either state is observed to be nonexponential [36], implying the complex structure of gene states. Numerous refined mathematical models of transcription are proposed and analyzed [4, 13, 14, 16, 20, 35, 38], but few obtains comprehensive and pragmatic results. More precisely, most existing studies are confined to models with specific gene-state structure and computationally feasible results are restricted to low-order summary statistics.

Essentially, the difficulty lies in the intractability of chemical master equation (master equation or CME) [19]. In general, CME can rarely anticipate a timedependent exact solution [9] and is usually studied approximately [2, 33] or numerically [7, 12, 25]. Among the methods, stochastic simulation algorithm (also known as Gillespie algorithm or SSA) [7] is the only exact approach. A variety of improvements of the original SSA have been devised [7]. However, in general, such stochastic simulation methods are computationally expensive and rely heavily on empirical exploration, thus may become inefficient in practical implementation. Approaches based on queueing theory are also exploited to provide theoretical results for an extensive range of stochastic gene expression problems, circumventing chemical master equation [17, 37]. But shortcomings include lack of physical interpretation and high computational cost. Even if CME is analyzed directly, we usually consider only the steady-state solution, setting the time derivatives to zero. In such case, the existence of equilibrium is presumed, which is not necessarily valid. Even if the steady-state solution is obtained, we have limited information about long time behavior of reaction kinetics since whether the system approaches the equilibrium and the rate of approaching are obscure. However, we demonstrate in this article that the chemical master equation of a general transcription model is exactly solvable.

In this article, we analyze a general model of transcription with complicated gene-state architecture and state transition upon transcription. We constructively present the exact time-dependent solution to the corresponding CME via power series method for solving differential equation. It is then shown that the probability density function of mRNA molecules can be effectively investigated at steady state based on binomial moments. Sharp upper bounds for binomial moments are given based on an analogue to Theorem 4.1.2 in [8]. Subsequently, an upper bound for probability density function is also derived, which shows that probability density function of mRNA molecules is always bounded by a constant multiple of Poisson distribution. This observation is later used to generalize the Heavy-Tailed Law proposed in [10]. Explicit error estimation for practical implementation is also provided. Our approach is generally based on CME and generating function method, involving original matrix

calculus techniques. Our result features generality, profundity and outstanding computational performance.

This article is structured as follows. We first present the main results as stated above. The detailed derivations can be found in the Appendix. Then we derive two special cases from our general result: canonical Telegraph model [30] and the circumstance under renewal condition [37]. With mathematical reduction, we show the consistency of our result with previous studies. Verification of our analytical result by SSA is also performed. Finally, we briefly show how intrinsic and extrinsic noise can be collaboratively studied in our model and prove the generalized Heavy-Tailed Law.

2 Main Results

In this article, we mainly study a fine-grained model of transcription with complicated gene-state architecture, as illustrated in the following reaction scheme (1).

$$S_{i} \xrightarrow{a_{i,j}} S_{j} \quad (i \neq j)$$

$$S_{i} \xrightarrow{b_{i,j}} S_{j} + \mathbf{M}$$

$$\mathbf{M} \xrightarrow{\delta} \emptyset$$
(1)

 $S_i(1 \le i \le N)$ denotes N gene-states; M denotes mRNA molecule. Reactions in the first row represent transitions among different states without transcription, while reactions in the second row are transitions with production of single mRNA molecule. The reaction in the last denotes hydrolysis of mRNA. In this model, arbitrarily many states of gene are allowed and transitions occur with or without production of mRNA molecules. If necessary, enlarge N to secure that each transition represents one single-step biochemical reaction. Note that reactants not directly involved in the above process have been omitted to underscore the reaction structure. For instance, if translation of protein from mRNA and degradation of protein are considered [34], the marginal distribution of mRNA molecules will be exactly our result presented in this article. Considering the standard presumption for single-step biochemical reaction [6], all the transitions are supposed to be Markovian. Let $a_{i,j} (1 \le i \ne j \le N)$ denote the transition rate without transcription from state S_i to S_j and $b_{i,j} (1 \le i, j \le N)$ the rate with transcription from state S_i to S_j . Hydrolysis of mRNA molecules is assumed to be a first-order Poisson process independent of gene-state, with parameter δ . Let $\mathbb{P}_{(i,j)}(m,t)$ denote the conditional probability that m mRNA molecules are present in the system and gene happens to be in state S_i at time t, assuming gene-state to be S_i at time 0. According to (1), number of mRNA molecules together with gene state is a continuous-time Markov chain with state space $\mathbb{N} \times \{1, 2, \dots, N\}$. The corresponding CME is $(\forall 1 \leq i, j \leq N \text{ and } m \in \mathbb{N})$

$$\frac{\partial}{\partial t} \mathbb{P}_{(i,j)}(m,t) = \sum_{\substack{k=1\\k\neq j}}^{N} a_{k,j} \mathbb{P}_{(i,k)}(m,t) + \sum_{k=1}^{N} b_{k,j} \mathbb{P}_{(i,k)}(m-1,t)
+ (m+1) \delta \mathbb{P}_{(i,j)}(m+1,t) - m \delta \mathbb{P}_{(i,j)}(m,t)
- \sum_{\substack{k=1\\k\neq j}}^{N} a_{j,k} \mathbb{P}_{(i,j)}(m,t) - \sum_{k=1}^{N} b_{j,k} \mathbb{P}_{(i,j)}(m,t).$$
(2)

 $\mathbb{P}_{(i,j)}(-1,t)$ is conventionally taken as null. Let $a_{i,i} := -\sum_{\substack{k=1 \ k \neq i}}^N a_{i,k} - \sum_{k=1}^N b_{i,k}$ and $D_0 := (a_{i,j})_{N \times N}, D_1 := (b_{i,j})_{N \times N}$ be two parameter matrices. Define the matrix-form time-dependent generating function to be $\mathcal{G}(t,z)$, whose (i,j)-th element is the generating function of $\{\mathbb{P}_{(i,j)}(m,t)\}_{m \in \mathbb{N}}$, namely,

$$[\mathcal{G}(t,z)]_{(i,j)} := \sum_{m=0}^{\infty} z^m \mathbb{P}_{(i,j)}(m,t).$$

By rearranging (2), we have partial differential equation system

$$\frac{\partial}{\partial t}\mathcal{G}(t,z) = \mathcal{G}(t,z)D_0 + z\mathcal{G}(t,z)D_1 + (1-z)\delta\frac{\partial}{\partial z}\mathcal{G}(t,z). \tag{3}$$

Without loss of generality, assume no mRNA molecule is present in the system at time 0. Inspired by power series method for solving differential equation, we now constructively present the analytical expression of $\mathcal{G}(t,z)$, the time-dependent solution to (3) under initial condition $\mathcal{G}(0,z) = \mathbf{I}_N$.

$$\mathcal{G}(t,z) = e^{D_0 t} + \sum_{k=1}^{\infty} \int_{\Omega_k} \prod_{i=1}^k \left[1 + (z-1)e^{-\delta(t-t_i)} \right] e^{D_0 t_1} D_1 e^{D_0 (t_2 - t_1)} D_1 \cdots e^{D_0 (t_k - t_{k-1})} D_1 e^{D_0 (t - t_k)} dt,$$
(4)

where $\Omega_k := \{(t_1, t_2, \dots, t_k) \mid 0 \leq t_1 \leq t_2 \leq \dots \leq t_k \leq t\} \subseteq \mathbb{R}^k$. A detailed proof is in Appendix A. Similar results can be found within the field of queueing theory [23], which provides physical interpretation of the expression (4). We note that our derivation is based on CME and differs essentially from those in queueing theory. The existence of an analytical expression of $\mathcal{G}(t,z)$ reveals why relatively elegant results about probability density function can be expected by analyzing specific models through different approaches [4, 13, 16, 38]. Though theoretically satisfactory, (4) is too complicated for practical implementation. For mathematical and computational tractability, we instead consider the binomial moment of mRNA molecules in the time limit. Note that $D := D_0 + D_1$ is a Q-matrix, meaning off-diagonal elements are nonnegative and row sum is null. Assume D to be irreducible throughout the article. For simplicity, we assume

the underlying Markov chain of gene-state has converged to equilibrium, and take the invariant distribution to be π . This assumption is reasonable if the architecture of gene-state reconstruct substantially slow compared with transcription kinetics. We now cease tracking microstates of gene and focus on the coarse-grained copy number of mRNA. By summing over current states and setting the initial distribution to be π , we define scalar binomial moments and probability density function of mRNA molecules $(m, n \in \mathbb{N})$

$$B_m := \frac{1}{m!} \lim_{t \to \infty} \left[\frac{\partial^m}{\partial z^m} \boldsymbol{\pi}^T \mathcal{G}(t, z) \mathbf{1} \bigg|_{z=1} \right] \text{ and } \mathcal{P}_n := \frac{1}{n!} \lim_{t \to \infty} \left[\frac{\partial^n}{\partial z^n} \boldsymbol{\pi}^T \mathcal{G}(t, z) \mathbf{1} \bigg|_{z=0} \right]$$

should they exist, where **1** is a $N \times 1$ column vector of all ones. We assert that stationary binomial moments $\{B_m\}_{m\geq 1}$ not only exist but have the following compact expression

$$B_m = \frac{1}{m\delta} \pi^T D_1 \prod_{k=1}^{m-1} \left[(k\delta \mathbf{I}_N - D)^{-1} D_1 \right] \mathbf{1}, \quad m \ge 1,$$
 (5)

where I_N is the identity matrix. Note $\lambda I_N - D$ is a strictly diagonally dominant matrix for $\lambda > 0$, thus nonsingular by Lévy-Desplanques theorem [15]. The derivation of (5) is in Appendix B. The special case where D_1 is diagonal has already been studied as a queueing system $MMPP/M/\infty$ [37], and (5) agrees with existing results [27]. As demonstrated in [1], binomial moments can be more tractable than probability density function itself in the study of reaction system.

Furthermore, we can estimate the long-time behavior of $\{B_m\}_{m\in\mathbb{N}}$. Note that B_0 is always unity by definition. For a strictly row diagonally dominant matrix $C = (c_{i,j})_{N\times N}$ with Θ defined as $\min_{1\leq i\leq N} \left(\mid c_{i,i} \mid -\sum_{j\neq i} \mid c_{i,j} \mid \right)$, $\|C^{-1}\|_{\infty}$ is bounded by Θ^{-1} from above (an analogue to Theorem 4.1.2 in Ref. [8]). The following result confirms convergence and further delineates the velocity of convergence. To specify,

$$B_m \le \frac{1}{m!} \left(\frac{\|D_1\|_{\infty}}{\delta} \right)^m. \tag{6}$$

In particular, $\{B_m\}_{m\in\mathbb{N}}$ converges to zero. See the left panel in Figure 1. Proof of (6) is in Appendix C. Exact probability density function of mRNA molecules $\{\mathcal{P}_n\}_{n\in\mathbb{N}}$ is uniquely determined by binomial moments $\{B_m\}_{m\in\mathbb{N}}$ and can be given according to the identity

$$\mathcal{P}_n = \sum_{m=0}^{\infty} (-1)^{m-n} \binom{m}{n} B_m, \quad n \in \mathbb{N},$$
 (7)

where $\binom{m}{n}$ is the combinatorial number. Substituting (5) into (7), a theoretically exact and computationally feasible approach to obtaining stationary distribution of mRNA copy number is established. Additionally, we demonstrate that

series (7) converges, proving the existence of a stationary distribution of mRNA population given arbitrary parameters in (1). To quantify the asymptotic behavior of $\{\mathcal{P}_n\}_{n\in\mathbb{N}}$, we have

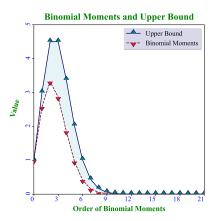
$$\mathcal{P}_n \le \frac{1}{n!} e^{\|D_1\|_{\infty}/\delta} \left(\frac{\|D_1\|_{\infty}}{\delta}\right)^n, \quad n \in \mathbb{N}.$$
 (8)

This inequality demonstrates that probability density function of mRNA copy number is always bounded from above by a constant multiple of the density function of one Poisson distribution. To emphasize the usefulness of this upper bound, we utilize (8) to prove generalized Heavy-Tailed Law in section 4. Since the upper bound converges to zero as n grows, sequence $\{\mathcal{P}_n\}_{n\in\mathbb{N}}$ tends to null. Note also that this bound becomes practical only when n is relatively large. See the right illustration in Figure 1. Proof of (8) is in Appendix D. As a series, evaluating the value of \mathcal{P}_n based on (7) involves determining the truncation of terms. To obtain satisfactory accuracy, a priori estimation of truncation error is expected and is substantially favored over empirical choice. Nonetheless, based on our knowledge, none of existing approaches to analyzing stochastic gene expression model effectively achieve this objective. In contrast, in our model, we are able to give an explicit upper bound for truncation error. Let $\widehat{\mathcal{P}}_n$ denote the computed value given the truncation point M. Assume $M > \max\{2n + 2, 8e (\|D_1\|_{\infty}/\delta)^2\}$. Then

$$\mid \mathcal{P}_n - \widehat{\mathcal{P}_n} \mid \le \frac{1}{\sqrt{2\pi e} n! 2^{M-1}},\tag{9}$$

which is proved in Appendix E. However, we note that, apart from truncation errors, floating-point errors can become extremely severe when reconstructing probability density function based on (7). Essentially the same issue has been observed and analyzed in [13].

Conventionally, when analyzing biochemical reaction systems like (1), we assume in advance the existence of equilibrium, and calculate the steady-state solution with all the time derivatives in the CME set to zero. In this article, instead, we construct directly an analytical formulation of the time-dependent solution and then take the limit with respect to time. Thereby, our results additionally illustrates that the reaction system (1) possesses a unique steady state and always converges to equilibrium after a sufficiently long period of time. The rate of approaching the equilibrium can also be obtained by estimating the time-dependent solution (4). Moreover, explicit upper bounds (6)(8)(9) can be exploited to design a predictable computational framework for calculating the summary statistics of arbitrarily high order or the probability density function of mRNA copy number.



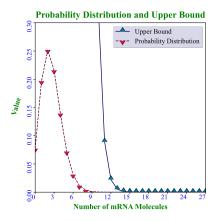


Figure 1: Upper Bound of Binomial Moments and Probability Distribution of mRNA molecules: In the left panel, binomial moments and upper bound are computed according to (5) and (6), respectively. In the right panel, the upper bound of probability density function is given by (8). Without loss of generality, we normalize all the parameters by dividing δ . Hence δ is set as unity in this and following examples. In the above illustrations, parameters are both set as $D_0 = \begin{pmatrix} -7 & 2 & 3 & 0 \\ 3 & -12 & 1 & 5 \\ 1 & 2 & -12 & 6 \\ 3 & 8 & 0 & -19 \end{pmatrix}$ and $D_1 = \begin{pmatrix} 1 & 1 & 0 & 0 \\ 1 & 0 & 1 & 1 \\ 0 & 1 & 1 & 0 & 1 \end{pmatrix}$.

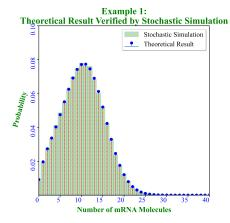
3 Stochastic Simulation and Consistency with Known Results

Stochastic simulation algorithm serves as a universal and exact approach to studying chemical reactions. We first verify our analytical result (5)(7) with stochastic simulation of the reaction system (1). As Figure 2 demonstrates, our theoretical result of steady-state distribution of mRNA molecules agrees well with output of simulations.

Additionally, our model (1) possesses a significant degree of generality, covering many previous results. In this article, we focus on only two exemplars: the classic Telegraph model [30] and the special case where transcription becomes a renewal process [37].

3.1 Special Case I: Telegraph model

With $D_0 = \begin{pmatrix} -k_1 - \lambda & k_1 \\ k_2 & -k_2 \end{pmatrix}$ and $D_1 = \operatorname{diag}[\lambda, 0]$, our model (1) reduces to the classic Telegraph model, the pioneering mathematical formulation in the field of stochastic gene expression. It is clear that $\boldsymbol{\pi} = [k_2/(k_1 + k_2), k_1/(k_1 + k_2)]^T$



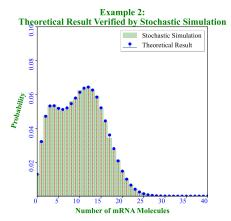


Figure 2: Probability Distribution of mRNA Molecules Obtained through Stochastic Simulation and Our Theoretical Result: To perform SSA, we implement Python package GillesPy2 [24]. In Example 1, parameters are specified as $D_0 = \begin{pmatrix} -2.02 & 0.01 & 0.01 \\ 0.1 & -7.2 & 0.1 \\ 0 & 0.01 & -16.01 \end{pmatrix}$ and $D_1 = \begin{pmatrix} 1 & 0 & 1 \\ 1 & 5 & 1 \\ 0 & 1 & 15 \end{pmatrix}$. The histogram is generated based on 50000 trajectories of SSA and the steam plot is illustrated according to our theoretical results presented in the article. In Example 2, parameters are specified as $D_0 = \begin{pmatrix} -22 & 0.1 & 0.0 & 0.01 \\ 0.1 & -2.7 & 0.5 & 0 & 0.1 \\ 0.1 & 0.1 & 0.3 & -3.5 & 0.1 \\ 0.1 & 0.1 & 0.1 & 0.3 & -3.5 & 0.1 \\ 0.1 & 0.1 & 0.1 & 0.3 & -3.5 & 0.1 \\ 0.1 & 0.1 & 0.1 & 0.3 & -3.5 & 0.1 \\ 0.1 & 0.1 & 0.1 & 0.3 & -3.5 & 0.1 \\ 0.1 & 0.1 & 0.1 & 0.3 & -3.5 & 0.1 \\ 0.1 & 0.1 & 0.1 & 0.3 & -3.5 & 0.1 \\ 0.1 & 0.1 & 0.1 & 0.3 & -3.5 & 0.1 \\ 0.1 & 0.1 & 0.1 & 0.3 & -3.5 & 0.1 \\ 0.1 & 0.1 & 0.1 & 0.1 & 0.1 \\ 0.1 & 0.1 & 0.1 & 0.1 & 0.1 \\ 0.1 & 0.1 & 0.1 & 0.1 & 0.1 \\ 0.1 & 0.1 & 0.1 & 0.1 & 0.1 \\ 0.1 & 0.1 & 0.1 & 0.1 & 0.1 \\ 0.1 & 0.1 & 0.1 & 0.1 \\ 0.1 & 0.1 & 0.1 & 0.1 \\ 0.1 & 0.1 & 0.1 & 0.1 \\ 0.1 & 0.1 & 0.1 & 0.1 \\ 0.1 & 0.1 & 0.1 & 0.1 \\ 0.1 & 0.1 & 0.1 & 0.1 \\ 0.1 & 0.1 & 0.1 & 0.1 \\ 0.1 & 0.1 & 0.1 & 0.1 \\ 0.1 & 0.1 & 0.1 & 0.1 \\ 0.1 & 0.1 & 0.1 & 0.1 \\$

and

$$(k\delta \mathbf{I}_2 - D)^{-1} = \frac{1}{k\delta(k\delta + k_1 + k_2)} \begin{pmatrix} k_2 + k\delta & -k_1 \\ -k_2 & k_1 + k\delta \end{pmatrix}.$$
(10)

Substituting into (5), we have

$$B_m = \frac{1}{m!} \left(\frac{\lambda}{\delta}\right)^m \frac{(k_2/\delta)^{(m)}}{(k_1/\delta + k_2/\delta)^{(m)}},\tag{11}$$

where $x^{(m)} := \Gamma(x+m)/\Gamma(x)$ is the Pochhammer symbol. $\Gamma(x)$ is Gamma function. By substituting (11) into (7), it can be derived that

$$\mathcal{P}_{n} = \frac{1}{n!} \left(\frac{\lambda}{\delta} \right)^{n} \frac{(k_{2}/\delta)^{(n)}}{(k_{1}/\delta + k_{2}/\delta)^{(n)}} {}_{1}F_{1} \left(\frac{k_{2}}{\delta} + n, \frac{k_{1} + k_{2}}{\delta} + n; -\frac{\lambda}{\delta} \right),$$
 (12)

where ${}_{1}F_{1}(a,b;z) := \sum_{n=0}^{\infty} \frac{a^{(n)}}{b^{(n)}} \frac{z^{n}}{n!}$ denotes the confluent hypergeometric function. (12) is consistent with previous result [13, 30]. A detailed calculation can be found in Appendix F.

Although formulation of $\{\mathcal{P}_n\}_{n\in\mathbb{N}}$ in (12) seems formally compact, the confluent hypergeometric function is, in essence, an abbreviation of an infinite series. Evaluating the value of confluent hypergeometric function at given point possesses approximately the same computational complexity as one calculation in (7), and it involves truncation error as well. From this standpoint, (12) holds limited advantages, both mathematically and computationally, over reconstructing $\{\mathcal{P}_n\}_{n\in\mathbb{N}}$ from binomial moments according to (7). Likewise, this observation holds for other known results involving generalized hypergeometric function [4, 13, 16, 37].

3.2 Special Case II: Under Renewal Condition

Previous studies predominantly focus on the case where transcription emerges as a renewal process and queueing theory is introduced to obtain powerful results in a relatively general framework [17]. Transcription in (1) becomes a renewal process if and only if the following renewal condition [37] holds:

When
$$\sum_{k=1}^{N} b_{i,k} \neq 0$$
, $\frac{b_{i,k}}{\sum_{k=1}^{N} b_{i,k}}$ is independent of i . (13)

Assuming $D_1 \neq \mathbf{0}_{N \times N}$, renewal condition (13) is equivalent to rank $D_1 = 1$. Under renewal condition, our model (1) can be interpreted otherwise as a queueing system $GI/M/\infty$ with probability density function of inter-arrival time [37]

$$f(t) = \boldsymbol{\kappa}^T e^{D_0 t} D_1 \mathbf{1}, \tag{14}$$

where $\kappa = (\kappa_j)^T := (\frac{b_{i,j}}{\sum_{j=1}^N b_{i,j}})^T$ as long as $\sum_{j=1}^N b_{i,j} \neq 0$. Queueing system with arrivals following a renewal process has been thor-

Queueing system with arrivals following a renewal process has been thoroughly studied [22]. The tractable nature of renewal process yields satisfactory theoretical results. For queueing system $GI/M/\infty$, the stationary binomial moments can be given by [22]

$$B_m = \frac{1}{\alpha m \delta} \prod_{i=1}^{m-1} \frac{\mathcal{L}[f](i\delta)}{1 - \mathcal{L}[f](i\delta)}, \quad m \ge 1,$$
 (15)

where $\mathcal{L}[f](s) := \int_0^\infty \mathrm{e}^{-st} f(t) \mathrm{d}t$ is the Laplace transform of f(t) and $\alpha := \int_0^\infty t f(t) \mathrm{d}t$ is the expectation of inter-arrival time.

Assuming nonsingularity of D_0 , binomial moments given in (15) can be reduced to our result given in (5). The details can be found in Appendix G. We note that, under the assumption D is irreducible and rank $D_1 = 1$, D_0 is nonsingular, which is equivalent to convergence of α . A proof is presented in Appendix H, which can be seen as an analogue to Taussky theorem [15].

3.3 Computational Performance

Our result (5) is performed mainly in the framework of matrix computation, which is one of the most efficient and well-developed area in scientific computation. As we illustrate in Figure 3, our result stands out in computational

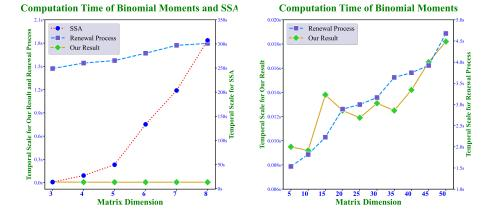


Figure 3: Computation Time of Binomial Moments and SSA: Computation time is evaluated for increasing model complexity and different approaches. As dimension of D_0 or D_1 increases, number of reaction pathways escalates, making the model more complicated. In the above illustrations, computation time pertains to exemplars where $a_{i,j} = 0 (i \neq j)$ and $b_{i,j} = i$. In the left panel, three different approaches are employed to models with dimension $k (3 \leq k \leq 8)$; in the right one, two approaches are employed to models with dimension $5l (1 \leq l \leq 10)$. Curve of our result is computation time of the first 200 binomial moments based on (5). Curve of renewal process is computation time of the first 200 binomial moments based on (15). SSA is performed for 1000 trajectories and truncated at dimensionless time t = 100 (GillesPy2 [24] is implemented with Python solver). Time is evaluated for three replicate computations and averaged to mitigate randomness.

efficiency among several existing approaches, where we compute the first 200 binomial moments based on (5) and (15), respectively, and implement SSA. Separation of time scales can be distinctly observed with respect to our result, the renewal process approach and SSA. In particular, our result remains computationally feasible for high-dimensional model while other approaches may fail. Moreover, our result also admits explicit error estimation (9), which is, as far as we know, unattainable through other existing methods. Additionally, accuracy, stability and further improvement on efficiency can be pursued by exploiting the structure of matrix in (5), especially $k\delta \mathbf{I}_N - D$. For example, $k\delta \mathbf{I}_N - D$ is diagonally dominant, thus can perform LU factorization without pivoting (Theorem 4.1.1 in [8]). It involves $\frac{8}{3}N^3$ flops to calculate $(k\delta \mathbf{I}_N - D)^{-1}$ for given k and $\frac{20}{3}(m-1)N^3$ flops to calculate B_m in general. Recursive structure in (5) can also be utilized to reduce overall complexity. In comparison, SSA has two notable shortcomings. Firstly, SSA is computationally intensive and thus impractical to implement for high-dimensional reaction system. The second is that SSA relies

heavily on empirical insights. To generate a stationary distribution, number of simulations and truncation time point are both empirically determined, hence the implementation requires repeated trials. The renewal process approach also has shortcomings. Primarily, Laplace transform of inter-arrival time probability density function can be mathematically challenging to obtain given specific gene expression model. Inter-arrival time probability density function also conceals physical interpretation of gene-state architecture while parameters in (1) have clear physical meanings. Additionally, results based on renewal process are computational infeasible excluding a few special cases, because, in general, computational complexity becomes exceedingly high if high-order binomial moments are involved.

4 Fluctuation of mRNA Copy Number in Transcription

Noise in gene expression within a supposedly identical ensemble arises from multiple sources [26, 32]. Quantitative understanding of generation and propagation of noise is one of the primary objectives of modeling stochastic gene expression, and noise in transcription can predominantly contribute to protein-level fluctuation [28]. Experimentally, noise can be categorized into intrinsic and extrinsic noise. Intrinsic noise is the fluctuation originating from inherent stochasticity of biochemical reactions. Deterministic description fails since number of molecules involved in gene expression can be relatively low. Our model (1) provides a general framework of investigating origins and consequences of intrinsic noise in transcription. Based on our result (5), Fano factor, the ratio of variance to mean of mRNA copy number, is given by

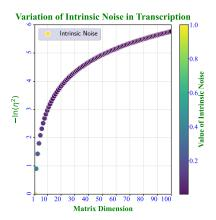
$$FF := \frac{2B_2 + B_1 - B_1^2}{B_1} = \frac{\boldsymbol{\pi}^T D_1 (\delta \boldsymbol{I}_N - D)^{-1} D_1 \mathbf{1}}{\boldsymbol{\pi}^T D_1 \mathbf{1}} + 1 - \frac{\boldsymbol{\pi}^T D_1 \mathbf{1}}{\delta}.$$
 (16)

Intrinsic noise, defined as the ratio of variance to mean square, is

$$\eta^2 := \frac{2B_2 + B_1 - B_1^2}{B_1^2} = \frac{\delta \boldsymbol{\pi}^T D_1 (\delta \boldsymbol{I}_N - D)^{-1} D_1 \mathbf{1}}{(\boldsymbol{\pi}^T D_1 \mathbf{1})^2} + \frac{\delta}{\boldsymbol{\pi}^T D_1 \mathbf{1}} - 1.$$
 (17)

For specific gene-state structure where $(\delta I_N - D)^{-1}$ has explicit expression, further reduction of Fano factor and intrinsic noise may be performed. Consistency of (16) and (17) with previous results can be verified [4, 37]. Derivation of (16) and (17) is in Appendix I. As illustrated in Figure 4, intrinsic noise converges to zero as model size increases, implying that kinetics of mRNA molecules tends towards deterministic description in these exemplars. Additionally, Fano factor is greater than 1 except for the trivial n = 1 case according to Figure 4, meaning that distribution of mRNA copy number is super-Poissonian in these exemplars.

Extrinsic noise refers to fluctuation caused by environmental differences among cells, and can be further classified as local and global extrinsic noise



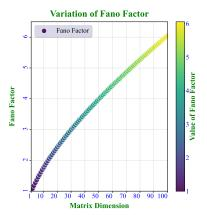


Figure 4: Variation of Intrinsic Noise and Fano Factor: Intrinsic noise and Fano factor are computationally evaluated for models of order $n(1 \le n \le 100)$, with parameters $a_{i,j} = 0 (i \ne j)$ and $b_{i,j} = i$. In the left panel, intrinsic noise η^2 is computed based on (17) and $-\ln(\eta^2)$ is taken for plotting. In the right panel, Fano factor is computed based on (16).

[32]. Although intrinsic noise can easily be grounded in mathematical formulation, as our model (1) does, incorporating extrinsic noise into chemical mater equation is conventionally considered to be formidable. One insightful approach is to utilize the parametric nature of the model [10]. Parameters, which are D_0, D_1 and δ in our case, are assumed to follow given probability distribution with density function $\rho(\theta)$, representing effects of extrinsic perturbation. Since binomial moments have concise expression given by (5), posing the perturbation on binomial moments and then reconstruct probability distribution is more tractable than posing perturbation directly on probability density function as in Ref. [10]. Thereby, the expected binomial moments of mRNA molecules subject to extrinsic noise can be formulated as

$$\langle B_m \rangle_{\rho} = \int_{\Omega} B_m(\boldsymbol{\theta}) \rho(\boldsymbol{\theta}) d\boldsymbol{\theta},$$
 (18)

where $\boldsymbol{\theta}$ abbreviates the vector of $2N^2-N+1$ independent parameters in our model (1) and Ω denotes the parameter space $[0,\infty]^{2N^2-N+1}$. Substituting (18) into (7), perturbed probability density function can be reconstructed. For specific $\rho(\boldsymbol{\theta})$ and simplified model, (18) may be reduced to closed form. In general, (18) can also be numerically evaluated by Monte Carlo integration since computation of B_m is relatively fast.

This framework can be used to apprehend the joint effects of intrinsic and extrinsic noise, which has been performed for some special cases of our model (1) [10, 13]. Heavy-Tailed Law asserts that intrinsic noise alone cannot generate mRNA distributions that is heavy tailed, namely, the moment generating

function $\mathcal{M}[\{\mathcal{P}_n\}_{n\in\mathbb{N}}](t)$ becomes infinity for any t>0. Heavy-Tailed Law has been proposed intuitively for Leaky Telegraph model [10] and a generalized model [13]. Here we provide a mathematically rigorous proof of Heavy-Tailed Law in our model (1), generalizing previous results. Denote Poisson distribution with parameter Λ by Pois(Λ). We prove the following inequality based on (8).

$$\mathcal{M}\left[\left\{\mathcal{P}_{n}\right\}_{n\in\mathbb{N}}\right](t) \leq e^{2\|D_{1}\|_{\infty}/\delta} \times \mathcal{M}\left[\operatorname{Pois}\left(\frac{\|D_{1}\|_{\infty}}{\delta}\right)\right](t). \tag{19}$$

For Poisson distribution, moment generating function is finite for any t > 0, therefore so is $\{\mathcal{P}_n\}_{n \in \mathbb{N}}$ according to (19). It follows that experimentally observed heavy-tailed distribution of mRNA copy number implies collaborative effect of intrinsic and extrinsic noise [10]. The mathematical proof of (19) is in Appendix J.

5 Discussion

Stochastic gene expression is a central problem in biophysics. Numerous mathematical theories have been developed to provide quantitative insights into specific models. This article establishes a general framework for studying stochastic transcription kinetics and related problems. While pursuing the utmost theoretical generality, we construct the exact time-dependent solution to CME and present a computationally feasible approach based on binomial moments. We unify existing studies on transcription kinetics and discuss the combined effects of intrinsic and extrinsic noise. Additionally, a mathematically rigorous proof of generalized Heavy-Tailed Law is provided. Compared with other existing methods, our approach features generality, exceptional computational efficiency as well as explicit truncation error estimation. Results presented in this article boost further analysis of origin and variation of noise. Dependence of noise and Fano factor on different parameters should be further investigated. Note also that our model is theoretically motivated. When modeling specific type of gene, physical background should be exploited to constrain model complexity appropriately. Statistical inference can further be employed by fitting our model to experimental data, eventually revealing the underlying mechanisms of transcription.

Acknowledgments

Y. L. is supported by FDUROP (Fudan Undergraduate Research Opportunities Program)(24260). Y. Z. is supported by National Key R&D Program of China (2024YFA1012401), the Science and Technology Commission of Shanghai Municipality (23JC1400501), and Natural Science Foundation of China (12241103).

Author Declaration

Conflict of Interest

The authors have no conflicts to disclose.

Author Contributions

Yuntao Lu: Conceptualization (equal); Formal analysis (lead); Software (lead); Visualization (lead); Writing - original draft (lead); Writing - review & editing (equal). Yunxin Zhang: Conceptualization (equal); Project administration (lead); Supervision (lead); Writing - review & editing (equal).

Data Availability Statement

The data that supports the findings of this study are available within the article.

References

- [1] B. Barzel and O. Biham, Binomial moment equations for stochastic reaction systems, Phys. Rev. Lett., 106 (2011), p. 150602.
- [2] P. C. Bressloff, Stochastic switching in biology: From genotype to phenotype, J. Phys. A: Math. Theor., 50 (2017), p. 133001.
- [3] P. C. Bressloff, Stochastic Processes in Cell Biology: Volume I, vol. 41 of Interdisciplinary Applied Mathematics, Springer, Cham, 2021.
- [4] M. Chen, S. Luo, M. Cao, C. Guo, T. Zhou, and J. Zhang, Exact distributions for stochastic gene expression models with arbitrary promoter architecture and translational bursting, Phys. Rev. E, 105 (2022), p. 014405.
- [5] S. CHONG, C. CHEN, H. GE, AND X. S. XIE, Mechanism of transcriptional bursting in bacteria, Cell, 158 (2014), pp. 314–326.
- [6] D. T. GILLESPIE, A rigorous derivation of the chemical master equation, Physica A, 188 (1992), pp. 404–425.
- [7] —, Stochastic simulation of chemical kinetics, Annu. Rev. Phys. Chem., 58 (2007), pp. 35–55.
- [8] G. H. GOLUB AND C. F. V. LOAN, Matrix Computations, Johns Hopkins University Press, Baltimore, 2013.
- [9] R. GRIMA, D. R. SCHMIDT, AND T. J. NEWMAN, Steady-state fluctuations of a genetic feedback loop: An exact solution, J. Chem. Phys., 137 (2012).
- [10] L. Ham, R. D. Brackston, and M. P. H. Stumpf, Extrinsic noise and Heavy-Tailed Laws in gene expression, Phys. Rev. Lett., 124 (2020), p. 108101.
- [11] L. Ham, M. A. Coomer, K. Öcal, R. Grima, and M. P. H. Stumpf, A stochastic vs deterministic perspective on the timing of cellular events, Nat. Commun., 15 (2024), p. 5286.

- [12] L. Ham, M. A. Coomer, and M. P. H. Stumpf, The chemical Langevin equation for biochemical systems in dynamic environments, J. Chem. Phys., 157 (2022), p. 094105.
- [13] L. Ham, D. Schnoerr, R. D. Brackston, and M. P. H. Stumpf, Exactly solvable models of stochastic gene expression, J. Chem. Phys., 152 (2020), p. 144106.
- [14] U. Herbach, Stochastic gene expression with a multistate promoter: Breaking down exact distributions, SIAM J. Appl. Math., 79 (2019), pp. 1007–1029.
- [15] R. A. HORN AND C. R. JOHNSON, Matrix Analysis, Cambridge University Press, New York, 2012.
- [16] C. Jia and Y. Li, Analytical time-dependent distributions for gene expression models with complex promoter switching mechanisms, SIAM J. Appl. Math., 83 (2023), pp. 1572–1602.
- [17] T. JIA AND R. V. KULKARNI, Intrinsic noise in stochastic models of gene expression with molecular memory and bursting, Phys. Rev. Lett., 106 (2011), p. 058102.
- [18] F. Jiao, J. Li, T. Liu, Y. Zhu, W. Che, L. Bleris, and C. Jia, What can we learn when fitting a simple telegraph model to a complex gene expression model?, PLoS Comput. Biol., 20 (2024), p. e1012118.
- [19] N. G. V. Kampen, Stochastic Processes in Physics and Chemistry, Elsevier, Amsterdam, 2007.
- [20] T. B. KEPLER AND T. C. ELSTON, Stochasticity in transcriptional regulation: Origins, consequences, and mathematical representations, Biophys. J., 81 (2001), pp. 3116–3136.
- [21] G.-W. LI AND X. S. XIE, Central dogma at the single-molecule level in living cells, Nature, 475 (2011), pp. 308-315.
- [22] L. Liu, B. R. K. Kashyap, and J. G. C. Templeton, On the $GI^X/G/\infty$ system, J. Appl. Probab., 27 (1990), pp. 671–683.
- [23] H. Masuyama and T. Takine, Analysis of an infinite-server queue with batch markovian arrival streams, Queueing Syst., 42 (2002), pp. 269–296.
- [24] S. Matthew et al., GillesPy2: A biochemical modeling framework for simulation driven biological discovery, Lett. Biomath., 10 (2023), pp. 87–103.
- [25] B. Munsky and M. Khammash, The finite state projection algorithm for the solution of the chemical master equation, J. Chem. Phys., 124 (2006), p. 044104.
- [26] B. Munsky, G. Neuert, and A. van Oudenaarden, *Using gene expression noise to understand gene regulation*, Science, 336 (2012), pp. 183–187.
- [27] C. A. O'CINNEIDE AND P. PURDUE, The $M/M/\infty$ queue in a random environment, J. Appl. Probab., 23 (1986), pp. 175–184.
- [28] E. M. OZBUDAK, M. THATTAI, I. KURTSER, A. D. GROSSMAN, AND A. VAN OUDENAARDEN, Regulation of noise in the expression of a single gene, Nature Genet., 31 (2002), pp. 69–73.
- [29] J. Paulsson, Summing up the noise in gene networks, Nature, 427 (2004), pp. 415–418.
- [30] J. PECCOUD AND B. YCART, Markovian modeling of gene-product synthesis, Theor. Popul. Biol., 48 (1995), pp. 222–234.
- [31] O. Pulkkinen and R. Metzler, Distance matters: The impact of gene proximity in bacterial gene regulation, Phys. Rev. Lett., 110 (2013), p. 198101.
- [32] J. M. RASER AND E. K. O'SHEA, Noise in gene expression: Origins, conse-

- quences, and control, Science, 309 (2005), pp. 2010-2013.
- [33] D. Schnoerr, G. Sanguinetti, and R. Grima, Approximation and inference methods for stochastic biochemical kinetics—a tutorial review, J. Phys. A-Math. Theor., 50 (2017), p. 093001.
- [34] V. Shahrezaei and P. S. Swain, Analytical distributions for stochastic gene expression, Proc. Natl. Acad. Sci. U. S. A., 105 (2008), pp. 17256–17261.
- [35] C. Shi, X. Yang, T. Zhou, and J. Zhang, Nascent RNA kinetics with complex promoter architecture: Analytic results and parameter inference, Phys. Rev. E, 110 (2024), p. 034413.
- [36] D. M. SUTER, N. MOLINA, D. GATFIELD, K. SCHNEIDER, U. SCHIBLER, AND F. NAEF, Mammalian genes are transcribed with widely different bursting kinetics, Science, 332 (2011), pp. 472–474.
- [37] J. SZAVITS-NOSSAN AND R. GRIMA, Solving stochastic gene-expression models using queueing theory: A tutorial review, Biophys. J., 123 (2024), pp. 1034–1057.
- [38] T. Zhou and J. Zhang, Analytical results for a multistate gene model, SIAM J. Appl. Math., 72 (2012), pp. 789–818.