MambaTrack: Exploiting Dual-Enhancement for Night UAV Tracking

Chunhui Zhang^{1,2,3}, Li Liu^{2,*}, Hao Wen³, Xi Zhou^{1,3}, Yanfeng Wang^{1,4}

¹Cooperative Medianet Innovation Center, Shanghai Jiao Tong University, Shanghai, China

²Hong Kong University of Science and Technology (Guangzhou), Guangzhou, China

³CloudWalk Technology, Shanghai, China

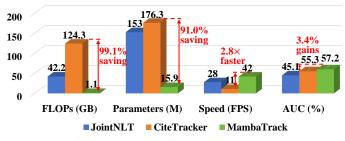
Abstract-Night unmanned aerial vehicle (UAV) tracking is impeded by the challenges of poor illumination, with previous daylight-optimized methods demonstrating suboptimal performance in low-light conditions, limiting the utility of UAV applications. To this end, we propose an efficient mamba-based tracker, leveraging dual enhancement techniques to boost night UAV tracking. The mamba-based low-light enhancer, equipped with an illumination estimator and a damage restorer, achieves global image enhancement while preserving the details and structure of low-light images. Additionally, we advance a cross-modal mamba network to achieve efficient interactive learning between vision and language modalities. Extensive experiments showcase that our method achieves advanced performance and exhibits significantly improved computation and memory efficiency. For instance, our method is 2.8× faster than CiteTracker and reduces 50.2% GPU memory. Our codes are available at https://github. com/983632847/Awesome-Multimodal-Object-Tracking.

Index Terms—night UAV tracking, mamba network, low-light enhancement, language enhancement.

I. INTRODUCTION

Visual tracking, a fundamental task in computer vision, has received widespread attention in various unmanned aerial vehicle (UAV) applications, *e.g.*, aerial photography, target following, smart agriculture, and delivery. It aims to sequentially track a moving object in a video from its initial location. Despite significant advancements, recent efforts have largely concentrated on daytime UAV tracking [1]–[3]. Consequently, numerous UAV-related applications are severely hindered due to the insufficient exploration of night UAV tracking [4], [5].

Generally, video frames captured at night have lower brightness and contrast compared to daytime [2], [6]-[8]. To pursue better tracking performance in the dark night, current works mainly employ two strategies, *i.e.*, low-light enhancement [9]-[11] and unsupervised domain adaptation (UDA) [4], [12]. Among them, ADTrack [11] is a pioneering anti-darkness UAV tracker that adopts a tone mapping algorithm within a correlation filter-based framework to enhance tracking robustness in low-light conditions. Later, some works proposed to eliminate the influence of poor illumination by multiple iterations [9] or a spatial-channel Transformer [10]. However, these low-light enhancement-based methods either struggle to preserve important local details of the image or have a high computational burden. In contrast, UDA-based methods [4], [12] propose to learn from unlabeled data in the target domain (i.e., nighttime scenarios), and utilize knowledge



⁴Shanghai AI Laboratory, Shanghai, China

Fig. 1: Performance and efficiency comparisons between the proposed MambaTrack and two SOTA trackers (*i.e.*, JointNLT [14] and CiteTracker [15]) on UAVDark135 [2].

from the source domain (*i.e.*, daytime scenarios) to improve performance in the target domain. However, these methods are challenged by the imbalanced source/target distribution [12] and limited data [13] for night UAV tracking.

To alleviate above problems, we propose an efficient mamba-based [16] tracker (MambaTrack), which includes two simple and effective mechanisms, namely a mamba-based lowlight enhancement and a cross-modal enhancement. Owing to the linear computational complexity of the mamba model, our tracker exhibits significant efficiency compared to stateof-the-art (SOTA) methods (see Fig. 1). Inspired by the recent success of state space models (e.g., Mamba [16]) in natural language, speech, and various computer vision tasks, we introduce a mamba-based low-light enhancer to improve tracking performance in low-light videos. The low-light enhancer can achieve global enhancement and preserve the local structure of low-light images. Moreover, from a novel multimodal learning view, we annotate language prompts for existing night UAV tracking datasets [2], [4], [10], [11] for semantic enhancement to mitigate the issue of limited nighttime data. This can greatly reduce the cost of annotating massive dense bounding boxes.

In summary, the contributions of this work are fourfold:

- We propose the **first** mamba-based baseline tracker for night UAV tracking, achieving advanced performance with high computation and memory efficiency.
- We present a mamba-based low-light enhancer (MLLE) and a cross-modal mamba (CMM) network for image enhancement and language (semantic) enhancement.
- We introduce a **new** vision-language night UAV tracking task by adding language prompts for existing datasets.
- The proposed approach has been evaluated on five challenging benchmarks and has shown its effectiveness.

^{*}Corresponding author: avrillliu@hkust-gz.edu.cn.

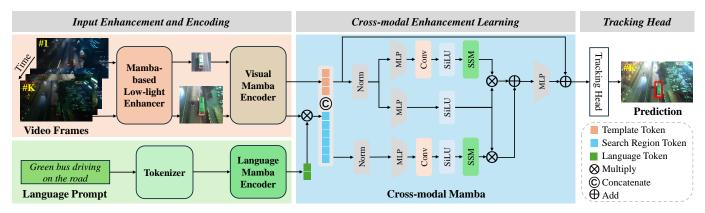


Fig. 2: **Overview of MambaTrack.** It comprises visual and language branches (left), a cross-modal mamba network (middle), and a tracking head (right). The visual branch mainly contains a mamba-based low-light enhancer and a visual mamba encoder for image enhancement and encoding, respectively. The language branch includes a tokenizer and a language mamba encoder. Then, we adopt a cross-modal mamba network for multimodal enhancement learning. Finally, the language-enhanced search embeddings are fed into the tracking head to predict the target. For simplicity, linear projections are omitted here.

II. PROPOSED APPROACH

A. Input Representation

As shown in Fig. 2, the inputs for MambaTrack contain video frames $\{I_i\}_{i=1}^N$, and a language prompt S, where N denotes the number of frames. In the visual branch, we crop a small template Z from the initial frame I_1 and a search area X from the subsequent frames $\{I_i\}_{i=2}^N$. The template and search region can be enhanced using the proposed mamba-based lowlight enhancer. Subsequently, a linear projection is employed to obtain 1D tokens $H_z^o \in \mathbb{R}^{N_z \times D_1}$ and $H_x^o \in \mathbb{R}^{N_x \times D_1}$, with N_z and N_x denoting the length of the tokens, and D_1 representing the token dimension. These tokens are then fed into the visual mamba encoder to obtain visual embeddings H_z , H_x of the template and search region. In the language branch, the language prompt S is first fed into a text tokenizer to obtain language tokens. Similar to [14], [17], a class token [CLS] is added to the beginning of the language tokens. Subsequently, the language tokens are fed into the language mamba encoder to obtain language embeddings $H_t \in \mathbb{R}^{N_t \times D_2}$, with N_t and D_2 denoting the length and dimension of the tokens. Finally, we use a linear projection to transform the dimensions of language embeddings to D_1 .

B. Mamba-based Low-light Enhancer

Based on Retinex theory [18], a low-light image $I \in \mathbb{R}^{h \times w \times 3}$ can be decomposed into a reflectance image $R \in \mathbb{R}^{h \times w \times 3}$ and an illumination map $L \in \mathbb{R}^{h \times w}$, as $I = R \otimes L$, where \otimes denotes element-wise multiplication. R is determined by the essential properties of the target, and L represents lighting conditions. Following [19], we introduce perturbations to model noise and artifacts in low-light conditions, as follows:

$$I = (R + \hat{R}) \otimes (L + \hat{L}), \tag{1}$$

where $\hat{R} \in \mathbb{R}^{h \times w \times 3}$ and $\hat{L} \in \mathbb{R}^{h \times w}$ represent perturbations of R and L. Given a light-up map \bar{L} , with $\bar{L} \otimes L = 1$ [19], we can calculate the light-up image I_{lu} as follows:

$$I_{lu} = I \otimes \bar{L} = R + R \otimes (\hat{L} \otimes \bar{L}) + \hat{R} \otimes (L + \hat{L}) \otimes \bar{L}, \quad (2)$$

where R can be considered a well-exposed image and $C = R \otimes (\hat{L} \otimes \bar{L}) + \hat{R} \otimes (L + \hat{L}) \otimes \bar{L}$ is the total corruption term. Eq. (2) can be simplified as:

$$I_{lu} = I \otimes \bar{L} = R + C. \tag{3}$$

Therefore, the final enhanced image $I_{en} \in \mathbb{R}^{h \times w \times 3}$ can be calculated as follows:

$$\begin{cases} (I_{lu}, F_{lu}) = IE(I, L_p), \\ I_{en} = I_{lu} + DR(I_{lu}, F_{lu}), \end{cases}$$
(4)

where IE and DR denote the illumination estimator and damage restorer, $L_p \in \mathbb{R}^{h \times w}$ represents the illumination prior, $F_{lu} \in \mathbb{R}^{h \times w \times d}$ denotes the light-up feature map, where the channel dimension d for F_{lu} is 40. In our approach, L_p is the average value of the channels [19] of the low-light image used to measure the brightness of the image.

Illumination Estimator. As shown in Eq. (4), we feed the low-light image I and illumination prior L_p into the IE to generate a light-up image I_{lu} and its light-up feature map F_{lu} . Specifically, the low-light image I and the illumination prior L_p are concatenated along the channel dimension, and then fed into three convolutional layers. The first $Conv \ 1 \times 1$ is employed for preliminary feature fusion. The second depthwise separable $Conv \ 5 \times 5$ performs feature upsampling to obtain the light-up feature map F_{lu} . Subsequently, we utilize a $Conv \ 1 \times 1$ for downsampling to derive the light-up map L. Finally, we compute the light-up image I_{lu} as in Eq. (3). Damage Restorer. The DR contains an encoder and a decoder for eliminating noise and artifacts in low-light images [19]. The light-up image I_{lu} is downsampled using a Conv 3×3 to match F_{lu} 's dimensions. Two stages of downsampling follow, each combining an illumination fusion state space model (IFSSM) [20] and a $Conv \ 4 \times 4$ layer. Similar to downsampling, upsampling contains Deconv 2×2 , Conv 1×1 , and IFSSM layers. Deconvolution doubles the image size and halves the feature dimension, and outputs are concatenated with the corresponding stage of downsampling to mitigate




Fig. 3: Comparison with SOTA trackers on UAVDark70, NAT2021, NAT2021L, and DarkTrack2021 using AUC scores.

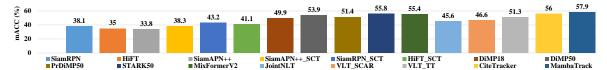


Fig. 4: Comparison with SOTA trackers on UAVDark135 using mACC scores. Best viewed in color.

information loss. A Conv 3×3 layer restores the image $I_{re} = DR(I_{lu}, F_{lu})$, followed by element-wise addition of I_{lu} to produce the final enhanced image I_{en} , as in Eq. (4). Different from existing works [11], [19], [21], our lightweight mambabased low-light enhancer is used to process the cropped small template and search region, thus achieving efficient image enhancement with low latency.

C. Cross-modal Mamba Network

Inspired by [22], [23], we introduce a CMM network (see Fig. 2) for vision-language enhancement learning. The core idea is to map visual and language embeddings into a shared space, utilizing a gating mechanism to enhance complementary feature learning and mitigate redundant information, thus optimizing cross-modal feature integration. We first inject language information into the search embeddings through element-wise multiplication, as $\bar{H}_x = H_x \otimes H_t$. Then, we concatenate the template and search embeddings to derive $H_{vl} = [\bar{H}_x; H_z]$. Similarly, we can obtain the corresponding embeddings H_v without language injection. Subsequently, we obtain h_v and h_{vl} through a normalized layer and a linear projection as follows:

$$h_m = Linear_m(Norm_m(H_m)), \quad m \in \{v, vl\}.$$
(5)

Subsequently, we compute y_v and y_{vl} via a 1D convolution [24], a SiLU activation function [25], and a state space model (SSM) [16] as follows:

$$y_m = SSM(SiLU(Conv(f_m))).$$
(6)

Next, we calculate the refined features z_v and z_{vl} through the gating mechanism [26] as follows:

$$z_m = y_m \otimes SiLU(f_v). \tag{7}$$

Finally, z_v and z_{vl} are added element-wise, followed by a linear projection, and then residual on H_v to generate the fusion feature $\tilde{H}_{vl} = [\tilde{H}_x; \tilde{H}_z]$, where \tilde{H}_x and \tilde{H}_z denote language-enhanced search and template embeddings.

D. Tracking Head and Loss

We borrow the tracking head from [27], containing a classification head and a bounding box regression head. To speed up model convergence, we adopt multi-task losses, including \mathcal{L}_1 loss, GIoU loss \mathcal{L}_{GIoU} [28] and focal loss \mathcal{L}_{focal} [29], and the total loss can be written as:

$$\mathcal{L} = \lambda_1 \mathcal{L}_1 + \lambda_{GIoU} \mathcal{L}_{GIoU} + \lambda_{focal} \mathcal{L}_{focal}, \qquad (8)$$

where λ_1 , λ_{GIoU} , and λ_{focal} are balance factors.

III. EXPERIMENTS

A. Implementation Details

Our experimental platform is a server with 8 RTX A6000 GPUs. We adopt Vim-S [30], GPT-NeoX [31], and Mamba-130M [16] as visual encoder, text tokenizer and language encoder, respectively. The template and search region are 2^2 and 4^2 times of the target and then resized to 128×128 and 256×256 . The balance factors λ_1 , λ_{GIoU} , and λ_{focal} are set to 5, 2, and 1.5. The visual and language dimensions are 384 and 768. The low-light enhancer is trained using LOL [32]. The tracker is trained using the training splits of TrackingNet [33], GOT-10k [34], LaSOT [35], COCO [36], and WebUAV-3M [1]. We evaluate different trackers on five night UAV tracking datasets, i.e., DarkTrack2021 [10], NAT2021 [4], NAT2021L [4], UAVDark70 [11], and UAVDark135 [2]. For fair comparisons, we primarily adopt tracking results of methods from original datasets [2], [4], [10], [11]. Due to the absence of language annotations in these night UAV tracking datasets, we manually annotate 518 language prompts (each video with a sentence describing the class name of the target, its attributes, and the surrounding environment) for multimodal night UAV tracking. To facilitate future research, we will release these language annotations.

B. Comparison with SOTA Methods

We evaluate MambaTrack on five challenging night UAV tracking benchmarks, *i.e.*, NAT2021, NAT2021L, Dark-Track2021, UAVDark70, and UAVDark135, which contain 180, 23, 110, 70, and 135 videos, respectively. Among them,

TABLE I: Ablation study of our approach on NAT2021 and UAVDark135 datasets.

	NAT2021			UAVDark135		
Method	AUC	P	P_{norm}	AUC	P	P_{norm}
Baseline	48.7	63.7	51.3	51.4	61.1	54.5
Baseline + MLLE	51.4	66.0	54.3	54.5	65.1	58.5
Baseline + MLLE + CMM	53.2	67.5	56.8	57.2	67.6	61.4

TABLE II: Attribute-based evaluation of MambaTrack and other SOTA visual-based and VL-based methods on UAVDark135 dataset using AUC scores.

Method	Туре	FM	IV	LR	OCC	VC	
HiFT [40]	Visual-based	24.1	19.1	14.7	13.0	15.1	
SiamRPN [41]	Visual-based	27.1	19.6	14.9	16.1	15.5	
DiMP50 [42]	Visual-based	38.0	29.8	21.6	20.4	23.9	
MixFormerV2 [38]	Visual-based	39.4	31.2	22.3	21.4	24.3	
STARK50 [37]	Visual-based	39.9	30.5	22.0	21.3	24.0	
JointNLT [14]	VL-based	33.3	26.6	19.5	16.9	19.3	
VLT _{SCAR} [39]	VL-based	32.6	25.6	18.3	17.1	19.9	
VLT _{TT} [39]	VL-based	36.8	27.5	19.4	20.3	23.2	
CiteTracker [15]	VL-based	40.4	30.8	22.5	21.5	24.7	
MambaTrack (Ours)	VL-based	41.5	32.2	23.2	21.9	25.4	

NAT2021L is a long-term tracking dataset. Alongside algorithms reported in original datasets, we evaluate multiple current SOTA trackers, *e.g.*, STARK50 [37], MixFormerV2 [38], JointNLT [14], VLT_{TT} [39], and CiteTracker [15]. Figs. 3 and 4 indicate that MambaTrack achieves the best AUC and mACC scores among all compared trackers.

C. Ablation Study

Component-wise Analysis. To explore the impact of the two crucial components, (*i.e.*, MLLE and CMM) in our tracker, we conduct ablation studies on NAT2021 [4] and UAVDark135 [2]. Our baseline includes only the visual branch and the tracking head. We train it with the same settings as MambaTrack to ensure a fair comparison. As shown in Tab. I, our baseline obtains 48.7%/63.7%/51.3% on NAT2021 and 51.4%/61.1%/54.5% on UAVDark135 in terms of AUC/*P*/*P*_{norm} scores. The MLLE module significantly improves the robustness of tracking in the dark, with AUC scores increasing by 2.7% and 3.1% on two benchmarks. The CMM module further improves the tracking accuracy by adding semantic information, and the AUC scores increase by 1.8% and 2.7% respectively.

Attribute-based Performance. To comprehensively analyze the performance of MambaTrack across various complex scenarios, we report attribute-based evaluation results in Tab. II. Specifically, we use all five attributes from UAVDark135, which are fast motion (FM), illumination variation (IV), low resolution (LR), occlusion (OCC), and viewpoint change (VC). The results demonstrate that MambaTrack outperforms all compared visual-based and vision-language (VL)-based trackers on the five challenging scenarios.

Visualization. Fig. 5 presents the initial object box, search regions, tracking results, and response maps of the video *Car1* from UAVDark135. The search regions indicate that MambaTrack can concentrate on the real target in complex nighttime scenarios, *e.g.*, illumination variation and fast motion. This is mainly attributed to the proposed mamba-based low-light enhancer, which achieves global image enhancement while preserving important local details that are beneficial

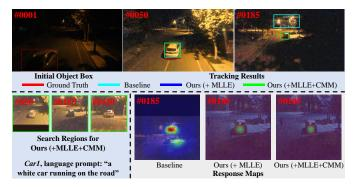


Fig. 5: Visualization of the proposed two components (*i.e.*, MLLE and CMM). The images are enhanced for visualization except for the initial frame. Best viewed by zooming in.

TABLE III: Comparison of performance, learnable/total parameters, inference speed, and GPU memory with SOTA methods on UAVDark135 dataset using a single RTX A6000.

Method	AUC	Parameters (M)	Speed (FPS)	Memory (MB)
STARK50 [37]	55.0	28.2/28.2	40	1736
JointNLT [14]	45.1	124.3/153.0	28	3892
VLT _{TT} [39]	50.6	100.9/ 100.9	30	2746
CiteTracker [15]	55.3	176.3/176.3	11	2295
MambaTrack (Ours)	57.2	15.9/150.5	42	1142

for precise target localization. Additionally, we can observe that MambaTrack, by combining low-light enhancement and language enhancement, achieves more focused responses and more accurate tracking results than baseline under poor lighting conditions and highlights the target area.

D. Speed and Model Size Analysis

Inference speed and model parameters are two key considerations since UAV platforms usually require low latency and low power consumption [1], [43]. As shown in Tab. III, MambaTrack achieves a real-time inference speed of 42 frames per second (FPS). Compared with current SOTA CNN-Transformer-based trackers (*i.e.*, STARK50 [37] and VLT_{TT} [39]), and Transformer-based trackers (*i.e.*, JointNLT [14] and CiteTracker [15]), our MambaTrack reduces learnable parameters by 43.6% to 91.0%. Compared with the current SOTA VL-based method CiteTracker, our GPU memory usage is reduced by 50.2%.

IV. CONCLUSION

This work introduces MambaTrack, a novel tracker leveraging dual enhancement techniques for night UAV tracking. MambaTrack utilizes a mamba-based low-light enhancer and a cross-modal mamba network to improve tracking performance in low-light conditions. Another significant contribution of this work is that we annotate language prompts for existing datasets, constructing a new vision-language night UAV tracking task. Extensive experiments on five benchmarks demonstrate the superiority and efficiency of the proposed approach compared to current SOTA methods.

Acknowledgements. This work was supported by the National Natural Science Foundation of China (No. 62471420 and 62101351), and the Major Project of Technology Innovation and Application Development of Chongqing (CSTB2023TIAD-STX0015).

REFERENCES

- [1] C. Zhang, G. Huang, L. Liu, S. Huang, Y. Yang, X. Wan, S. Ge, and D. Tao, "Webuav-3m: A benchmark for unveiling the power of millionscale deep uav tracking," *IEEE Transactions on Pattern Analysis and Machine Intelligence*, vol. 45, no. 7, pp. 9186–9205, 2023.
- [2] B. Li, C. Fu, F. Ding, J. Ye, and F. Lin, "All-day object tracking for unmanned aerial vehicle," *IEEE Transactions on Mobile Computing*, vol. 22, no. 8, pp. 4515–4529, 2022.
- [3] C. Zhang, S. Ge, K. Zhang, and D. Zeng, "Accurate uav tracking with distance-injected overlap maximization," in *Proceedings of the 28th* ACM International Conference on Multimedia, 2020, pp. 565–573.
- [4] J. Ye, C. Fu, G. Zheng, D. P. Paudel, and G. Chen, "Unsupervised domain adaptation for nighttime aerial tracking," in *Proceedings of the IEEE/CVF Conference on Computer Vision and Pattern Recognition*, 2022, pp. 8896–8905.
- [5] C. Zhang, L. Liu, Y. Cui, G. Huang, W. Lin, Y. Yang, and Y. Hu, "A comprehensive survey on segment anything model for vision and beyond," *arXiv preprint arXiv:2305.08196*, 2023.
- [6] S. Ge, C. Zhang, S. Li, D. Zeng, and D. Tao, "Cascaded correlation refinement for robust deep tracking," *IEEE Transactions on Neural Networks and Learning Systems*, vol. 32, no. 3, pp. 1276–1288, 2020.
- [7] S. Ge, Z. Luo, C. Zhang, Y. Hua, and D. Tao, "Distilling channels for efficient deep tracking," *IEEE Transactions on Image Processing*, vol. 29, pp. 2610–2621, 2019.
- [8] C. Zhang, Y. Cui, W. Lin, G. Huang, Y. Rong, L. Liu, and S. Shan, "Segment anything for videos: A systematic survey," arXiv preprint arXiv:2408.08315, 2024.
- [9] J. Ye, C. Fu, G. Zheng, Z. Cao, and B. Li, "Darklighter: Light up the darkness for uav tracking," in *IEEE/RSJ International Conference on Intelligent Robots and Systems*, 2021, pp. 3079–3085.
- [10] J. Ye, C. Fu, Z. Cao, S. An, G. Zheng, and B. Li, "Tracker meets night: A transformer enhancer for uav tracking," *IEEE Robotics and Automation Letters*, vol. 7, no. 2, pp. 3866–3873, 2022.
- [11] B. Li, C. Fu, F. Ding, J. Ye, and F. Lin, "Adtrack: Target-aware dual filter learning for real-time anti-dark uav tracking," in 2021 IEEE International Conference on Robotics and Automation, 2021, pp. 496– 502.
- [12] J. Zhang, Z. Li, R. Wei, and Y. Wang, "Progressive domain-style translation for nighttime tracking," in *Proceedings of the 31st ACM International Conference on Multimedia*, 2023, pp. 7324–7334.
- [13] P. Zhang, J. Zhao, D. Wang, H. Lu, and X. Ruan, "Visible-thermal uav tracking: A large-scale benchmark and new baseline," in *Proceedings of the IEEE/CVF Conference on Computer Vision and Pattern Recognition*, 2022, pp. 8886–8895.
- [14] L. Zhou, Z. Zhou, K. Mao, and Z. He, "Joint visual grounding and tracking with natural language specification," in *Proceedings of the IEEE/CVF Conference on Computer Vision and Pattern Recognition*, 2023, pp. 23151–23160.
- [15] X. Li, Y. Huang, Z. He, Y. Wang, H. Lu, and M.-H. Yang, "Citetracker: Correlating image and text for visual tracking," in *Proceedings of the IEEE/CVF International Conference on Computer Vision*, 2023, pp. 9974–9983.
- [16] A. Gu and T. Dao, "Mamba: Linear-time sequence modeling with selective state spaces," arXiv preprint arXiv:2312.00752, 2023.
- [17] C. Zhang, X. Sun, Y. Yang, L. Liu, Q. Liu, X. Zhou, and Y. Wang, "All in one: Exploring unified vision-language tracking with multi-modal alignment," in *Proceedings of the 31st ACM International Conference* on Multimedia, 2023, pp. 5552–5561.
- [18] E. H. Land, "The retinex theory of color vision," *Scientific American*, vol. 237, no. 6, pp. 108–129, 1977.
- [19] Y. Cai, H. Bian, J. Lin, H. Wang, R. Timofte, and Y. Zhang, "Retinexformer: One-stage retinex-based transformer for low-light image enhancement," in *Proceedings of the IEEE/CVF International Conference* on Computer Vision, 2023, pp. 12504–12513.
- [20] J. Bai, Y. Yin, and Q. He, "Retinexmamba: Retinex-based mamba for low-light image enhancement," arXiv preprint arXiv:2405.03349, 2024.
- [21] C. Zhang, S. Ge, Y. Hua, and D. Zeng, "Robust deep tracking with two-step augmentation discriminative correlation filters," in 2019 IEEE International Conference on Multimedia and Expo, 2019, pp. 1774– 1779.
- [22] X. He, K. Cao, K. Yan, R. Li, C. Xie, J. Zhang, and M. Zhou, "Pan-mamba: Effective pan-sharpening with state space model," *arXiv* preprint arXiv:2402.12192, 2024.

- [23] J. Huang, S. Wang, S. Wang, Z. Wu, X. Wang, and B. Jiang, "Mambafetrack: Frame-event tracking via state space model," *arXiv preprint* arXiv:2404.18174, 2024.
- [24] S. Kiranyaz, O. Avci, O. Abdeljaber, T. Ince, M. Gabbouj, and D. J. Inman, "1d convolutional neural networks and applications: A survey," *Mechanical Systems and Signal Processing*, vol. 151, p. 107398, 2021.
- [25] S. Elfwing, E. Uchibe, and K. Doya, "Sigmoid-weighted linear units for neural network function approximation in reinforcement learning," *Neural Networks*, vol. 107, pp. 3–11, 2018.
- [26] Y. N. Dauphin, A. Fan, M. Auli, and D. Grangier, "Language modeling with gated convolutional networks," in *International Conference on Machine Learning*, 2017, pp. 933–941.
- [27] B. Ye, H. Chang, B. Ma, S. Shan, and X. Chen, "Joint feature learning and relation modeling for tracking: A one-stream framework," in *European Conference on Computer Vision*, 2022, pp. 341–357.
- [28] H. Rezatofighi, N. Tsoi, J. Gwak, A. Sadeghian, I. Reid, and S. Savarese, "Generalized intersection over union: A metric and a loss for bounding box regression," in *Proceedings of the IEEE/CVF Conference on Computer Vision and Pattern Recognition*, 2019, pp. 658–666.
- [29] T.-Y. Lin, P. Goyal, R. Girshick, K. He, and P. Dollár, "Focal loss for dense object detection," in *Proceedings of the IEEE International Conference on Computer Vision*, 2017, pp. 2980–2988.
- [30] L. Zhu, B. Liao, Q. Zhang, X. Wang, W. Liu, and X. Wang, "Vision mamba: Efficient visual representation learning with bidirectional state space model," *International Conference on Machine Learning*, 2024.
- [31] A. Andonian, Q. Anthony, S. Biderman, S. Black, P. Gali, L. Gao, E. Hallahan, J. Levy-Kramer, C. Leahy, L. Nestler, K. Parker, M. Pieler, J. Phang, S. Purohit, H. Schoelkopf, D. Stander, T. Songz, C. Tigges, B. Thérien, P. Wang, and S. Weinbach, "GPT-NeoX: Large Scale Autoregressive Language Modeling in PyTorch," 9 2023. [Online]. Available: https://www.github.com/eleutherai/gpt-neox
- [32] C. Wei, W. Wang, W. Yang, and J. Liu, "Deep retinex decomposition for low-light enhancement," arXiv preprint arXiv:1808.04560, 2018.
- [33] M. Muller, A. Bibi, S. Giancola, S. Alsubaihi, and B. Ghanem, "Trackingnet: A large-scale dataset and benchmark for object tracking in the wild," in *European Conference on Computer Vision*, 2018, pp. 300–317.
- [34] L. Huang, X. Zhao, and K. Huang, "Got-10k: A large high-diversity benchmark for generic object tracking in the wild," *IEEE Transactions* on Pattern Analysis and Machine Intelligence, vol. 43, no. 5, pp. 1562– 1577, 2019.
- [35] H. Fan, L. Lin, F. Yang, P. Chu, G. Deng, S. Yu, H. Bai, Y. Xu, C. Liao, and H. Ling, "Lasot: A high-quality benchmark for large-scale single object tracking," in *Proceedings of the IEEE/CVF Conference on Computer Vision and Pattern Recognition*, 2019, pp. 5374–5383.
- [36] T.-Y. Lin, M. Maire, S. Belongie, J. Hays, P. Perona, D. Ramanan, P. Dollár, and C. L. Zitnick, "Microsoft coco: Common objects in context," in *European Conference on Computer Vision*, 2014, pp. 740– 755.
- [37] B. Yan, H. Peng, J. Fu, D. Wang, and H. Lu, "Learning spatio-temporal transformer for visual tracking," in *Proceedings of the IEEE/CVF International Conference on Computer Vision*, 2021, pp. 10448–10457.
- [38] Y. Cui, T. Song, G. Wu, and L. Wang, "Mixformerv2: Efficient fully transformer tracking," Advances in Neural Information Processing Systems, vol. 36, 2024.
- [39] M. Guo, Z. Zhang, H. Fan, and L. Jing, "Divert more attention to visionlanguage tracking," *Advances in Neural Information Processing Systems*, vol. 35, pp. 4446–4460, 2022.
- [40] Z. Cao, C. Fu, J. Ye, B. Li, and Y. Li, "Hift: Hierarchical feature transformer for aerial tracking," in *Proceedings of the IEEE/CVF International Conference on Computer Vision*, 2021, pp. 15457–15466.
- [41] B. Li, J. Yan, W. Wu, Z. Zhu, and X. Hu, "High performance visual tracking with siamese region proposal network," in *Proceedings of the IEEE Conference on Computer Vision and Pattern Recognition*, 2018, pp. 8971–8980.
- [42] G. Bhat, M. Danelljan, L. V. Gool, and R. Timofte, "Learning discriminative model prediction for tracking," in *Proceedings of the IEEE/CVF International Conference on Computer Vision*, 2019, pp. 6182–6191.
- [43] X. Zhang, D. Wang, and X. Ma, "Efficient siamese network for uav tracking," in *IEEE International Conference on Acoustics, Speech and Signal Processing*, 2023, pp. 1–5.