A Survey of Event Causality Identification: Taxonomy, Challenges, Assessment, and Prospects

QING CHENG* and ZEFAN ZENG*, Laboratory for Big Data and Decision, National University of Defense Technology, China

XINGCHEN HU, Laboratory for Big Data and Decision, National University of Defense Technology, China YUEHANG SI, Laboratory for Big Data and Decision, National University of Defense Technology, China ZHONG LIU, Laboratory for Big Data and Decision, National University of Defense Technology, China

Event Causality Identification (ECI) has emerged as a pivotal task in natural language processing (NLP), aimed at automatically detecting causal relationships between events in text. In this comprehensive survey, we systematically elucidate the foundational principles and technical frameworks of ECI, proposing a novel classification framework to categorize and clarify existing methods. We discuss associated challenges, provide quantitative evaluations, and outline future directions for this dynamic and rapidly evolving field. We first delineate key definitions, problem formalization, and evaluation protocols of ECI. Our classification framework organizes ECI methods based on two primary tasks: Sentence-level Event Causality Identification (SECI) and Document-level Event Causality Identification (DECI). For SECI, we review methods including feature pattern-based matching, machine learning-based classification, deep semantic encoding, prompt-based fine-tuning, and causal knowledge pre-training, alongside common data augmentation strategies. For DECI, we focus on techniques such as deep semantic encoding, event graph reasoning, and prompt-based fine-tuning. We dedicate specific discussions to advancements in multi-lingual and cross-lingual ECI as well as zero-shot ECI leveraging Large Language Models (LLMs). Furthermore, we analyze the strengths, limitations, and unresolved challenges of each method. Extensive quantitative evaluations are conducted on four benchmark datasets to assess various ECI methods. Finally, we explore future research directions.

CCS Concepts: • Information systems → Information extraction.

Additional Key Words and Phrases: Natural Language Processing, Event, Causality, Information Retrieval, Representation Learning, Knowledge Reasoning

ACM Reference Format:

*Both authors contributed equally to this research.

Authors' Contact Information: Qing Cheng, chengqing@nudt.edu.cn; Zefan Zeng, zengzefan@nudt.edu.cn, Laboratory for Big Data and Decision, National University of Defense Technology, Changsha, Hunan, China; Xingchen Hu, Laboratory for Big Data and Decision, National University of Defense Technology, Changsha, Hunan, China, xhu4@ualberta.ca; Yuehang Si, Laboratory for Big Data and Decision, National University of Defense Technology, Changsha, Hunan, China, siyuehang@nudt.edu.cn; Zhong Liu, Laboratory for Big Data and Decision, National University of Defense Technology, Changsha, Hunan, China, siyuehang@nudt.edu.cn; Zhong Liu, Laboratory for Big Data and Decision, National University of Defense Technology, Changsha, Hunan, China, liuzhong@nudt.edu.cn; Zhong Liu, Laboratory for Big Data and Decision, National University of Defense Technology, Changsha, Hunan, China, liuzhong@nudt.edu.cn; Zhong Liu, Laboratory for Big Data and Decision, National University of Defense Technology, Changsha, Hunan, China, liuzhong@nudt.edu.cn; Zhong Liu, Laboratory for Big Data and Decision, National University of Defense Technology, Changsha, Hunan, China, liuzhong@nudt.edu.cn; Zhong Liu, Laboratory for Big Data and Decision, National University of Defense Technology, Changsha, Hunan, China, liuzhong@nudt.edu.cn.

© 2025 Copyright held by the owner/author(s). Publication rights licensed to ACM. ACM 2476-1249/2025/8-ART111 https://doi.org/XXXXXXXXXXXXXXXX

Permission to make digital or hard copies of all or part of this work for personal or classroom use is granted without fee provided that copies are not made or distributed for profit or commercial advantage and that copies bear this notice and the full citation on the first page. Copyrights for components of this work owned by others than the author(s) must be honored. Abstracting with credit is permitted. To copy otherwise, or republish, to post on servers or to redistribute to lists, requires prior specific permission and/or a fee. Request permissions from permissions@acm.org.

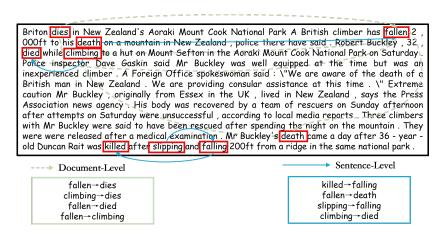


Fig. 1. An example of ECI. The red boxes indicate event mentions. The blue solid arrows represent intra-sentence event causalities, while the green dashed arrows represent inter-sentence event causalities.

1 Introduction

As big data continues to proliferate, the channels and methods for acquiring unstructured text are constantly expanding. One of the primary challenges now lies in how to automatically extract valuable information and knowledge from these texts. This has become a significant area of research in Natural Language Processing (NLP) and knowledge reasoning. Events form the core content of texts, and various research directions have emerged around events, such as Event Extraction (EE) [94], Event Relation Extraction (ERE), and Event Coreference Resolution (ECR) [57]. In recent years, Event Causality Identification (ECI) has gained increasing attention as an important and challenging task [103]. As a critical subtask of ERE, ECI aims to predict whether there is a causal relationship between given events in a text. ECI has been widely applied in tasks such as question answering systems [125], information retrieval [171], event prediction [60], knowledge graph construction [3], and reading comprehension [11].

In the ECI task, events are represented by their triggers, known as "event mentions." The task then becomes determining which event mentions in a given text have a causal relationship. Figure 1 provides an example of this. ECI is vital for text understanding and decision-making, as it uncovers the causes and effects of events, helping to analyze risks and opportunities for more informed, data-driven decisions. This capability is particularly essential in domains that require complex reasoning, such as finance [141], law [67], healthcare [55], and the military [35].

ECI focuses solely on extracting specific types of relations—cause and effect. However, compared to the general ERE task, identifying causalities, this task is more challenging due to several factors:

- Implicitness: Causal links are often implied rather than directly stated, requiring deeper contextual and semantic understanding.
- (2) **Long-distance dependencies**: Causalities may span multiple sentences or paragraphs, requiring models to capture distant interactions.
- (3) **Complexity**: Causal chains can involve multi-step links (e.g., "earthquake→collapsed→trapped"), adding complexity to identification.
- (4) **Sample imbalance**: In supervised settings, negative samples (non-causal pairs) dominate, challenging models to learn effectively from fewer positive cases.

- (5) **Limited labeled training data**: Most datasets are small, requiring models to parse semantics well and generalize causal patterns from limited annotations.
- (6) Confused by associations and hidden confounders: Event causalities are easily confused with correlational associations or influenced by hidden common causes (latent factors affecting both events), leading to causal hallucination where models falsely infer causality.

Early ECI relied on feature pattern recognition, using cues like lexical signals [22, 53, 83], temporal features [114, 116], and co-occurrences [21, 42]. With the rise of Deep Learning (DL), more advanced methods emerged, enabling models to better capture contextual information by deeply encoding text semantics [195]. Transformerbased [156] Pre-trained Language Models (PLMs) [39] have revolutionized ECI, as they are trained on large corpora, enhancing semantic understanding and producing high-quality event and context representations, thereby improving causal identification [69, 77, 98]. Since 2023, Large Language Models (LLMs) have become widely popular. Using vast datasets and large-scale self-supervised learning, LLMs have gained stronger knowledge and contextual understanding, enabling them to handle few-shot and zero-shot tasks [47, 87]. This has advanced research in event extraction, relation extraction, and question answering. However, research by Gao et al. [47] highlights that while LLMs can perform zero-shot ECI with simple prompts, they are prone to "causal hallucination," leading to many false positives. Hence, even though LLMs have significantly advanced tasks related to textual event analysis, ECI remains highly challenging.

Based on whether the target event pairs are located within the same sentence, ECI can be categorized into two primary research domains: *Sentence-level Event Causality Identification (SECI)* and *Document-level Event Causality Identification (DECI)*. This taxonomic separation is justified by practical and theoretical distinctions: SECI, a research focus for 7-8 years, addresses explicit, closely located causalities within a single sentence, while DECI, emerging since 2022, tackles complex cross-sentence or document-wide causalities involving long-distance dependencies and implicit signals, necessitating distinct modeling and evaluation strategies.

Several surveys have examined event causality and ERE in natural language. Asghar [8] reviewed early rulebased and statistical methods for causal extraction but did not cover deep learning (DL) approaches. Zhao et al. [196] and Xie et al. [173] provided overviews of advances in ERE, with Zhao et al. summarizing general trends in entity causality and Xie et al. comparing DL-based supervision methods. Liu et al. [103] focused on causal and temporal relationships but with limited coverage of recent methods, while Yang et al. [177] and Ali et al. [6] reviewed explicit and implicit causality extraction, limited to work prior to 2021. Liu et al. [100] covered methods, challenges, and datasets for event relation identification but lacked detailed method classification.

In this paper, we present a systematic review of ECI research. First, we establish a comprehensive conceptual taxonomy framework that organizes core concepts, fundamental techniques, and methodological advances in ECI. Second, we conduct rigorous performance evaluations through quantitative comparisons of existing approaches. Finally, we identify emerging trends and future research directions in this rapidly evolving field, while also highlighting representative applications across key domains. Our main contributions are detailed as follows:

- We detail several concepts of ECI, including problem formalization, datasets, evaluation protocols, and key technologies.
- We present the first comprehensive taxonomy for ECI, as shown in Table 1. This framework systematically classifies existing methods based on their technical characteristics and modeling approaches. It also serves as a theoretical foundation for ECI methodologies, providing guidance for the design of future models.
- We perform a quantitative comparison of different ECI methods on four benchmark datasets.
- We discuss future directions in ECI, highlighting key challenges and potential solutions for advancing the field.
- We introduce typical applications of ECI in four critical domains like healthcare, finance, and social science.

111:4 • Cheng et al.

Table 1. Taxonomy (conceptual framework) of ECI models, distinguishing SECI and DECI subtasks. All models/methods are labeled as "*Model Name*/Author Name + Reference Index" for clarity.

Research Task	Method Classification	Method Subcategory	Sub- subcategory	Reference Literature			
		Template Matching		Khoo et al. [81], Chan et al. [22], Khoo et al. [83], Rehbein et al. [136], Khoo et al. [82]			
	Feature Pattern- Based Matching	Syntactic Patterns	-	Ishii and Ma [72, 73], Caselli and Vossen [21], Girju and Moldvan [53], Girju [51], Ittoo and Bouma [74], Ittoo et al. [75], Radinsky et al. [134]			
		Co-occurrence Patterns		Do et al. [42], Caselli and Vossen [21], Luo et al. [107]			
	Machine Learning- Based Classification	Explicit Lexical -Based Methods	_	Chang and Choi [23], Mirza and Tonelli [116, 117], Mirza [114], Hidey and Mckeown [65], Pakray and Gelbukh [127], Bethard et al. [12], Hashimi et al. [2], Riaz and Girju [137]			
		Implicit Feature -Based Methods		Zhao et al. [194], Girju et al. [52], Blanko et al. [14], Bollegala et al. [15], Qiu et al. [133], Bethard and Martin [13], Rink et al. [138], Rink and Harabagiu [139], Ning et al. [121], Yang and Mao [178]			
Sentence-Level		Simple Encoding	-	Choubey and Huang [34]			
Event Causality	Deep Semantic Encoding		Semantic Structure	Tri-CNN [18], Ayyanar et al. [9], CEPN [120], SemSIn [69], SemDI [92]			
Identification		Textual Information Enhancement	Event Information	Ponti and Korhonen [130], BERT+MA [77], DualCor [37], Siamese BiLSTM [179]			
		Linditectient	Label Information	SCL [180], RPA-GCN [32], ECLEP [132], CF-ECI [119]			
		External	Representation Enhancement	KnowMMR [98], DSET [104], ECIFF [41], ECIHS [158], KLPWE [166], DFP [70], KIGP [68]			
		Knowledge Enhancement	Reasoning Enhancement	Hassanzadeh et al. [61], K-CNN [93], BERT+MFN [5], LSIN [20], Chen and Mao [30], C3Net [46], GCKAN [40]			
	Prompt-Based	Masked Prediction Methods	_	MRPO [190], KEPT [99], DPJL [146], ICCL [24], HFEPA [101], RE-CECI [49]			
	Fine-Tuning	Generative Methods		GenECI [111], GenSORL [28]			
	Causa	l Knowledge Pre-Trair	ning	CausalBERT [96], Causal-BERT [80], UnifiedQA [79]			
	Data	External Knowledge-Based Augmentation	-	KnowDis [204], LearnDA [203], CauSeRL [202]			
	Augmentation	Generation-Based Augmentation		ERDAP [140], PCC [106], EDA [165], BT-ESupCL [95]			
	De	eep Semantic Encoding	ř.	KADE [169], SENDIR [181], DiffusECI [109], Ensemble Learning [162]			
Document-Level		ph Reasoning-Based M		DCGIM [192], RichGCN [152], GESI [45], ERGO [26], CHEER [27], DocECI [102], EHNEM [170], PPAT [105], iLIF [97], Gao et al. [48]			
Event Causality	Pro	mpt-Based Fine-Tunin	g	CPATT [188], DAPrompt [172], HOTECI [110]			
Identification	Large La	nguage Model-Based N	lethods	Gao et al. [87], <i>KLop</i> [185], <i>LKCER</i> [148], <i>KnowQA</i> [164], Zhang et al. [186], Wang et al. [159], <i>Dr. ECI</i> [17]			
	Multilingual and Cross-Lingual ECI			Lai et al. [88], Zhu et al. [200], <i>GIMC</i> [62], <i>PTEKC</i> [199], <i>Meta-MK</i> [160]			

The remainder of this paper is organized as follows: Section 2 presents the relevant concepts of ECI, reviews commonly used datasets, and evaluation metrics. Section 3 introduces key technologies for ECI. Sections 4 and 5 provide a comprehensive overview of the classification framework for SECI and DECI, summarizing the core techniques of various models, and evaluating their strengths and limitations. Section 6 examines advancements in generalizable ECI, encompassing cross-lingual ECI and zero-shot ECI, which have emerged as research hotspots over the past two years. Section 7 presents performance assessment and quantitative evaluation (Appendix A) of the performance of existing classical methods on four benchmark datasets. Section 8 outlines future research

directions for ECI. We also present typical applications and practical implications of ECI across three key domains: healthcare, finance, and social science sectors in Appendix B.

2 Background

In this section, we begin by defining key concepts, including events, event causality, and ECI. We then provide a comprehensive review of the benchmark corpora commonly used for extracting event causalities in recent years. Lastly, we outline the evaluation metrics employed to assess the performance of ECI models.

2.1 Definitions and Problem Formalization

2.1.1 Event. An "event" is an objective fact defined by specific individuals, objects, and actions at a certain time and place, typically stored in unstructured formats like text, images, and videos. This study focuses on events contained within textual data.

For example, the sentence "Around 8:40 AM on February 6, shortly after a subway train left a station in Moscow, the second carriage suddenly exploded, and the train caught fire." describes two events: "the train exploded after departure" and "the train caught fire." Textual events often include elements like triggers and arguments. To facilitate analysis, triggers are used as event mentions. In this example, "exploded" and "fire" serve as the trigger words for the respective events.

2.1.2 *Event Causality.* Broadly speaking, causalities between events refer to the driving connections between them. If two events, A and B, have a causality represented as $A \rightarrow B$, it means that the occurrence of A lead to the occurrence of B, with A being the cause and B being the effect. In this context, the causality between events in a text can be defined as follows:

Definition 1: Event Causality. In a given text \mathcal{D} , if events $e_1, e_2 \in \mathcal{D}$ have a causality $e_1 \rightarrow e_2$, it implies that e_1 directly or indirectly leads to the occurrence of e_2 , while e_2 does not lead to e_1 .

Example 1:

Text: "A car bomb explosion_{e_1} in Algeria resulted in 11 deaths_{e_2} and 31 injuries_{e_3}."

Causalities: explosion→death, explosion→injury

Example 2:

Text: "The earthquake_{e1} killed_{e2} 14 people, hundreds of people trapped_{e3} in collapsed_{e4} buildings." Causalities: earthquake \rightarrow killed, earthquake \rightarrow collapsed, collapsed \rightarrow trapped, earthquake \rightarrow trapped **Example 3**:

Text: "1. Warship INS Sukanya on Thursday foiled_{e1} a piracy attempt in the Gulf of Aden between Somalia and Yemen. 2. The ship was $escorting_{e_2}$ a group of five merchant vessels through the IRTC when the bid_{e_3} occurred." Causalities: foiled \rightarrow escorting, foiled \rightarrow bid

In Example 1, the word "resulted" clearly indicates the causality between the events "explosion" and "death" as well as "injury," which is referred to as "**explicit** causality." In contrast, Example 2 lacks explicit connecting words or cues to indicate causalities, leading to three pairs of "**implicit** causality."

In the first two examples, all events are contained within the same sentence, termed "intra-sentence causality" or "sentence-level causality." In Example 3, the events "foiled," "escorting," and "bid" are not in the same sentence, creating what is known as "inter-sentence causality" or "document-level causality."

2.1.3 Event Causality Identification. Event causality identification (ECI) is a subtask within event relation extraction, aimed specifically at identifying the causalities between designated events. ECI focuses on extracting specific causal relationships, such as *cause* or *caused_by*. Based on the definitions of ERE in the literature [57], event causality identification can be formally defined as follows:

111:6 • Cheng et al.

Definition 2: Event Causality Identification. Given a text $\mathcal{D} = [w_1, \ldots, w_n]$ containing *n* words and event sets $\mathcal{E} = \{e_1, e_2, \ldots, e_k\}$ along with their mentions $m_1, m_2, \ldots, m_k \subset \mathcal{D}$. For any two events $e_i, e_j \in \mathcal{E}$, determine their relationship type as one of {**cause, caused_by, None**}.

Beyond classifying ECI into SECI and DECI, depending on whether the text spans multiple languages, ECI tasks can also be classified into *monolingual* ECI and *multilingual* ECI. Additionally, based on the availability of labeled samples for learning, ECI tasks can be divided into *supervised* ECI and *unsupervised* ECI (*zero-shot* ECI).

2.2 Datasets

Annotated datasets are critical to advancing research in ECI. At present, several datasets are either specifically crafted for ECI tasks or can be adapted to evaluate ECI performance. Here, we provide a curated overview of 10 widely adopted datasets for ECI evaluation, detailing each dataset's origin, version, and statistics.

- SemEval-2010 Task 8 [64]: An enhanced version of SemEval-2007 [54] for classifying semantic relations between noun pairs, featuring nine relations (including causality) and an "OTHER" category. It emphasizes contextual clarity and reduces category overlap.
- Chinese Event Causality (CEC) [191]: A Chinese causality dataset, extracted using layered Conditional Random Fields (CRFs). It includes many-to-many, explicit, inter-sentence, cross-sentence, cross-paragraph, embedded, and overlapping causalities.
- **Causal-TimeBank (CTB)** [115]: Based on the TempEval-3 corpus [153], CTB tags events in TimeML (Temporal Markup Language) format. It uses CLINK tags for causal links between events and C SIGNAL tags for words or phrases that indicate causality, with a focus on explicit causalities.
- **CaTeRS** [50]: Based on 320 five-sentence stories from the ROCStories corpus [118], this dataset covers everyday scenarios with 13 types of causal and temporal relationships, focusing on narrative structure and story-driven causality.
- **BECauSE Corpus 2.0** [44]: An updated BECauSE corpus with texts from *The Wall Street Journal*, *The New York Times*, and the *Penn Treebank*. It includes detailed annotations of causal language and seven other semantic relations often linked with causality, focusing on explicit causalities.
- EventStoryLine Corpus (ESL) [21]: Drawn from 22 topics in the ECB+ dataset on events like disasters, shootings, and trials, ESC supports cross-document reasoning and narrative generation. Available versions include v0.9, v1.0, v1.5, and v2.1.
- **FinReason** [29]: A Chinese corpus in the financial domain aimed at extracting reasons for significant events in public company announcements. Each document may include multiple structured events, each with zero, one, or more reasons.
- MAVEN-ERE [161]: The first large-scale, human-annotated ERE dataset, using documents from various topics on Wikipedia¹. It builds on [123] with an enhanced annotation scheme to support various relationship types, including event coreference, temporal, causal, and sub-event relationships.
- **MECI** [88]: The first multilingual dataset for event causality identification, sourced from Wikipedia in five languages (English, Danish, Spanish, Turkish, and Urdu). It offers valuable resources for multilingual recognition and cross-lingual transfer learning.
- **COPES** [163]: The first benchmark dataset for contextualized commonsense causal reasoning, constructed from temporal event sequences in ROCStories. It provides carefully annotated cause-effect pairs within narrative contexts, enabling research on implicit causal relationships in everyday scenarios.

Among the aforementioned datasets, ESL and CTB are the most widely adopted, while MECI and MAVEN-ERE have gained increasing popularity in recent years. Table 2 summarizes the statistics of these datasets. In addition to the commonly used datasets mentioned above, there are also smaller, annotated at the sentence granularity,

¹https://simple.wikipedia.org/

Proc. ACM Meas. Anal. Comput. Syst., Vol. 37, No. 4, Article 111. Publication date: August 2025.

less frequently used, or non-open-source event causality datasets, such as Richer Event Descriptions [124], The Causal News Corpus (CNC) [150], Penn Discourse Treebank 2.0 [131], and CausalityEventExtraction², which are not detailed here. To facilitate experimentation and comparison, we have organized these datasets and made them available on Gitee³.

Table 2. Statistics of Common ECI Datasets, "*" indicates Chinese datasets, " Δ " indicates multi-lingual datasets. COPES adopts event-sequence-based annotation for event pairs, thus are listed separately in the table.

Datase	Document Count	Event Count	Relation Count	Causality Count	Release Year
SemEval-2010 Task 8	10,717	9,994	10,717	1,331	2010
CEC*	332	5,954	340	340	2011
Causal-TimeBank	184	6,813	7,608	318	2014
CaTeRS	320	2,708	2,715	700	2016
BECauSE Corpus 2.0	121	2,386	1,803	1,803	2017
Event StoryLine (v0.9)	258	5,334	5,655	5,519	2017
FinReason*	8,794	12,861	11,006	11,006	2021
MAVEN-ERE	4,480	112,276	1,290,050	57,992	2022
$MECI^{\Delta}$	3,591	46,000	11,000	11,000	2022

2.3 Evaluation Metrics

As with most classification tasks, existing research commonly evaluates the performance of ECI using three metrics: precision, recall, and F1-score. Precision is defined as the percentage of true positives (causal event pairs) among all samples classified as positive by the model. Recall is calculated as the ratio of correctly identified positives to the total number of true positives. The F1-score, which is the harmonic mean of precision and recall, provides a balanced measure of precision and recall, evaluating the overall performance of causality identification.

Equations 1-3 present the formulas for these three evaluation metrics:

$$precision = \frac{|\mathcal{P}^t|}{|\hat{\mathcal{P}}|},\tag{1}$$

$$\operatorname{recall} = \frac{|\mathcal{P}^t|}{|\mathcal{P}|},\tag{2}$$

$$F1-score = \frac{2 \times precision \times recall}{precision + recall},$$
(3)

where \mathcal{P}^t represents the set of correctly identified causal event pairs, $\hat{\mathcal{P}}$ is the set of all identified causal event pairs, and \mathcal{P} is the set of all annotated causal event pairs.

3 Key Technologies

This section covers four essential techniques for ECI: syntactic analysis, pattern matching, text embeddings, and graph embeddings. These techniques encompass all current methods for ECI, serving as the foundation for implementing and understanding related models.

²https://github.com/liuhuanyong/CausalityEventExtraction

³https://gitee.com/KGAWS/eci-related-works-and-datasets

111:8 • Cheng et al.

3.1 Syntactic Parsing

Syntactic parsing analyzes sentence grammar to build syntactic trees or dependency graphs, revealing structural relationships between subjects, predicates, and objects. It includes constituent parsing, using Context-Free Grammar $G = (V, \Sigma, R, S)$ to form phrase-based parse trees, and dependency parsing, which creates trees showing direct word relationships, with semantic dependency parsing (e.g., AMR) capturing deeper meanings via graphs. While effective for explicit causal links with minimal training, it struggles with implicit causality, generates redundant links, and depends heavily on parser accuracy, especially for complex sentences.

3.2 Pattern Matching

Pattern matching uses predefined rules to identify segments that fit specific patterns, such as fixed strings, regular expressions, or syntactic structures. Patterns are defined based on the application needs, then matched with input text or syntax-parsed data. Regular expressions and part-of-speech (POS) tags are handled by annotation engines, while syntactic matching relies on graph-based similarity.

3.3 Text Embedding

Text embedding converts language elements into continuous vector spaces, capturing semantics for ECI. It includes word-level, contextual, and graph embeddings. Word-level embeddings map words to vectors, with static types (e.g., Word2Vec [112], GloVe [129]) using fixed vectors and dynamic types (e.g., BERT, RoBERTa [201]) generating context-aware vectors via self-attention, adaptable through fine-tuning. For a sentence $X = [x_1, ..., x_n]$, encoding yields:

$$\mathbf{X} = [\mathbf{x}_0, \mathbf{x}_1, ..., \mathbf{x}_n] = \text{Encode}([x_1, ..., x_n]),$$
(4)

where \mathbf{x}_0 is the sentence embedding, and event mention $e = [x_m, ..., x_{m+l}]$ has embedding:

$$\mathbf{e} = \frac{1}{l+1} \sum_{i=0}^{l} \mathbf{x}_{m+i}.$$
 (5)

Contextual embeddings, using CNNs [86], RNNs [66], or bidirectional RNNs [189], capture sentence-level features, while Transformer-based PLMs model long-range dependencies via self-attention. Graph embeddings represent causality graphs $\mathcal{G} = (\mathcal{V}, \mathcal{E})$, mapping nodes (events) and edges (causalities) into vectors using GNNs like GCN [84], GAT [157], or GraphSAGE [59]. GNNs update node representations via:

$$\mathbf{h}_{v}^{(l+1)} = \text{UPDATE}^{(l)}(\mathbf{h}_{v}^{(l)}, \text{AGGREGATE}^{(l)}(\mathbf{h}_{u}^{(l)} | u \in \mathcal{N}(v))), \tag{6}$$

enhancing ECI by capturing complex relationships and filtering noise in long texts.

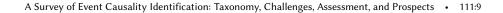
4 Sentence-Level Event Causality Identification

Sentence-level event causality is typically expressed through specific lexical items and syntactic structures, characterized by numerous explicit cues and prototypical causal patterns. Owing to the limited contextual requirements of SECI, its semantic interpretation is relatively straightforward. We classify current SECI methods into five categories: feature pattern-based matching, machine learning-based classification, deep semantic encoding, prompt-based fine-tuning, and causal knowledge pre-training. Additionally, we discuss research on data augmentation strategies that aim to address the challenge of insufficient training samples in supervised ECI.

4.1 Feature Pattern-Based Matching

Before deep learning became prevalent, feature pattern-based matching was the main approach for SECI. These methods leverage lexical cues, syntax, and pattern recognition to detect causal patterns and determine event

Proc. ACM Meas. Anal. Comput. Syst., Vol. 37, No. 4, Article 111. Publication date: August 2025.



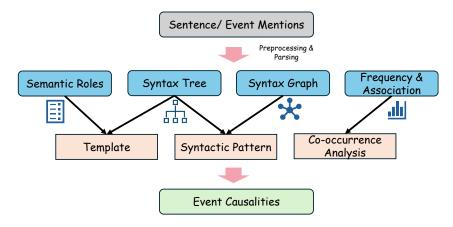


Fig. 2. The feature pattern-based matching framework preprocesses and parses input sentences and events to derive semantic or syntactic features or computes frequency and statistical associations, which serve as the basis for pattern matching.

relationships. This approach includes three types: template matching, syntactic patterns, and co-occurrence. The general framework of feature pattern-based matching methods is shown in Figure 2.

4.1.1 Template matching-based methods. Template matching-based methods identify causalities using predefined patterns, such as role or graph templates (see Figure 3). Khoo et al. [81] provided an in-depth analysis of causality templates and structures. Khoo et al. [83] also outlined five templates for causal patterns: (1) causal conjunctions, (2) causative verbs, (3) resultative complements, (4) conditional sentences, and (5) adverbs/adjectives with causal meaning, achieving a 68% identification rate on test data. Chan et al. [22] proposed constructing templates that represent roles and attributes within causal contexts. When text matches a template, matched words populate template slots to represent causalities. Rehbein et al. [136] proposed a German causal relation extraction method using a lexicon and annotated corpus of 1,000+ verb-based templates. Khoo et al. [82] enhanced accuracy and scalability by using syntactic graph templates, which align with parse trees to pinpoint cause and effect segments in text, making template matching more precise. Template matching methods are interpretable and sensitive to explicit causalities. However, they can only identify causalities that fit predefined templates, making it challenging to address implicit, complex, or irregular expressions of causality.

4.1.2 Syntactic pattern-based methods. Syntactic pattern-based methods identify causalities using predefined structures. Ishii and Ma [72, 73] developed a topic-event causal model, representing text as a causal network graph, merging similar events based on keywords and scoring importance. Caselli and Vossen [21] proposed the Order Presentation method, pairing events by their sequence to infer causality (also for DECI). Girju and Moldvan [53] semi-automatically identified causal syntactic patterns by extracting noun phrase pairs from WordNet [113] and matching them to sentences with the pattern "NP1 verb NP2." Girju [51] automated causality detection using syntactic patterns from parsed text, refined through dependency analysis and graph optimization. Ittoo and Bouma [74] modeled events as a causality graph, using shortest paths for syntactic patterns and scoring reliability. Ittoo et al. [75] proposed selecting diverse causal event pairs. Radinsky et al. [134] extracted causality patterns from historical news to create causal rules, using ontologies to predict future events. These methods detect complex causalities, automatically generate patterns with parsing tools, and resolve ambiguities. However, reliance on parsers increases computational demands and may reduce performance if parsers are inaccurate.

111:10 • Cheng et al.

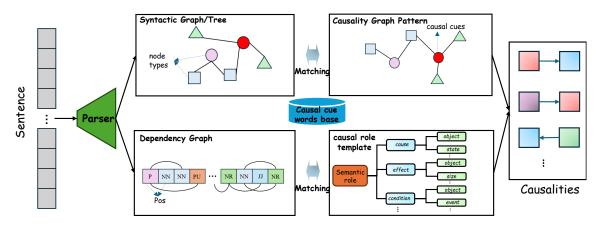


Fig. 3. The general framework of template matching methods. Dependency graph or syntax graph/tree of the sentence is generated using a parser, which is then matched against predefined templates to identify causalities.

4.1.3 Co-occurrence pattern-based methods. Co-occurrence pattern-based methods identify causalities based on event co-occurrence frequency and semantic associations. Do et al. [42] proposed a minimally supervised learning approach that uses pointwise mutual information and inverse document frequency to measure relationships between events. They calculate co-occurrence counts to predict causalities and leverage discourse connectives for additional context. They then use Integer Linear Programming (ILP) to ensure causal consistency. Caselli and Vossen [21] employed Positive Pointwise Mutual Information (PPMI) to evaluate the semantic relevance of event pairs by analyzing co-occurrence frequencies in large datasets. The improved PPMI-CONTAINS model adds temporal constraints, requiring event pairs to have PPMI values within a specified range and to share the same time frame. Luo et al. [107] relied on Pointwise Mutual Information (PMI) to identify causal relationships by harvesting a term-based causality co-occurrence network from a large web corpus. Co-occurrence-based methods use statistical information from large corpora instead of predefined templates, enabling them to address implicit causalities and adapt to different domains. However, reliance on statistical associations can result in many false positives.

4.1.4 Open Challenges. Pattern matching-based methods are simple, efficient, and interpretable, with low computational demands, making them popular in early research. However, they lack the ability to capture deep semantic information and rely heavily on external parsers and predefined lexical or syntactic patterns. This dependence limits their scalability, flexibility, and generalizability, causing performance to degrade significantly with complex semantics, unfamiliar structures, or noisy text.

4.2 Machine Learning-based Classification

This approach employs machine learning to model either explicit cue words or implicit features associated with causal relations, then builds a classifier to determine causality between event pairs. This category mainly includes explicit lexical-based methods and implicit feature-based methods. The general framework of feature pattern-based matching methods is shown in Figure 4.

4.2.1 Explicit Lexical-based Methods. The approach detects explicit causal vocabulary features and learns diagnostic lexical patterns to identify causalities. Chang and Choi [23] used lexical pair and cue phrase probabilities with a Naive Bayes classifier to improve causality detection. Mirza and Tonelli [116] inferred causal chains via causal verbs and dependencies, employing feature-based classification and an SVM-based model [117] with

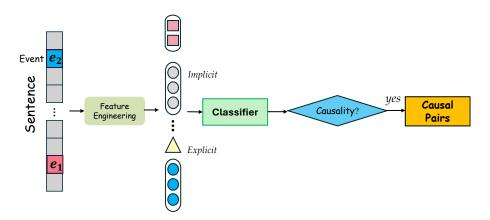


Fig. 4. General framework of feature-classification based ECI Methods. These methods typically begin by extracting explicit or implicit causal features from text, then employ machine learning models to train classifiers for determining the existence of causal relations and identifying the involved events/entities.

lexical-syntactic features and dependency paths. Mirza [114] integrated temporal rules and lexical-syntactic features for classification. Hidey and Mckeown [65] used parallel Wikipedia corpora to identify causal markers, training a classifier with parallel corpus and lexical semantic features. Pakray and Gelbukh [127] applied a decision tree with WordNet, dependency parsing, and positional features to detect cause-effect relations. Bethard et al. [12] used SVM classifiers with lexical and syntactic features from event pairs and context. Hashimi et al. [2] classified ontological causalities by analyzing semantic relations and context. Riaz and Girju [137] combined shallow linguistic features with FrameNet and WordNet semantics, using ILP to identify causal relations. These models learn diverse explicit feature combinations but struggle with sparse annotated data and capturing deep semantic features.

4.2.2 Implicit Feature-based Methods. Implicit feature-based methods identify latent causal indicators using contextual patterns, distributional semantics, and deep linguistic features to detect indirect causal signals. Zhao et al. [194] measured sentence similarity with causal connectives, using a Naive Bayes model for causality detection. Girju et al. [52] developed a supervised semantic relation classification system with multi-level features and an SVM classifier. Blanko et al. [14] used machine learning to classify causality-encoding syntactic patterns. Bollegala et al. [15] detected adverse drug reactions from social media with lexical patterns and a supervised classifier. Qiu et al. [133] applied CRFs with temporal features for sequence labeling in typhoon scenarios. Bethard and Martin [13] used machine learning with WordNet and Google N-gram features for causality identification. Rink et al. [138] employed a graph-based approach with lexical-syntactic-semantic subgraph patterns for binary classification. Ning et al. [121] proposed a joint inference model with a perceptron algorithm and ILP for temporal and causal relation extraction. Yang and Mao [178] integrated a multi-level relation extractor with extended lexical-semantic features for causality detection by capturing indirect semantics but require large, high-quality datasets and can be computationally complex for real-time or resource-limited applications.

4.2.3 Open Challenges. Compared with simplistic template-based methods, feature classification-based methods offer greater flexibility by combining diverse lexical-syntactic-semantic features (e.g., dependency paths, temporal cues) and statistical learning, achieving better coverage of implicit causality while maintaining interpretability.

111:12 • Cheng et al.

However, they often require manual feature engineering and may lack generalization capability for complex causal patterns, as they primarily rely on predefined linguistic features rather than learning hierarchical representations automatically.

4.3 Deep Semantic Encoding

With advancements in deep learning, neural sequence models have enabled richer representations for text and events, particularly in managing long-distance dependencies. PLMs generate context-sensitive, dynamic word embeddings through large-scale pre-training, thereby capturing more intricate semantic relationships.

Deep semantic encoding-based ECI methods employ deep sequence models or PLMs as encoders, applying tailored encoding strategies to capture the semantic and contextual information of events and generate high-dimensional embeddings. The embeddings of two target events are concatenated and input into a classifier (e.g., a multilayer perceptron), which learns the features of these high-dimensional embeddings through neural networks to assess the presence of causality. Existing deep semantic encoding-based ECI models can be categorized into three types according to their encoding approaches: simple encoding, textual information enhanced encoding, and external knowledge enhanced encoding.

4.3.1 Simple Encoding. Simple encoding strategies leverage sequence models (e.g., RNNs, LSTMs) and PLMs (e.g., BERT, RoBERTa, and Longformer [10]) as encoders to obtain contextual embeddings of event pairs, which are then input into a classifier to determine their relationship type. Although few of them are specifically covered in dedicated literature [34], these methods are frequently used as baselines for comparison in research.

For sequence models, an input sentence $X = [x_1, ..., x_n]$ is processed by first obtaining static word embeddings for each word, followed by encoding with a sequence model to capture contextual information, generating event embeddings as follows:

$$\mathbf{x}_i = \operatorname{Emb}(x_i),\tag{7}$$

$$\mathbf{X} = [\mathbf{\widetilde{x}}_1, \mathbf{\widetilde{x}}_2, \dots, \mathbf{\widetilde{x}}_n] = \text{SeqModel}([\mathbf{x}_1, \mathbf{x}_2, \dots, \mathbf{x}_n]),$$
(8)

Emb and SeqModel denote static embedding model encoding and sequence model encoding, respectively. The event embeddings are calculated based on the words corresponding to event mentions. For PLMs, event embeddings are derived using equation 4.

The embeddings of two events, \mathbf{e}_i and \mathbf{e}_j , are combined to form the event pair representation using various composition strategies. Common approaches include concatenation (e.g., $\mathbf{e}\mathbf{p}_{ij} = [\mathbf{e}_i; \mathbf{e}_j]$ or $\mathbf{e}\mathbf{p}_{ij} = [\mathbf{e}_{[\text{CLS}]}; \mathbf{e}_i; \mathbf{e}_j]$), element-wise subtraction (e.g., $\mathbf{e}\mathbf{p}_{ij} = \mathbf{e}_i - \mathbf{e}_j$), and element-wise multiplication (e.g., $\mathbf{e}\mathbf{p}_{ij} = \mathbf{e}_i \odot \mathbf{e}_j$). This concatenated vector $\mathbf{e}\mathbf{p}_{ij}$ is then input to a classifier, typically a Multi-Layer Perceptron (MLP), as follows:

$$\mathbf{p} = \operatorname{softmax}(\operatorname{MLP}(\mathbf{ep}_{ij})) = \operatorname{softmax}(f(\mathbf{W} \cdot \mathbf{ep}_{ij} + \mathbf{b})), \tag{9}$$

W and **b** are learnable parameter matrices, , f is the activation function, and $\mathbf{p} \in \mathbb{R}^2$ (ignoring direction) or $\mathbf{p} \in \mathbb{R}^3$ (considering direction). Each dimension of **p** corresponds to the probability of the causality or non-causality.

During training, parameters are optimized on an annotated dataset using cross-entropy loss to enable causality classification:

$$\mathcal{L} = -\sum_{j=1}^{N} \sum_{i=1}^{C} y_i^j \log\left(p_i^j\right),\tag{10}$$

where C = 2 or 3 corresponds to the output dimension of **p**, y_i^j represents the true label, p_i^j the predicted probability, and N the number of labeled event pairs. Since the annotation of ECI datasets are often imbalanced, adaptive focal loss is frequently employed as an alternative, which addresses class imbalance by down-weighting

Proc. ACM Meas. Anal. Comput. Syst., Vol. 37, No. 4, Article 111. Publication date: August 2025.

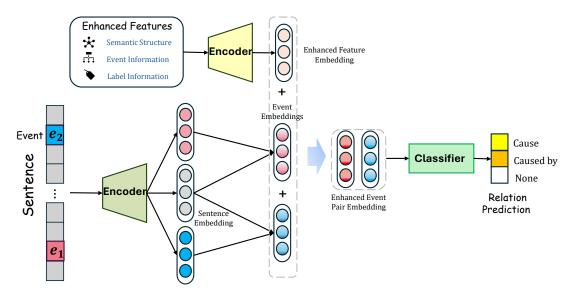


Fig. 5. Framework of textual information enhanced encoding for ECI. Text and event mentions, along with additional features (such as semantic structure, event information, and labels), are encoded as embeddings and fused. A classifier is then used to generate the predicted probability for the event relation type.

well-classified examples and focusing training on hard negatives:

$$\mathcal{L}_{focal} = -\sum_{j=1}^{N} \sum_{i=1}^{C} \alpha_{i}^{j} (1 - p_{i}^{j})^{\gamma} y_{i}^{j} \log\left(p_{i}^{j}\right), \tag{11}$$

where γ modulates the focusing intensity and $\alpha_i^j \in [0, 1]$ is a class-balancing factor. Encoder parameters can also be updated as needed.

Simple encoding strategies have limited capacity for capturing context and often generate low-quality embeddings. They require large amounts of labeled data for training, are prone to false positives, and exhibit relatively weak cross-domain generalization.

4.3.2 Textual Information Enhanced Encoding. Textual information enhanced encoding strategies leverage sequence models or PLMs combined with rich feature in the text to capture contextual information, improving the quality of event and event-pair representations. These strategies integrate additional information into embeddings before classification (see Figure 5). Current research include three main approaches: semantic structure enhancement, event information enhancement, and causal label enhancement. Table 3 summarizes the enhancement details of these encoding models.

Semantic structure enhancement encoding strategies use structured semantic information, such as dependency relations and semantic graphs, to enrich event representations. *Tri-CNN* [18] integrates syntactic and contextual information via a three-channel CNN, combining paths and event-pair embeddings for global representations. Ayyanar et al. [9] used grammatical tags and parse tree distances to enhance CNN-based event encoding. *CEPN* [120] leverages positional indices and sequence generation to address multiple and overlapping causalities. *SemSIn* [69] encodes events with BERT, parses text into AMR-based semantic graphs, and aggregates information using GNNs. *SemDI* [92] uses a unified encoder to capture semantic dependencies, leveraging PLMs

111:14 • Cheng et al.

and a Cloze analyzer to query causalities via a causality discriminator. These strategies handle complex sentences but are computationally demanding for long-distance causalities, increasing training and inference times.

Event information enhancement encoding strategies enrich event representations by capturing semantics, location, time, and participants. Ponti and Korhonen [130] proposed features for semantics and positional information to enhance FFNN-based event encoding. Kadowaki et al. [77] used BERT to encode event roles and positions, training multiple classifiers to combine annotator perspectives for predictions. *DualCor* [37] employs a dual grid tagging scheme with BERT to capture event correlations and distinguish cause-effect pairs. Yang et al. [179] use a Bi-LSTM-based Siamese network to incorporate event triggers and arguments (e.g., time, location), inferring causalities via a knowledge graph-inspired approach. These methods enrich event representations but are computationally intensive and require well-designed event features.

Label information enhancement encoding strategies refine event pair embeddings using causal labels through contrastive learning, graph interactions, or counterfactual reasoning. *RPA-GCN* [32] uses entity annotation and entity-location-aware GAT to enhance relational feature perception. *ECLEP* [132] builds an event-pair interaction graph, integrating causal labels with GAT-updated representations. *SCL* [180] constructs triplets with causal labels, using contrastive loss for distinctive embeddings. *CF-ECI* [119] applies counterfactual reasoning to reduce bias, adjusting predictions with causal labels via weighted debiasing. These methods maintain accuracy in noisy or ambiguous contexts but rely heavily on extensive labeled data.

Enhance Strategy	Model Encoder		Enhance Features
	Tri-CNN [18]	RCNN	Syntactic information, contextual information
	SemSIn [69]	BERT/GNN/BiLSTM	Event-centric structure, event association structure
Semantic structure	Ayyanar et al. [9]	CNN	Grammatical tags, parse tree distances
	CEPN [120]	Positional LSTM	Structural indices, sequence generation
	SemDI [92]	RoBERTa	Semantic dependency
	Ponti and Korhonen [130]	FFNN	Event semantics, positional features
Event information	BERT+MA [77]	BERT	Event location, text segment, features (roles)
	DualCor [37]	BERT	Event type and arguments
	Siamese BiLSTM [179]	BiLSTM	Event time, location, participants
	SCL [180]	BERT	Labeled positive and negative samples
Label information	RPA-GCN [32]	BERT/GAT	Entity-location annotations
	ECLEP [132]	BERT/GAT	Causally related event annotations
	CF-ECI [119]	BERT	Causal labels

Table 3. Enhanced Features of Different Textual Information Enhanced Encoding-based Models

4.3.3 External Knowledge Enhanced Encoding. In ECI, causal expressions also vary across topics and contexts, limiting model performance and increasing overfitting risk. To address this, recent studies have integrated external knowledge, primarily through Knowledge Graphs (KGs), which provide causal background knowledge to alleviate data scarcity and support reasoning (see Figure 6). External knowledge enhanced encoding methods can be categorized into representation enhancement and reasoning enhancement.

Representation enhancement methods improve event pair representations by integrating external knowledge and contextual information using PLMs or GNNs. *KnowMMR* [98] enhances ECI generalization by retrieving ConceptNet knowledge, encoding it with BERT, and applying event masking for context-independent patterns. *DSET* [104] uses temporal prompts and ConceptNet to enhance event representations, with RoBERTa encoding knowledge and GraphSAGE capturing event graph dependencies. *ECIFF* [41] combines contextual, semantic, and syntactic features, encoding CauseNet [63] causal triples and using adversarial learning for robust event



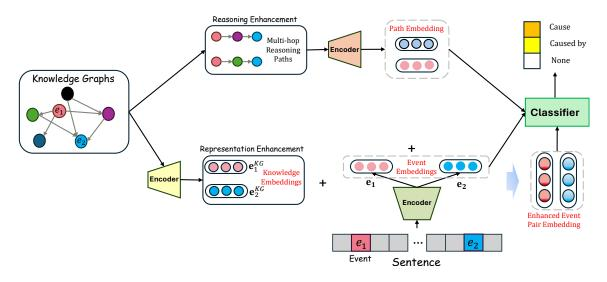


Fig. 6. Framework of external knowledge enhanced encoding for ECI. KGs generate supplementary annotated data enhance model training. Events in KGs are encoded via graph embeddings and merged with contextual embeddings of event mentions, improving representation quality. Additionally, KG subgraphs and reasoning paths support causal reasoning.

pair embeddings. *ECIHS* [158] captures syntactic, semantic, and background knowledge from ConceptNet, using Transformers, syntax trees, AMR graphs, and Graph Transformer [182] with GCN for enhanced representations. *KLPWE* [166] integrates KG embeddings, morphological, POS, and BERT-based dynamic embeddings to predict causal roles. *DFP* [70] fuses commonsense and event semantics via GAT for KG information and BERT for text, pretraining on MLM, concept triple completion, and text-graph contrastive learning. *KIGP* [68] builds an event knowledge interaction graph, using GCNs to extract interaction features and enhance implicit causality recognition. These methods improve generalization but rely on external knowledge quality; poorly integrated knowledge may introduce noise, reducing inference accuracy.

Reasoning enhancement methods use external knowledge to construct relational graphs or causal chains, aiding implicit causality reasoning through multi-hop or logical mechanisms. Hassanzadeh et al. [61] used phrase embeddings and statistical analysis for enhanced causal reasoning. *K-CNN* [93] integrates WordNet and FrameNet to capture linguistic clues via semantic features and causal scores. *BERT+MFN* [5] combines BERT for word-level semantics and MFN for relational reasoning with external knowledge. *LSIN* [20] uses ConceptNet and COMET [16] to build descriptive and multi-hop relational graphs, applying variational inference with BERT-encoded events. Chen and Mao [30] integrate FrameNet [126] and COMET for complex causality, using GCN-based event pair graphs and causality-related words. *C3Net* [46] retrieves causal paths from external knowledge, processing them through association, review, and inference for reliable reasoning. *GCKAN* [40] builds event graphs with ConceptNet, using GAT and contrastive learning to enhance robustness. These methods improve cross-domain causal understanding but depend on knowledge base quality. Over-reliance on external knowledge may limit handling of ambiguous causalities, and unreliable reasoning paths can cause error propagation.

4.3.4 *Open Challenges.* Simple encoding strategies are easy to implement and train but are only suited for clear, low-noise texts within a single domain. Textual information enhanced encoding strategies provide a more comprehensive modeling of event causality, especially in complex contexts and long-distance dependencies. They are effective in handling complex semantic structures and exhibit stronger cross-domain generalizability.

Model	Prompt Template	Notations
	From context [D], it is [MASK1] that	
MRPO [190]	E1 has a causal relationship to $E2$.	
KEPT [99]	[Es] <i>E1</i> [/Es] [MASK2] [Et] <i>E2</i> [/Et].	
	(1) In this sentence, <i>E1</i> [MASK2] <i>E2</i> .	
DPJL [146]	(2) The cue word of <i>E1</i> [MASK2] <i>E2</i> is [MASK3].	[Es][Et][/Es][/Et]: boundary markers.
DI JL [140]	(3) According to the sentence, <i>E1</i> causes [MASK4],	$\mathcal{T}_a(d_i)$: the i-th demonstration example template.
	<i>E1</i> is caused by [MASK4].	$\mathcal{T}_{p}(q)$: prompt template for the query event pair.
ICCL [24]	[CLS] $\mathcal{T}_{a}(d_{1})$ [SEP] $\mathcal{T}_{a}(d_{n})$ [SEP] $\mathcal{T}_{p}(q)$ [SEP]	$[MASK1] \in \{\text{Yes,No}\}$
HFEPA [101]	There is a [MASK2] relation	$[MASK2] \in \{Cause, Causedby, None\}$
	between [Es] <i>E1</i> [/Es] and [Et] <i>E2</i> [/Et]?	[MASK3]: causal cue words
RE-CECI [49]	In this sentence, <i>E1</i> [MASK2] <i>E2</i> .	[MASK4]: event mention
GenECI [111]	Is there a causal relation between <i>E1</i> and <i>E2</i> ?	
GenSORL [28]	Is there a causal relation	
	between [Es] <i>E1</i> [/Es] and [Et] <i>E2</i> [/Et]?	

Table 4. Prompt templates and PLMs of prompt-based fine-tuning for ECI.

External knowledge enriches context and reduces overfitting, improving model generalization, especially in cross-domain tasks. However, deep semantic encoding-based methods require a substantial amount of labeled data. Without sufficient supervised learning, these models struggle to learn high-quality encoding and classification capabilities, which impacts inference accuracy. Moreover, when using external knowledge for enhancement, model performance relies on the knowledge base's coverage and quality. Insufficient or conflicting knowledge can mislead causal inference. Integrating external knowledge may also introduce noise or redundancy, increasing complexity.

4.4 Prompt-Based Fine-Tuning

Prompt-based fine-tuning methods utilize the semantic understanding and extensive knowledge of PLMs by employing fixed or dynamic prompt templates. By framing ECI as a masked prediction, multiple-choice, or text generation task, these methods enable PLMs to directly generate causal labels. These approaches can be categorized into masked prediction methods and generative methods based on their technical formulation. Table 4 summarizes the prompt templates of these methods.

4.4.1 Masked Prediction Methods. These approaches formulate ECI as a fill-in-the-blank problem where PLMs predict masked tokens in predefined templates to determine causal relationships. They are particularly effective for capturing localized causal patterns through constrained vocabulary prediction. *MRPO* [190] converts ECI into a masked language modeling task. A predefined template with a [MASK] token is used for causal classification. BERT predicts the mask, and an MLP processes this output to classify event causality, considering all potential values for the mask, which reduces reliance on specific keywords. *KEPT* [99] incorporates external knowledge from ConceptNet to enhance ECI, using a prompt template that highlights events with boundary tokens. BERT encodes this structure, and selective attention combines relational information from ConceptNet [147] with event representations. *DPJL* [146] frames ECI as a mask prediction task with templates. DPJL adds two auxiliary prompts for cue word detection and causal event detection, respectively. Joint training on these two tasks is then leveraged for model learning. *ICCL* [24] combines prompt-based learning with in-context contrastive learning. The model uses RoBERTa to predict [MASK] for the query template. The contrastive learning module retrieves positive and negative samples, refining the model's ability to differentiate causal from non-causal pairs. *HFEPA* [101] captures features from event mentions and segment-level contexts to enrich event semantics and leverages prompt-aware

attetion to model latent event relationships. *RE-CECI* [49] implements a retrieval-enhanced framework for Chinese ECI by retrieving examples from a stored database using k-nearest neighbors. These retrieved examples are incorporated into a prompt template. RoBERTa then encodes this prompt structure to predict causality.

4.4.2 Generative Methods. These methods employ sequence-to-sequence architectures to generate causal labels and contextual explanations. They excel at handling complex causal scenarios requiring multi-step reasoning and open-ended expression. GenECI [111] uses a generative approach with T5 [135] to predict causal labels and generate context words connecting events in the template, generating causal paths as the output. Reinforcement learning optimizes generated output by rewarding accuracy, similarity, and alignment with input structure. GenSORL [28] is an improvement on GenECI, which extracts simplified dependency paths from syntax trees to reduce noise in causality prompts. It applies a policy gradient with baseline for more stable training and includes an auxiliary reward to improve similarity between generated outputs and input sentences.

4.4.3 Open Challenges. Prompt-based fine-tuning leverages PLMs' context understanding and reasoning abilities, adapting well to low-data scenarios, and flexible prompt designs improve cross-domain generalization. However, models may over-rely on language patterns, which can lead to false negatives for implicit causality. Prompt quality is crucial, as complex contexts or noise can impact robustness if prompts are not well-designed. The use of soft prompts or dynamic prompts could serve as a crucial means to mitigate the limitations of such methods.

4.5 Causal Knowledge Pre-training

Causal knowledge pre-training involves retraining or continually pretraining PLMs with causal commonsense or domain-specific knowledge, enabling zero-shot, end-to-end ECI using simple prompts. Causal Knowledge PLMs (CKPLMs) enhance causal reasoning through extensive causal knowledge bases and cross-task training. These models can be applied to ECI tasks with simple prompts.

CausalBERT [96] collects multi-level causal pairs from unstructured text and injects this knowledge into BERT to improve causal reasoning. Its trained in three stages: (1) unsupervised pre-training with a BERT-based masked language model; (2) causal pair classification and ranking with data from sources like CausalBank⁴ and ConceptNet; and (3) application to causal classification tasks using simple prompts or fine-tuning for causal reasoning tasks.

Causal-BERT [80] enhances implicit causality detection by using sentence and event contexts. It consists of three frameworks: (1) C-BERT, which encodes events and sentence contexts to detect causality; (2) event-aware C-BERT, which integrates event and sentence contexts for improved predictions; and (3) masked event C-BERT, which replaces events with "BLANK" to learn implicit structures, later fine-tuned with event-aware C-BERT.

UnifiedQA [79] is a multi-task Question Answering (QA) model trained on various question formats, demonstrating strong cross-domain performance. The latest version, UnifiedQA-v2, expanded its training data to include 20 datasets with causal knowledge, further improving its generalizability.

Summary. CKPLMs enable rapid ECI with minimal labeled data, effectively handling implicit causality and generalizing well across domains. However, challenges like causal hallucination and prompt sensitivity lead to high false positive rates and potential misinformation. When the knowledge in the text conflicts with the knowledge in CKPLMs, it may result in incorrect responses. Furthermore, the model's constrained size results in suboptimal reasoning performance.

⁴https://github.com/eecrazy/CausalBank/

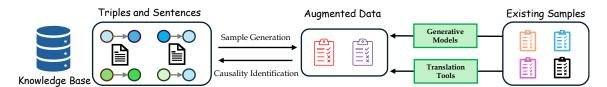


Fig. 7. Framework of data augmentation. Methods based on generative models directly translate or generate new samples, whereas methods based on external knowledge utilize triples and their contextual text from external knowledge bases to create samples. Additionally, external knowledge-based methods incorporate adversarial training to enhance the consistency of generated samples with the target domain.

4.6 Data Augmentation

ECI datasets often have limited training samples, and sparse annotations exacerbate data scarcity, impacting supervised model performance. Data augmentation strategies, primarily targeting individual sentences, are categorized into external knowledge-based and generation-based methods (see Figure 7).

4.6.1 External Knowledge-based Augmentation. This approach generates training samples using causal relations from external knowledge bases. *KnowDis* [204] uses WordNet and VerbNet [85] to expand causal event pairs, applying a commonsense filter to reduce noise. *LearnDA* [203] generates sentences from WordNet and VerbNet causalities and identifies causality to create new training data. *CauSeRL* [202] uses self-supervised learning with ATOMIC [145] to capture causal patterns, transferring knowledge to ECI models.

4.6.2 *Generation-based Augmentation.* This approach generates new samples through techniques like backtranslation, prediction, rewriting, and paraphrasing. *ERDAP* [140] predicts new event relations using a relational graph convolutional network for augmentation. *PCC* [106] uses paraphrasing to create challenging samples, applying cyclic learning to maintain model stability. *EDA* [165] applies synonym replacement, random insertion, swap, and deletion to generate diverse training examples. *BT-ESupCL* [95] uses back-translation to create new samples while preserving semantic meaning.

4.6.3 Open Challenges. Data augmentation improves model generalization but relies on the quality of external knowledge bases and generative models, which may lack domain-specific patterns, causing semantic mismatches. Over-augmentation can introduce noise through incorrect causal relations or distorted samples. Domain adaptation remains challenging, as general-purpose augmented data may not suit specialized domains like clinical or financial ECI.

5 Document-Level Event Causality Identification

Document-level causal links often span multiple sentences or paragraphs, requiring models to integrate broader context, resolve coreferences, and handle implicit causality. This complexity limits the effectiveness of traditional syntax and pattern-based methods, necessitating advanced semantic understanding and reasoning. The earliest DECI research dates back to 2018, when Gao et al. [48] pioneered document-level structure integration by identifying "main events" likely to participate in multiple causal relationships, while incorporating syntactic, discourse, and coreference constraints through an ILP framework that optimizes causal link predictions across event pairs. However, it wasn't until 2022 that DECI research began gaining substantial momentum in the academic community. Current DECI methods primarily include deep semantic encoding-based models, event graph-based models, and prompt-based fine-tuning models.

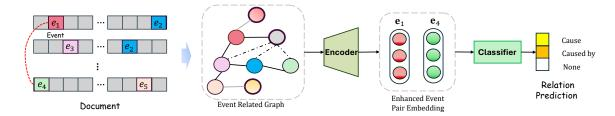


Fig. 8. Framework of event graph reasoning for DECI. Event graphs can be homogeneous or heterogeneous, representing various information types—event mentions, event pairs, documents, sentences, and words—as nodes connected by different predefined edges (dark lines, light lines, and dashed line). Graph embedding models encode these nodes, applying diverse strategies to create embeddings for events and event pairs, which are then used by a classifier to predict event causalities.

5.1 Deep Semantic Encoding

This approach shares similar principles with the deep semantic encoding approaches previously introduced in the SECI model. However, given their involvement with more complex contextual information, they typically require targeted strategies or enhanced encoding techniques to improve representation quality. *KADE* [169] enhances event representations by retrieving related knowledge from ConceptNet and merging it with the original event sentence. For rare events, KADE introduces an analogy mechanism, using k-Nearest-Neighbors (kNN) to retrieve similar events from memory and refine representation. *SENDIR* [181] applies sparse attention to selectively focus on relevant information within long texts, differentiating intra- and inter-sentence causality. SENDIR builds reasoning chains for cross-sentence events by identifying supporting events through gated attention. *DiffusECI* [109] iteratively adds and removing noise to transform event context representations into refined causal labels. During inference, the model progressively filters noise to enhance causal signal clarity, improving causality predictions across lengthy texts. *Ensemble Learning* [162] combines Mamba [56], Temporal Convolutional Network (TCN) [89], and GNN to capture causal relationships effectively. It uses DistilBERT [143] for text encoding and dual graphs to enhance local information capture, addressing data imbalance through optimized sampling and weighting.

Summary. Compared to SECI models, deep semantic encoding-based DECI models face greater challenges including long-context processing, long-range dependency decay, and textual noise interference. Moreover, many lengthy documents exceed the maximum length capacity of encoders, necessitating segmentation approaches that significantly compromise model performance. A critical challenge for such methods lies in enhancing document-level event embedding quality—reducing noise while effectively capturing causal-relevant semantic information that genuinely contributes to causality identification.

5.2 Event Graph Reasoning-Based Methods

Event graph reasoning-based DECI methods model document-level causalities by constructing diverse eventrelated graph structures, framing causality as a reasoning task between nodes and edges (see Figure 8). Typically, these methods first use PLMs to encode events and context, then build a heterogeneous graph centered on events, treating elements like events, words, and phrases as nodes. Various types of edges (e.g., event co-occurrence, syntactic dependencies, and semantic similarities) capture relationships between nodes. Graph embedding models then aggregate node information, updating event representations to capture global context and infer causalities through high-order or path-based reasoning.

DCGIM [192] models events as nodes and causal links as edges, using attention to update sentence representations with document-level context. A directed GCN aggregates node information, and a biaffine layer predicts edge types. *RichGCN* [152] builds a document-level graph with nodes for words, events, and entities, and edges for discourse, syntactic, and semantic relations. A GCN with sparse regularization aggregates information, and an MLP classifies causalities. *GESI* [45] constructs a heterogeneous graph with nodes for event mentions, events, and documents, using GCNs and attention to weigh mentions and infer causalities via path-based reasoning. *ERGO* [26] creates a high-order event relational graph with event pair nodes and causal link edges, using a Graph Transformer and adaptive focal loss to reduce errors. *CHEER* [27] builds a high-order event interaction graph, leveraging centrality and multi-layer GCNs with self-attention to adjust edge weights. *DocECI* [102] uses a text structure graph (words, sentences) and a mention relation graph (event mentions, sentences), with Relational GCN and multi-head attention to integrate causal information. *EHNEM* [170] models causal structures via a hypergraph, combining RoBERTa and hypergraph convolutional networks to identify multiple causal relationships. *PPAT* [105] constructs a sentence-boundary event relationship graph, using pairwise attention for local and progressive inter-sentence causality inference. *iLIF* [97] builds an event causal graph, iteratively updating event representations based on high-confidence intra-sentence causal links to inform inter-sentence reasoning.

We present the types of nodes and edges used in the graphs of the above models in Tabel 5.

Model	Nodes	Edges				
DCGIM [192]	Events, Context	Causalities				
RichGCN [152]	Words, Event mentions, Entity mentions	Discourse association, Syntactic dependency,				
KICHOCK [152]	words, Event mentions, Entity mentions	Semantic similarity				
GESI [45]	Event mentions, Events, Document	Mention-Mention, Mention-Event,				
6151 [45]	Event mentions, Events, Document	Event-Event, Event-Document				
ERGO [26]	Event Pairs	Causalities				
CHEER [27]	Events, Event Pairs	Event pair-Event pair, Event-Event, Event pair-Event				
	Words, Sentences, Event mentions	Word adjacency, Word dependency,				
DocECI [102]	words, Sentences, Event mentions	Word-Sentence, Sentence adjacency, Sentence supplement				
PPAT [105]	Event Pairs	Shared Event				
EHNEM [170]	Event Mentions	Hyperedges (connect multiple events)				
iLIF [97]	Events	Intra-sentence, Inter-sentence				

Table 5. The node and edge types in event graph reasoning-based DECI models.

Summary. Event graph-based ECI methods effectively model long-distance dependencies by aggregating information across sentences and paragraphs, updating event representations with a global perspective and reducing noise impact on causality identification. However, as document size grows with more events, phrases, and elements, the graph size increases, potentially introducing unnecessary edges that add noise and affect model accuracy. Additionally, diverse node and edge types require specialized aggregation and reasoning mechanisms, complicating model structure and making practical tuning more challenging.

5.3 Prompt-based Fine-Tuning

Seem to models for SECI, prompt-based methods DECI methods use PLMs to convert ECI tasks into generation or mask-filling tasks through carefully designed natural language prompts. By providing clearly defined prompts, these methods dynamically capture context, guiding the model to predict or generate causal links between events.

CPATT [188] treats ECI as a natural language generation task. By applying a constrained prefix attention mechanism, it reduces co-occurrence interference and prompt ambiguity. Specific templates for events and relations are used to dynamically generate context-relevant prompts, enhancing the capture of semantic features across relationship types. A scoring algorithm interprets the template outputs to predict causalities. *DAPrompt* [172] bypasses the limitations of manually designed templates by assuming a causal link between events, then

testing this through plausibility evaluation. The prompt includes event placeholders and causal assessment masks, with two MLM classifiers calculating the probability of each event matching its placeholder. Causality is determined based on these probabilities and a preset threshold. *HOTECI* [110] leverages optimal transport at sentence and word levels to select key context relevant to causality. Using a prompt to ask if a causality exists, the model outputs essential contextual words and a causality label ("yes" or "no"). Reinforcement learning further optimizes context selection by rewarding choices that enhance causal identification accuracy.

Summary. Prompt-based methods leverage extensive knowledge in PLMs and flexible prompt design to adapt to diverse expressions of event relations, offering strong generalization. However, compared to event graph-based methods, prompt-based approaches are better suited for short-distance causal links. When causalities span multiple sentences or paragraphs, these models may struggle with long-distance dependencies due to noise interference.

5.4 Open Challenges

DECI research is still in its early stages, and the methods discussed above are not yet part of a cohesive methodological framework. Key challenges in DECI include noise reduction in long texts, high-quality event representation, and event causal chain reasoning. With the development of LLMs, future research will likely focus on refining these aspects to improve DECI performance.

6 Emerging Paradigms in ECI

With the continuous advancement of ECI, recent years have witnessed a paradigm shift from traditional supervised, monolingual approaches to unsupervised and multilingual/cross-lingual methodologies. Notably, the development of cutting-edge LLMs and their associated reasoning algorithms has significantly propelled progress in ECI studies. This section will focus on advanced LLM-based ECI approaches and multilingual/cross-lingual ECI research.⁵

6.1 Large Language Models for ECI

LLMs can function as CKPLMs due to their extensive training on diverse corpora rich in causal information. As early as 2023, when LLMs gained widespread popularity, Gao et al. [87] conducted comprehensive research on the performance of ChatGPT-series LLMs in ECI tasks. They employed CoT prompting to facilitate step-by-step reasoning and ICL to provide examples that guide output. However, their experiments revealed that LLMs struggle with causal reasoning. Notably, CoT prompts and example provision can sometimes hinder LLMs' performance in ECI tasks. This is attributed to LLMs' inherent "causal hallucination," which leads to over-attribution of causality, and their ECI performance is highly sensitive to prompt design, resulting in inconsistent outcomes. To mitigate the negative effects of causal hallucination in LLMs, researchers have explored various strategies, including external knowledge constraints, consistency checks, multi-aspects reasoning, and using LLMs as auxiliary tools.

Knowledge-enhanced ECI methods improve causal reasoning by integrating structured knowledge and LLMs. *KLop* [185] aligns Causal Knowledge Graphs (CKGs) with LLMs using a descriptor module for alignment data and an aligner to bridge modality gaps. *LKCER* [148] builds a concept-level event heterogeneous graph, generates enriched knowledge via LLMs, and uses joint prompt learning to integrate explicit and implicit causalities. *KnowQA* [164] frames ECI as binary question answering, leveraging document-level event structures with single-and multi-turn QA strategies. Zhang et al. [186] transform ECI into multiple-choice questions, integrating LLM-generated rationales and linearized event causal graphs, trained via multi-task learning ($Q \rightarrow A, Q \rightarrow R, Q \rightarrow G$). Wang et al. [159] use LLMs for anonymizing event sequences, retrieving documents, generating summaries, and assessing event similarities, estimating causal effects with synthetic control units. *Dr. ECI* [17] enhances

⁵Since both of these emerging ECI paradigms require models to possess DECI capabilities, they are also categorized within the scope of DECI research in Table 1.

111:22 • Cheng et al.

zero-shot ECI by decomposing tasks into subproblems, using multi-agent collaboration (Causal Explorer, Mediator Detector, Direct and Indirect Reasoners) to identify implicit and indirect causal relationships with causal structure knowledge.

Summary. Existing research has demonstrated the immense potential of LLMs, and LLM-based ECI is poised to remain a research hotspot in the near future. Mitigating causal hallucination continues to be a significant challenge. The key to addressing this issue lies in enhancing LLMs' ability to distinguish between causality, correlation, temporal relations, and other similar semantics, as well as equipping LLMs with a "causal chain of thought" to enable genuine causal logical reasoning.

6.2 Multi-Lingual and Cross-Lingual ECI

Although ECI in English texts has been extensively studied, research on ECI in other languages, such as Chinese and Spanish, remains relatively limited. While existing models can be adapted to different languages by modifying encoders, and texts can be translated to enable seamless model application, variations in syntactic patterns across languages may impact model performance. Consequently, developing multilingual ECI models and achieving cross-lingual generalization have garnered significant attention from researchers. Currently, transfer learning methods and LLMs are the primary tools for multilingual and cross-lingual ECI research.

Cross-lingual ECI research has grown with the MECI dataset [88]. Zhu et al. [200] proposed a cross-lingual ECI method using syntactic graph convolution and cross-attention, mapping word vectors into a shared semantic space with cross-lingual embeddings to enhance causal relationship recognition. *GIMC* [62] supports zero-shot cross-lingual DECI, constructing a heterogeneous graph with event pairs, sentences, phrases, and statements, using GAT and multi-granularity contrastive learning to align causal representations across languages. *PTEKC* [199] integrates multilingual event knowledge from ConceptNet into PLMs via a parameter-sharing adapter and pre-training tasks (event masking and link prediction). *Meta-MK* [160] combines multilingual knowledge from ConceptNet with meta-learning, using ProtoMAML [154] and L2 normalization to extract language-independent causal features.

Summary. Cross-lingual and multilingual ECI fundamentally involves transferring models across different semantic contexts and syntactic patterns. However, due to significant syntactic differences in some languages, achieving semantic transfer using models with limited-scale parameters pretrained on restricted corpora is challenging. Therefore, training multilingual LLMs through semantic alignment is likely the most effective approach to address this task.

7 Assessment

7.1 Performance Assessment

We performed a comprehensive analysis and discussion of all the aforementioned ECI models, comparing them across five key aspects: effectiveness in identifying implicit causality, data annotation requirements, cross-domain generalizability, reliance on external knowledge/tools, and issues related to false positives. For early-stage ECI models, due to their similar performance characteristics, we present evaluation results by category rather than individually for each model. The results of this comparison are summarized in Tables 6 and 7⁶. In the table, "I" assesses the ability of a method to identify implicit causalities(\star : Strong ability \checkmark : Moderate ability \times : Weak ability). "A" indicates the level of annotated data required for effective performance (\times : High requirement \checkmark : Moderate requirement \star : Low requirement). "G" measures the method's ability to generalize across different topics or domains (\star : Strong generalization capability \checkmark : Moderate capability \times : Weak capability). "E" indicates the degree to which a method relies on external knowledge (\uparrow : High dependency \rightarrow : Moderate dependency \rightarrow : Moderate

⁶Note that the results presented in the table are derived from a qualitative, relative comparison, based on an analysis of both the model frameworks and their experimental results. These results are intended to serve as a reference only.

Proc. ACM Meas. Anal. Comput. Syst., Vol. 37, No. 4, Article 111. Publication date: August 2025.

Task	Te	axonomy	Model	Conference or Journal	Year	Ι	A	G	Е	F
1050	10	axonomy	Template Matching	-	-	×	*	×	-	*
		ure Pattern-	Syntactic Pattern	-	-	×	*	×	-	×
-	base	d Matching	Co-occurrence Pattern	-	-		×	×	-	×
	Machi	ine Learning-	Explicit Lexical-based	-	-	×	×	×	-	
	based Classification		Implicit Feature-based	-	-		×	×	-	×
	Dasea	Simple Encoding	-	-	-	v	×	×	-	
			Tri-CNN [18]	ACL	2016	V	×		-	V
			Ayyanar et al. [9]	INDICON	2016	v	×	√	-	Ì√
			Ponti and Korhonen [130]	LSDSem	2017	v	×	Ì√	-	Ì√∣
			BiLSTM [189]	EMNLP	2017	v	×	Ì√	-	×
			Siamese-BiLSTM [179]	ICONIP	2018	v	×	√	-	\checkmark
		Textual Information	BERT+MA [77]	EMNLP	2019	v	×	Ì√	-	√
		Enhanced Encoding	CEPN [120]	WWW	2022	v	×	×	-	×
		Emilaneeu Eneounig	RPA-GCN [32]	Information	2022	v	×	√	-	
			SemSIn [69]	ACL	2023	*	√	*	-	Ì√
			SCL [180]	CCIS	2023	\checkmark	↓ V	√	-	Ì√
			ECLEP [132]	ACL	2023	v	√	√	-	v≀
			CF-ECI [119]	ACL	2023	v	V	Ì√	-	√
	Deep Semantic		SemDI [92]	EMNLP	2024	*	V	*	-	×
	Encoding		KnowMMR [98]	IJCAI	2020		V		\rightarrow	×
	0		DSET [104]	DOCS	2023	v	ĺ√	*	\rightarrow	√
			ECIFF [41]	ICTAI	2023	v	*	√	↑	v
			ECIHS [158]	INTERSPEECH	2023	v	*	Ì√		Ì√
		External Knowledge Enhanced Encoding	KLPWE [166]	Machine Learning	2024	v	*	Ì√		√
			DFP [70]	COLING	2024	×	*	*		√
SECI			KIGP [68]	Applied Intelligence	2025		V	√	\rightarrow	↓
			Hassanzadeh et al. [61]	IJCAI	2019	V	V	V	-	V
			K-CNN [93]	ESWA	2019	v	↓ V	√	-	Ì√
			LSIN [20]	ACL	2021	v	↓ V	*	\rightarrow	Ì√∣
			BERT+MFN [5]	KSII	2022	v	↓ V	√	\rightarrow	√
			Chen and Mao [30]	ESWA	2024	×	*	*	↑	Ì√
			GCKAN [40]	IS	2024		*	√	↑	√
			C3NET [46]	KBS	2024	*	V	*	\rightarrow	J.
		L	Unified-QA [79]	EMNLP	2020		*	*	-	×
	Causal Know	wledgePre-training	CausalBERT [96]	arXiv Preprint	2021	v	*	*	-	×
			Causal-BERT [80]	arXiv Preprint	2021	v	*	*	-	×
			DPJL [146]	COLING	2022	V			-	
			GENECI [111]	ACL-SIGLEX	2022	v	↓ V	Ì√	-	Ì√
			KEPT [99]	KBS	2023	v	*	*	↑	Ì√
	Drommt h	ased Fine-Tuning	MRPO [190]	IJCNN	2023	v	√	√	-	Ì√∣
	Prompt-Da	aseu rine-runnig	RE-CECI [49]	NLPCC	2023	v	*	√	-	Ì√
			HFEPA [101]	Scientific Reports	2024	v	√	√	-	√
			GenSORL [28]	KBS	2024	v	√	*	-	√
			ICCL [24]	EMNLP	2024	v	*	√	-	Ì√
			Knowdis [204]	COLING	2020	V	*	V	↑	×
		External Knowledge-based	CauSeRL [202]	ACL-IJCNLP	2021	v	*	Ì√	↑	×
	Data Augmentation	ge based	LearnDA [203]	ACL-IJCNLP	2021	v	*	↓ V	↑	×
	- and i monitoritation		ERDAP [140]	IAJIT	2024	V	*	V	-	
		Generative Model-based	BT-ESupCL [95]	Neurocomputing	2025	v	*	Ì√	-	∣√∣
		I	F []	78		V		V	$ \begin{array}{c c} & & & \uparrow \\ & & & \downarrow \\ & & & $	

Table 6. Assessment on five aspects of SECI models, all results are relative.

No dependency). "F" assesses the extent to which a method incorrectly reports false positives (\times : Severe false positives \checkmark : Little to no false positives).

Summary. Deep semantic encoding and its' enhancement strategies are the most effective in capturing implicit causalities, but they also face challenges such as a higher risk of generating false positives and greater data requirements. In contrast, data augmentation strategies and LLM-based approaches have relatively lower data demands. External knowledge-enhanced methods exhibit stronger generalization capabilities and reduced

111:24 • Cheng et al.

Task	Taxonomy Model Conference or Journal					Α	G	Е	F
		DPLSTM [33]	ACL	2017		×		-	
	Deep Semantic Encoding	KADE [169]	AAAI	2023	*	√	*	↑	V
	Deep Semantic Encoding	SENDIR [181]	ACL	2023	*	√	\checkmark	-	ĺ√.
		DiffusECI [109]	AAAI	2024	*	V	*	-	*
		Ensemble [162]	Information	2025		√		-	√
		DCGIM [192]	IS	2021	V	V	V	-	V
		RichGCN [152]	NAACL	2021	√ I	√	v	-	×
		DocECI [102]	APWeb-WAIM	2022	√	√	v	-	×
DECI		ERGO [26]	COLING	2022	×	√	*	-	√
DECI	Event Graph Reasoning	GESI [45]	SIGIR	2022		√	\checkmark	-	↓ V
		CHEER [27]	ACL	2023	×	√	×	-	↓ V
		PPAT [105]	IJCAI	2023	*	, √	*	-	ĺ√.
		iLIF [97]	ACL	2024	*	v	*	-	*
		EHNEM [170]	CSL	2025		√	*	-	√
		CPATT [188]	KBS	2023	*	V	*	-	*
	Prompt-based Fine-Tuning	DAPrompt [172]	ACL	2023	*	√	*	-	√
		HOTECI [110]	COLING	2024	*	√	*	-	ĺ√.
		LLM-ECI [87]	EMNLP	2023	*	*	*	-	×
		KLop [185]	IEEE BigData	2024	*	*	\checkmark	1	√
		KnowQA [164]	EMNLP	2024	*	*	*	-	×
	LLM for ECI	Zhang et al. [186]	IJCNN	2024	*		\checkmark	-	√
		Wang et al. [159]	EMNLP	2024	*	*	*	-	*
		LKCER [148]	COLING	2025	*		*	-	√
		Dr. ECI [17]	COLING	2025	*	*	*	-	*
		Zhu et al. [200]	PRCV	2023	$$		*	-	√
M IC		GIMC [62]	COLING	2024		*	*	-	V
Multi-Lingual/Cross-Lingual ECI		MetaMK [160]	GAIIS	2024		√	*	-	V
		PTEKC [199]	INT J MACH LEARN CYB	2025	V	V	*	-	V

Table 7. Assessment on DECI, LLM for ECI, and Multi-Lingual/Cross-Lingual ECI models, all results are relative.

data dependency, but their effectiveness depends on the quantity and quality of the external knowledge base. Prompt-based fine-tuning methods demonstrate relatively comprehensive performance, though, as previously mentioned, they struggle with long-text processing. Event graph modeling-based approaches also show balanced performance, but their cross-domain generalization ability needs improvement. LLM-based methods excel in zero-shot settings, yet causal hallucinations lead to significant limitations due to false positives.

7.2 Experimental Evaluation

To evaluate the performance of current ECI models, we conducted comparative analyses of several state-of-theart models using four benchmark datasets: CTB [115], ESL [21], MAVEN-ERE [161], and MECI [88]. The first three datasets represent monolingual collections, whereas the final dataset constitutes a multilingual corpus. We compared the performance of individual models and conducted a comparative analysis of the performance differences among various categories of methods. Additionally, we delved into the variations in dataset annotation quality and their impact on model performance. **Due to space limitations, this section is presented in the Appendix** A.

8 Future Directions

In the previous sections, we have reviewed the recent advances in ECI. Although more and more advanced models have been introduced to enhance event representation and causal reasoning, there are still many challenges and open problems that need to be addressed. In this section, we discuss the future directions of this research area.

8.1 Causal Direction Identification

Current ECI research primarily focuses on determining the existence of causalities, often overlooking the direction of causality. However, causal direction is crucial for information extraction and knowledge reasoning, especially in constructing a comprehensive event timeline to inform analysis and decision-making [97]. Identifying causal direction requires a deeper semantic understanding and representation learning. Future research could explore directed graph-based inference methods, potentially integrating PLMs, GNNs, and causal inference techniques to enhance directional reasoning [108].

8.2 Event Causal Chain Reasoning

Identified causal relations can be linked to form causal chains, supporting decision-making and providing insights into event development. Understanding these chains is essential for tracing key events and analyzing the sequence of occurrences. However, simply concatenating causal event pairs may be inadequate due to issues like context drift and threshold effects [174]. Future research should investigate causal chain reasoning, leveraging traditional causal inference methods such as counterfactual data augmentation [78] and Structural Causal Model (SCM) [128] to build reliable causal chains.

8.3 Uncertain ECI

In real-world scenarios, causality often involves degrees of uncertainty, requiring a "confidence level" or "conditional" reasoning approach. This introduces challenges in implementing conditional and fuzzy reasoning [1] within ECI frameworks. Additionally, existing labeled datasets lack confidence information, typically providing only binary or ternary causal labels. Future efforts should focus on developing datasets that include confidence annotations, despite the complex labeling process, as these are essential for real-world applications.

8.4 Event Causality Extraction

ECI typically assumes given event mentions, but identifying relevant events in text first requires event extraction (EE) [94]. Most studies use EE algorithms to extract events and trigger words before applying ECI, which can introduce error propagation. A more effective approach may involve simultaneous event extraction and causal identification, termed Event Causality Extraction (ECE) or Event Causality Generation (ECG) [151]. ECE is more complex than ECI but offers significant potential, as event classification and argument extraction in EE help clarify semantic and logical connections between events, thus supporting ECI.

8.5 Cross-Lingual ECI

Despite gaining significant attention in recent years, multilingual ECI approaches continue to demonstrate unsatisfactory cross-lingual transfer capabilities. Current models are typically trained on monolingual datasets yet expected to perform causality identification across different target languages. Future research directions should explore transfer learning techniques like meta-learning and contrastive learning as well as developing multilingual large-scale models with more comprehensive corpora.

8.6 Multimodal ECI

In most ECI tasks, events and contextual information are derived solely from text. However, with advancements in multimodal technologies, events might originate from images or videos, with additional context provided by these sources. Leveraging multimodal data could significantly enhance causal reasoning [184] but requires entity disambiguation across modalities and alignment of semantic representations using multimodal pre-trained models. Developing multimodal ECI datasets is also crucial, potentially achieved by refining existing multimodal relation extraction datasets [197, 198].

111:26 • Cheng et al.

8.7 Explainable ECI

Explainability is vital in causal inference research. Beyond detecting causalities, understanding the mechanisms and reasoning paths behind them is essential. Current state-of-the-art methods rely heavily on "black-box" deep neural networks, which lack transparency and reduce user trust [175]. Future work should focus on developing methods that provide interpretable causal explanations, clarifying the reasoning steps and evidence supporting causal conclusions. Enhanced explainability will improve model reliability, transparency, and applicability to real-world tasks [4].

8.8 Few-Shot and Zero-Shot ECI

While some methods [17, 24, 87, 164] exhibit few-shot and zero-shot ECI capabilities, they still face the challenge of causal halluciantion and self inconsistency of LLMs. Future research could address these issues by using LLM-based data augmentation on existing labeled datasets [167] to generate diverse causal syntactic and grammatical patterns, or by converting text to semantic graph formats to constrain LLM outputs [144], thereby mitigating causal hallucination problems.

8.9 Integrating Interdisciplinary Perspectives for ECI

Human causal reasoning often relies on cognitive processes like intuitive judgments, mental models, and contextual biases, which current ECI models do not fully capture. Integrating psychology and cognitive science insights could enhance ECI by aligning models with human-like reasoning. Future research should: (1) incorporate cognitive frameworks to improve causal direction and chain reasoning [58], and (2) use psychological theories of event perception [183] to advance event extraction and multimodal ECI. Interdisciplinary datasets combining linguistic, visual, and cognitive annotations could further support models in emulating human causal inference.

8.10 Multi-relation Joint Extraction to Support ECI

Multi-relation joint extraction enhances ECI by capturing temporal, coreference, and hierarchical links alongside causal relations [27, 176]. This approach provides richer context, disambiguates causal links, and improves causal inference robustness across datasets. Joint modeling of multiple relations reduces overfitting to specific causal patterns, enhancing model generalizability. However, challenges include diverse feature requirements for different relations and balancing multiple extractors [187]. Future work should explore hybrid architectures combining relation-specific and shared models and develop multi-relation datasets like MAVEN-ERE to advance this direction.

8.11 Standard Protocol for Dataset Construction

The construction of datasets for ECI currently faces challenges due to the subjective nature of causality, leading to inconsistent annotations and varied definitions [150]. Differing interpretations among annotators create non-comparable datasets, complicating model training and evaluation. The lack of a unified causality definition causes datasets to vary between explicit causal markers and implicit or domain-specific links, hindering cross-dataset benchmarking [17]. Future efforts should establish standardized annotation guidelines for explicit and implicit causal relationships and develop a unified causality framework to enhance dataset quality and comparability. Leveraging LLMs for pre-annotation can improve efficiency and scalability [38], but human review is essential to address potential biases and misidentifications, ensuring accuracy through human-AI collaboration.

References

 Sina Akbari, Fateme Jamshidi, Ehsan Mokhtarian, Matthew J. Vowels, Jalal Etesami, and Negar Kiyavash. 2023. Causal Effect Identification in Uncertain Causal Networks. arXiv:2208.04627 [cs.LG]

- [2] Amaal Saleh Hassan Al Hashimy and Narayanan Kulathuramaiyer. 2013. Ontology enrichment with causation relations. In 2013 IEEE Conference on Systems, Process & Control (ICSPC). 186–192. https://doi.org/10.1109/SPC.2013.6735129
- [3] Khalid Al-Khatib, Yufang Hou, Henning Wachsmuth, Charles Jochim, Francesca Bonin, and Benno Stein. 2020. End-to-End Argumentation Knowledge Graph Construction. Proceedings of the AAAI Conference on Artificial Intelligence 34, 05 (April 2020), 7367–7374. Number: 05.
- [4] Sajid Ali, Tamer Abuhmed, Shaker El-Sappagh, Khan Muhammad, Jose M. Alonso-Moral, Roberto Confalonieri, Riccardo Guidotti, Javier Del Ser, Natalia Díaz-Rodríguez, and Francisco Herrera. 2023. Explainable Artificial Intelligence (XAI): What we know and what is left to attain Trustworthy Artificial Intelligence. *Information Fusion* 99 (2023), 101805.
- [5] Waqar Ali, Weiping Zuo, Rashid Ali, Ghani Rahman, Xiaochun Zuo, and Inam Ullah. 2022. Towards Improving Causality Mining using BERT with Multi-level Feature Networks. KSII Transactions on Internet and Information Systems 16, 11 (November 2022), 3230–3255.
- [6] Wajid Ali, Wanli Zuo, Wang Ying, Rahman Ali, Gohar Rahman, and Inam Ullah. 2023. Causality extraction: A comprehensive survey and new perspective. J. King Saud Univ. Comput. Inf. Sci. 35, 7 (July 2023), 25 pages.
- [7] Ron Artstein and Massimo Poesio. 2017. Inter-Coder Agreement for Computational Linguistics. Computational Linguistics 34, 4 (2017), 555–596. https://doi.org/10.1162/coli.07-034-R2
- [8] Nabiha Asghar. 2016. Automatic Extraction of Causal Relations from Natural Language Texts: A Comprehensive Survey. arXiv:1605.07895 [cs.AI]
- [9] Raja Ayyanar, George Koomullil, and Hariharan Ramasangu. 2019. Causal Relation Classification using Convolutional Neural Networks and Grammar Tags. In 2019 IEEE 16th India Council International Conference (INDICON). 1–3. https://doi.org/10.1109/INDICON47234. 2019.9028985
- [10] Iz Beltagy, Matthew E. Peters, and Arman Cohan. 2020. Longformer: The Long-Document Transformer. arXiv:2004.05150 [cs.CL]
- [11] Jonathan Berant, Vivek Srikumar, Pei-Chun Chen, Abby Vander Linden, Brittany Harding, Brad Huang, Peter Clark, and Christopher D. Manning. 2014. Modeling Biological Processes for Reading Comprehension. In Proceedings of the 2014 Conference on Empirical Methods in Natural Language Processing (EMNLP). 1499–1510.
- [12] Steven Bethard, William Corvey, Sara Klingenstein, and James H. Martin. 2008. Building a Corpus of Temporal-Causal Structure. In Proceedings of the 6th International Conference on Language Resources and Evaluation (LREC 2008). European Language Resources Association (ELRA), Marrakech, Morocco, 908–915.
- [13] Steven Bethard and James H. Martin. 2008. Learning semantic links from a corpus of parallel temporal and causal relations. In Proceedings of the 46th Annual Meeting of the Association for Computational Linguistics on Human Language Technologies: Short Papers (Columbus, Ohio) (HLT-Short '08). Association for Computational Linguistics, USA, 177–180.
- [14] Eduardo Blanco, Nuria Castell, and Dan Moldovan. 2008. Causal Relation Extraction. In Proceedings of the Sixth International Conference on Language Resources and Evaluation (LREC'08), Nicoletta Calzolari, Khalid Choukri, Bente Maegaard, Joseph Mariani, Jan Odijk, Stelios Piperidis, and Daniel Tapias (Eds.). European Language Resources Association (ELRA), Marrakech, Morocco.
- [15] Danushka Bollegala, Simon Maskell, Richard Sloane, Joanna Hajne, and Munir Pirmohamed. 2018. Causality Patterns for Detecting Adverse Drug Reactions From Social Media: Text Mining Approach. JMIR Public Health and Surveillance 4, 2 (2018).
- [16] Antoine Bosselut, Hannah Rashkin, Maarten Sap, Chaitanya Malaviya, Asli Celikyilmaz, and Yejin Choi. 2019. COMET: Commonsense Transformers for Automatic Knowledge Graph Construction. In Proceedings of the 57th Annual Meeting of the Association for Computational Linguistics. 4762–4779.
- [17] Ruichu Cai, Shengyin Yu, Jiahao Zhang, Wei Chen, Boyan Xu, and Keli Zhang. 2025. Dr.ECI: Infusing Large Language Models with Causal Knowledge for Decomposed Reasoning in Event Causality Identification. In *Proceedings of the 31st International Conference* on Computational Linguistics, Owen Rambow, Leo Wanner, Marianna Apidianaki, Hend Al-Khalifa, Barbara Di Eugenio, and Steven Schockaert (Eds.). Association for Computational Linguistics, Abu Dhabi, UAE, 9346–9375.
- [18] Rui Cai, Xiaodong Zhang, and Houfeng Wang. 2016. Bidirectional Recurrent Convolutional Neural Network for Relation Classification. In Proceedings of the 54th Annual Meeting of the Association for Computational Linguistics (Volume 1: Long Papers). 756–765.
- [19] Lang Cao, Shihua Zhang, and Juxing Chen. 2021. CBCP: A Method of Causality Extraction from Unstructured Financial Text. In Proceedings of the 2021 5th International Conference on Natural Language Processing and Information Retrieval (NLPIR '21). ACM, New York, NY, USA, 135–140.
- [20] Pengfei Cao, Xinyu Zuo, Yubo Chen, Kang Liu, Jun Zhao, Yuguang Chen, and Weihua Peng. 2021. Knowledge-Enriched Event Causality Identification via Latent Structure Induction Networks. In Proceedings of the 59th Annual Meeting of the Association for Computational Linguistics and the 11th International Joint Conference on Natural Language Processing (Volume 1: Long Papers). 4862–4872.
- [21] Tommaso Caselli and Piek Vossen. 2017. The Event StoryLine Corpus: A New Benchmark for Causal and Temporal Relation Extraction. In Proceedings of the Events and Stories in the News Workshop. 77–86.
- [22] Syin Chan, Yun Niu, Alyssa Ang, and Christopher S. G. Khoo. 1999. A method for extracting causal knowledge from textual databases. Singapore Journal of Library & Information Management (1999), 48–63.
- [23] Du-Seong Chang and Key-Sun Choi. 2005. Causal Relation Extraction Using Cue Phrase and Lexical Pair Probabilities. In Natural Language Processing – IJCNLP 2004, Keh-Yih Su, Jun'ichi Tsujii, Jong-Hyeok Lee, and Oi Yee Kwong (Eds.). Springer Berlin Heidelberg,

111:28 • Cheng et al.

Berlin, Heidelberg, 61-70.

- [24] Liang Chao, Wei Xiang, and Bang Wang. 2024. In-context Contrastive Learning for Event Causality Identification. In Proceedings of the 2024 Conference on Empirical Methods in Natural Language Processing, Yaser Al-Onaizan, Mohit Bansal, and Yun-Nung Chen (Eds.). Association for Computational Linguistics, Miami, Florida, USA, 868–881.
- [25] Dian Chen, Yixuan Cao, and Ping Luo. 2020. Pairwise Causality Structure: Towards Nested Causality Mining on Financial Statements. In Natural Language Processing and Chinese Computing (NLPCC 2020) (Lecture Notes in Artificial Intelligence, Vol. 12430). Springer, 725–737. First Online: 02 October 2020.
- [26] Meiqi Chen, Yixin Cao, Kunquan Deng, Mukai Li, Kun Wang, Jing Shao, and Yan Zhang. 2022. ERGO: Event Relational Graph Transformer for Document-level Event Causality Identification. In Proceedings of the 29th International Conference on Computational Linguistics. 2118–2128.
- [27] Meiqi Chen, Yixin Cao, Yan Zhang, and Zhiwei Liu. 2023. CHEER: Centrality-aware High-order Event Reasoning Network for Document-level Event Causality Identification. In Proceedings of the 61st Annual Meeting of the Association for Computational Linguistics (Volume 1: Long Papers). 10804–10816.
- [28] Mingliang Chen, Wenzhong Yang, Fuyuan Wei, Qicai Dai, Mingjie Qiu, Chenghao Fu, and Mo Sha. 2024. Event causality identification via structure optimization and reinforcement learning. *Knowledge-Based Systems* 284 (Jan. 2024), 111256.
- [29] Pei Chen, Kang Liu, Yubo Chen, Taifeng Wang, and Jun Zhao. 2021. Probing into the Root: A Dataset for Reason Extraction of Structural Events from Financial Documents. In Proceedings of the 16th Conference of the European Chapter of the Association for Computational Linguistics: Main Volume. 2042–2048.
- [30] Siyuan Chen and Kezhi Mao. 2024. Explicit and implicit knowledge-enhanced model for event causality identification. Expert Systems with Applications 238 (March 2024), 122039.
- [31] Victor Zitian Chen, J. Felipe Montano-Campos, and Wlodek Zadrozny. 2020. Causal Knowledge Extraction from Scholarly Papers in Social Sciences. arXiv preprint arXiv:2006.08904 (June 2020). arXiv:2006.08904 [cs.CL] Submitted on 16 June 2020, 03:37:40 UTC (v1), 404 KB.
- [32] Yang Chen, Weibing Wan, Jimi Hu, Yuxuan Wang, and Bo Huang. 2022. Complex Causal Extraction of Fusion of Entity Location Sensing and Graph Attention Networks. *Information* 13, 8 (2022). https://doi.org/10.3390/info13080364
- [33] Fei Cheng and Yusuke Miyao. 2017. Classifying Temporal Relations by Bidirectional LSTM over Dependency Paths. In Proceedings of the 55th Annual Meeting of the Association for Computational Linguistics (Volume 2: Short Papers). 1–6.
- [34] Prafulla Kumar Choubey and Ruihong Huang. 2017. A Sequential Model for Classifying Temporal Relations between Intra-Sentence Events. In Proceedings of the 2017 Conference on Empirical Methods in Natural Language Processing. 1796–1802.
- [35] Cynthia Cockburn. 2010. Gender Relations as Causal in Militarization and War. International Feminist Journal of Politics 12, 2 (2010), 139–157.
- [36] Alexis Conneau, Kartikay Khandelwal, Naman Goyal, Vishrav Chaudhary, Guillaume Wenzek, Francisco Guzmán, Edouard Grave, Myle Ott, Luke Zettlemoyer, and Veselin Stoyanov. 2020. Unsupervised Cross-lingual Representation Learning at Scale. In *Proceedings* of the 58th Annual Meeting of the Association for Computational Linguistics, Dan Jurafsky, Joyce Chai, Natalie Schluter, and Joel Tetreault (Eds.). Association for Computational Linguistics, Online, 8440–8451.
- [37] Shiyao Cui, Jiawei Sheng, Xin Cong, Quangang Li, Tingwen Liu, and Jinqiao Shi. 2022. Event Causality Extraction with Event Argument Correlations. In Proceedings of the 29th International Conference on Computational Linguistics. 2300–2312.
- [38] John Dagdelen, Alexander Dunn, Sanghoon Lee, Nicholas Walker, Andrew S. Rosen, Gerbrand Ceder, Kristin A. Persson, and Anubhav Jain. 2024. Structured information extraction from scientific text with large language models. *Nature Communications* 15 (2024), 1418.
- [39] Jacob Devlin, Ming-Wei Chang, Kenton Lee, and Kristina Toutanova. 2019. BERT: Pre-training of Deep Bidirectional Transformers for Language Understanding. In Proceedings of the 2019 Conference of the North American Chapter of the Association for Computational Linguistics: Human Language Technologies, Volume 1 (Long and Short Papers). 4171–4186.
- [40] Ling Ding, Jianting Chen, Peng Du, and Yang Xiang. 2024. Event causality identification via graph contrast-based knowledge augmented networks. *Information Sciences* 656 (Jan. 2024), 119905.
- [41] Silong Ding, Yingchi Mao, Yong Cheng, Tianfu Pang, Lijuan Shen, and Rongzhi Qi. 2023. ECIFF: Event Causality Identification based on Feature Fusion. In 2023 IEEE 35th International Conference on Tools with Artificial Intelligence (ICTAI). 646–653.
- [42] Quang Do, Yee Seng Chan, and Dan Roth. 2011. Minimally Supervised Event Causality Identification. In Proceedings of the 2011 Conference on Empirical Methods in Natural Language Processing. 294–303.
- [43] Son Doan, Elly W. Yang, Sameer S. Tilak, Peter W. Li, Daniel S. Zisook, and Manabu Torii. 2019. Extracting health-related causality from twitter messages using natural language processing. BMC Medical Informatics and Decision Making 19 (2019), 79.
- [44] Jesse Dunietz, Lori Levin, and Jaime Carbonell. 2017. The BECauSE Corpus 2.0: Annotating Causality and Overlapping Relations. In Proceedings of the 11th Linguistic Annotation Workshop. 95–104.
- [45] Chuang Fan, Daoxing Liu, Libo Qin, Yue Zhang, and Ruifeng Xu. 2022. Towards Event-level Causal Relation Identification. In Proceedings of the 45th International ACM SIGIR Conference on Research and Development in Information Retrieval (Madrid, Spain). 1828–1833.

- [46] Jinglong Gao, Xiao Ding, Zhongyang Li, Ting Liu, and Bing Qin. 2024. Event Causality Identification via Competitive-Cooperative Cognition Networks. *Knowledge-Based Systems* 300 (Sept. 2024), 112139.
- [47] Jinglong Gao, Xiao Ding, Bing Qin, and Ting Liu. 2023. Is ChatGPT a Good Causal Reasoner? A Comprehensive Evaluation. In Findings of the Association for Computational Linguistics: EMNLP 2023. 11111–11126.
- [48] Lei Gao, Prafulla Kumar Choubey, and Ruihong Huang. 2019. Modeling Document-level Causal Structures for Event Causal Relation Identification. In Proceedings of the 2019 Conference of the North American Chapter of the Association for Computational Linguistics: Human Language Technologies, Volume 1 (Long and Short Papers). 1808–1817.
- [49] Yumiao Gao, Yizhi Ren, Jiawei Rao, Zuohua Chen, Qisen Xi, Haoda Wang, Dong Wang, and Lifeng Yuan. 2023. Chinese Event Causality Identification Based on Retrieval Enhancement. In *Natural Language Processing and Chinese Computing*. 159–170.
- [50] Rohit Girdhar and Deva Ramanan. 2020. CATER: A diagnostic dataset for Compositional Actions & TEmporal Reasoning. In International Conference on Learning Representations.
- [51] Roxana Girju. 2003. Automatic Detection of Causal Relations for Question Answering. In Proceedings of the ACL 2003 Workshop on Multilingual Summarization and Question Answering. Association for Computational Linguistics, Sapporo, Japan, 76–83.
- [52] R. Girju, B. Beamer, A. Rozovskaya, A. Fister, and S. Bhat. 2010. A knowledge-rich approach to identifying semantic relations between nominals. *Information Processing & Management* 46, 5 (2010), 589–610.
- [53] Roxana Girju and Dan I. Moldovan. 2002. Text Mining for Causal Relations. In Proceedings of the Fifteenth International Florida Artificial Intelligence Research Society Conference. 360–364.
- [54] Roxana Girju, Preslav Nakov, Vivi Nastase, Stan Szpakowicz, Peter Turney, and Deniz Yuret. 2007. SemEval-2007 Task 04: Classification of Semantic Relations between Nominals. In Proceedings of the Fourth International Workshop on Semantic Evaluations (SemEval-2007). 13–18.
- [55] Seethalakshmi Gopalakrishnan, Luciana Garbayo, and Wlodek Zadrozny. 2024. Causality extraction from medical text using Large Language Models (LLMs). arXiv:2407.10020 [cs.CL]
- [56] Albert Gu and Tri Dao. 2024. Mamba: Linear-Time Sequence Modeling with Selective State Spaces. In First Conference on Language Modeling.
- [57] Saiping Guan, Xueqi Cheng, Long Bai, Fujun Zhang, Zixuan Li, Yutao Zeng, Xiaolong Jin, and Jiafeng Guo. 2023. What is Event Knowledge Graph: A Survey. IEEE Transactions on Knowledge and Data Engineering 35, 7 (2023), 7569–7589.
- [58] Anthony GX-Chen, Dongyan Lin, Mandana Samiei, Doina Precup, Blake A. Richards, Rob Fergus, and Kenneth Marino. 2025. Language Agents Mirror Human Causal Reasoning Biases. How Can We Help Them Think Like Scientists? arXiv:2505.09614 [cs.AI]
- [59] William L. Hamilton, Rex Ying, and Jure Leskovec. 2017. Inductive representation learning on large graphs. In Proceedings of the 31st International Conference on Neural Information Processing Systems (Long Beach, California, USA). 1025–1035.
- [60] Chikara Hashimoto. 2019. Weakly Supervised Multilingual Causality Extraction from Wikipedia. In Proceedings of the 2019 Conference on Empirical Methods in Natural Language Processing and the 9th International Joint Conference on Natural Language Processing (EMNLP-IJCNLP). 2988–2999.
- [61] Oktie Hassanzadeh, Debarun Bhattacharjya, Mark Feblowitz, Kavitha Srinivas, Michael Perrone, Shirin Sohrabi, and Michael Katz. 2019. Answering Binary Causal Questions Through Large-Scale Text Mining: An Evaluation Using Cause-Effect Pairs from Human Experts. In Proceedings of the 28th International Joint Conference on Artificial Intelligence (IJCAI-19). International Joint Conferences on Artificial Intelligence Organization, Macao, China, 5003–5009.
- [62] Zhitao He, Pengfei Cao, Zhuoran Jin, Yubo Chen, Kang Liu, Zhiqiang Zhang, Mengshu Sun, and Jun Zhao. 2024. Zero-Shot Cross-Lingual Document-Level Event Causality Identification with Heterogeneous Graph Contrastive Transfer Learning. In Proceedings of the 2024 Joint International Conference on Computational Linguistics, Language Resources and Evaluation (LREC-COLING 2024). 17833–17850.
- [63] Stefan Heindorf, Yan Scholten, Henning Wachsmuth, Axel-Cyrille Ngonga Ngomo, and Martin Potthast. 2020. CauseNet: Towards a Causality Graph Extracted from the Web. In Proceedings of the 29th ACM International Conference on Information & Knowledge Management (Virtual Event, Ireland). 3023–3030.
- [64] Iris Hendrickx, Su Nam Kim, Zornitsa Kozareva, Preslav Nakov, Diarmuid Ó Séaghdha, Sebastian Padó, Marco Pennacchiotti, Lorenza Romano, and Stan Szpakowicz. 2010. SemEval-2010 Task 8: Multi-Way Classification of Semantic Relations between Pairs of Nominals. In Proceedings of the 5th International Workshop on Semantic Evaluation. 33–38.
- [65] Christopher Hidey and Kathy McKeown. 2016. Identifying Causal Relations Using Parallel Wikipedia Articles. In Proceedings of the 54th Annual Meeting of the Association for Computational Linguistics (Volume 1: Long Papers), Katrin Erk and Noah A. Smith (Eds.). Association for Computational Linguistics, Berlin, Germany, 1424–1433.
- [66] Sepp Hochreiter and Jürgen Schmidhuber. 1997. Long Short-Term Memory. Neural Computation 9, 8 (1997), 1735–1780.
- [67] Jerrold Soh Tsin Howe. 2021. Causal Inference with Legal Texts. MIT Computational Law Report (dec 7 2021). https://law.mit.edu/pub/causalinferencewithlegaltexts.
- [68] Rong Hu, Jun Li, Hongyu Liu, et al. 2025. Knowledge interaction graph guided prompting for event causality identification. Applied Intelligence 55 (2025), 159.

- 111:30 Cheng et al.
- [69] Zhilei Hu, Zixuan Li, Xiaolong Jin, Long Bai, Saiping Guan, Jiafeng Guo, and Xueqi Cheng. 2023. Semantic Structure Enhanced Event Causality Identification. In Proceedings of the 61st Annual Meeting of the Association for Computational Linguistics (Volume 1: Long Papers). 10901–10913.
- [70] Peixin Huang, Xiang Zhao, Minghao Hu, Zhen Tan, and Weidong Xiao. 2024. Distill, Fuse, Pre-train: Towards Effective Event Causality Identification with Commonsense-Aware Pre-trained Model. In Proceedings of the 2024 Joint International Conference on Computational Linguistics, Language Resources and Evaluation (LREC-COLING 2024). 5029–5040.
- [71] Musarrat Hussain, Fahad Ahmed Satti, Jamil Hussain, Taqdir Ali, Syed Imran Ali, Hafiz Syed Muhammad Bilal, Gwang Hoon Park, Sungyoung Lee, and TaeChoong Chung. 2021. A practical approach towards causality mining in clinical text using active transfer learning. *Journal of Biomedical Informatics* 123 (November 2021), 103932. https://doi.org/10.1016/j.jbi.2021.103932
- [72] Hiroshi Ishii, Qiang Ma, and Masatoshi Yoshikawa. 2010. Causal Network Construction to Support Understanding of News. In 2010 43rd Hawaii International Conference on System Sciences. 1–10.
- [73] Hiroshi Ishii, Qiang Ma, and Masatoshi Yoshikawa. 2012. Incremental Construction of Causal Network from News Articles. Journal of Information Processing 20, 1 (2012), 207–215. Publisher: Information Processing Society of Japan.
- [74] Ashwin Ittoo and Gosse Bouma. 2011. Extracting explicit and implicit causal relations from sparse, domain-specific texts. In Proceedings of the 16th International Conference on Natural Language Processing and Information Systems (Alicante, Spain). 52–63.
- [75] Ashwin Ittoo and Gosse Bouma. 2013. Editorial: Minimally-supervised learning of domain-specific causal relations using an open-domain corpus as knowledge base. Data Knowl. Eng. 88 (Nov. 2013), 142–163.
- [76] M. Ahsanul Kabir, AlJohara Almulhim, Xiao Luo, and Mohammad Al Hasan. 2022. Informative Causality Extraction from Medical Literature via Dependency-Tree–Based Patterns. *Journal of Healthcare Informatics Research* 6 (2022), 295–316.
- [77] Kazuma Kadowaki, Ryu Iida, Kentaro Torisawa, Jong-Hoon Oh, and Julien Kloetzer. 2019. Event Causality Recognition Exploiting Multiple Annotators' Judgments and Background Knowledge. In Proceedings of the 2019 Conference on Empirical Methods in Natural Language Processing and the 9th International Joint Conference on Natural Language Processing (EMNLP-IJCNLP). 5816–5822.
- [78] Divyansh Kaushik, Eduard Hovy, and Zachary Lipton. 2020. Learning The Difference That Makes A Difference With Counterfactually-Augmented Data. In International Conference on Learning Representations. https://openreview.net/forum?id=Sklgs0NFvr
- [79] Daniel Khashabi, Yeganeh Kordi, and Hannaneh Hajishirzi. 2022. UnifiedQA-v2: Stronger Generalization via Broader Cross-Format Training. arXiv:2202.12359 [cs.CL]
- [80] Vivek Khetan, Roshni Ramnani, Mayuresh Anand, Shubhashis Sengupta, and Andrew E. Fano. 2021. Causal BERT : Language models for causality detection between events expressed in text. arXiv:2012.05453 [cs.CL]
- [81] Christopher Khoo, Syin Chan, and Yun Niu. 2002. The Many Facets of the Cause-Effect Relation. In The Semantics of Relationships: An Interdisciplinary Perspective. 51–70.
- [82] Christopher S. G. Khoo, Syin Chan, and Yun Niu. 2000. Extracting Causal Knowledge from a Medical Database Using Graphical Patterns. In Proceedings of the 38th Annual Meeting of the Association for Computational Linguistics. 336–343.
- [83] CHRISTOPHER S. G. KHOO, JAKLIN KORNFILT, ROBERT N. ODDY, and SUNG HYON MYAENG. 1998. Automatic Extraction of Cause-Effect Information from Newspaper Text Without Knowledge-based Inferencing. *Literary and Linguistic Computing* 13, 4 (12 1998), 177–186. arXiv:https://academic.oup.com/dsh/article-pdf/13/4/177/10888761/177.pdf
- [84] Thomas N. Kipf and Max Welling. 2017. Semi-Supervised Classification with Graph Convolutional Networks. arXiv:1609.02907.
- [85] Karin Kipper Schuler, Anna Korhonen, and Susan Brown. 2009. VerbNet overview, extensions, mappings and applications. In Proceedings of Human Language Technologies: The 2009 Annual Conference of the North American Chapter of the Association for Computational Linguistics, Companion Volume: Tutorial Abstracts. 13–14.
- [86] Alex Krizhevsky, Ilya Sutskever, and Geoffrey E. Hinton. 2017. ImageNet classification with deep convolutional neural networks. Commun. ACM 60, 6 (May 2017), 84–90.
- [87] Emre Kıcıman, Robert Ness, Amit Sharma, and Chenhao Tan. 2024. Causal Reasoning and Large Language Models: Opening a New Frontier for Causality. arXiv:2305.00050 [cs.AI]
- [88] Viet Dac Lai, Amir Pouran Ben Veyseh, Minh Van Nguyen, Franck Dernoncourt, and Thien Huu Nguyen. 2022. MECI: A Multilingual Dataset for Event Causality Identification. In Proceedings of the 29th International Conference on Computational Linguistics. 2346–2356.
- [89] Colin Lea, Michael D. Flynn, René Vidal, Austin Reiter, and Gregory D. Hager. 2017. Temporal Convolutional Networks for Action Segmentation and Detection. In 2017 IEEE Conference on Computer Vision and Pattern Recognition (CVPR). 1003–1012. https://doi.org/ 10.1109/CVPR.2017.113
- [90] Alexandru Lecu, Adrian Groza, and Lezan Hawizy. 2024. Using LLMs and ontologies to extract causal relationships from medical abstracts. Procedia Computer Science 244 (2024), 443–452. 6th International Conference on AI in Computational Linguistics.
- [91] Lei Lei, Xuguang Ren, Nigel Franciscus, Junhu Wang, and Bela Stantic. 2019. Event Prediction Based on Causality Reasoning. In Intelligent Information and Database Systems (ACIIDS 2019) (Lecture Notes in Artificial Intelligence, Vol. 11431). 165–176.
- [92] Haoran Li, Qiang Gao, Hongmei Wu, and Li Huang. 2024. Advancing Event Causality Identification via Heuristic Semantic Dependency Inquiry Network. In Proceedings of the 2024 Conference on Empirical Methods in Natural Language Processing, Yaser Al-Onaizan, Mohit Bansal, and Yun-Nung Chen (Eds.). Association for Computational Linguistics, Miami, Florida, USA, 1467–1478.

- [93] Pengfei Li and Kezhi Mao. 2019. Knowledge-oriented convolutional neural network for causal relation extraction from natural language texts. Expert Systems with Applications 115 (2019), 512–523.
- [94] Qian Li, Jianxin Li, Jiawei Sheng, Shiyao Cui, Jia Wu, Yiming Hei, Hao Peng, Shu Guo, Lihong Wang, Amin Beheshti, and Philip S. Yu. 2024. A Survey on Deep Learning Event Extraction: Approaches and Applications. *IEEE Transactions on Neural Networks and Learning Systems* 35, 5 (2024), 6301–6321.
- [95] Shunhang Li, Gang Zhou, Jing Chen, Yepeng Sun, Ningbo Huang, and Sisi Peng. 2025. Event-level supervised contrastive learning with back-translation augmentation for event causality identification. *Neurocomputing* 621 (2025), 129232.
- [96] Zhongyang Li, Xiao Ding, Kuo Liao, Bing Qin, and Ting Liu. 2021. CausalBERT: Injecting Causal Knowledge Into Pre-trained Models with Minimal Supervision. arXiv:2107.09852 [cs.CL]
- [97] Cheng Liu, Wei Xiang, and Bang Wang. 2024. Identifying while Learning for Document Event Causality Identification. In Proceedings of the 62nd Annual Meeting of the Association for Computational Linguistics (Volume 1: Long Papers). 3815–3827.
- [98] Jian Liu, Yubo Chen, and Jun Zhao. 2021. Knowledge enhanced event causality identification with mention masking generalizations. In Proceedings of the Twenty-Ninth International Joint Conference on Artificial Intelligence (Yokohama, Yokohama, Japan). Article 499, 7 pages.
- [99] Jintao Liu, Zequn Zhang, Zhi Guo, Li Jin, Xiaoyu Li, Kaiwen Wei, and Xian Sun. 2023. KEPT: Knowledge Enhanced Prompt Tuning for event causality identification. *Knowledge-Based Systems* 259 (Jan. 2023), 110064.
- [100] Kang Liu, Yubo Chen, Jian Liu, Xinyu Zuo, and Jun Zhao. 2020. Extracting Events and Their Relations from Texts: A Survey on Recent Research Progress and Challenges. AI Open 1 (2020), 22–39.
- [101] Xin Liu, Wei Yang, Fei Wei, et al. 2024. Semantic aware enhanced event causality identification. Scientific Reports 14 (2024), 32078.
- [102] Yang Liu, Xiaoxia Jiang, Wenzheng Zhao, Weiyi Ge, and Wei Hu. 2023. Dual Graph Convolutional Networks for Document-Level Event Causality Identification. In Web and Big Data. 114–128.
- [103] Ya Liu, Jiachen Tian, Lan Zhang, Yibo Feng, and Hong Fang. 2021. A Survey on Event Relation Identification. In Knowledge Graph and Semantic Computing: Knowledge Graph and Cognitive Intelligence. 173–184.
- [104] Ying Liu, Zhe Xue, Yawen Li, Xu Shao, Yu Zang, and Junjiang Wu. 2023. Dual Semantic Enhanced Event Causality Identification with Derivative Temporal Prompt. In 2023 5th International Conference on Data-driven Optimization of Complex Systems (DOCS). 1–8.
- [105] Zhenyu Liu, Baotian Hu, Zhenran Xu, and Min Zhang. 2023. PPAT: Progressive Graph Pairwise Attention Network for Event Causality Identification. In Proceedings of the Thirty-Second International Joint Conference on Artificial Intelligence, IJCAI 2023, 19th-25th August 2023, Macao, SAR, China. ijcai.org, 5150–5158.
- [106] Hongyuan Lu and Wai Lam. 2023. PCC: Paraphrasing with Bottom-k Sampling and Cyclic Learning for Curriculum Data Augmentation. In Proceedings of the 17th Conference of the European Chapter of the Association for Computational Linguistics, Andreas Vlachos and Isabelle Augenstein (Eds.). Association for Computational Linguistics, Dubrovnik, Croatia, 68–82.
- [107] Zhiyi Luo, Yuchen Sha, Kenny Q. Zhu, Seung-won Hwang, and Zhongyuan Wang. 2016. Commonsense causal reasoning between short texts. In Proceedings of the Fifteenth International Conference on Principles of Knowledge Representation and Reasoning (Cape Town, South Africa) (KR'16). AAAI Press, 421–430.
- [108] Arun S. Maiya. 2022. CausalNLP: A Practical Toolkit for Causal Inference with Text. arXiv:2106.08043 [cs.CL]
- [109] Hieu Man, Franck Dernoncourt, and Thien Huu Nguyen. 2024. Mastering Context-to-Label Representation Transformation for Event Causality Identification with Diffusion Models. Proceedings of the AAAI Conference on Artificial Intelligence 38, 17 (March 2024), 18760–18768. Number: 17.
- [110] Hieu Man, Chien Van Nguyen, Nghia Trung Ngo, Linh Ngo, Franck Dernoncourt, and Thien Huu Nguyen. 2024. Hierarchical Selection of Important Context for Generative Event Causality Identification with Optimal Transports. In Proceedings of the 2024 Joint International Conference on Computational Linguistics, Language Resources and Evaluation (LREC-COLING 2024). 8122–8132.
- [111] Hieu Man, Minh Nguyen, and Thien Nguyen. 2022. Event Causality Identification via Generation of Important Context Words. In Proceedings of the 11th Joint Conference on Lexical and Computational Semantics. 323–330.
- [112] Tomas Mikolov, Kai Chen, G.s Corrado, and Jeffrey Dean. 2013. Efficient Estimation of Word Representations in Vector Space. Proceedings of Workshop at ICLR 2013 (01 2013).
- [113] George A. Miller. 1995. WordNet: a lexical database for English. Commun. ACM 38, 11 (Nov. 1995), 39-41.
- [114] Paramita Mirza. 2014. Extracting Temporal and Causal Relations between Events. In Proceedings of the ACL 2014 Student Research Workshop. 10–17.
- [115] Paramita Mirza, Rachele Sprugnoli, Sara Tonelli, and Manuela Speranza. 2014. Annotating Causality in the TempEval-3 Corpus. In Proceedings of the EACL 2014 Workshop on Computational Approaches to Causality in Language (CAtoCL). 10–19.
- [116] Paramita Mirza and Sara Tonelli. 2014. An Analysis of Causality between Events and its Relation to Temporal Information. In Proceedings of COLING 2014, the 25th International Conference on Computational Linguistics: Technical Papers. 2097–2106.
- [117] Paramita Mirza and Sara Tonelli. 2016. CATENA: CAusal and TEmporal relation extraction from NAtural language texts. In Proceedings of COLING 2016, the 26th International Conference on Computational Linguistics: Technical Papers. 64–75.

- 111:32 Cheng et al.
- [118] Nasrin Mostafazadeh, Nathanael Chambers, Xiaodong He, Devi Parikh, Dhruv Batra, Lucy Vanderwende, Pushmeet Kohli, and James Allen. 2016. A Corpus and Cloze Evaluation for Deeper Understanding of Commonsense Stories. In Proceedings of the 2016 Conference of the North American Chapter of the Association for Computational Linguistics: Human Language Technologies. 839–849.
- [119] Feiteng Mu and Wenjie Li. 2023. Enhancing Event Causality Identification with Counterfactual Reasoning. In Proceedings of the 61st Annual Meeting of the Association for Computational Linguistics (Volume 2: Short Papers). 967–975.
- [120] Tapas Nayak, Soumya Sharma, Yash Butala, Koustuv Dasgupta, Pawan Goyal, and Niloy Ganguly. 2022. A Generative Approach for Financial Causality Extraction. In *Companion Proceedings of the Web Conference 2022* (Virtual Event, Lyon, France) (WWW '22). Association for Computing Machinery, New York, NY, USA, 576–578.
- [121] Qiang Ning, Zhili Feng, Hao Wu, and Dan Roth. 2018. Joint Reasoning for Temporal and Causal Relations. In Proceedings of the 56th Annual Meeting of the Association for Computational Linguistics (Volume 1: Long Papers), Iryna Gurevych and Yusuke Miyao (Eds.). Association for Computational Linguistics, Melbourne, Australia, 2278–2288.
- [122] Rasoul Norouzi, Bennett Kleinberg, Jeroen K. Vermunt, and Caspar J. van Lissa. 2025. Capturing causal claims: A fine-tuned text mining model for extracting causal sentences from social science papers. *Research Synthesis Methods* 16, 1 (2025), 139–156. https: //doi.org/10.1017/rsm.2024.13
- [123] Tim O'Gorman, Kristin Wright-Bettner, and Martha Palmer. 2016. Richer Event Description: Integrating event coreference with temporal, causal and bridging annotation. In Proceedings of the 2nd Workshop on Computing News Storylines (CNS 2016). 47–56.
- [124] Tim O'Gorman, Kristin Wright-Bettner, and Martha Palmer. 2016. Richer Event Description: Integrating event coreference with temporal, causal and bridging annotation. In Proceedings of the 2nd Workshop on Computing News Storylines (CNS 2016). 47–56.
- [125] Jong-Hoon Oh, Kentaro Torisawa, Chikara Hashimoto, Ryu Iida, Masahiro Tanaka, and Julien Kloetzer. 2016. A semi-supervised learning approach to why-question answering. In *Proceedings of the Thirtieth AAAI Conference on Artificial Intelligence* (Phoenix, Arizona). 3022–3029.
- [126] Rainer Osswald and Robert D. Van Valin. 2014. FrameNet, Frame Structure, and the Syntax-Semantics Interface. In Frames and Concept Types: Applications in Language and Philosophy. 125–156.
- [127] Partha Pakray and Alexander Gelbukh. 2014. An Open-Domain Cause-Effect Relation Detection from Paired Nominals. In Nature-Inspired Computation and Machine Learning, Alexander Gelbukh, Félix Castro Espinoza, and Sofía N. Galicia-Haro (Eds.). Springer International Publishing, Cham, 263–271.
- [128] Judea Pearl. 2009. Causality: Models, Reasoning, and Inference (2 ed.). Cambridge University Press, Cambridge. https://doi.org/10.1017/ CBO9780511803161
- [129] Jeffrey Pennington, Richard Socher, and Christopher Manning. 2014. GloVe: Global Vectors for Word Representation. In Proceedings of the 2014 Conference on Empirical Methods in Natural Language Processing (EMNLP). 1532–1543.
- [130] Edoardo Maria Ponti and Anna Korhonen. 2017. Event-Related Features in Feedforward Neural Networks Contribute to Identifying Causal Relations in Discourse. In Proceedings of the 2nd Workshop on Linking Models of Lexical, Sentential and Discourse-level Semantics, Michael Roth, Nasrin Mostafazadeh, Nathanael Chambers, and Annie Louis (Eds.). Association for Computational Linguistics, Valencia, Spain, 25–30.
- [131] Rashmi Prasad, Eleni Miltsakaki, Nikhil Dinesh, Alan Lee, Aravind K. Joshi, Livio Robaldo, and Bonnie L. Webber. 2007. The Penn Discourse Treebank 2.0 Annotation Manual.
- [132] Ruili Pu, Yang Li, Suge Wang, Deyu Li, Jianxing Zheng, and Jian Liao. 2023. Enhancing Event Causality Identification with Event Causal Label and Event Pair Interaction Graph. In Findings of the Association for Computational Linguistics: ACL 2023. 10314–10322.
- [133] Jiangnan Qiu, Liwei Xu, Jie Zhai, and Ling Luo. 2017. Extracting Causal Relations from Emergency Cases Based on Conditional Random Fields. Procedia Computer Science 112 (2017), 1623–1632. Knowledge-Based and Intelligent Information & Engineering Systems: Proceedings of the 21st International Conference, KES-20176-8 September 2017, Marseille, France.
- [134] Kira Radinsky, Sagie Davidovich, and Shaul Markovitch. 2012. Learning causality for news events prediction. In Proceedings of the 21st International Conference on World Wide Web (Lyon, France) (WWW '12). Association for Computing Machinery, New York, NY, USA, 909–918.
- [135] Colin Raffel, Noam Shazeer, Adam Roberts, Katherine Lee, Sharan Narang, Michael Matena, Yanqi Zhou, Wei Li, and Peter J. Liu. 2020. Exploring the limits of transfer learning with a unified text-to-text transformer. J. Mach. Learn. Res. 21, 1, Article 140 (Jan. 2020), 67 pages.
- [136] Ines Rehbein and Josef Ruppenhofer. 2017. Catching the Common Cause: Extraction and Annotation of Causal Relations and their Participants. In *Proceedings of the 11th Linguistic Annotation Workshop*, Nathan Schneider and Nianwen Xue (Eds.). Association for Computational Linguistics, Valencia, Spain, 105–114.
- [137] Mehwish Riaz and Roxana Girju. 2014. Recognizing Causality in Verb-Noun Pairs via Noun and Verb Semantics. In Proceedings of the EACL 2014 Workshop on Computational Approaches to Causality in Language (CAtoCL), Oleksandr Kolomiyets, Marie-Francine Moens, Martha Palmer, James Pustejovsky, and Steven Bethard (Eds.). Association for Computational Linguistics, Gothenburg, Sweden, 48–57.
- [138] Bryan Rink, Cosmin Adrian Bejan, and Sanda Harabagiu. 2010. Learning Textual Graph Patterns to Detect Causal Event Relations. In Proceedings of the 23rd International Florida Artificial Intelligence Research Society Conference (FLAIRS-23) (Daytona Beach, Florida, USA)

A Survey of Event Causality Identification: Taxonomy, Challenges, Assessment, and Prospects • 111:33

(FLAIRS '10). AAAI Press.

- [139] Bryan Rink and Sanda Harabagiu. 2010. UTD: Classifying Semantic Relations by Combining Lexical and Semantic Resources. In Proceedings of the 5th International Workshop on Semantic Evaluation, Katrin Erk and Carlo Strapparava (Eds.). Association for Computational Linguistics, Uppsala, Sweden, 256–259.
- [140] Wentao Yu Ruijuan Hu, Haiyan Liu. 2024. ERDAP: A Novel Method of Event Relation Data Augmentation Based on Relation Prediction. The International Arab Journal of Information Technology (IAJIT) 21, 01 (2024), 67–74. https://doi.org/10.34028/iajit/21/1/6
- [141] Hiroki Sakaji and Kiyoshi Izumi. 2023. Financial Causality Extraction Based on Universal Dependencies and Clue Expressions. New Gen. Comput. 41, 4 (Oct. 2023), 839–857.
- [142] Hiroki Sakaji and Kiyoshi Izumi. 2023. Financial Causality Extraction Based on Universal Dependencies and Clue Expressions. New Generation Computing 41 (2023), 839–857.
- [143] Victor Sanh, Lysandre Debut, Julien Chaumond, and Thomas Wolf. 2020. DistilBERT, a distilled version of BERT: smaller, faster, cheaper and lighter. arXiv:1910.01108 [cs.CL]
- [144] Hannah Sansford, Nicholas Richardson, Hermina Petric Maretic, and Juba Nait Saada. 2024. GraphEval: A Knowledge-Graph Based LLM Hallucination Evaluation Framework. arXiv:2407.10793 [cs.CL]
- [145] Maarten Sap, Ronan Le Bras, Emily Allaway, Chandra Bhagavatula, Nicholas Lourie, Hannah Rashkin, Brendan Roof, Noah A. Smith, and Yejin Choi. 2019. ATOMIC: An Atlas of Machine Commonsense for If-Then Reasoning. Proceedings of the AAAI Conference on Artificial Intelligence 33, 01 (July 2019), 3027–3035. Number: 01.
- [146] Shirong Shen, Heng Zhou, Tongtong Wu, and Guilin Qi. 2022. Event Causality Identification via Derivative Prompt Joint Learning. In Proceedings of the 29th International Conference on Computational Linguistics. 2288–2299.
- [147] Robyn Speer, Joshua Chin, and Catherine Havasi. 2018. ConceptNet 5.5: An Open Multilingual Graph of General Knowledge. arXiv:1612.03975 [cs.CL]
- [148] Ya Su, Hu Zhang, Guangjun Zhang, Yujie Wang, Yue Fan, Ru Li, and Yuanlong Wang. 2025. Enhancing Event Causality Identification with LLM Knowledge and Concept-Level Event Relations. In *Proceedings of the 31st International Conference on Computational Linguistics*, Owen Rambow, Leo Wanner, Marianna Apidianaki, Hend Al-Khalifa, Barbara Di Eugenio, and Steven Schockaert (Eds.). Association for Computational Linguistics, Abu Dhabi, UAE, 7403–7414.
- [149] Zhengyan Sun, Xiaoqing Li, and Guangli Zhu. 2022. LeakGAN-Based Causality Extraction in the Financial Field. In Tenth International Conference on Applications and Techniques in Cyber Intelligence (ICATCI 2022) (Lecture Notes on Data Engineering and Communications Technologies, Vol. 169). 247–255.
- [150] Fiona Anting Tan, Ali Hürriyetoğlu, Tommaso Caselli, Nelleke Oostdijk, Tadashi Nomoto, Hansi Hettiarachchi, Iqra Ameer, Onur Uca, Farhana Ferdousi Liza, and Tiancheng Hu. 2022. The Causal News Corpus: Annotating Causal Relations in Event Sentences from News. In Proceedings of the Thirteenth Language Resources and Evaluation Conference, Nicoletta Calzolari, Frédéric Béchet, Philippe Blache, Khalid Choukri, Christopher Cieri, Thierry Declerck, Sara Goggi, Hitoshi Isahara, Bente Maegaard, Joseph Mariani, Hélène Mazo, Jan Odijk, and Stelios Piperidis (Eds.). European Language Resources Association, Marseille, France, 2298–2310.
- [151] Zhengwei Tao, Zhi Jin, Xiaoying Bai, Haiyan Zhao, Chengfeng Dou, Yongqiang Zhao, Fang Wang, and Chongyang Tao. 2023. SEAG: Structure-Aware Event Causality Generation. In Findings of the Association for Computational Linguistics: ACL 2023. 4631–4644.
- [152] Minh Tran Phu and Thien Huu Nguyen. 2021. Graph Convolutional Networks for Event Causality Identification with Rich Documentlevel Structures. In Proceedings of the 2021 Conference of the North American Chapter of the Association for Computational Linguistics: Human Language Technologies. 3480–3490.
- [153] Naushad UzZaman, Hector Llorens, Leon Derczynski, James Allen, Marc Verhagen, and James Pustejovsky. 2013. SemEval-2013 Task 1: TempEval-3: Evaluating Time Expressions, Events, and Temporal Relations. In Second Joint Conference on Lexical and Computational Semantics (*SEM), Volume 2: Proceedings of the Seventh International Workshop on Semantic Evaluation (SemEval 2013). 1–9.
- [154] Niels van der Heijden, Helen Yannakoudakis, Pushkar Mishra, and Ekaterina Shutova. 2021. Multilingual and cross-lingual document classification: A meta-learning approach. In Proceedings of the 16th Conference of the European Chapter of the Association for Computational Linguistics: Main Volume, Paola Merlo, Jorg Tiedemann, and Reut Tsarfaty (Eds.). Association for Computational Linguistics, Online, 1966–1976.
- [155] Cornelis J. van Rijsbergen. 1979. Information Retrieval. In Butterworth-Heinemann. Butterworths.
- [156] Ashish Vaswani, Noam Shazeer, Niki Parmar, Jakob Uszkoreit, Llion Jones, Aidan N. Gomez, Łukasz Kaiser, and Illia Polosukhin. 2017. Attention is all you need. In Proceedings of the 31st International Conference on Neural Information Processing Systems (Long Beach, California, USA). 6000–6010.
- [157] Petar Veličković, Guillem Cucurull, Arantxa Casanova, Adriana Romero, Pietro Liò, and Yoshua Bengio. 2018. Graph Attention Networks. arXiv:1710.10903.
- [158] Amir Pouran Ben Veyseh, Franck Dernoncourt, and Thien Huu Nguyen. 2023. Combining Heterogeneous Structures for Event Causality Identification. In Proceedings of the 2023 International Speech Communication Association. 3934–3938.
- [159] Haoyu Wang, Fengze Liu, Jiayao Zhang, Dan Roth, and Kyle Richardson. 2024. Event Causality Identification with Synthetic Control. In Proceedings of the 2024 Conference on Empirical Methods in Natural Language Processing, Yaser Al-Onaizan, Mohit Bansal, and Yun-Nung

111:34 • Cheng et al.

Chen (Eds.). Association for Computational Linguistics, Miami, Florida, USA, 1725–1737.

- [160] Shen Wang, Fei Cai, and Mengxi Zhang. 2024. Multilingual Event Causality Identification via Meta-learning with Knowledge. In Proceedings of the 2024 International Conference on Generative Artificial Intelligence and Information Security. 18–23.
- [161] Xiaozhi Wang, Yulin Chen, Ning Ding, Hao Peng, Zimu Wang, Yankai Lin, Xu Han, Lei Hou, Juanzi Li, Zhiyuan Liu, Peng Li, and Jie Zhou. 2022. MAVEN-ERE: A Unified Large-scale Dataset for Event Coreference, Temporal, Causal, and Subevent Relation Extraction. In Proceedings of the 2022 Conference on Empirical Methods in Natural Language Processing. 926–941.
- [162] Xiaoyang Wang, Wenjie Luo, and Xiudan Yang. 2025. An Event Causality Identification Framework Using Ensemble Learning. Information 16, 1 (2025). https://doi.org/10.3390/info16010032
- [163] Zhaowei Wang, Quyet V. Do, Hongming Zhang, Jiayao Zhang, Weiqi Wang, Tianqing Fang, Yangqiu Song, Ginny Wong, and Simon See. 2023. COLA: Contextualized Commonsense Causal Reasoning from the Causal Inference Perspective. In Proceedings of the 61st Annual Meeting of the Association for Computational Linguistics (Volume 1: Long Papers). 5253–5271.
- [164] Zimu Wang, Lei Xia, Wei Wang, and Xinya Du. 2024. Document-level Causal Relation Extraction with Knowledge-guided Binary Question Answering. In *Findings of the Association for Computational Linguistics: EMNLP 2024*, Yaser Al-Onaizan, Mohit Bansal, and Yun-Nung Chen (Eds.). Association for Computational Linguistics, Miami, Florida, USA, 16944–16955.
- [165] Jason Wei and Kai Zou. 2019. EDA: Easy Data Augmentation Techniques for Boosting Performance on Text Classification Tasks. In Proceedings of the 2019 Conference on Empirical Methods in Natural Language Processing and the 9th International Joint Conference on Natural Language Processing (EMNLP-IJCNLP), Kentaro Inui, Jing Jiang, Vincent Ng, and Xiaojun Wan (Eds.). Association for Computational Linguistics, Hong Kong, China, 6382–6388.
- [166] Xiao Wei, Chenyang Huang, and Nengjun Zhu. 2024. Event causality extraction through external event knowledge learning and polyhedral word embedding. *Machine Learning* 113, 8 (Aug. 2024), 1–20.
- [167] Chenxi Whitehouse, Monojit Choudhury, and Alham Fikri Aji. 2023. LLM-powered Data Augmentation for Enhanced Cross-lingual Performance. In Proceedings of the 2023 Conference on Empirical Methods in Natural Language Processing. 671–686.
- [168] Graham Wilcock. 2009. Introduction to Linguistic Annotation and Text Analytics. In Synthesis Lectures on Human Language Technologies. Morgan & Claypool, 1–99. https://doi.org/10.2200/S00194ED1V01Y200905HLT003
- [169] Sifan Wu, Ruihui Zhao, Yefeng Zheng, Jian Pei, and Bang Liu. 2023. Identify Event Causality with Knowledge and Analogy. Proceedings of the AAAI Conference on Artificial Intelligence 37, 11 (June 2023), 13745–13753. Number: 11.
- [170] Wei Xiang, Cheng Liu, and Bang Wang. 2025. Modeling correlated causal-effect structure with a hypergraph for document-level event causality identification. *Computer Speech & Language* 90 (2025), 101752.
- [171] Wei Xiang and Bang Wang. 2019. A Survey of Event Extraction From Text. IEEE Access 7 (2019), 173111-173137.
- [172] Wei Xiang, Chuanhong Zhan, and Bang Wang. 2023. DAPrompt: Deterministic Assumption Prompt Learning for Event Causality Identification. CoRR abs/2307.09813 (2023). arXiv:2307.09813
- [173] QunLi Xie, JunLan Pan, Tao Liu, BeiBei Qian, XianChuan Wang, and Xianchao Wang. 2022. A Survey of Event Relation Extraction. In Frontier Computing. 1818–1827.
- [174] Kai Xiong, Xiao Ding, Zhongyang Li, Li Du, Ting Liu, Bing Qin, Yi Zheng, and Baoxing Huai. 2022. ReCo: Reliable Causal Chain Reasoning via Structural Causal Recurrent Neural Networks. In Proceedings of the 2022 Conference on Empirical Methods in Natural Language Processing. 6426–6438.
- [175] Biao Xu and Guanci Yang. 2025. Interpretability research of deep learning: A literature survey. Information Fusion 115 (2025), 102721.
- [176] Lilong Xue, Dan Zhang, Yuxiao Dong, and Jie Tang. 2024. AutoRE: Document-Level Relation Extraction with Large Language Models. In Proceedings of the 62nd Annual Meeting of the Association for Computational Linguistics (Volume 3: System Demonstrations), Yixin Cao, Yang Feng, and Deyi Xiong (Eds.). Association for Computational Linguistics, Bangkok, Thailand, 211–220.
- [177] Jie Yang, Soyeon Caren Han, and Josiah Poon. 2022. A survey on extraction of causal relations from natural language text. Knowl. Inf. Syst. 64, 5 (May 2022), 1161–1186.
- [178] Xuefeng Yang and Kezhi Mao. 2014. Multi level causal relation identification using extended features. Expert Systems with Applications 41, 16 (2014), 7171–7181.
- [179] Zhenyu Yang, Wei Liu, and Zongtian Liu. 2018. Event Causality Identification by Modeling Events and Relation Embedding. In Neural Information Processing. 59–68.
- [180] Maoxin Yin, Yuheng Chen, Huixun Qian, Haifeng Liu, and Junsheng Zhou. 2023. Enhancing Chinese Event Causality Identification with Supervised Contrastive Learning. In 2023 IEEE 9th International Conference on Cloud Computing and Intelligent Systems (CCIS). 265–271.
- [181] Changsen Yuan, Heyan Huang, Yixin Cao, and Yonggang Wen. 2023. Discriminative Reasoning with Sparse Event Representation for Document-level Event-Event Relation Extraction. In Proceedings of the 61st Annual Meeting of the Association for Computational Linguistics (Volume 1: Long Papers). 16222–16234.
- [182] Seongjun Yun, Minbyul Jeong, Raehyun Kim, Jaewoo Kang, and Hyunwoo J Kim. 2019. Graph Transformer Networks. In Advances in Neural Information Processing Systems, Vol. 32.

- [183] Jeffrey M. Zacks, Nicole K. Speer, Khena M. Swallow, Todd S. Braver, and Jeremy R. Reynolds. 2007. Event Perception: A Mind/Brain Perspective. *Psychological Bulletin* 133, 2 (March 2007), 273–293. https://doi.org/10.1037/0033-2909.133.2.273
- [184] Chuanqi Zang, Hanqing Wang, Mingtao Pei, and Wei Liang. 2023. Discovering the Real Association: Multimodal Causal Reasoning in Video Question Answering. In 2023 IEEE/CVF Conference on Computer Vision and Pattern Recognition (CVPR). 19027–19036.
- [185] Zefan Zeng, Qing Cheng, Xingchen Hu, Zhong Liu, Jingke Shen, and Yahao Zhang. 2024. Aligning the Representation of Knowledge Graph and Large Language Model for Causal Question Answering. In 2024 IEEE International Conference on Big Data (BigData). 1177–1186. https://doi.org/10.1109/BigData62323.2024.10825744
- [186] Baiyan Zhang, Qin Chen, Jie Zhou, Jian Jin, and Liang He. 2024. Enhancing Event Causality Identification with Rationale and Structure-Aware Causal Question Answering. In 2024 International Joint Conference on Neural Networks (IJCNN). 1–8. https://doi.org/ 10.1109/IJCNN60899.2024.10651331
- [187] Fu Zhang, Qi Miao, Jingwei Cheng, Hongsen Yu, Yi Yan, Xin Li, and Yongxue Wu. 2024. SRF: Enhancing Document-Level Relation Extraction with a Novel Secondary Reasoning Framework. In *Proceedings of the 2024 Conference on Empirical Methods in Natural Language Processing*, Yaser Al-Onaizan, Mohit Bansal, and Yun-Nung Chen (Eds.). Association for Computational Linguistics, Miami, Florida, USA, 15426–15439.
- [188] Hang Zhang, Wenjun Ke, Jianwei Zhang, Zhizhao Luo, Hewen Ma, Zhen Luan, and Peng Wang. 2023. Prompt-based event relation identification with Constrained Prefix ATTention mechanism. *Knowledge-Based Systems* 281 (Dec. 2023), 111072.
- [189] Shu Zhang, Dequan Zheng, Xinchen Hu, and Ming Yang. 2015. Bidirectional Long Short-Term Memory Networks for Relation Classification. In Proceedings of the 29th Pacific Asia Conference on Language, Information and Computation. 73–78.
- [190] Weiwei Zhang, Linmei Hu, Yuting Wei, and Bin Wu. 2023. Verbalizer or Classifier? A New Prompt Learning Model for Event Causality Identification. In 2023 International Joint Conference on Neural Networks (IJCNN). 1–7.
- [191] Xu-jie Zhang, Zong-tian Liu, Wei Liu, and Jian-feng Fu. 2012. Research on event-based semantic annotation of Chinese. In Proceedings of 2012 2nd International Conference on Computer Science and Network Technology. 1883–1888.
- [192] Kun Zhao, Donghong Ji, Fazhi He, Yijiang Liu, and Yafeng Ren. 2021. Document-level event causality identification via graph inference mechanism. *Information Sciences* 561 (June 2021), 115–129.
- [193] Sendong Zhao. 2017. Mining Medical Causality for Diagnosis Assistance. In Proceedings of the Tenth ACM International Conference on Web Search and Data Mining (WSDM '17). ACM, New York, NY, USA, 841. Published: 02 February 2017.
- [194] Sendong Zhao, Ting Liu, Sicheng Zhao, Yiheng Chen, and Jian-Yun Nie. 2016. Event causality extraction based on connectives analysis. *Neurocomputing* 173 (2016), 1943–1950.
- [195] Xiaoyan Zhao, Yang Deng, Min Yang, Lingzhi Wang, Rui Zhang, Hong Cheng, Wai Lam, Ying Shen, and Ruifeng Xu. 2024. A Comprehensive Survey on Relation Extraction: Recent Advances and New Frontiers. ACM Comput. Surv. 56, 11, Article 293 (July 2024), 39 pages.
- [196] Xiaoyan Zhao, Yang Deng, Min Yang, Lingzhi Wang, Rui Zhang, Hong Cheng, Wai Lam, Ying Shen, and Ruifeng Xu. 2024. A Comprehensive Survey on Relation Extraction: Recent Advances and New Frontiers. ACM Comput. Surv. 56, 11, Article 293 (July 2024), 39 pages.
- [197] Changmeng Zheng, Junhao Feng, Ze Fu, Yi Cai, Qing Li, and Tao Wang. 2021. Multimodal Relation Extraction with Efficient Graph Alignment. In Proceedings of the 29th ACM International Conference on Multimedia. 5298–5306.
- [198] Changmeng Zheng, Zhiwei Wu, Junhao Feng, Ze Fu, and Yi Cai. 2021. MNRE: A Challenge Multimodal Dataset for Neural Relation Extraction with Visual Evidence in Social Media Posts. In 2021 IEEE International Conference on Multimedia and Expo (ICME). 1–6.
- [199] Enchang Zhu, Zhengtao Yu, Yuxin Huang, Shengxiang Gao, and Yantuan Xian. 2025. PTEKC: Pre-Training with Event Knowledge of ConceptNet for Cross-Lingual Event Causality Identification. *International Journal of Machine Learning and Cybernetics* 16 (2025), 1859–1872.
- [200] Enchang Zhu, Zhengtao Yu, Yuxin Huang, Yantuan Xian, Yan Xiang, and Shuaishuai Zhou. 2023. Chinese-Vietnamese Cross-Lingual Event Causality Identification Based on Syntactic Graph Convolution. In Pattern Recognition and Computer Vision (PRCV 2023) (Lecture Notes in Computer Science, Vol. 14431). Springer, 76–88.
- [201] Liu Zhuang, Lin Wayne, Shi Ya, and Zhao Jun. 2021. A Robustly Optimized BERT Pre-training Approach with Post-training. In Proceedings of the 20th Chinese National Conference on Computational Linguistics. 1218–1227.
- [202] Xinyu Zuo, Pengfei Cao, Yubo Chen, Kang Liu, Jun Zhao, Weihua Peng, and Yuguang Chen. 2021. Improving Event Causality Identification via Self-Supervised Representation Learning on External Causal Statement. In Findings of the Association for Computational Linguistics: ACL-IJCNLP 2021. 2162–2172.
- [203] Xinyu Zuo, Pengfei Cao, Yubo Chen, Kang Liu, Jun Zhao, Weihua Peng, and Yuguang Chen. 2021. LearnDA: Learnable Knowledge-Guided Data Augmentation for Event Causality Identification. In Proceedings of the 59th Annual Meeting of the Association for Computational Linguistics and the 11th International Joint Conference on Natural Language Processing (Volume 1: Long Papers). 3558–3571.
- [204] Xinyu Zuo, Yubo Chen, Kang Liu, and Jun Zhao. 2020. KnowDis: Knowledge Enhanced Data Augmentation for Event Causality Detection via Distant Supervision. In *Proceedings of the 28th International Conference on Computational Linguistics*. 1544–1550.

A Experimental Evaluation

To assess the capabilities of existing ECI models, we evaluated multiple state-of-the-art approaches across four benchmark datasets: CTB [115], ESL [21], MAVEN-ERE [161], and MECI [88]. The first three datasets are monolingual, while MECI is a multilingual collection. Our analysis included both individual model performance and cross-category comparisons to highlight methodological differences. Furthermore, we examined how discrepancies in annotation quality across datasets influence model effectiveness.

A.1 Experimental Setup

Dataset Processing. The details of the four datasets used in this experiment, CTB [115], Event StoryLine v0.9 (ESL) [21], MAVEN-ERE [161], and MECI [88] are provided in Section 2.2. For consistency with prior studies, we adopted the common data splits: in the ESL dataset, the last two topics were designated as development data, while the remaining 20 topics were used for 5-fold cross-validation. For the CTB dataset, we conducted 10-fold cross-validation. For MAVEN-ERE dataset, we leveraged the development set as the test set and split 10% of the train set for validation.

Evaluation Protocol. We evaluated the models using Precision (P), Recall (R), and F1-score (F1) as metrics, distinguishing between intra-sentence causality, inter-sentence causality, and overall performance. Given that most existing methods evaluate only the presence of causalities without considering directional accuracy, we focused our comparison similarly on causality presence alone. For the CTB dataset, where only 18 inter-sentence causal pairs exist, we limited evaluation to intra-sentence causality. For the ESL and MAVEN-ERE dataset, we assessed performance on intra-sentence causality, inter-sentence causality, and overall identification. For MECI, we evaluated performance of all models on five different language sub-sets.

Baselines. We included several state-of-the-art models from some of the existing literature, along with standard baselines like LSTM and BERT (used as encoding and classification frameworks). In MECI, we used multilingual PLM XLM-R [36] as the backbone. Specifically, we selected those models that have reported results in the literature or have publicly available source code as our baselines. Additionally, we incorporated multiple LLMs as baselines, including LLaMA2-7B⁷, GPT-3 (text-davinci), GPT-3.5-turbo, GPT-4, GPT-4o-mini⁸, DeepSeek-Chat (V3), DeepSeek-R1⁹. For the LLMs, we used two standardized prompt:

- [D] [SEP] Is there a causal relationship between [E1] and [E2]?
- [D] [SEP] Does [E1] cause [E2]?

Here, if [*E1*] and [*E2*] are within the same sentence, *D* represents that sentence; otherwise, *D* represents the entire document. It should be noted that many DECI models also support SECI, so models specifically designed for DECI are included in SECI performance comparisons where applicable. We adopt distinct prompting strategies: (1) the first prompt template for GPT-3/GPT-4/LLaMA2-7B to elicit direct generations, and (2) the second template plus bidirectional reasoning validation (forward→backward and backward→forward inference) for DeepSeek-Chat/DeepSeek-R1/GPT-4o-mini, where causal relationships are only confirmed when both inference directions yield logically consistent results. We have also organized the reproduction code for these baseline models and partial datasets, which have been publicly released on https://gitee.com/KGAWS/eci-related-works-and-datasets.

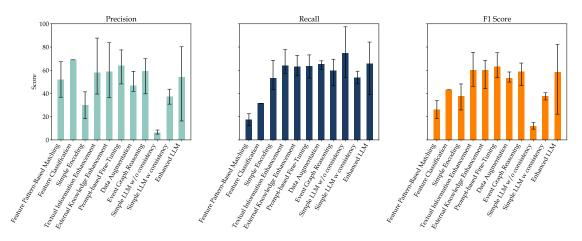
Implementation Details. To ensure fair comparisons, if baseline models had reported results on the four datasets with consistent data splits, we directly cited those results. For baselines where the original paper used different datasets or splits but provided open-source code, we re-evaluated the model by reproducing it according to our specified data splits. Reproduction strictly followed hyperparameters reported in the original paper or code to maintain result comparability. Models without open-source code or using entirely different datasets were

⁷http://huggingface.co/meta-llama/Llmma-2-7b

⁸https://openai.com/chatgpt/

⁹https://www.deepseek.com/

Proc. ACM Meas. Anal. Comput. Syst., Vol. 37, No. 4, Article 111. Publication date: August 2025.



(a) CTB (Intra-Sentence)

Fig. 9. Performance comparison (Precision, Recall, F1) on CTB dataset. Error bars represent the range of variability across models.

excluded. For models with multiple variants, we reported the variant with the highest F1-score. *In the results table,* we mark our reproduced results with an asterisk symbol (*). For the CTB and ESL datasets, we strived to reproduce all reproducible results. For the MAVEN-ERE and MECI datasets, given its large scale and complexity, we only reproduced/reported results of the latest methods proposed/published after 2023 (if not reported in the original literature). For simple encoding models, we set $\mathbf{ep}_{ii} = [\mathbf{e}_{[\text{CLS}]}; \mathbf{e}_i; \mathbf{e}_i]$ and leveraged equation 9 for the results.

A.2 Results and Analysis

Tables 8, 9, 10, and 11 present the results of baseline methods on the four experimental datasets, respectively.

Overall performance. On the CTB dataset, *Dr. ECI* achieved the highest F1 score, followed by *DiffusECI*, which had the highest precision, with Chen and Mao [30] ranking second. *GPT-4.0* led in recall, followed by *Dr. ECI*. On the ESL dataset, *Dr. ECI* outperformed others in intra-sentence causality F1, with *CPATT* second and highest in precision, while *OP* led in recall, followed by *GPT-4.0*. For inter-sentence causality, *Dr. ECI* again topped F1, with *CPATT* second, *HOTECI* leading in precision, and *SENDIR* in recall. On the MAVEN-ERE dataset, *Dr. ECI* excelled in both intra- and inter-sentence causality F1 and precision, with *ERGO* and *iLIF* as notable runners-up, and *Dr. ECI* also led in recall, followed by *GPT-4.0* and *ERGO*. On the MECI dataset, *DiffusECI* and *HOTECI* led in English, *CHEER* in Danish, *GIMC* in Spanish, and *HOTECI* in Turkish and Urdu, with *GIMC*, *CHEER*, and *Meta-MK* as strong contenders. Overall, *Dr. ECI*, *CPATT*, *HOTECI*, and *GIMC* consistently showed robust performance across datasets and languages.

To analyze the performance of different types of methods, we calculated the average performance for each method category. Figures 9 to 12 display the comparative results across these method types.

Baselines' Performance on Intra-sentence Task. *Feature pattern matching-based* methods and *feature classification* methods struggle with balancing precision and recall, resulting in limited overall performance. Shallow feature-based methods, such as DD and VR-C, show high precision but low recall, while simple statistical methods like PPMI underperform in both. *Deep semantic encoding*-based methods improve recall but produces many false positives, likely due to a limited understanding of "causality" versus "correlation" and the ability

111:38 • Cheng et al.

Table 8. Experimental Results in CTB. All the results have been multiplied by 100, the **bold** values represent the optimal results, while the <u>underlined</u> values indicate the suboptimal results.

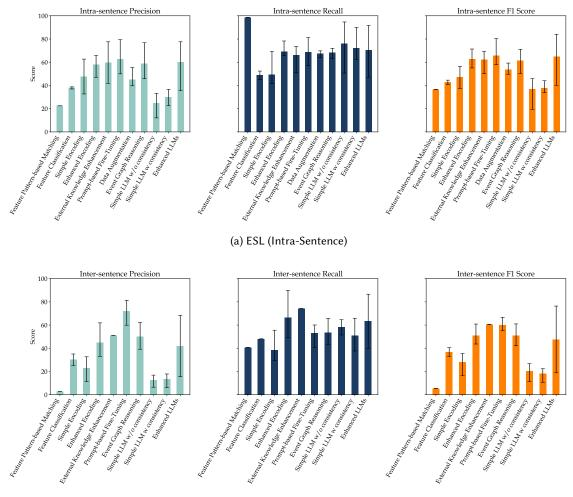
			Int	ra-sente	nce
Туре	Model	Р	R	F1	
	RB	36.8	12.3	18.4	
Feature Pattern -Ba	ased Matching	DD	67.3	22.6	33.9
Feature Class	sification	VR-C	69.0	31.5	43.2
		LSTM*	18.3	43.5	25.8
		BiLSTM*	21.5	46.7	29.4
	Simple Encoding	BERT	41.4	45.8	43.5
	Simple Encounig	RoBERTa	39.9	60.9	48.2
		Longformer*	29.6	68.6	41.4
		SemSIn	52.3	65.8	58.3
	Textual Information	ECLEP	50.6	63.4	56.3
	Enhanced Encoding	CF-ECI	50.5	59.9	54.8
	Elinanceu Encounig	SemDI	59.3	77.8	67.0
		KnowMMR	36.6	55.6	44.1
		DSET	65.8	72.1	68.5
		ECIFF	53.1	59.4	56.1
		ECIHS	61.4	64.6	63.0
Deep Semantic Encoding		DFP	63.7	64.2	58.5
	External Knowledge	KIGP	61.3	63.4	62.3
	Enhanced Encoding	C3NET	60.2	72.8	65.9
		Chen and Mao	83.7	55.5	65.2
		GCKAN	52.2	60.7	56.1
		LSIN	51.5	56.2	52.9
		DiffusECI	87.7	66.1	75.4
		KADE	56.8	70.6	66.7
	DECI Models	SENDIR	65.2	57.7	61.2
		Ensemble	39.5	57.3	46.1
		DPJL	63.6	66.7	64.6
		GENECI	60.1	53.3	56.5
		KEPT	48.2	60	53.5
		GenSORL	60.1	53.3	56.3
Prompt-based F	ine-Tuning	ICCL	63.7	68.8	65.4
i rompt bused i	ine runng	CPATT	77.5	73.2	75.2
		DAPrompt	66.3	67.1	65.9
		HOTECI	71.1	65.9	68.4
		CauSeRL	43.6	68.1	53.2
		Knowdis	42.3	60.5	49.8
Data Augme	entation	LearnDA	41.9	68.0	51.9
		BT-ESupCL	59.1	64.3	58.5
		CHEER	56.4	69.5	62.3
		ERGO	62.1	61.3	61.7
Event Graph F	Reasoning	iLIF	69.9	46.7	56.0
		PPAT	67.9	64.6	66.2
		RichGCN	39.7	56.5	46.7
		LLaMA2-7B	5.4	53.9	9.8
		text-davinci-002	5.0	75.2	9.3
	Simple LLM	text-davinci-003	8.5	64.4	15.0
LLM-based	w/o consistency	GPT-3.5-turbo	7.0	82.6	12.8
		GPT-4.0	6.1	97.4	11.5
	<u> </u>	GPT-40-mini*	30.8	48.3	34.4
	Simple LLM	DeepSeek-Chat*	37.8	53.2	40.6
	w consistency	DeepSeek-R1*	43.7	59.2	37.8
	Know(16.3	38.9	22.2
	Zhang		58.8	63.8	61.2
	LKCE		61	76.3	67.3
	Dr. E		80.2	84.3	82.2
	DI. D.		00.5	0.10	02.2

of identifying confounding factors (i.e. causal hallucination). Enhanced encoding-based methods show notable improvements, benefiting from richer knowledge and features and better event context representation. Among these approaches, external knowledge enhanced methods show more balanced performance in precision and recall.

Table 9. Experimental Results in ESL. All the results have been multiplied by 100, the bold values represent the optimal
results, while the <u>underlined</u> values indicate the suboptimal results.

TypeModelPRFitNRNNFeature Pattern-kead MatchingOP32594.041.035.148.033.1Reature Pattern-kead MatchingILR37.047.247.047.047.047.047.047.047.057.057.057.0Reature Pattern-kead MatchingILST37.047.047.047.047.047.047.057.0					ra-senter	nce	Int	er-sente	nce
reature Classification ILP 38.8 52.4 44.6 53.1 48.2 40.6 Reture Classification IR+ 37.0 45.2 40.7 52.1 48.1 33.1 Simple Encoding BLSTM 34.0 41.5 37.4 41.9 37.8 11.3 29.2 16.4 BLSTM 64.2 65.7 52.0 43.5 35.3 35.3 Longformer 47.7 9.3 55.5 26.1 55.6 35.5 SemSln 64.2 65.7 51.1 - - - SemSln 65.7 64.9 - - - - SemSln 67.4 71.8 65.5 51.1 - - SemDl 56.7 51.1 - - - - - SemDl 67.4 71.8 65.8 65.0 - - - Deep Semantic Encoding KnowMRM 81.9 62.1 - - </td <td></td> <td>Model</td> <td>Р</td> <td></td> <td></td> <td></td> <td></td> <td></td>		Model	Р						
IDENTIDENI	Feature Pat	tern-based Matching							
Deep Semantic Encoding ISTM Bults M BURT (0.4) 940 (0.4) 415 (7.4) 915 (7.4) 13.5 (7.4) 93.5 (7.4) 13.7 (7.4) 93.7 (7.4) 13.7 (7.4) 93.7 (7.4) 13.7 (7.4) 93.7 (7.4) 13.7 (7.4) 93.7 (7.4) 13.7 (7.4) 13.7 (7.4) <td>_</td> <td></td> <td></td> <td></td> <td></td> <td></td> <td></td> <td></td> <td></td>	_								
BLSTM SUTM SUTM <t< td=""><td>Featu</td><td>re Classification</td><td></td><td></td><td></td><td></td><td></td><td></td><td></td></t<>	Featu	re Classification							
Sample Encoding BERT ROBET BRDB 60.4 4.5 5.0 0.00 9.1 3.3 BOBGTA 6.7 6.45 5.7 6.45 5.7 6.45 5.7 6.45 5.7 6.45 5.7 6.45 5.7 6.45 5.1 5.5 Enhanced Encoding ECELP 4.71 6.46 5.1 1.0 <td< td=""><td></td><td></td><td></td><td></td><td></td><td></td><td></td><td></td><td></td></td<>									
Simple Encoding RoBERTa 6.27 6.27 9.27 9.38 3.33 LongTorme 47.7 643 655 36.6 35.6 35.6 ECLEP 49.3 68.1 57.1 - - - ECHEP 49.3 68.1 57.1 - - - SemSID 67.4 7.8 68.6 62.0 - - SemSID 67.7 51.9 62.6 50.1 - - - SemSID 55.9 63.8 6.1 -									
Image: state in the s		Simple Encoding							
Beep Semantic Encoding Sem Sin Echanced Encoding 642 649 Benhanced Encoding CF-ECI 47.1 66.4 65.0 Sem Sin 57.1 67.4 71.8 66.4 65.0 Sem Sin 57.1 7.4 7.4 67.4 71.8 67.5 Deep Semantic Encoding KnowMMR 41.9 62.2 50.1 Ecters 51.0 7.2 67.0 7.6 68.6 53.1 CMCP 62.4 68.5 66.4 CMCM 76.6 62.4 68.3 Diffusc1 63.1 78.3 74.1 64.9 62.0 66.7 61.9 9.0 60.0 CMCM 76.6 65.0 73.0 8.0 74.2 60.5 DECI Models <td></td> <td></td> <td></td> <td></td> <td></td> <td></td> <td></td> <td></td> <td></td>									
Enhanced Encoding ECLEP 913 64.4 57.1 Benhanced Encoding CF-EC 47.1 66.4 57.1 BenDI 50.7 68.6 65.0 Deer 67.4 71.8 60.5 50.1 Deer 51.9 62.5 50.1 Deer 51.9 62.8 62.1 Deer 51.9 62.5 63.0 DE 51.9 60.5 63.5 Chen and Mao 67.4 67.0 67.0 68.3 68.3 DECI Models Ensemble 61.5 73.0 68.5 73.0 DECI Models Ensemble 61.5 57.1 57.5 GENECI 53.5									
Enhanced Encoding CF-ECI +Second KnowMMR 419 62.5 50.1 NowMMR 419 62.5 50.1 DeET 51.1 62.5 50.1 DECT 51.9 62.8 63.0 ECHB 65.2 63.0 ECHF 51.9 63.8 63.1 ECHF 60.7 63.6 63.1 CHC 60.7 63.6 63.1 CHC 60.7 63.6 63.1 CHC 60.7 63.6 63.1 CHC 60.7 63.6 63.1 63.1 63.1 63.1 63.1 63.1 63.1 63.1 63.1 63.1 63.1 63.1 63.1 63.1 63.1 63.1 63.1 63.1 63									-
Image: bord index i		Enhanced Encoding							-
Deep Semantic Encoding KnowAMMR 41.9 67.3 60.1 - - - External Knowledge Enhancement ECIFF 51.9 62.8 63.8 - - - External Knowledge Enhancement ECIFF 51.9 62.8 63.8 - - - CMCP 62.4 68.5 65.3 - - - External Knowledge Enhancement CMCP 62.4 68.5 66.7 - - - CMCR 77.6 69.9 60.6 - - - - - CMCR 77.6 59.9 60.6 -		Emianced Encouning							
Deep semantic Encoding No. No. No. No. No. No. No. Deep semantic Encoding External Knowledge Enhancement No. No. <td></td> <td></td> <td></td> <td></td> <td></td> <td></td> <td></td> <td></td> <td></td>									
Deep Semantic Encoding External Knowledge Enhancement ECIFHS External Knowledge Enhancement KIGP 62.4 68.5 63.7 CRM 67.4 67.5 68.6 6.7 Chen and Mao 67.4 67.5 67.6 67.6 Chen and Mao 67.4 67.5 78.3 67.6 40.1 40.7 43.7 DECI Models MinusCi 65.3 73.8 77.6 78.8 77.1 78.4 7.0 40.1 40.5 43.7 DECI Models DER 65.5 77.1 58.8 40.1 40.5 43.7 CCC 62.6 63.3 64.6 40.1 40.5 51.9 CCCL 62.6 63.3 64.5 59.7								-	-
Deep Semantic Encoding FC(HS) i.e. i.e. i.e. i.e. i.e. KIGP 624 685 631 i.e. i.e. KIGP 605 73.6 664 i.e. i.e. CSNET 605 73.6 664 i.e. i.e. CSNET 605 73.6 664 i.e. i.e. CSNET 605 73.2 668 51.2 i.e. i.e. CSNET 65.8 67.1 73.2 66.8 51.9 i.e. i.e. DECI Models EscENDR 65.8 67.0 i.e. i.e. i.e. DECI Models EscENDR 65.8 66.1 64.2 i.e. i.e. DECI Models EscENDR 65.8 66.1 64.2 i.e. i.e. DECI Models EscENDR 57.8 i.e. i.e. i.e. i.e. CCR T 70.8 81.3 80.4 7.4 57.3 5								-	-
Deep Semantic Encoding External Knowledge Enhancement DFP 559 69.8 62.1 6.1 6.1 External Knowledge Enhancement CBP 62.4 68.5 66.4 - - CRen and Mao 67.4 69.5 66.4 - - - CRen and Mao 67.4 69.7 60.5 78.3 78.1 52.6 - - CREN 0.7 78.3 78.3 78.3 78.3 78.4 69.0 60.5 DECI Models KADE 61.5 73.2 66.8 51.2 74.2 60.5 DECI Models Exsemble - - 40.1 49.5 43.3 MADE FSE 0 65.3 78.1 58.8 - - - DPIL 65.3 65.3 78.1 58.8 - - - CRENCI 75.0 FSE 63.3 64.5 79.4 - - CRENCI 75.0 FSE				-	-		-	-	-
KiGP 64.5 65.3 6.5 7.5 6.5 6.5 7.5 7.4 6.0 6.5 7.5 7.4 6.0 7.5 7.4 6.0 7.5 7.4 6.0 7.5 7.5 7.4 7.4 7.4 7.4 7.4 7.4 7.4 7.4 7.4 7.4 7.4 7.4 7.5<	Deep Semantic Encoding			55.9	69.8		-	-	-
External Knowledge Elimancement Canear Mano Chen and Mano Cickan Mano Cickan Mano Kable67.660.766.8Chen and Mano Cickan Mano67.650.960.6LSIN49.758.152.5DiffusECI Models65.378.373.666.851.274.060.9Mano DECI ModelsDECI ModelsEnsemble40.149.743.7BER Cickan Cickan Cickan65.870.867.9DECI ModelsEnsemble40.149.743.7 </td <td></td> <td>Futomal Knowladge Enhor</td> <td>KIGP</td> <td>62.4</td> <td>68.5</td> <td>65.3</td> <td></td> <td></td> <td></td>		Futomal Knowladge Enhor	KIGP	62.4	68.5	65.3			
Image: brack		External Knowledge Enhancement					-	-	-
Image LSN 497 58.1 52.5 DiffusECI 65.8 78.3 71.4 61.9 59.9 60.9 DECI Models SENSDIR 65.8 67.7 62.0 33 90 48.3 DECI Models SENSDIR 65.3 70.8 67.9 40.1 49.5 43.7 GENSCI 59.5 57.1 58.8 6.7 6.2			Chen and Mao	67.4	69.5	68.3	-	-	-
DiffusECI DECI Models DiffusECI KADE 65.3 78.3 71.4 61.9 59.9 60.9 DECI Models KADE 61.5 73.2 66.8 51.2 74.2 60.5 DECI Models Ensemble - - 40.1 49.5 43.7 DPIL 65.8 65.3 70.8 67.9 - - - BPIL 65.6 65.3 70.8 67.9 - - - GENECI 59.5 57.1 58.8 - - - - - - KEPT 50.0 68.8 57.9 - <			GCKAN	77.6	50.9	60.6	-	-	-
KADE 61.5 73.2 66.8 51.2 74.2 60.5 DECI Models SENDIR 65.8 66.7 66.2 33 90 48.3 Image: Sender Construction Ensemble - - - 60.2 33 90 48.3 Image: Sender Construction DP[L 65.3 70.8 67.9 - - - Image: Sender Construction GENECI 50.5 67.8 87.8 5.6 -			LSIN	49.7	58.1	52.5	-	-	-
DECI ModelsSENDIR Ensemble65.866.766.2339048.3Ensemble40.149.543.7PIPL65.370.867.9GENECI59.557.158.87.0KEPT50.068.857.9ICCL62.666.164.27.0ICCL62.666.164.27.0CPATT79.481.380.474.960.166.7DAPrompt64.573.668.559.959.359.0HTEPA57.166.173.666.545.259.0DATHOTECI66.173.666.549.7DATNamentation42.269.852.6DATEnsemble42.269.852.6BT-ESupCL55.564.259.355.550.850.255.550.3Event Graph ReasoningIIIF7.666.371.250.550.252.0IIIF7.666.371.259.961.159.961.1Event Graph ReasoningIIIF7.666.371.250.551.5IIIF7.666.371.250.551.511.5Event Graph ReasoningIIIF7.666.371.250.551.5Event G				65.3	78.3	71.4	61.9	59.9	60.9
Image: border									
$ \begin{array}{c c c c c c c c c c c c c c c c c c c $		DECI Models	SENDIR	65.8	66.7	66.2	33	90	48.3
GENECI 59.5 57.1 58.8 KEPT 50.0 68.8 57.9 GENSORL 65.6 63.3 64.6 ICCL 62.6 66.1 64.2 HEPA 52 65.5 57.9 HEPA 52 65.5 57.9 DAPrompt 64.5 73.6 68.5 59.9 59.3 59.0 HEPA 52 65.5 57.9 DAPrompt 66.1 72.3 69.1 81.4 40.6 55.1 HTEDA 55.5 64.2 57.1 58.4 57.9 Date HDERCI 55.5 64.2 52.1 48.4 Mannel 1.0 CHER 56.9 69.6 62.6 45.2 52.1 48.4 Event <				-			40.1	49.5	43.7
REPT50.068.857.9GenSORL65.665.364.6HEPA5265.557.9HFEPA5265.557.9CPATT79.481.380.474.960.165.7DAPrompt64.572.369.181.440.655.1CauSeRL41.96952.1Data AugmentationCauSeRL41.96952.1BT-ESupCL55.564.259.3BT-ESupCL55.564.259.3Event Graph ReasoningCHEER56.969.662.645.252.148.4GESI55.564.259.359.159.1PAT62.168.867.957.572.063.951.613.347.1GESI49.3Event Graph ReasoningILIF76.866.371.253.564.259.1HFPAT62.168.867.959.115.115.515.5HFPAT62.168.867.959.159.159.1PAT62.168.867.959.230.550.250.8EVENTRea					70.8	67.9	-	-	-
Image: Prompt-based Fine-Tuning GenSORL 65.6 63.3 64.6 Prompt-based Fine-Tuning ICCL 62.6 65.7 57.9 CPATT 79.4 81.3 80.4 74.9 60.1 65.7 DAPrompt 66.1 72.3 68.5 59.9 59.3 59.0 DAPrompt 66.1 72.3 68.5 59.9 59.3 50.1 DAPrompt 66.1 72.3 68.5 59.9 51.3 50.1 DAPrompt 66.1 72.3 68.5 49.7 Dat Manomita 42.2 69.8 52.6 BT-ESupCL 55.5 64.2 52.1 BCEER 50.8 50.8 50.8 50.8 BCEGO 57.5 7.20 63.3 53.6 50.9 51.1 BCEGO 7.5				59.5	57.1		-	-	-
ICCL 62.6 66.1 64.2 HFEPA 52 65.5 57.9 HFEPA 52 65.5 57.9 DAPrompt 64.5 73.6 68.5 59.9 59.3 59.0 DAPrompt 64.1 72.3 69.1 81.4 40.6 55.1 HTEPA 52.1 61.5 57.1 HTEPA 52.1 66.5 49.7 7.1 HTESDA 55.5 64.2 52.1 LearnDA 42.2 69.8 52.6 BTESDQC 55.5 64.2 52.1 48.4 BTESDQC 55.5 64.2 52.1 48.4 GESI - 50.3 5.1 42.5 <td< td=""><td></td><td></td><td></td><td></td><td></td><td></td><td>-</td><td>-</td><td>-</td></td<>							-	-	-
Prompt-based Fine-Tuning HFEPA 52 65.5 57.9 CPATT 79.4 81.3 80.4 74.9 60.1 66.7 DAPrompt 64.5 73.6 65.5 57.9 59.0 59.0 Data Augmentation 64.5 73.6 66.5 59.9 59.3 55.1 Data Augmentation CauSeRL 41.9 69 52.1 - - - BT-ESupCL 55.5 64.2 59.3 - - - - BT-ESupCL 55.5 64.2 59.3 - - - - Event Graph Reasoning CHEER 56.9 69.6 62.6 45.2 52.1 48.4 DocEC1 45.8 67.9 51.6 43.3 47.1 GES1 - 50.3 5.2 52.2 50.8 50.2 LBMA2-78* 12.1 50.7 72.0 63.9 51.6 43.3							-	-	-
CPATT 79.4 81.3 80.4 74.9 60.1 66.7 DAPrompt 64.5 73.6 68.5 59.9 59.3 59.0 DAPrompt 66.1 72.3 60.1 81.4 40.6 55.1 CauSeRL 41.9 69 52.1 - - - Data Augmentation CauSeRL 41.9 69.5 49.7 - - Data Augmentation CauSeRL 42.2 69.8 52.6 - - BT-ESupCL 55.5 64.2 59.3 - - - BCHER 50.9 69.6 62.6 45.2 52.1 4.8 DocECI 45.8 67.9 54.7 44.3 59.5 59.1 Event Reasoning ILIF 76.8 66.3 71.2 53.5 65.9 59.1 Event Simple LLM w/o consistency RichGCN 49.2 63.0 55.2 39.2 45.7							-	-	-
DAPrompt HOTECI 64.5 (60.1 73.6 (9.1 65.5 (9.1 69.0 (9.1 59.0 (9.1 60.1 72.0 (9.1 60.1 73.0 (9.1 73.0 (7.1 73.0 (7.1 73.0 (7.1 <t< td=""><td>Prompt-</td><td>based Fine-Tuning</td><td></td><td></td><td></td><td></td><td></td><td></td><td></td></t<>	Prompt-	based Fine-Tuning							
HOTECI 66.1 72.3 69.1 81.4 40.6 55.1 CauSeRL 41.9 69 52.1 - - - Data Augmentation 39.7 66.5 49.7 - - - Data Augmentation 39.7 65.5 64.2 59.3 - - - BT-ESupCL 55.5 64.2 50.9 50.6 43.3 50.8 50.8 CHERE 56.9 66.0 62.0 45.2 50.8 50.8 EventFarph Reasoning CHERE 56.9 66.4 57.5 72.0 63.9 51.6 43.3 47.1 EventFarph Reasoning CBESI - - 50.3 5.4 44.3 59.5 59.1 ILF 76.8 66.3 71.2 53.6 59.1 59.1 PPAT 62.1 68.8 65.3 54.0 50.2 52.0 RichGCN 49.2 70.4 65									
$\begin{tabular}{ c c c c c c c c c c c c c c c c c c c$									
Barborn Knowdis 39.7 66.5 49.7 .7 .7 .7 LearnDA 42.2 60.8 52.6 - - - BT-ExpApCL 55.5 64.2 50.3 - - CHER 56.9 69.6 62.6 45.2 50.1 48.4 DocEC1 45.8 67.9 54.7 43.3 50.5 50.8 EventReasoning ILF 76.8 66.3 71.2 53.5 65.9 51.6 43.3 47.1 GESI - 50.3 - - 49.3 55.6 59.1 51.6 51.6 51.9 51.0 52.0 <td< td=""><td></td><td></td><td></td><td></td><td></td><td></td><td></td><td></td><td></td></td<>									
Data Augmentation LearnDA 42.2 69.8 52.6 BT-ESupCL 55.5 64.2 59.3 CHEER 56.9 64.2 59.3 CHEER 56.9 64.2 59.3 CHEER 56.9 67.5 7.20 63.9 51.6 43.3 47.1 EVentFarph Reasoning 49.3 EVentFarph Reasoning 49.3 EVentFarph Reasoning 49.3 EVentFarph Reasoning									
BT-ESupCL 55.5 64.2 59.3 Fermion BT-ESupCL 55.5 64.2 59.3 Fermion 48.4 CHEER 56.9 69.6 62.6 45.2 52.1 48.4 DocECI 45.8 67.9 54.7 44.3 50.5 50.8 Event Graph Reasoning GESI - - 50.3 - - 49.3 ILIF 76.8 66.3 71.2 53.5 66.2 50.9 59.1 PPAT 62.1 68.8 65.3 54.0 50.2 52.0 RichGCN 49.2 63.0 55.2 39.2 45.7 42.2 EHNEM 63.2 70.4 66.6 62.3 59.9 61.15 text-davinci-002* 23.2 80.0 36.0 11.4 58.4 19.1 Simple LLM w/o consistency GPT-40.min* 31.1 64.7 26.8 22.4 GPT-40.4* 27.2 94.7 42.2	Data	Augmentation							
$ \begin{tabular}{ c c c c c c c c c c c c c c c c c c c$	Data	0					-	-	-
Event Graph Reasoning DocECI 45.8 67.9 54.7 44.3 59.5 50.8 Event Graph Reasoning GESI - - 50.3 - - 49.3 Event Graph Reasoning GESI - - 50.3 5.0 59.1 Berne Graph Reasoning ILIF 76.8 66.3 71.2 53.5 65.9 59.1 PPAT 62.1 68.8 65.3 54.0 50.2 52.0 RichGCN 49.2 70.4 66.6 62.3 59.9 61.0 Vert Advinci-002* 21.2 70.4 66.6 62.3 59.9 61.0 Simple LLM w/o consistency ILaMA2-7B* 12.1 50.7 19.5 65.5 15.5 11.5 GPT-3.5-turb* 37.2 74.4 48.0 12.1 50.7 15.2 61.8 24.4 GPT-4.0* 27.6 80.2 41.0 15.2 61.8 24.4 GPT-4.0* 27.2 94.7<							45.0	52.1	18.4
Event Graph Reasoning ERGO 57.5 72.0 63.9 51.6 43.3 47.1 Event Graph Reasoning CES1 - 50.3 - - 49.3 LIF 76.8 66.3 71.2 53.5 65.9 51.1 PPAT 62.1 68.8 65.3 71.2 53.5 65.9 52.0 RichGCN 49.2 63.0 55.2 39.2 45.7 42.2 RichGCN 49.2 63.0 55.2 39.2 45.7 42.2 EHMEM 63.2 70.4 66.6 62.3 59.1 15.5 Simple LLM w/o consistency LaMA2-78* 12.1 50.7 15.5 15.5 15.5 Simple LLM w/o consistency GPT-4-vinio* 32.6 74.4 45.9 12.7 54.3 26.8 GPT-4-0** 27.2 94.7 42.2 16.9 64.7 26.8 Simple LLM w consistency GPT-4-vini* 31.1 64.7 33.8 <									
GESI - - 50.3 - - 49.3 iLIF 76.8 66.3 71.2 53.5 65.9 59.1 iLIF 76.8 66.3 71.2 53.5 65.9 52.0 RichGCN 49.2 63.0 55.2 39.2 45.7 42.2 RichGCN 49.2 63.0 55.2 39.9 61.0 EHNEM 63.2 70.4 66.6 62.3 59.9 61.0 KindA2-7B* 12.1 50.7 19.5 6.5 51.5 15.5 KindaA2-7B* 12.1 50.7 19.5 6.5 51.5 15.5 Simple LLM w/o consistency LaMA2-7B* 12.1 50.7 10.9 64.7 26.8 GPT-4.0* 27.2 94.7 42.2 16.9 64.7 26.8 GPT-4.0* 27.2 94.7 42.2 16.9 64.7 26.8 Simple LLM w consistency GPT-40-mini* 31.6 64.7 <td></td> <td></td> <td></td> <td></td> <td></td> <td></td> <td></td> <td></td> <td></td>									
Event Graph Reasoning iLIF 76.8 66.3 71.2 53.5 65.9 59.1 PPAT 62.1 68.8 65.3 54.0 50.2 52.0 52.0 52.0 52.0 52.0 52.0 52.0 52.0 52.0 52.0 52.0 52.0 52.0 50.0 <td></td> <td></td> <td></td> <td></td> <td>-</td> <td></td> <td></td> <td></td> <td></td>					-				
Image: here in the second se	Event 0	Graph Reasoning			66.3			65.9	
RichGCN 49.2 63.0 55.2 39.2 45.7 42.2 EHNEM 63.2 70.4 66.6 62.3 59.9 61.0 LLMAM2-7B* 12.1 50.7 19.5 6.5 51.5 11.5 Simple LLM w/o consistency LLaMA2-7B* 12.1 50.7 19.5 6.5 51.5 11.5 text-davinci-002* 23.2 80.0 36.0 11.4 58.4 19.1 text-davinci-002* 23.2 80.0 36.0 11.4 58.4 19.1 text-davinci-002* 23.2 94.7 42.2 16.9 64.7 26.8 GPT-4.0* 27.2 94.7 42.2 16.9 64.7 26.8 Simple LLM w consistency GPT-40-mini* 31.1 64.7 33.8 6.2 50 10.6 Simple LLM w consistency DeepSeek-Chat* 36.6 62.3 41.1 17.9 37.7 21.9 Zhang et al. LKCER 7 35.6 <td< td=""><td></td><td>-</td><td></td><td></td><td></td><td></td><td></td><td></td><td></td></td<>		-							
EHNEM 63.2 70.4 66.6 62.3 59.9 61.0 LLaMA2-7B* 12.1 50.7 19.5 6.5 51.5 11.5 Simple LLM w/o consistency LLaMA2-7B* 23.2 80.0 30.0 11.4 58.4 19.1 CPT-4.0* 23.2 74.4 45.9 12.7 54.3 20.6 GPT-3.5-turbo* 27.6 80.2 41.0 15.2 61.8 24.4 GPT-4.0* 27.2 94.7 42.2 16.9 64.7 26.8 Simple LLM w consistency GPT-40-mini* 31.1 64.7 33.8 6.2 50 10.6 DeepSeek-Chat* 36.6 62.3 44.1 17.9 37.7 21.9 LLMs for ECI Simple LLM w consistency DeepSeek-Chat* 36.6 62.3 44.1 17.9 37.7 21.9 LLMs for ECI KnowQA* 27.7 90 35.1 17.2 65.8 22.4 KnowQA* 55.6 47									
$\begin{tabular}{ c c c c c c c c c c c c c c c c c c c$									
LLMs for ECI KnowQA* 54.4 19.1 KnowQA* 23.2 80.0 36.0 11.4 58.4 19.1 LLMs for ECI Simple LLM w/o consistency GPT-4.0* 23.2 74.4 45.9 12.7 54.3 20.6 GPT-4.0* 27.2 94.7 42.2 16.9 64.7 26.8 GPT-4.0* 27.2 94.7 42.2 16.9 64.7 26.8 Simple LLM w consistency GPT-40-min* 31.1 64.7 33.8 6.2 50 10.6 DeepSeek-Chat* 36.6 62.3 44.1 17.9 37.7 21.9 LLMs for ECI KnowQA* 35.6 47.1 40.2 15.5 40 18.9 LLMS for ECI LKCER 67.3 72.7 69.8 - - - -									
$ \begin{array}{ c c c c c c c c c c c c c c c c c c c$									
Simple LLM w/o consistency GPT-3.5-turbo* GPT-4.0" 27.6 27.2 80.2 41.0 15.2 61.8 24.4 GPT-4.0" 27.2 94.7 42.2 16.9 64.7 26.8 LLMs for ECI Simple LLM w consistency GPT-40-mini* DeepSeek-Chat* 31.1 64.7 33.8 6.2 50 10.6 LLMs for ECI Simple LLM w consistency DeepSeek-Chat* 36.6 62.3 44.1 17.9 37.7 21.9 LLMs for ECI KnowQA* 25.6 47.1 40.2 15.5 40 18.9 LKCER 67.3 72.7 69.8 - - -		C 1 1114 /							
GPT-4.0* 27.2 94.7 42.2 16.9 64.7 26.8 LLMs for ECI GPT-4.0*ini* 31.1 64.7 33.8 6.2 50 10.6 Simple LLM w consistency DeepSeek-Chat* 36.6 62.3 44.1 17.9 37.2 19.9 KnowQA* 22.7 90 35.1 17.2 65.8 22.4 KnowQA* 35.6 47.1 40.2 15.5 40 18.9 LKCER 67.3 72.7 69.8 - - - -		Simple LLM w/o consistency							
LLMs for ECI LLMs for ECI LLMs for ECI LLMs for ECI LLMs for ECI LLMs for ECI LLMs for ECI Simple LLM w consistency Simple LLM w consistency Classifier of the text of the text of the text of the text of tex of text of tex of text of tex									
LLMs for ECI Simple LLW worksteriery DeepSeek-R1* 22.7 90 35.1 17.2 65.8 22.4 KnowQA* 35.6 47.1 40.2 15.5 40 18.9 Zhang et al 65.3 47.2 LKCER 67.3 72.7 69.8			GPT-4o-mini*	31.1	64.7	33.8	6.2		10.6
LLMs for ECI Simple LLW worksteriery DeepSeek-R1* 22.7 90 35.1 17.2 65.8 22.4 KnowQA* 35.6 47.1 40.2 15.5 40 18.9 Zhang et al 65.3 47.2 LKCER 67.3 72.7 69.8		Simple II May consister		36.6	62.3	44.1		37.7	21.9
KnowQA* 35.6 47.1 40.2 15.5 40 18.9 Zhang et al. - - 65.3 - - 47.2 LKCER 67.3 72.7 69.8 - - -	LLMs for ECI	Simple LLW w consistency							
LKCER 67.3 72.7 69.8				35.6	47.1	40.2	15.5	40	18.9
		Zhang et al.		-	-	65.3	-	-	47.2
Dr. ECI <u>77.6</u> 91.7 84.1 68.4 <u>86.6</u> 76.4		LKCER		67.3	72.7	69.8	-	-	-
		Dr. ECI		77.6	91.7	84.1	68.4	86.6	76.4

Although *data augmentation*-based methods increase recall over shallow and simple encoding methods, they also introduce more false positives, indicating that the quality of additional training data is crucial for enhancing overall performance. *Event graph reasoning*, designed for DECI tasks, also performs well on SECI tasks with balanced precision and recall, only slightly behind PLM prompt-tuning and reasoning-enhanced methods. Some models still face challenges with balancing precision and recall due to design nuances. *Prompts-based fine-tuning* methods achieve a favorable balance between precision and recall, resulting in optimal overall performance.



(b) ESL (Inter-Sentence)

Fig. 10. Performance comparison (Precision, Recall, F1) on ESL dataset. Error bars represent the range of variability across models.

It significantly outperforms other baselines in terms of precision, indicating its capability in suppressing false positives. This advantage is primarily attributed to the effective constraints provided by the prompts. *Simple LLM*-based methods achieve high recall but with frequent false positives, a result of inherent "causal hallucination" in PLMs/LLMs. The performance of these methods also varies significantly with LLMs' scale. The *LLM enhancement* methods, through approaches such as incorporating external knowledge, multi-dimensional reasoning, and self-verification, have effectively mitigated causal hallucinations (improvement of the precision metric). Their performance in zero-shot scenarios has approached or even surpassed that of supervised methods, demonstrating the exciting potential of such approaches.

Table 10. Experimental Results in MAVEN-ERE. All the results have been multiplied by 100, the **bold** values represent the optimal results, while the <u>underlined</u> values indicate the suboptimal results.

	26.11	Intra-sentence				nce		
	Model	Р	R	F1	Р	R	F1	
		LSTM*	31.5	40	34.9	13.7	24.3	17
		BiLSTM*	30.1	42.5	35.2	15.3	26.8	17.9
	Simple Encoding	BERT	46.8	50.3	48.5	43	46.8	44.8
	Simple Encouning	RoBERTa*	45.9	48.8	47.2	42.3	45.1	43.6
		Longformer*	39.3	55.9	44.6	35.8	46.0	39.2
Deep Semantic Encoding		SemSIn*	49.4	51.2	50.5	-	-	-
Beep beinantie Encounig	Enhanced Encoding	SemDI*	45.3	51.5	48.6	-	-	-
		DiffusECI*	47.5	60.3	51.7	45.5	53	48.2
	DECI Models	KADE*	58.7	64.4	60	43.7	59.3	48
	Diermouelo	SENDIR	51.4	53.6	52.5	51.9	52.8	52.4
		ICCL*	47.5	51	49.3	-	-	-
Prompt-bas	sedFine-Tuning	CPATT*	57.3	68.4	62.1	52.4	47.6	50.3
i iompt bu	searine running	HOTECI*	50	57.5	54.9	67.3	43.1	54.4
		ERGO	63.1	65.3	64.2	48.7	62	54.6
		iLIF	74.4	51.5	60.9	67.1	49.2	56.8
Event Gra	ph Reasoning	PPAT	44.6	53.7	48.0	42.8	44.5	43.3
		RichGCN	41.9	50.2	45.8	35.3	47.6	40.1
		LLaMA2-7B*	12.1	50.7	19.5	-	-	-
		text-davinci-002	19.6	92.9	32.4	-	-	-
	Simple LLM w/o consistency	text-davinci-003	25.0	75.1	37.5	-	-	-
		GPT-3.5-turbo	19.9	85.8	32.3	-	-	-
		GPT-4.0	22.5	92.4	36.2	-	-	-
LLMs for ECI		GPT-4o-mini*	-	-	-	30.8	48.3	34.4
	Simple LLM w consistency	DeepSeek-Chat*	-	-	-	37.8	53.2	40.6
		DeepSeek-R1*	-	-	-	43.7	59.2	37.8
	KnowQA*		37.5	86.2	49.2	19.4	64.6	25.7
	Dr. ECI		76.6	93.1	84.1	70.7	81.3	75.6

Table 11. Experimental Results in MECI. All the results have been multiplied by 100, the **bold** values represent the optimal results.

Ŧ	16.1.1		English			Danish			Spanish			Turkish			Urdu	
Туре	Model	Р	R	F1	Р	R	F1	Р	R	F1	Р	R	F1	Р	R	F1
	mBERT	38.4	46	41.9	25.2	26.6	25.9	43.9	41.5	42.7	36.2	48.7	41.6	31.9	34.3	33
	XLMR	48.7	59.9	53.7	35.9	36.2	36	50.6	49.1	49.9	44	59.4	50.5	40.4	43.2	41.8
Deep Semantic	KnowMMR	42.1	45.2	43.6	43.2	32.5	37.1	39.2	49.8	43.9	34.1	14.9	20.7	44.6	25.8	32.7
Encoding	SemSIn*	56.6	69.1	62.2	57.9	58.6	58.2	54.9	65.8	59.9	37.5	49.3	42.6	50.8	59.4	54.8
Lifeounig	GCKAN*	52.8	70.5	60.4	53.5	47.3	50.2	53.8	55.4	54.6	43.2	45.8	44.5	56.1	45.9	50.5
	DiffusECI	70.1	68.3	69.2	42.7	53.3	47.4	62.9	50.2	55.8	52.6	66.5	58.7	58.1	52.5	55.2
	ERGO*	55.1	73.8	63.1	56.9	57.8	57.3	56.8	65.9	61	35.5	43.2	39	46.9	55.6	50.9
Event Graph	CHEER*	59.9	73.9	66.2	61.3	62.6	61.9	60.2	68.8	64.2	42.9	53.2	47.5	53.8	62.3	57.7
Reasoning	RichGCN	53.6	71.8	61.4	53.6	57.2	55.3	54.8	67.2	60.4	36.8	53.7	43.7	41	60.5	48.9
Prompt-based	HOTECI	66.6	67.1	66.8	50.5	63.7	56.3	60.7	60.7	60.7	72.5	76.6	74.5	59.1	71	64.5
Fine-tuning	KEPT*	49.5	72.6	58.9	49.3	44.6	46.8	51.2	53.8	52.5	41.6	43.2	42.4	52.8	45.1	48.6
	GPT-3.5-turbo	24.6	79.4	37.6	10	66.5	17.4	7.3	74.2	13.3	27	69.3	38.8	15.7	63.8	25.2
LLM based	GPT-40-mini*	22.3	75.9	33.9	11.3	65.4	18.7	8.6	69.7	12.5	29.7	71.6	40.5	16.2	66	27.9
	Meta-MK	55.3	71.4	62.3	36.6	47.8	41.5	57.7	61.0	59.3	58.1	66.7	62.1	39.2	61.5	47.9
Multi-Lingual Model	GIMC	63.4	54.8	58.8	60.2	45.2	51.6	77.5	55.7	64.8	70.1	60.1	64.7	62.1	42.4	50.4

Baselines' Performance on Inter-sentence Task. *Feature pattern-based* methods and *feature classification* methods deliver relatively high recall but with many false positives. *Simple encoding*-based methods show low precision and recall due to difficulty capturing context and causal links, especially between distant events. *Enhanced encoding* methods, whether through text information augmentation or external knowledge augmentation, have effectively mitigated this issue. *Prompt-based fine-tuning* methods again achieve the best-balanced overall performance, particularly excelling in precision by reducing false positives, indicating that high-quality and

effective prompts substantially improve PLM understanding of causal patterns. *Event graph reasoning*-based methods also perform well, showing higher recall but slightly lower precision. This drop is likely due to directly modeling events as graph nodes, potentially missing textual details and increasing false positives. However, the method's higher recall results from effectively reducing noise, improving representation quality, and capturing causal links across distant events. *Simple LLM*-based methods perform similarly on DECI and SECI tasks, with high recall but lower precision. However, recall decreases significantly in DECI tasks, suggesting that even advanced PLMs struggle to accurately identify inter-sentence causal relations in unsupervised settings. *Enhanced LLM*-based methods have also significantly mitigated the limitations of simple LLM approaches, demonstrating notable performance improvements—particularly on the MAVEN-ERE dataset.

Baselines' Performance on Multilingual ECI Task. *Prompt-based fine-tuning* method demonstrated relatively stable performance across multilingual datasets. *Event graph reasoning*-based model and the model specifically designed for multilingual ECI tasks ranked second in performance. *LLM*-based approach underperformed on low-resource language datasets, primarily due to insufficient pretraining corpus coverage for these languages.

Cross-domain Generalization Performance. The cross-domain generalization performance is evaluated on the ESL and MAVEN-ERE datasets, where the training and test sets cover distinct thematic domains, thereby assessing models' ability to generalize across different subject areas. As shown in Figures 9 and 10, prompt-based fine-tuning models, external knowledge enhanced deep semantic encoding, event graph-based methods, and LLM-enhanced approaches demonstrate superior performance with higher F1 scores. These quantitative results are consistent with the qualitative analysis presented in subsection 7.1, collectively indicating that these methods exhibit stronger robustness when applied to unseen domains.

Table 12.	Comparison of Even	t Causality Annotation in	ESC, CTB,	and MAVEN-ERE Datasets

Aspect	ESC	CTB	MAVEN-ERE		
Relation Types	PLOT LINK (loose causal-temporal),	CLINK (CAUSE, ENABLE, PREVENT),	CAUSE, PRECONDITION, Coreference,		
	Coreference, TLINK	Temporal relations	Temporal, Subevent		
Causal Annotation	Explanatory relations, rise/fall actions	Explicit causal constructions only	Includes causal transitivity		
Annotation Method	Expert annotation using CAT [168] tool,	Rule-based algorithm with	Crowdsourcing with staged		
	Dice coefficient [155] for IAA [7]	manual verification	annotation and voting		
Data Characteristics	Domain-specific news topics,	Limited to explicit connectives,	Broad coverage, integrated		
Data Characteristics	complex contextual relations	fewer annotations	event relation network		

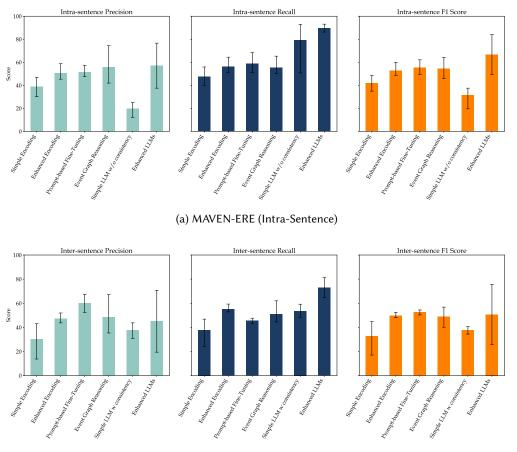
A.3 Data Annotation Quality and Its Impact

By examining both the datasets themselves and the performance variations of models across different datasets, we conducted a comparative analysis of annotation discrepancies and their effects on model performance across three datasets: CTB, ESL, and MAVEN-ERE.

Analysis of Dataset Discrepancies. We summarize the main differences among the three datasets in terms of annotation content, annotation methods, and data characteristics in Table 12. Overall, the quality of causal relationship annotations in ESL and MAVEN-ERE is higher than in CTB, with broader coverage of causal relationship types and richer contextual diversity. However, ESL and MAVEN-ERE also have inherent limitations: In ESL, some event causal relationships form directed cycles, which contradicts the basic logic of causality [128]. In MAVEN-ERE, automatically inferred causal relationships are not always appropriate, potentially suffering from issues such as scenario drift and threshold effects [174].

Impact of Data Annotation Quality. We selected models used across all three datasets in the experiments and compared their performance variations across these datasets, with the results shown in Figure 13. The results highlight that ESL's annotation quality drives the highest intra-sentence F1 scores, followed by MAVEN-ERE,

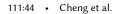
Proc. ACM Meas. Anal. Comput. Syst., Vol. 37, No. 4, Article 111. Publication date: August 2025.



(b) MAVEN-ERE (Inter-Sentence)

Fig. 11. Performance comparison (Precision, Recall, F1) on MAVEN-ERE dataset. Error bars represent the range of variability across models.

while CTB lags due to its less robust annotations. However, ESL's directed cycles and MAVEN-ERE's inference artifacts reduce inter-sentence performance, indicating that even high-quality annotations face challenges when logical or contextual inconsistencies arise. Advanced models like CPATT and DiffusECI consistently perform well across datasets, suggesting robustness to annotation limitations, while simpler models (e.g., LSTM, LLaMA2-7B) show greater sensitivity to annotation quality, with significantly lower F1 scores on CTB.



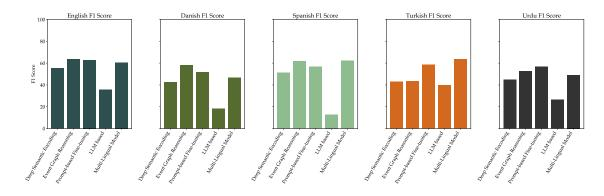
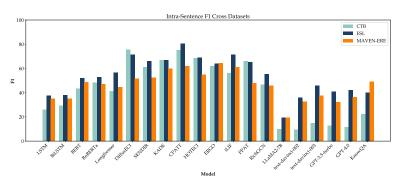


Fig. 12. Performance comparison (Precision, Recall, F1) corss MECI dataset.



(a) (Intra-Sentence)

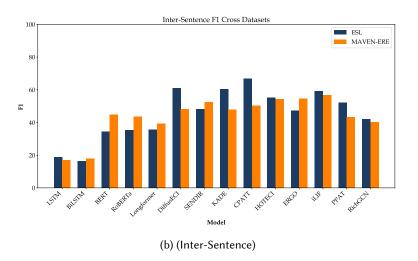


Fig. 13. Performance comparison (Precision, Recall, F1) across CTB, ESL, and MAVEN-ERE datasets.

B Real-World Applications

ECI has been widely applied in numerous real-world domains. In this section, we review research on ECI applications in healthcare, finance, and social science domains to summarize their current state.

B.1 ECI in Healthcare

ECI has become a powerful tool in healthcare, enabling the extraction of cause-effect relationships from diverse textual sources to support clinical decision-making, knowledge discovery, and medical research. Zhao [193] leverages causalities in diseases, symptoms, treatments, and drug effects from medical literature and clinical data to assist medical diagnosis. Kabir et al. [76] extracted cause-effect entities from medical literature to support medical information retrieval and knowledge base enrichment. Gopalakrishnan et al. [55] extracted causality from Clinical Practice Guidelines for gestational diabetes guidelines. Lecu et al. [90] identified causality from medical abstracts related to Age-related Macular Degeneration and integrating these relationships into a knowledge graph to enhance medical research and understanding of the disease. Doan et al. [43] analyzed health-related concerns in daily life by mining causal relationships from tweets about stress, insomnia, and headache. Hussain et al. [71] convert unstructured clinical text into causal knowledge for supporting healthcare services like clinical decision-making, medical knowledge discovery, and patient persona creation.

B.2 ECI in Finance

ECI has become increasingly vital in the finance domain, enabling the extraction of complex cause-effect relationships from unstructured financial texts to support decision-making, event prediction, and the construction of knowledge graphs for investors, regulators, and analysts. Chen et al. [25] mined nested causal relationships from financial statements to help investors and regulators understand complex event correlations through a pairwise causality graph approach. Cao et al. [19] identified financial causal relationships from unstructured text to help understand connections between financial events and support the construction of event evolutionary graphs. Nayak et al. [120] extracted multiple and overlapping financial causalities from documents like news articles and reports, using a generative approach to overcome limitations of sequence labeling methods. Sakaji et al. [142] mined financial causal knowledge from bilingual text data to support expert decision-making by fund managers and financial analysts. Sun et al. [149] used one-cause-one-effect relationships for applications in event prediction, question-answering systems, and scenario generation in finance.

B.3 ECI in Social Science

ECI plays a transformative role in social science by enabling the automated extraction of cause-effect relationships from diverse textual sources, such as news articles and scholarly papers, to enhance event prediction, theory development, and knowledge synthesis. Radinsky et al. [134] predict plausible future news events based on current events by mining 150 years of news articles and leveraging large-scale world knowledge ontologies. Lei et al. [91] improve event prediction systems by incorporating context-aware causality relationships between events extracted from texts. Norouzi et al. [122] systematically identified and extracted causal claims from social science literature to support theory development and methodological rigor in the field. Chen et al. [31] automated the extraction of causal hypotheses and their constituent cause-effect entities from scholarly papers in social sciences to accelerate knowledge synthesis.

Received 20 February 2007; revised 12 March 2009; accepted 5 June 2009