# Structural adaptation via directional regularity: rate accelerated estimation in multivariate functional data

Omar Kassi\*, Sunny G.W. Wang<sup>†</sup>

January 23, 2024

#### **Abstract**

We introduce directional regularity, a new definition of anisotropy for multivariate functional data. Instead of taking the conventional view which determines anisotropy as a notion of smoothness along a dimension, directional regularity additionally views anisotropy through the lens of directions. We show that faster rates of convergence can be obtained through a change-of-basis by adapting to the directional regularity of a multivariate process. An algorithm for the estimation and identification of the change-of-basis matrix is constructed, made possible due to the replication structure of functional data. Non-asymptotic bounds are provided for our algorithm, supplemented by numerical evidence from an extensive simulation study. Possible applications of the directional regularity approach are discussed, and we advocate its consideration as a standard pre-processing step in multivariate functional data analysis.

Key words: Anisotropy; Multivariate functional data; Hölder exponent

MSC2020: 62R10; 62G07; 62M99; 60G22

<sup>\*</sup>Ensai, CREST - UMR 9194, France; omar.kassi@ensai.fr

<sup>†</sup>Ensai, CREST - UMR 9194, France; sunny.wang@ensai.fr

#### 1 Introduction

Functional data analysis (FDA) is a burgeoning field that deals with modern, complex data, such as those collected by sensors. It has proved to be successful in a wide-ranging number of applications, such as medical, economics and sports data (see for example, Ramsay and Silverman (2005), Horváth and Kokoszka (2012), Kokoszka and Reimherr (2017)). A distinctive feature of FDA is that the datum are functions, defined over a domain  $\mathcal{T}$ , such as curves, surfaces and their d-dimensional equivalents. Typically modelled as a stochastic process in the space of squared integrable functions, the smoothness of the underlying function plays a critical role in the convergence rates (see Tsybakov (2009)).

Since all supposedly functional data are observed on a discrete grid of points, smoothing methods (such as splines, local-polynomial smoothers, basis expansions etc) are often a necessary pre-processing step. The optimal choice of smoothing parameters depend on the regularity of the process. In higher dimensions, anisotropy affects the effective smoothness, and can be taken advantage of to get better rates of convergence through the choice of the smoothing parameters. For example, when using kernel smoothing methods, a larger bandwidth can be chosen along the dimension with higher regularity. However, anisotropy is usually determined only using the canonical basis. In this work, we show that (see Lemma 1) this can result in misleading conclusions on the effective smoothness.

In FDA, the notion of smoothness can be more subtle that the traditional non-parametric statistics literature, due to the stochastic nature of the random function. In probability theory, a rigorous notion of smoothness can be defined, for example, through the Kolmogorov-Chentsov theorem (see Revuz and Yor (1999, Theorem 2.1)). Despite being mathematically elegant, it is not convenient for the purposes of adaptive plug-in estimation, since the regularity is defined in the form of an inequality. A recent line of work in FDA has attempted to characterize the regularity of the random function by viewing it as a stochastic process X, with a characterization in the form of an approximate equality:

$$\mathbb{E}[\{X(u) - X(v)\}^2] \approx L_t^2 |u - v|^{2H_t}, \qquad \forall u \leqslant t \leqslant v, \quad t \in \mathcal{T} \subset \mathbb{R}.$$

See for example Golovkine et al. (2022), Wang et al. (2024), Kassi et al. (2023), Maissoro et al. (2024). Building upon this recent body of work, we aim to extend this notion of regularity to the multivariate case, where  $\mathcal{T}$  is an open, bounded subset of  $\mathbb{R}^2$ . In the process of doing so, we consider a new notion of anisotropy in FDA that takes into account its directional nature, called directional regularity (see Definition 1). Through several examples, we demonstrate that performing a change-of-basis can increase the effective smoothness of a process along the canonical basis. This can lead to faster rates of convergence for ubiquitous tasks such as smoothing in FDA. This change-of-basis matrix is intimately related to the notion of directional regularity that we introduce in this paper. An algorithm is proposed to estimate this change-of-matrix, which satisfies the following important properties: (i) allows one to possibly obtain faster rates of convergence on the canonical basis; (ii) be applicable to a wide variety of tasks, such as smoothing and anisotropic detection, amongst others; (iii) be computationally feasible.

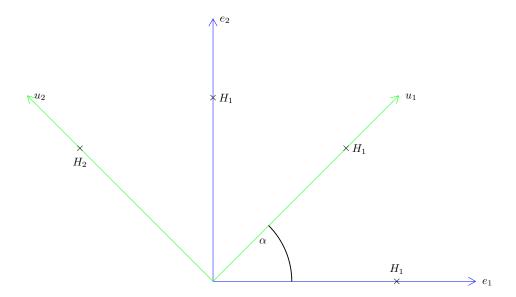
Considering and adapting to the directional nature of anisotropy has emerged in a relatively recent body of work in statistical learning, called structural adaptation (Lepski (2015)).

See Samarov and Tsybakov (2004), Lepski and Rebelles (2020), Ammous et al. (2024) for some examples in the density model. In spatial data, this has been considered under the umbrella of fractal analysis, for example in the seminal work of Davies and Hall (1999). Identifying the spatial anisotropy is a natural goal in several applications such as climatology, with an example being Swiss rainfall data (Bernardi et al. (2018)).

The remainder of this paper is organized as follows. In Section 2 we give a formal definition of directional regularity, which is elucidated through Lemma 1 and several examples. Lemma 1, which states that the regularity of a surface is the same in every direction except possibly one, is a key property that motivates much of the paper. In Section 3 we describe the estimation Algorithm for the directional regularity, and the construction of the change-of-basis matrix. Section 5 explores the finite sample properties of our Algorithm using a simulation study. Section 6 discusses additional properties of our Algorithm, such as computational considerations and other interesting insights. Section 7 describes some natural applications of our directional regularity approach, including surface smoothing and anisotropic detection.

Figure 1: In general, the worst regularity  $H_1$  will be obtained on the canonical basis, leading to isotropy (here  $H_1 < H_2$ ). This can lead to slower rates of convergence. A change-of-basis from  $(\mathbf{e_1}, \mathbf{e_2})$  to  $(\mathbf{u_1}, \mathbf{u_2})$  enables one to obtain an anisotropic process. Locating the basis  $(\mathbf{u_1}, \mathbf{u_2})$  is equivalent to locating the angle between  $\mathbf{u_1}$  and  $\mathbf{e_1}$ .

#### Illustration of directional regularity



## 2 Directional Regularity

#### 2.1 Data setting and definition

Let  $\{X(\mathbf{t}), \mathbf{t} \in \mathcal{T}\}$  be a second-order stochastic process on an open, bounded domain  $\mathcal{T} \subset \mathbb{R}^2$ . In this paper, we will focus on the common design framework, which represents many applications. In particular, functional data collected by sensors and images fall into such a framework. The observations come in the form of pairs  $(Y^{(j)}(\mathbf{t}_m), \mathbf{t}_m) \in \mathbb{R} \times \mathcal{T}$ , generated under the model

$$Y^{(j)}(\mathbf{t}_m) = X^{(j)}(\mathbf{t}_m) + \varepsilon_m^{(j)}, \qquad 1 \leqslant j \leqslant N, 1 \leqslant m \leqslant M_0, \tag{1}$$

where  $\varepsilon^{(j)}$  are independent, centered errors with variance  $\sigma^2$ . We suppose without loss of generality that the design points  $\mathbf{t}_m$  are observed on the canonical basis, and that  $\mathcal{T} = (0, 1)^2$ . The random design case is briefly discussed in Section 6.

**Definition 1.** Let X be a stochastic process with continuous and non-differentiable sample paths, and  $\mathbf{u} \in \mathbb{S}$  be a unit vector. The process X has local regularity  $H_{\mathbf{u}}$  at  $\mathbf{t} \in \mathcal{T}$  along the direction  $\mathbf{u}$  if a non-negative function  $L_{\mathbf{u}} : \mathcal{T} \to \mathbb{R}_+$  exists such that :

$$\theta_{\mathbf{u}}(\mathbf{t}, \Delta) := \mathbb{E}\left[\left\{X\left(\mathbf{t} - \frac{\Delta}{2}\mathbf{u}\right) - X\left(\mathbf{t} + \frac{\Delta}{2}\mathbf{u}\right)\right\}^{2}\right] = L_{\mathbf{u}}(\mathbf{t})\Delta^{2H_{\mathbf{u}}(\mathbf{t})} + G(\mathbf{t}, \Delta), \quad (2)$$

where  $G_{\mathbf{u}}(\mathbf{t}, \Delta) = o\left(\Delta^{2H_{\mathbf{u}}(\mathbf{t})}\right)$ , as  $\Delta \to 0$ , for each fixed  $\mathbf{t}$ . The map

$$H: \begin{cases} \mathbb{S} \times \mathcal{T} \to (0,1) \\ (\mathbf{u}, \mathbf{t}) \mapsto H_{\mathbf{u}}(\mathbf{t}) \end{cases}$$

is called the directional regularity of X.

Definition 1 is local in the sense that the local regularity may vary along the domain  $\mathcal{T}$ . In the following, we consider the case where  $G_{\mathbf{u}}(\mathbf{t}, \Delta) = O(\Delta^{2H_{\mathbf{u}}(\mathbf{t})+\zeta})$  for some  $\zeta > 0$ . If the function H does not depend on the direction  $\mathbf{u}$ , we say that X is an *isotropic* process, otherwise we call it an *anisotropic* process. Definition 1 formalizes anisotropy as a notion of regularity not only along a dimension, but also along a direction. This is in contrast to the usual consideration of anisotropy, which typically views it through the lens of the canonical basis. Some examples of processes with prescribed directional regularity will be discussed in Section 2.2.

A natural question that arises is the number of possible regularities that an anisotropic process can take, and how these regularities change with the directions. Lemma 1 provides a definitive answer to the preceding question, stating that there can be at most two different regularities. Furthermore, there exists a unique direction, up to a reflection, for the maximal regularity.

**Lemma 1.** Let  $\mathbf{t} \in \mathcal{T}$  and assume that there exists basis vectors  $(\mathbf{u_1}(\mathbf{t}), \mathbf{u_2}(\mathbf{t})) \in \mathbb{S}$  such that  $H_{\mathbf{u_1}}(\mathbf{t}) < H_{\mathbf{u_2}}(\mathbf{t})$ . Moreover, suppose that the functions  $L_{\mathbf{u_1}}$  and  $L_{\mathbf{u_2}}$  are continuously differentiable. For any  $\mathbf{v} \in \mathbb{S}$ , we have the following dichotomous relationship:

- If  $\mathbf{v} \neq \pm \mathbf{u_2}$ , then  $H_{\mathbf{v}}(\mathbf{t}) = H_{\mathbf{u_1}}(\mathbf{t})$ .
- Otherwise, we have  $H_{\mathbf{v}}(\mathbf{t}) = H_{\mathbf{u_2}}(\mathbf{t})$ .

The proof of Lemma 1 is provided in the Supplementary Material. It states that the map  $\mathbf{v} \mapsto H_{\mathbf{v}}$  can take at most two possible values. This is in alignment with the results in Davies and Hall (1999), who studied anisotropy from the lens of the fractal dimension of surfaces, and showed that "the fractal dimension of line transects across a surface must either be constant in every direction or be constant in each direction except one".

Let  $\mathbf{v}^*(\mathbf{t}) = \arg \max_{\mathbf{v} \in \mathbb{S}} H_{\mathbf{v}}(\mathbf{t})$  be the direction that maximizes the regularity of X in the sense of Definition 1. Then  $\mathbf{v}^*(\mathbf{t})$  and  $-\mathbf{v}^*(\mathbf{t})$  are the only two possible maximizers, and are "singularities" in the sense that if we locally examine any vector other than  $\pm \mathbf{v}^*(\mathbf{t})$ , the associated regularity is  $\min_{\mathbf{u} \in \mathbb{S}} H_{\mathbf{u}}(\mathbf{t})$ . Parameterizing the vectors by their angle  $\mathbf{u}(\beta) = \cos(\beta)\mathbf{e}_1 + \sin(\beta)\mathbf{e}_2$ , the maximization problem  $(\mathcal{P})$ :  $\arg \max_{\mathbf{v} \in \mathbb{S}} H_{\mathbf{v}}(\mathbf{t})$  is equivalent to  $\arg \max_{\beta \in [0,2\pi)} H_{\mathbf{u}(\beta)}(\mathbf{t})$ . By restricting the domain to  $[0,\pi)$ ,  $(\mathcal{P})$  admits an unique solution.  $(\mathcal{P})$  can thus be parameterized as locating the angle between  $\mathbf{v}^*$  and  $\mathbf{e}_1$ , given by

$$\alpha(\mathbf{t}) = \arg\max_{\beta \in [0,\pi)} H_{\mathbf{u}(\beta)}(\mathbf{t}). \tag{3}$$

An illustration can be found in Figure 1.

#### 2.2 Examples

In the following, we provide some examples of processes that motivate Definition 1.

**Example 1** (Sums and products of two fractional Brownian motions). ] Let  $H \in (0,1)$  be the Hurst parameter of the fractional Brownian motion (fBm)  $\{B^H(t), t \in (0,1)\}$ .  $B^H$  is a centered Gaussian process with covariance function

$$\mathbb{E}\left[B^{H}(t)B^{H}(s)\right] = \frac{1}{2}\left\{|t|^{2H} + |s|^{2H} - |t-s|^{2H}\right\}, \qquad \forall (t,s) \in (0,1)^{2}.$$

The fBm is a generalization of the standard Brownian motion, which has Hurst parameter H = 1/2. Unlike the standard Brownian motion, the increments of the fBm are not necessarily independent. A simple calculation reveals that

$$\mathbb{E}\left[\{B^{H}(t) - B^{H}(s)\}^{2}\right] = |t - s|^{2H}, \qquad \forall (t, s) \in (0, 1)^{2}.$$
 (4)

Let  $(\mathbf{u_1}, \mathbf{u_2})$  be a basis of  $\mathbb{R}^2$ ,  $(H_1, H_2) \in (0, 1)^2$ , and  $B_1, B_2$  be two independent fBms with Hurst parameters  $H_1$  and  $H_2$  respectively. Set

$$X_1(\mathbf{t}) = B_1(t_1) + B(t_2),$$
 for any  $\mathbf{t} \in (0, 1)^2$ , and  $\mathbf{t} = t_1 \mathbf{u_1} + t_2 \mathbf{u_2}$ . (5)

The independence of  $B_1$  and  $B_2$ , together with (4), implies that for any  $\Delta > 0$  sufficiently small, we have

$$\mathbb{E}\left[\left\{X_1\left(\mathbf{t} - \frac{\Delta}{2}\mathbf{u_i}\right) - X_1\left(\mathbf{t} + \frac{\Delta}{2}\mathbf{u_i}\right)\right\}^2\right] = \Delta^{2H_i}, \quad i = 1, 2.$$

By Definition 1, for i = 1, 2, the process  $X_1$  has a local regularity  $H_i$  along the direction  $\mathbf{u_i}$  with  $G(\mathbf{t}, \Delta) = 0$  ( $\zeta = \infty$ ), and  $L_{\mathbf{u_i}} \equiv 1$ .

Similarly, we can define the tensor product of  $B_1$  and  $B_2$  w.r.t the basis  $(\mathbf{u_1}, \mathbf{u_2})$ :

$$X_2(\mathbf{t}) = B_1(t_1) \times B(t_2), \quad \text{for any } \mathbf{t} \in (0,1)^2, \quad \text{and } \mathbf{t} = t_1 \mathbf{u_1} + t_2 \mathbf{u_2}.$$
 (6)

For any  $\Delta > 0$  sufficiently small, we analogously have

$$\mathbb{E}\left[\left\{X_2\left(\mathbf{t} - \frac{\Delta}{2}\mathbf{u_i}\right) - X_2\left(\mathbf{t} + \frac{\Delta}{2}\mathbf{u_i}\right)\right\}^2\right] = |t_j|^{2H_j}\Delta^{2H_i}, \quad i, j \in \{1, 2\} \text{ and } i \neq j,$$

so the process  $X_2$  has a local regularity  $H_i$  along the direction  $\mathbf{u_i}$ .

**Example 2** (Sums and products of two independent Ornstein-Uhlenbeck processes). Another example that is regularly used in practice is the stationary fractional Ornstein-Uhlenbeck process  $\{U(t), t \in (0,1)\}$ , with index  $\rho \in (0,2)$ . It is a centered Gaussian process with a covariance function given by

$$\mathbb{E}\left[U(t)U(s)\right] = \exp\left(-a|t-s|^{\rho}\right), \quad \text{for some } a > 0 \text{ and } t, s \in (0,1).$$

The covariance structure exhibits the following property:

$$\mathbb{E}\left[\{U(t) - U(s)\}^2\right] = 2a|t - s|^{\rho} + O(|t - s|^{2\rho}), \quad \text{for any } t, s \in (0, 1).$$

Its bi-dimensional counterpart can be constructed by considering either the sum or the tensor product of two independent Ornstein-Uhlenbeck processes, similar to the fBm in (5) and (6).

**Example 3** (Multi-fractional Brownian sheet). The local regularity in previous examples is constant along the domain  $\mathcal{T}$ . The multifractional Brownian sheet (MfBs) is a generalization of the standard fractional Brownian sheet, where the Hurst parameter is allowed to vary along the domain. See Herbin (2006) among others. (See Kassi et al., 2023, Proposition 6) for an illustration of the directional regularity property in the case of MfBs.

## 3 Methodology

#### 3.1 Estimating equations

Let  $(\mathbf{e_1}, \mathbf{e_2})$  be the canonical basis of  $\mathcal{T}$ , and  $(\mathbf{u_1}, \mathbf{u_2})$  be orthonormal basis vectors such that  $|H_{\mathbf{u_1}}(\mathbf{t}) - H_{\mathbf{u_2}}(\mathbf{t})| > 0$ . Let  $\alpha(\mathbf{t}) \in [0, \pi)$  be the solution of the problem (3). Denote  $H_1(\mathbf{t}) = H_{\mathbf{u_1}}(\mathbf{t})$  and  $H_2(\mathbf{t}) = H_{\mathbf{u_2}}(\mathbf{t})$ . The estimating equation for  $\alpha$  is found in Proposition 1. Denote  $a \wedge b = \min\{a, b\}$ , for  $a, b \in \mathbb{R}$ , and  $a \vee b = \max\{a, b\}$ . Let  $\mathbb{1}\{.\}$  be the indicator function, and  $\#\mathcal{S}$  denote the cardinality of a finite set  $\mathcal{S}$ .

**Proposition 1.** Suppose that  $\mathbf{u_1} \neq \pm \mathbf{e_i}$ , for i = 1, 2. If a process X satisfies (2) for any  $\mathbf{t} \in \mathcal{T}$ , then we have

$$g\left(\alpha(\mathbf{t})\right) = \left(\frac{\theta_{\mathbf{e}_{2}}(\mathbf{t}, \Delta)}{\theta_{\mathbf{e}_{1}}(\mathbf{t}, \Delta)}\right)^{\frac{1}{2\underline{H}(\mathbf{t})}} \left\{1 + O\left(\Delta^{\zeta \wedge |H_{1}(\mathbf{t}) - H_{2}(\mathbf{t})|}\right)\right\},\tag{7}$$

where  $g(\mathbf{t}) = |\tan |\mathbf{1}\{H_1(\mathbf{t}) < H_2(\mathbf{t})\}| + |\cot |\mathbf{1}\{H_1(\mathbf{t}) > H_2(\mathbf{t})\}|$ , and  $\underline{H}(\mathbf{t}) = H_1(\mathbf{t}) \wedge H_2(\mathbf{t})$ .

The remainder term  $O\left(\Delta^{\zeta \wedge |H_1(\mathbf{t}) - H_2(\mathbf{t})|}\right)$  will be discussed in Section 3.3. Proposition 1 allows us to find a function of the angle by examining the ratios of mean-squared variations, as in (2), by searching solely along the canonical basis. In order to focus on the main idea of directional regularity, we will consider the case where H and  $\alpha$  are constant over  $\mathcal{T}$ . In theory, the general case can be established by considering a local, pointwise study of our methodology. Hereafter, the notational dependence of H and  $\alpha$  on  $\mathbf{t}$  will sometimes be suppressed. When the directional regularity is constant over  $\mathcal{T}$ , more stable estimates can be obtained by averaging over the design points.

Due to the unique replication nature of function data, the quantities in (7) can be easily estimated. A natural plug-in estimator for the mean-squared variations is its empirical counterpart, given by

$$\check{\theta}_{\mathbf{e_i}}(\mathbf{t}, \Delta) = \frac{1}{N} \sum_{j=1}^{N} \left\{ \widetilde{X}^{(j)} \left( \mathbf{t} - (\Delta/2) \mathbf{e_i} \right) - \widetilde{X}^{(j)} \left( \mathbf{t} + (\Delta/2) \mathbf{e_i} \right) \right\}^2,$$

where  $\widetilde{X}^{(j)}$  denotes an observable approximation of  $X^{(j)}$ . Let  $\widetilde{\mathcal{T}}$  be a finite approximation of  $\mathcal{T}$  with a deterministic number of grid points. Averaging over the design points, we obtain

$$\widehat{\theta}_{\mathbf{e}_{i}}(\Delta) = \frac{1}{\#\widetilde{\mathcal{T}}} \sum_{\mathbf{t} \in \widetilde{\mathcal{T}}} \widecheck{\theta}_{\mathbf{e}_{i}}(\mathbf{t}, \Delta) - 2\widehat{\sigma}^{2}, \qquad i = 1, 2,$$
(8)

where

$$\hat{\sigma}^2 = \frac{1}{M_0} \sum_{m=1}^{M_0} \frac{1}{2N} \sum_{j=1}^{N} \left( Y^{(j)}(\mathbf{t}_m) - Y^{(j)}(\mathbf{t}_{m,1}) \right)^2, \tag{9}$$

is an estimator of the noise term in (1), with  $\mathbf{t}_{m,1}$  denoting the closest observed point to  $\mathbf{t}_{m}$ . Since the mean-squared variations are associated to the true realizations of the process X and not the observed, noisy version, denoising is important to obtain an estimator with good rates of convergence. Theoretical properties for the estimator of  $\hat{\sigma}^2$  in (9) are provided in Section 4.

In principle, one can choose between a variety of methods to construct the approximations  $\widetilde{X}^{(j)}$ . Only a mild moment condition of the form  $R_2(M_0) \lesssim M_0^{-\nu}$ , for some  $\nu > 0$  is required, where  $R_p(M_0) = \sup_{\mathbf{t} \in \mathcal{T}} \mathbb{E}[|\widetilde{X}_j(\mathbf{t}) - X_j(\mathbf{t})|^p]$ . This is satisfied by many non-parametric smoothers, such as kernel smoothers and series expansions. See for instance Fan and Guerre (2016) and Belloni et al. (2015). We will use nearest-neighbor interpolation, breaking ties by the lexicographic order, to construct  $\widetilde{X}^{(j)}$  since it is sufficient for our purposes, when coupled with a denoising step as in (8). Nearest-neighbor interpolation has the added advantage of requiring no tuning parameters, and is computationally efficient.

A recent line of work in regularity estimation within the context of FDA has emerged, which we can exploit for our purposes. See for example (Golovkine et al., 2022), Golovkine et al. (2023), Wang et al. (2024), Maissoro et al. (2024), Kassi et al. (2023), and Shen and Hsing (2020). We will adopt the multivariate version of Kassi et al. (2023), where the minimum regularity can be estimated as

$$\frac{\widehat{H}(\Delta) = \begin{cases} \min_{i=1,2} \frac{\log(\widehat{\theta}_{\mathbf{e_i}}(2\Delta)) - \log(\widehat{\theta}_{\mathbf{e_i}}(\Delta))}{2\log(2)} & \text{if} & \widehat{\theta}_{\mathbf{e_i}}(2\Delta), \widehat{\theta}_{\mathbf{e_i}}(\Delta) > 0, \\ 1 & \text{otherwise.} \end{cases}$$
(10)

The regularity estimator in (10) is a slight adaptation of Kassi et al. (2023) by taking the minimum over the index of the basis vectors. This is motivated by Lemma 1, which says that at least one of the two vectors gives us the smallest regularity for the process X. Collecting (8), (9) and (10), a plug-in estimator of (7) is given by

$$\widehat{g}(\alpha; \Delta) = \left(\frac{\widehat{\theta}_{\mathbf{e_2}}(\Delta) \mathbb{1}_{\widehat{\theta}_{\mathbf{e_2}}(\Delta) > 0} + \mathbb{1}_{\widehat{\theta}_{\mathbf{e_2}}(\Delta) \leq 0}}{\widehat{\theta}_{\mathbf{e_1}}(\Delta) \mathbb{1}_{\widehat{\theta}_{\mathbf{e_1}}(\Delta) > 0} + \mathbb{1}_{\widehat{\theta}_{\mathbf{e_1}}(\Delta) \leq 0}}\right)^{1/(2\underline{\widehat{H}}(\Delta))}.$$
(11)

By construction, the only relevant tuning parameter in (11) is the spacing  $\Delta$ . We address this issue in Section 3.2, immediately after Algorithm 1 is presented.

#### 3.2 Identification issues

The estimating equation in (7) reveals two identification problems. The first issue is related to the function g, which can either be the tangent (tan) or cotangent (cot) function depending on the ordinal nature of  $H_1$  and  $H_2$ . This reflects the phenomenon that the dominating term arising from the ratio of mean squared variations differ, depending on whether  $H_1 > H_2$ . However, this ordinality is unknown a priori.

The second issue is associated to the absolute value on the LHS of (7). By using the estimator in (11), one obtains either  $g(\alpha)$  or  $g(\pi - \alpha)$ . Similarly, the sign is unknown a prior to the statistician. Fortunately, an identification procedure can be constructed to resolve these two issues.

Let **u** be a unit vector represented in the canonical basis as  $\mathbf{u}(\beta) = \cos(\beta)\mathbf{e_1} + \sin(\beta)\mathbf{e_2}$ . By construction, the regularity  $H_{\mathbf{u}(\alpha)}$  is maximal when built using the angle  $\alpha$  in (7). The true value of  $\alpha$  can thus be identified as

$$\alpha = \arg \max_{\beta \in \{\gamma, \pi - \gamma, \pi/2 - \gamma, \pi/2 + \gamma\}} H_{\mathbf{u}(\beta)},$$

where

$$\gamma \approx \gamma(\Delta) = \operatorname{arccot}\left(\frac{\theta_{\mathbf{e_2}}(\Delta)}{\theta_{\mathbf{e_1}}(\Delta)}\right)^{\frac{1}{2\underline{H}(\Delta)}}.$$

The angles  $\gamma$  are computed by applying the relevant inverse maps to (11). An estimate of the regularity H along an arbitrary direction  $\mathbf{u}(\beta)$  can be obtained by

$$\widehat{H}_{\mathbf{u}(\beta)}(\Delta) = \begin{cases} \frac{\log(\widehat{\theta}_{\mathbf{u}(\beta)}(2\Delta)) - \log(\widehat{\theta}_{\mathbf{u}(\beta)}(\Delta))}{2\log(2)} & \text{if} & \widehat{\theta}_{\mathbf{u}(\beta)}(2\Delta) \geqslant \widehat{\theta}_{\mathbf{u}(\beta)}(\Delta) > 0, \\ 1 & \text{otherwise.} \end{cases}$$
(12)

In order to obtain more robust estimates  $\widehat{H}_{\mathbf{u}(\beta)}$  with respect to the spacing  $\Delta$ , we propose to compute  $\widehat{H}_{\mathbf{u}(\beta)}$  over a grid of points  $\mathbf{\Delta} = (\Delta_1, \dots, \Delta_{K_0})^{\top}$ . The angle which maximizes the sum over  $\mathbf{\Delta}$  is then selected, yielding the angle

$$\widehat{\alpha} = \arg \max_{\beta \in \{\widehat{\gamma}, \pi - \widehat{\gamma}, \pi/2 - \widehat{\gamma}, \pi/2 + \widehat{\gamma}\}} \sum_{k=1}^{K_0} \widehat{H}_{\mathbf{u}(\beta)}(\Delta_k). \tag{13}$$

As seen from Theorem 1, the spacing  $\Delta$  used for identification should be chosen such that it is slower in rate compared to the one used for estimation, providing additional justification for (13). The estimation and identification procedure is summarized in Algorithm 1.

#### **Algorithm 1** Estimation and identification of $\alpha$

```
Require: Data (Y^{(j)}(\mathbf{t}_m), \mathbf{t}_m), Grid \widetilde{\mathcal{T}} = \{\mathbf{t}_1, \dots, \mathbf{t}_n\};
                    Initialize \hat{H}_{\mathbf{u}(\beta)} \leftarrow \emptyset;
  1: for \Delta_k in \Delta do
                  Compute \widehat{g}(\alpha, \Delta_k) according to (11);
                  \widehat{\alpha}^{tan} \leftarrow \arctan\left(\widehat{g}(\alpha, \Delta_k)\right);
  3:
                 \widehat{\alpha}^{cot} \leftarrow \operatorname{arccot}(\widehat{g}(\alpha, \Delta_k));
   4:
                                                                                                                                      \triangleright \forall \beta \in \{\widehat{\alpha}^{tan}, \widehat{\alpha}^{cot}, \pi - \widehat{\alpha}^{tan}, \pi - \widehat{\alpha}^{cot}\};
                  \mathbf{u}(\beta) \leftarrow (\cos(\beta), \sin(\beta))^{\top};
  5:
                 Compute \widehat{H}_{\mathbf{u}(\beta)}(\Delta_k) according to (12);
   6:
                 \widehat{H}_{\mathbf{u}(\beta)} \leftarrow \widehat{H}_{\mathbf{u}(\beta)} \bigcup \widehat{H}_{\mathbf{u}(\beta)}(\Delta);
   7:
  8: end for
                     Compute \hat{\alpha} according to (13);
   9: return \hat{\alpha}
```

In the estimation of  $\hat{g}(\alpha, \Delta)$ , it is sufficient to choose a fixed spacing  $\Delta$ . In order to ensure that the nearest-neighbor of  $\mathbf{t} + (\Delta/2)\mathbf{e_i}$  is distinct to the nearest-neighbor of  $\mathbf{t} - (\Delta/2)\mathbf{e_i}$  when computing  $\theta_{\mathbf{e_i}}$  in  $\hat{g}(\alpha, \Delta)$ ,  $\Delta$  should be chosen at least as large as  $(2M_0)^{-1/2}$ . However, as seen from the theoretical results in Section 4, we need  $\Delta$  to be strictly larger than the minimum size required to capture one point in order to obtain asymptotic concentration. In the non-asymptotic setting, we propose a conservative choice of  $\Delta = M_0^{-1/4}$ . Simulation results in Section 5 confirm that this choice works well in practice.

#### 3.3 Correction for the remainder term

Let  $\widetilde{\mathcal{F}}(\alpha) = \widetilde{\mathcal{F}}(\alpha, \zeta) = O\left(\Delta^{\zeta \wedge |H_1 - H_2|}\right)$  denote the remainder term in (7). It turns out that  $\mathcal{F}$  can become big enough to affect the estimation of  $g(\alpha)$  through the constants, which is more pronounced for certain angles  $\alpha$ . Let  $L_{\overline{\mathbf{u}}}$  be the local Hölder constant in the direction of the maximizing regularity  $\overline{H}$ , and let  $L_{\underline{\mathbf{u}}}$  be the local Hölder constant in the orthogonal direction of  $\overline{\mathbf{u}}$ . The explicit form of the remainder term is given by

$$\widetilde{\mathcal{F}}(\alpha) = \mathcal{F}(\alpha) + O\left(\Delta^{\zeta \wedge 1}\right) = \left(\frac{1 + \mathcal{F}_{num}}{1 + \mathcal{F}_{denom}}\right)^{\frac{1}{2H}} + O\left(\Delta^{\zeta \wedge 1}\right),\tag{14}$$

where

$$\mathcal{F}_{num} = \frac{1}{L_{\underline{\mathbf{u}}}(\Delta)} \frac{L_{\overline{\mathbf{u}}}(\Delta) \left| \cos(\alpha) \mathbb{1}_{\{H_1 < H_2\}} + \sin(\alpha) \mathbb{1}_{\{H_1 > H_2\}} \right|^{2\overline{H}} \Delta^{2\overline{H}} + R(\Delta)}{\left| \sin(\alpha) \mathbb{1}_{\{H_1 < H_2\}} + \cos(\alpha) \mathbb{1}_{\{H_1 > H_2\}} \right|^{2\underline{H}} \Delta^{2\underline{H}}},$$

and

$$\mathcal{F}_{denom} = \frac{1}{L_{\underline{\mathbf{u}}}(\Delta)} \frac{L_{\overline{\mathbf{u}}}(\Delta) \left| \sin(\alpha) \mathbb{1}_{\{H_1 < H_2\}} + \cos(\alpha) \mathbb{1}_{\{H_1 > H_2\}} \right|^{2\overline{H}} \Delta^{2\overline{H}} + R(\Delta)}{\left| \cos(\alpha) \mathbb{1}_{\{H_1 < H_2\}} + \sin(\alpha) \mathbb{1}_{\{H_1 > H_2\}} \right|^{2\underline{H}} \Delta^{2\underline{H}}},$$

#### Remainder term for different angles

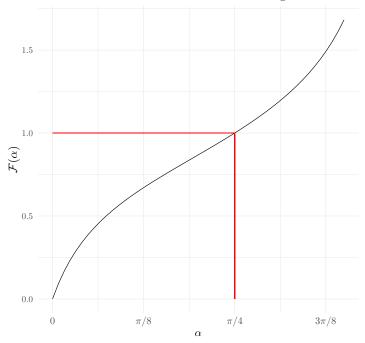


Figure 2: Plot showing the remainder term for different angles  $\alpha$ .  $\mathcal{F}(\alpha) \to \infty$  as  $\alpha \to \pi/2$ , for the sum of fBms as presented in Example 1 and  $\Delta = M_0^{-1/4}$ . Going closer to the boundary 0 and  $\pi/2$  can dramatically affect the estimation of the true angles.

and

$$\begin{split} R(\Delta) &= \mathbb{E}\left[\left\{X\left(\mathbf{t} - \frac{a_1\Delta}{2}\mathbf{u_1} - \frac{a_2\Delta}{2}\mathbf{u_2}\right) - X\left(\mathbf{t} + \frac{a_1\Delta}{2}\mathbf{u_1} - \frac{a_2\Delta}{2}\mathbf{u_2}\right)\right\} \\ &\quad \times \left\{X\left(\mathbf{t} + \frac{a_1\Delta}{2}\mathbf{u_1} - \frac{a_2\Delta}{2}\mathbf{u_2}\right) - X\left(\mathbf{t} + \frac{a_1\Delta}{2}\mathbf{u_1} + \frac{a_2\Delta}{2}\mathbf{u_2}\right)\right\}\right]. \end{split}$$

It is easy to see from (14) that  $\mathcal{F}(\pi/4) = 1$ , regardless of the ordinal nature of  $H_1$  and  $H_2$ . This implies that when  $\alpha = \pi/4$ , the estimating equations in (7) are most accurate. However as  $\alpha \to 0$  or  $\alpha \to \pi/2$ , the estimating equations can be dramatically affected by this remainder term. A plot of  $\mathcal{F}(\alpha)$  can be seen in Figure 2.

The remainder term R is intrinsic to the process X. It can be bounded by Cauchy-Schwarz inequality to obtain  $R = O\left(\Delta^{|H_1 - H_2|}\right)$ . However, this is a pessimistic approach, since R can be equal to zero, for processes such as (5). In order to adjust for this possibly non-negligible remainder term, the remainder terms R and  $\mathcal{F}(\alpha)$  can be estimated, provided that  $2(\overline{H} - \underline{H}) < \zeta \wedge 1$ . Since R only involves expectations of the process, it can be estimated by (8). We now focus on the estimation of  $\mathcal{F}$ .

Let  $\theta_{\overline{\mathbf{u}}}$  and  $\theta_{\underline{\mathbf{u}}}$  be the mean-squared variations such that  $H_{\overline{\mathbf{u}}} = \overline{H}$ , and  $H_{\underline{\mathbf{u}}} = \underline{H}$  respectively. Since

$$\frac{L_{\overline{\mathbf{u}}}(\Delta)}{L_{\underline{\mathbf{u}}}(\Delta)}\Delta^{\overline{H}-\underline{H}} \approx \frac{\theta_{\overline{\mathbf{u}}}(\Delta)}{\theta_{\underline{\mathbf{u}}}(\Delta)},$$

we have

$$\mathcal{F}_{num} \approx \frac{\theta_{\overline{\mathbf{u}}}(\Delta)}{\theta_{\underline{\mathbf{u}}}(\Delta)} \frac{\left|\cos(\alpha)\mathbb{1}_{\{H_1 < H_2\}} + \sin(\alpha)\mathbb{1}_{\{H_1 > H_2\}}\right|^{2\overline{H}}}{\left|\sin(\alpha)\mathbb{1}_{\{H_1 < H_2\}} + \cos(\alpha)\mathbb{1}_{\{H_1 > H_2\}}\right|^{2\underline{H}}} + \frac{R(\Delta)}{\theta_{\underline{\mathbf{u}}}(\Delta)},$$

and

$$\mathcal{F}_{denom} \approx \frac{\theta_{\overline{\mathbf{u}}}(\Delta)}{\theta_{\underline{\mathbf{u}}}(\Delta)} \frac{\left|\sin(\alpha)\mathbb{1}_{\{H_1 < H_2\}} + \cos(\alpha)\mathbb{1}_{\{H_1 > H_2\}}\right|^{2\overline{H}}}{\left|\cos(\alpha)\mathbb{1}_{\{H_1 < H_2\}} + \sin(\alpha)\mathbb{1}_{\{H_1 > H_2\}}\right|^{2\underline{H}}} + \frac{R(\Delta)}{\theta_{\underline{\mathbf{u}}}(\Delta)},\tag{15}$$

in the sense that the ratios of the LHS and RHS in (15) goes to 1 in the limit as  $\Delta \to 0$ .  $\widehat{\mathcal{F}}(\alpha)$  can be computed by replacing  $\theta_{\underline{\mathbf{u}}}$ ,  $\theta_{\overline{\mathbf{u}}}$ , and  $\alpha$  with their estimates obtained by Algorithm 1. An adjusted estimate of  $\alpha$  will then be given by

$$\widehat{\widehat{g}}(\alpha; \Delta) = \widehat{g}(\alpha; \Delta) / \mathcal{F}(\widehat{\alpha}), \tag{16}$$

where  $\hat{g}(\alpha, \Delta)$  is computed by (11). The simulation results in Section 5 suggest that using the adjusted estimates in (16) yields significant better results when  $\alpha$  gets further away from  $\pi/4$ . In order to avoid introducing greater dependence between quantities, we suggest to only compute the adjusted estimates once. Moreover, we suggest to set R=0 in practice to decrease the computational load. This seems to produce good results, even when  $R \neq 0$ , as seen from the simulation results in the Supplementary Material. Likewise, the final estimate  $\hat{\alpha}$  can be obtained by applying the appropriate inverse function (either arctan or arccot) obtained by the identification process when computing the initial estimates  $\hat{\alpha}$ . This not only saves computational time, but also results in valid inference, as opposed to repeating the identification process using  $\hat{\alpha}$ .

## 4 Theoretical Properties

In the following, we provide non-asymptotic bounds for our main algorithms, as well as the auxiliary estimates. The proofs are provided in detail in the Supplementary Material. The following mild assumptions are imposed.

#### Assumptions.

- (H1) Let X be anisotropic process with the two regularities  $(H_1, H_2)$ , where  $X^{(j)}$ ,  $1 \le j \le N$ , are independent realizations of X.
- (H2) The error terms  $e_m^{(j)}$  in the data model equation (1) are iid. The random variables  $e_m^{(j)}$  and X are independents
- (H3) Three positive constants  $\mathfrak{a}$ ,  $\mathfrak{A}$  and r exist such that, for any  $t \in \mathcal{T}$ ,

$$\mathbb{E}\left|X^{\left(j\right)}\left(\boldsymbol{t}\right)-X^{\left(j\right)}\left(\boldsymbol{s}\right)\right|^{2p}\leqslant\frac{p!}{2}\mathfrak{a}\mathfrak{A}^{p-2}\|\boldsymbol{t}-\boldsymbol{s}\|^{2p\underline{H}}\qquad\forall\boldsymbol{s}\in B(\boldsymbol{t};r),\ \forall p\geqslant1.$$

#### (H4) A constant $\mathfrak{G}$ exists such that

$$\mathbb{E}(\varepsilon^{2p}) \leqslant \frac{p!}{2} \mathfrak{G}^{p-2} \sigma^2, \qquad \forall p \geqslant 1.$$

**Remark 1.** Assumption (H3) states that X has sub-Gaussian increments in a local sense, for every point  $\mathbf{t} \in \mathcal{T}$ . It is satisfied by the processes considered in the simulations, as well as those presented in Section 2.2. In fact, under Definition 1, Assumption (H3) is equivalent to

$$\mathbb{E}\left|X^{\left(j\right)}\left(\boldsymbol{t}\right)-X^{\left(j\right)}\left(\boldsymbol{s}\right)\right|^{2p}\leqslant\frac{p!}{2}\mathfrak{a}\mathfrak{A}^{p-2}\mathbb{E}\left[\left|X^{\left(j\right)}\left(\boldsymbol{t}\right)-X^{\left(j\right)}\left(\boldsymbol{s}\right)\right|^{2}\right]^{p},$$

an assumption which is more familiar and widely used in the literature.

Let  $H_{\mathbf{u}(\beta)}(\Delta)$  denote a "proxy" of the directional regularity in (12), given by

$$H_{\mathbf{u}(\beta)}(\Delta) = \frac{\log(\theta_{\mathbf{u}(\beta)}(2\Delta)) - \log(\theta_{\mathbf{u}(\beta)}(\Delta))}{2\log(2)}.$$
 (17)

Whenever we write  $H_{\mathbf{u}(\beta)}(\Delta)$  with an explicit dependence on  $\Delta$ , or mention the proxy, we are referring to the quantity in (17). We start by providing a bound for this quantity for different angles, which provides us with important insight into the behavior of the directional regularity in the "real world", where  $\Delta$  cannot be infinitesimally small. See Section 6 for a more detailed discussion. Recall that we are working with  $G(\mathbf{t},\Delta) = O(\Delta^{H_{\mathbf{u}(\beta)}+\zeta})$ ; see Definition 1.

#### **Proposition 2.** It holds that

$$|H_{\mathbf{u}(\beta)} - H_{\mathbf{u}(\beta)}(\Delta)| = O(\Delta^{\zeta}).$$

Suppose that Assumption (3) holds. For any pair of angles  $(\beta_1, \beta_2) \in [0, 2\pi)$ , and for any  $\Delta$  sufficiently small, let  $L_{\mathbf{u}(\beta_i)} = (\#\widetilde{\mathcal{T}})^{-1} \sum_{t \in \widetilde{\mathcal{T}}} L_{\mathbf{u}(\beta_i)}(\mathbf{t}), i = 1, 2$ . Then, it holds that

$$\frac{\left|H_{\mathbf{u}(\beta_1)}(\Delta) - H_{\mathbf{u}(\beta_2)}(\Delta)\right|}{(\beta_1 - \beta_2)^{2\underline{H}}} \leqslant \mathfrak{a} \left\{ \frac{2^{1 + \underline{H} - 2H_{\mathbf{u}(\beta_2)}}}{L_{\mathbf{u}(\beta_2)}} \Delta^{2(\underline{H} - H_{\mathbf{u}(\beta_2)})} + \frac{2^{1 - \underline{H}}}{L_{\mathbf{u}(\beta_1)}} \Delta^{2(\underline{H} - H_{\mathbf{u}(\beta_1)})} \right\} \left\{ 1 + O\left(\Delta^{\zeta}\right) \right\}.$$

Proposition 3 is a critical ingredient in allowing us to derive rates of convergence associated to the identification process in Algorithm 1.

**Proposition 3.** Assume that (H1), (H2), (H3) and (H4) hold true. Recall that  $\underline{H} = H_1 \wedge H_2$  and  $\overline{H} = H_1 \vee H_2$ . For any  $\eta$  which satisfies

$$\eta \geqslant \frac{4\Delta^{-2\overline{H}}\mathfrak{a}}{\underline{L}} \times \left\{ \left(\sqrt{2}\right)^{-\underline{H}} \left\{ \left(\sqrt{2}\right)^{2-\underline{H}} M_0^{-\frac{1}{2}\underline{H}} + 2\Delta^{\underline{H}} \right\} M_0^{-\frac{1}{2}\underline{H}} + M_0^{-\underline{H}} \right\}, \tag{18}$$

we have for any  $r \in [0, \underline{H})$ ,

$$\mathbb{P}\left(\sup_{\beta\in[0,2\pi)}|\widehat{H}_{\mathbf{u}(\beta)}(\Delta)-H_{\mathbf{u}(\beta)}(\Delta)|\geqslant 2\eta\right)\leqslant 4\exp\left(\frac{-\eta^2N\Delta^{4\underline{H}}}{8\mathfrak{b}+4\mathfrak{B}\eta\Delta^{2\underline{H}}}\right)+4\exp\left(\frac{-\eta^2\Delta^{4\underline{H}}N}{64\mathfrak{a}_1+8\mathfrak{A}_1\eta\Delta^{2\underline{H}}}\right),$$

where

$$\mathfrak{A}_1 = \frac{4\mathfrak{A}}{(2M_0)^{\underline{H}}} \vee 16\mathfrak{G}, \qquad \mathfrak{a}_1 = \frac{\mathfrak{a}}{(2M_0)^{2\underline{H}}} + 2^4 \sigma^2, \qquad \mathfrak{b} = \mathfrak{B}^2 \left(\frac{\mathfrak{a}}{2\mathfrak{A}^2}\right)^{\frac{\underline{H} - r}{1 - \underline{H} + r}},$$

and

$$\mathfrak{B} = \left(\frac{\sqrt{2}2^{\underline{H}}\mathfrak{A}}{\log(2)}\right)^2 (\underline{H} - r)^{-3} \left\{\sqrt{2}M_0^{-1/2} + \Delta\right\}^{2r}.$$

The condition on  $\eta$  in (18) represents the bias term that arises from performing denoised interpolation in order to compute the mean-squared variations. This bias term is an intrinsic feature of the "discretely observed" setup, where the surfaces are observed only at a finite number of discrete points, instead of in continuous time. The following corollary is a direct consequence of Proposition 3, with an appropriate choice of  $\Delta$ .

Corollary 1. Suppose that the assumptions of Proposition 3 hold true, and set

$$\Delta = \exp\left(-\log(M_0)^{\xi}\right), \quad \text{for } 0 < \xi < 1. \tag{19}$$

Moreover, we assume that a non-negative constant  $\mathfrak{e} > 0$  (independent of  $M_0$  and N) exists such that

$$\mathfrak{e}^{-1} \leqslant \frac{\log(M_0)}{\log(N)} \leqslant \mathfrak{e}.\tag{20}$$

Then

$$\sup_{\beta \in [0,2\pi)} |\widehat{H}_{\mathbf{u}(\beta)}(\Delta) - H_{\mathbf{u}(\beta)}(\Delta)| = O_{\mathbb{P}} \left( \frac{\exp\left((2\overline{H} - \underline{H})\log(M_0)^{\xi}\right)}{\sqrt{M_0}^{\underline{H}}} \vee \frac{\exp\left(2\underline{H}\log(M_0)^{\xi}\right)}{\sqrt{N}} \right). \tag{21}$$

The condition (20) requires that  $M_0$  falls within two powers of N, or equivalently, that the converse holds true. The choice of  $\Delta$  in (19) is done in such a way that  $\log(M_0)^{-b} \gg \Delta \gg M_0^{-b}$  for any fixed b > 0. This choice can also be found in Golovkine et al. (2022) with  $\xi = 1/3$ . The rate terms in (21) converges to 0 since the choice of  $\Delta$  is larger than any negative power of  $M_0$ , and keeping (20) in mind.

**Proposition 4.** Under the assumptions of Corollary 1, three positive constants  $C_1$ ,  $C_2$  and  $\mathfrak{u}$  exist such that for any  $\varepsilon$  satisfying

$$\frac{|\log(\Delta)|}{\mathfrak{u}\Delta^{2}\underline{H}} \geqslant \varepsilon \geqslant \mathfrak{u} \max\{\Delta^{-3}\underline{H}|\log(\Delta)|M_0^{-\frac{1}{2}\underline{H}}, \Delta^{\zeta \wedge |H_1 - H_2|}\},\tag{22}$$

we obtain

$$\mathbb{P}\left(|\widehat{g(\alpha, \Delta)} - g(\alpha)| \ge \varepsilon\right) \le C_1 \exp\left(-C_2 \varepsilon^2 N \frac{\Delta^{8\underline{H}}}{\log^2(\Delta)}\right). \tag{23}$$

where q is defined in Proposition 1.

The condition on  $\varepsilon$  in (22) represents the remainder term in Proposition 1. Combined with the condition (18) on  $\eta$  in Proposition 3, such a condition on  $\varepsilon$  can be satisfied by choosing  $\Delta$  as in (19), provided that  $M_0$  is sufficiently large. The probability bound in (23) converges to zero as long as we choose  $\Delta$  as in (19), and the condition (20) is satisfied.

**Theorem 1.** Suppose that the assumptions of Proposition 3 hold true. Moreover assume that for any  $k \in \{1, ..., K_0\}$ , we have

$$\Delta_k = o\left(\Delta^{\frac{\zeta \wedge \{\overline{H} - \underline{H}\}}{\overline{H} - \underline{H}}} \underline{H}\right), \quad \text{as } \Delta \to 0.$$
(24)

Then for any  $\varepsilon$  such that  $\Delta^{\zeta \wedge \{\overline{H} - \underline{H}\}} \ll \varepsilon$ , we have for  $M_0$  sufficiently large,

$$\mathbb{P}\left(\left|\widehat{\alpha} - \alpha\right| \geqslant 2\varepsilon\right) \leqslant \mathbb{P}\left(\sup_{\beta \in [0, 2\pi)} \left|\widehat{H}_{\mathbf{u}(\beta)}(\Delta) - H_{\mathbf{u}(\beta)}(\Delta)\right| \geqslant \frac{\overline{H} - \underline{H}}{8K_0}\right) \\
+ \mathbb{P}\left(\left|\widehat{g(\alpha, \Delta)} - g(\alpha)\right| \geqslant \varepsilon\right) + \mathbb{P}\left(\left|\widehat{g(\alpha, \Delta)} - g(\alpha)\right|^{2\underline{H}} \geqslant \frac{\underline{L}(\overline{H} - \underline{H})}{4\mathfrak{a}2^{3-\underline{H}}K_0}\right). \tag{25}$$

The convergence of the RHS in (25) can be guaranteed following the discussion of Propositions 3, 4 and Corollary 1. The main message of Theorem 1 is that in order to identify the right angle which gives the maximal regularity, we need to choose the values in the grid  $\Delta$ , introduced in (13), to have a slower rate of decrease than the  $\Delta$  used to estimate the function g in (11). This is because in (24), we have  $(\zeta \wedge {\overline{H} - \underline{H}}){{\overline{H} - \underline{H}}^{-1}\underline{H}} < 1$ .

## 5 Numerical Properties

We begin this section by briefly describing a simple, novel simulator for a class of bivariate anisotropic processes. The simulator, along with the other algorithms mentioned in this paper, are implemented in the  $\mathbf{R}$  package  $\mathtt{direg}^1$ .

## 5.1 Anisotropic simulator

Let  $B_1$ ,  $B_2$  be two processes with Hurst exponents  $H_1$  and  $H_2$  respectively. Suppose without loss of generality that  $H_1 \neq H_2$ . In the following, our exposition will be structured assuming that  $B_1$  and  $B_2$  are fractional brownian motions (fBms). In principle, our simulation approach can be generalized to other processes that exhibit the stationary increments property.

Many methods are available to simulate these types of processes, and we do not attempt to provide an exhaustive list. For examples of some papers, see Wood and Chan (1994), Stein (2002) and Coeurjolly and Porcu (2018). A survey can be found in Dieker (2004). In particular, the circulant embedding method described in Wood and Chan (1994) is attractive

<sup>&</sup>lt;sup>1</sup>Freely accessible at https://github.com/sunnywang93/direg.

due to its speed, and can be adapted to simulate processes such as the fBm with stationary increments.

The anisotropic component of the simulator will be our main focus, since there is already a wide array of methods available for simulating the individual processes. Let  $\mathbf{u_1}$  and  $\mathbf{u_2}$  be unit vectors with associated regularities  $H_1$  and  $H_2$ . The vectors can be represented in the canonical basis as  $\mathbf{u_1} = \cos(\alpha)\mathbf{e_1} + \sin(\alpha)\mathbf{e_2}$  and  $\mathbf{u_2} = -\sin(\alpha)\mathbf{e_1} + \cos(\alpha)\mathbf{e_2}$ . The main difficulty of simulating processes on an equally spaced grid along  $\mathbf{u_1}$ ,  $\mathbf{u_2}$  is the existence of negative values when  $\alpha \in [0, 3\pi/2]$ , while the fBm has a domain in  $\mathbb{R}_+$ .

This problem can be resolved by exploiting the stationary increments property of the fBm, given by  $B(t) - B(s) \stackrel{d}{=} B(t-s)$ , where  $\stackrel{d}{=}$  denotes equality in distribution. By using the reference point t=0, we obtain

$$-B(s) \stackrel{d}{=} B(-s). \tag{26}$$

An anisotropic fBm can thus be simulated on any  $\alpha \in [0, \pi]$  by first simulating a fBm on an equally spaced grid in  $[0, |\cos(\alpha)| + \sin(\alpha)]$ , before transforming the negative part using (26). A bivariate process can finally be constructed by applying a function f to the individual processes, for example  $f(B_1, B_2) = B_1 + B_2$ . Our simulator is similar in spirit to the Turning bands approach; see for example Matheron (1973). Psuedocode for our simulator can be found in Algorithm SM.1 of the Supplementary Material.

#### 5.2 Parameter settings and error measures

Observations  $(Y^{(i)}(\mathbf{t}_m), \mathbf{t}_m), 1 \leq i \leq N, 1 \leq m \leq M_0$  were simulated using our algorithm for the sum of two fBms. Other processes (e.g product of two fBms) can be found in the Supplementary Material.

A total of 60 different parameter configurations were explored, consisting of all possible combinations of the following parameter sets: number of curves  $N \in \{100, 150\}$ , number of points along each curve  $M_0 \in \{51^2, 101^2\}$ , noise level  $\sigma \in \{0.1, 0.5, 1\}$ , and angles  $\alpha \in \{\pi/30, \pi/5, \pi/4, \pi/3, \pi/2 - \pi/30\}$ . In both processes, the regularities were fixed to be  $H_1 = 0.8$  and  $H_2 = 0.5$ . In line with our discussion in Section 3.2, the parameter  $\Delta$  was set to be  $\Delta = M_0^{-1/4}$ . The grid of spacings  $\Delta$  involved in the identification process was set to  $\Delta = \{M^{-1/4}, \Delta_1, \ldots, \Delta_{K_0-1}, 0.4\}$ , an evenly spaced grid consisting of  $K_0 = 15$  points. The absolute error is used as a risk measure for each experiment, given by

$$\mathcal{R}_{\alpha} = |\widehat{\widehat{\alpha}} - \alpha|,$$

where  $\hat{\hat{\alpha}}$  is the adjusted estimate given by (16). Parameter settings for anisotropic detection can be found in Table 1.

#### 5.3 Empirical Results

Boxplots for the simulation results can be seen in Figure 3. The risk can be seen to be very small, below 0.1 for all different configurations, even in the extremely high noise setting  $\sigma = 1$ . In fact, we see that our Algorithms are fairly robust to noise, in the sense that the risk increase less than proportionately to the noise levels. As seen in Section 7, the levels of accuracy observed in Figure 3 is sufficient to achieve lower risk levels for applications such as smoothing.

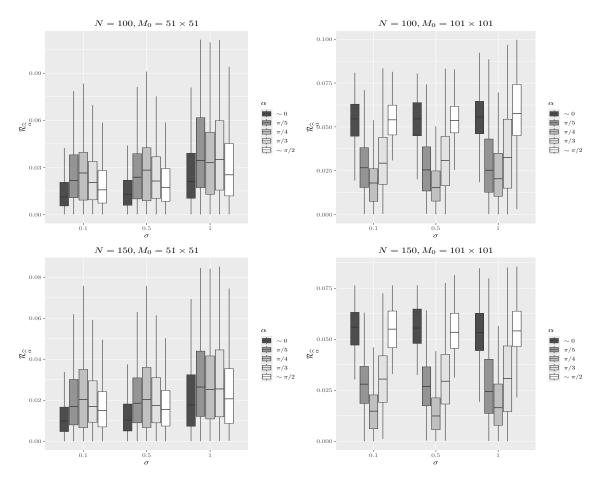


Figure 3: Results for risk of estimated angles  $\alpha$  (with correction). N is the number of curves,  $M_0$  the number of observed points along each curve, and  $\sigma$  is the noise level.

## 6 Discussion

In this section we discuss some key aspects of our methodology.

#### 6.1 Computational Considerations

The computational complexity of Algorithm 1 is driven primarily by the identification process, due to the additional loop over the grid of spacings  $\Delta$ . Since we are performing a linear grid search in each basis vector containing  $\sqrt{M_0}$  points, the complexity of nearest neighbor interpolation for each surface is  $O(M_0)$ , resulting in  $O(N \times M_0)$  for N sample paths. By searching over  $M_0$  points to determine the closest point to each  $\mathbf{t}_m$  in terms of  $\ell_1$  norm, the complexity of computing  $\hat{\sigma}^2$  is  $O(N \times M_0)$ , so the complexity of  $\hat{H}_{\mathbf{v}(\beta)}(\mathbf{t}, \Delta)$  is  $O(N \times M_0)$  for each  $\mathbf{t}$ ,  $\Delta$ . The complexity of the full identification process is therefore  $O(N \times \#\tilde{T} \times K_0 \times M_0)$ . In the context of fda, a complexity of at least  $O(N \times \#\tilde{T} \times M_0)$  is to be expected. Since  $K_0$  is relatively small (e.g 15 points), our algorithm is reasonably good in terms of computational complexity, considering the possible gains in the rates of convergence.

Clearly, the simulation described in Section 5.1 depends on the method used to generate the individual fBms. Once the fBms are given, only a linear search over  $\#\tilde{\mathcal{T}}$  grid points is required. Using a fast simulation method such as the circulant embedding method in Wood and Chan (1994), individual one dimensional curves can be simulated in  $O(\{\#\tilde{\mathcal{T}} \times \log(\#\tilde{\mathcal{T}})\}^{1/2})$  time. Thus the simulation of N surfaces can be done in  $O(N \times \#\tilde{\mathcal{T}} \times \log(\#\tilde{\mathcal{T}}))$ . To the best of our knowledge, we do not know of any simulation algorithm in the context of fda that has better computational complexity.

#### 6.2 Singularity along the maximizing direction

Lemma 1 states that there is a singularity present in the concept of directional regularity, in the sense that there exists only one direction for which the regularity is maximal. Since the angles  $\alpha$  are not expected to be estimated perfectly, why can there be a gain in convergence rates, as seen in the empirical results in Sections 5.3?

The answer lies in the intrinsic nature of directional regularity, which is itself intimately related to the mean-squared variations of a process. It is an "infinitesimal" concept, in the sense that

$$\lim_{\Delta \to 0} \frac{\theta_{\mathbf{u}}(\mathbf{t})}{L_{\mathbf{u}}(\mathbf{t})\Delta^{2H_{\mathbf{u}}}} = 1.$$

However, the limiting case cannot be obtained with finite precision computers. In reality, the "true" directional regularity" that one observes is given by the proxy  $H_{\mathbf{u}(\beta)}(\Delta)$ . This partly explains the observed "continuity" associated to the directional regularity in practice, so that the estimate of  $\alpha$  only needs to be sufficiently small in order for gains in the rate to be achieved.

A more precise, formal perspective can be taken through the lens of Proposition 2, found in the Supplementary Material. In the upper bound of  $H_{\mathbf{u}(\beta_1)} - H_{\mathbf{u}(\beta_2)}$ , we observe two competing terms, in the form of  $\Delta^{2(\underline{H}-H_{\mathbf{u}(\beta_2)})}$  and  $(\beta_1 - \beta_2)^{2\underline{H}}$ . In order for  $H_{\mathbf{u}(\beta_1)} - H_{\mathbf{u}(\beta_2)}$  to converge to zero, it is necessary that the condition

$$\lim_{\Delta \to 0} \frac{(\beta_1 - \beta_2)^{2\underline{H}}}{\Lambda^{2(H_{\mathbf{u}}(\beta_2)} - \underline{H})} = 0 \tag{27}$$

is satisfied. In other words,  $\beta_1 - \beta_2 = o(\Delta^{H_{\mathbf{u}(\beta_2)}/\underline{H}-1}) = o(1)$ , (27) can be loosely interpreted as saying "for directions that are close enough to each other, the proxies in (12), of the directional regularity stays somewhat close"; see Proposition 2.

#### 6.3 Random design

In the case of random design, where the surfaces are observed at random, discrete points, our methodology can be applied by first smoothing the surfaces. Only mild moment conditions are required on the rate of approximations.

## 7 Applications

In this section, we discuss concrete applications of our directional regularity methodology. They serve as a strong motivation for performing a change of basis using our methodology as a standard pre-processing step.

#### 7.1 Smoothing Bivariate Functional Data

Let  $\{X(\mathbf{t}), \mathbf{t} \in \mathcal{T} \subset \mathbb{R}^2\}$  be a bi-variate stochastic process satisfying (2), with maximizing regularity along the direction  $\mathbf{u_1} = \cos(\alpha)\mathbf{e_1} + \sin(\alpha)\mathbf{e_2}$ . Following the preceding sections, our exposition will be centered around the common design case, although this is not necessary. Observations come in the form of pairs  $\mathcal{D}_0 = (Y_m^{(i)}, \mathbf{t}_m), 1 \leq m \leq M_0, 1 \leq i \leq N$ , generated under

$$Y_m^{(i)} = X^{(i)}(\mathbf{t}_m) + \sigma e_m^{(i)}, \qquad 1 \le m \le M_0, 1 \le i \le N,$$

where  $e_m^{(i)}$  are i.i.d centered random variables with unit variance. We call  $\mathcal{D}_0$  the learning set.

Consider a new realization  $X^{new}$  of X, where the observed pairs  $\mathcal{D}_1 = (Y_m^{new}, \mathbf{t}_m), 1 \le m \le M_0$  are generated from

$$Y_m^{new} = X^{new}(\mathbf{t}_m) + \sigma e_m^{new}, \qquad 1 \le m \le M_0,$$

where  $e_m^{new}$  are i.i.d centered random variables with unit variance and  $X^{new}$  and  $e_m^{new}$  are independent. We refer to  $\mathcal{D}_1$  as the online set.

Our goal is the recovery of  $X^{new}(\mathbf{t}_m)$  with  $\mathcal{D}_0$ , using a suitable estimator  $\hat{X}^{new}(\mathbf{t}_m)$ . Several methodologies for smoothing multivariate functional data currently exist. For example, Ramsay (2002), Sangalli et al. (2013), Wood et al. (2008) consider spatial regression using a penalty that involves the Laplacian. These do not take the anisotropy of the process into account. Azzimonti et al. (2015) and Bernardi et al. (2018) extends these previous approaches by using a penalty term involving the partial different operator, and takes the anisotropy of the process into account. All these methods assume that the processes are differentiable for the penalty to be well defined. This assumption does not always hold in practice, and we propose an approach which works for non-differentiable processes.

The parameters of  $\hat{X}^{new}(\mathbf{t}_m)$  are estimated from the learning set. Let  $R_{\alpha}$  be a clockwise rotation matrix given by

$$R_{\alpha} = \begin{pmatrix} \cos(\alpha) & \sin(\alpha) \\ -\sin(\alpha) & \cos(\alpha) \end{pmatrix}.$$

Define a new process by applying the rotation matrix to the sampling points, denoted by

$$Z(\mathbf{t}) := X(R_{\alpha}^{-1} \cdot \mathbf{t}), \quad \forall \mathbf{t} \in \mathcal{T}.$$

It can be seen easily that  $Z(\mathbf{t})$  admits a larger effective smoothness along the canonical basis. It is thus beneficial to work instead with Z instead of X on the canonical basis. In practice, this transformed process can be obtained by performing a change-of-basis after estimating the rotation matrix  $R_{\alpha}$  using our methodology.

For simplicity, we fix the smoother to be the Nadaraya-Watson estimator with the multiplicative Epanechnikov kernel  $K : \mathbb{R}^2 \to \mathbb{R}_+$ , supported on  $[-1,1] \times [-1,1]$ , where

$$K(\mathbf{s}) = K_{ep}(s_1) \times K_{ep}(s_2), \quad \forall \mathbf{s} = (s_1, s_2) \in \mathbb{R}^2, \text{ and } K_{ep}(x) = \frac{3}{4}(1 - x^2)\mathbb{1}_{\{|x| \le 1\}}.$$

Furthermore,  $\mathbf{B} = \operatorname{diag}(h_1^{-1}, h_2^{-1})$  is a positive definite bandwidth matrix. Using the rule 0/0 = 0, the Nadaraya-Watson estimator is given by

$$\hat{Z}^{new}(\mathbf{t};\mathbf{B}) = \sum_{m=1}^{M_0} Y_m^{new} \frac{K\left(\mathbf{B}(R_\alpha \mathbf{t}_m^{new} - \mathbf{t})\right)}{\sum_{m=1}^{M_0} K\left(\mathbf{B}(R_\alpha \mathbf{t}_m^{new} - \mathbf{t})\right)}.$$

The bandwidths should adapt to the regularity of the process Z to obtain the optimal rate of convergence. In particular, the bandwidths should be selected adaptively to the intrinsic anisotropy of the process. This can be achieved through a plug-in bandwidth rule when explicit risk bounds are available and directly estimable from the data. The estimate of  $X^{new}$  is then obtained by

$$\hat{X}^{new}(\mathbf{t}, \mathbf{B}) = \hat{Z}^{new}(R_{\alpha}\mathbf{t}, \mathbf{B}), \quad \forall \mathbf{t} \in \mathcal{T}.$$

Let  $B(\mathbf{0}, r)$  denote the ball centered at the origin of  $\mathbb{R}^2$  with radius r. Consider the  $L^2$  risk of  $\widehat{Z}^{new}$ , given by

$$\mathcal{R}\left(\mathbf{B}, M_{0}\right) = \mathbb{E}\left[\|\widehat{Z}^{new}(\cdot ; \mathbf{B}) - Z^{new}(\cdot)\|_{2}\right] = \mathbb{E}\left[\|\widehat{X}^{new}(\cdot ; \mathbf{B}) - X^{new}(\cdot)\|_{2}\right],$$

where the second inequality is given by substitution and the fact that the matrix  $R_{\alpha}$  is with determinant 1. The pointwise risk is given by

$$\mathcal{R}(\mathbf{t}, \mathbf{B}, M_0) = \mathbb{E}\left[\left|\widehat{X}^{new}(\mathbf{t}; \mathbf{B}) - X^{new}(\mathbf{t})\right|^2\right],$$

Observe that Fubini's theorem implies  $\mathcal{R}(\mathbf{B}, M_0) = ||\mathcal{R}(\cdot, \mathbf{B}, M_0)||_1$ , so the integrated risk can readily be recovered from the pointwise risk. Proposition 5 provides a pointwise risk bound. Assumptions can be found in the Appendix.

**Proposition 5.** Let  $h_1 > 0$  and  $h_2 > 0$  in a bandwidth range satisfying

$$\max\{h_1, h_2\} \to 0$$
, and  $\sqrt{M_0} \times \min\{h_1, h_2\} \to +\infty$ .

Then the following risk bounds hold:

$$\mathcal{R}(\mathbf{B}, M_0) \lesssim \left\{ \frac{1}{M_0 h_1 h_2} + h_1^{2H_1} + h_2^{2H_2} \right\}.$$

The proof is provided in the Supplementary Material. The following corollary provides the optimal bandwidth with respect to the  $L^1$  norm.

Corollary 2. Under the same assumptions of Proposition 5, the optimal bandwidths  $h_1^*$  and  $h_2^*$  satisfies

$$h_1^* \simeq \left(\frac{1}{M_0}\right)^{\frac{H_2}{2H_1H_2+H_1+H_2}}, \quad h_2^* \simeq \left(\frac{1}{M_0}\right)^{\frac{H_1}{2H_1H_2+H_1+H_2}}.$$

Moreover, if  $h_1^*$  and  $h_2^*$  is used for smoothing, the following risk is obtained:

$$\mathcal{R}(\mathbf{B}^*, M_0) \lesssim M_0^{-\frac{2\omega}{2\omega+1}},$$

where  $\omega$  is the "effective smoothness", defined by the relation

$$\frac{1}{H_1} + \frac{1}{H_2} = \frac{1}{\omega}.$$

All the quantities in Corollary 2 are estimable from the data using our methodology. Structural adaptation enables the optimal bandwidths to be chosen according to Corollary 2, obtaining the anisotropic rates of convergence, when the intrinsic anisotropy is not in the direction of the canonical basis. By working only on the canonical basis, the rates of convergence that is generally obtained corresponds to the isotropic rate. This is confirmed by our simulation study, which we discuss now.

Our simulation study aims to compare the  $L^1$  risk of smoothing, with and without a change of basis. Surfaces corresponding to the sum of fBms with regularities  $H_1=0.8,\,H_2=0.5$  were simulated using the Algorithm described in Section 5.1. The angles  $\alpha$  were given by  $\alpha \in \{\pi/3, 5\pi/6\}$ . N=150 surfaces were generated with  $M_0=101$  evenly spaced sampling points. Gaussian noise  $\sigma e_m^{(i)}$  were added, where  $e_m^{(i)} \stackrel{iid}{\sim} \mathcal{N}(0,1)$  and  $\sigma=0.05$ . Estimates of  $\alpha$  were obtained with Algorithm 1, with  $\Delta=M_0^{-1/4},\,\Delta=\{M^{-1/4},\Delta_1,\ldots,\Delta_{K_0-1},0.4\}$ , and  $\#\Delta=15$ .

The online set, consisting of one surface per replication, were generated from the same process, for a total of 400 replications. The true surface was first generated on an equally spaced grid of 201 points on  $\mathcal{T}$  without noise. Nearest neighbor interpolation was then performed to discretize the process onto an grid of 101 points. The same Gaussian noise was added as the learning set.

For the anisotropic setp, a change of basis is performed on the online set. The minimum and maximum regularities were estimated using (10) and (12). The bandwidths were selected

according to Corollary 2. In the isotropic setup, no change of basis is performed, and the bandwidths were similarly selected according to Corollary 2, with  $H_1 = H_2$ . A multiplicative kernel was used, where the Epachenikov kernel was used in each dimension.

The risk measure was taken to be the relative risk, given by

$$\mathcal{R}_{rel} = rac{\mathcal{R}_{ani}}{\mathcal{R}_{iso}},$$

where  $\mathcal{R}_{ani}$  and  $\mathcal{R}_{iso}$  correspond to the  $L^2$  anisotropic and isotropic risk respectively. Simulation results can be seen in Figure 4. We see that with the exception of the angles near the boundary (i.e 0 or  $\pi/2$ ), performing a change of basis leads to a reduction in the  $L^2$  risk, by levels as much as 10%. It is not surprising that at the boundary, the risk is worse, since one is already anisotropic along the canonical basis.

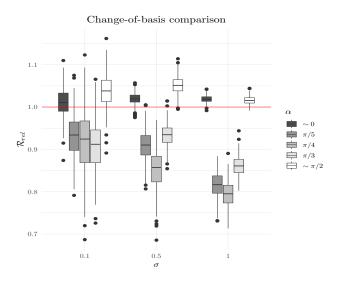


Figure 4: Results for risk of estimated angles  $\alpha$  (with correction). N is the number of curves,  $M_0$  the number of observed points along each curve, and  $\sigma$  is the noise level.

#### 7.2 Anisotropic detection

Our focus so far has been on estimating the direction of the maximizing regularity, which implicitly assumes that anisotropy is present. When the process is intrinsically isotropic, no gains can be made by structural adaptation since the regularity of the process X is invariant to directions. However, there is no real loss in terms of statistical error either, since the underlying regularity remains the same, as implied by Lemma 1. In particular, the rates of convergence do not get degraded, and can only be improved with structural adaptation.

Nevertheless, there might be instances where knowing the presence of anisotropy is relevant for some applications. Some examples include fingerprint verification Jain et al. (1997), Jiang (2005) and texture analysis in materials science Germain et al. (2003). This issue can be naturally addressed using the directional regularity approach, by constructing an anistropic

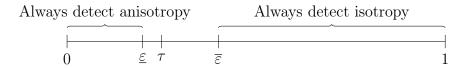


Figure 5: Illustration of the region in which the thresholding parameter  $\tau$  should fall in the case of anisotropy  $(\overline{H} \neq H)$ .

detection procedure based on thresholding. The underlying idea is to consider an event

$$\mathcal{A}(\tau) := \left\{ \left| \underline{\hat{H}} - \widehat{\overline{H}} \right| > \tau \right\},$$

and determine anisotropy based on  $\mathbb{1}_{\mathcal{A}(\tau)}$ , for some threshold  $\tau$  that is appropriately chosen. In particular,  $\tau$  should be selected to account for the estimation errors of  $\underline{\widehat{H}}$  and  $\underline{\widehat{H}}$ .

Let  $\underline{\varepsilon} = |\widehat{\underline{H}} - \underline{H}|$  and  $\overline{\varepsilon} = \overline{H} - \underline{H}$  denote the estimation error of the minimum regularity and the difference of the true regularities respectively. Under anisotropy, for  $M_0$  and N sufficiently large, we have  $\overline{\varepsilon} \ge \underline{\varepsilon}$  with high probability. On the one hand, when  $\underline{H} = \overline{H}$  (i.e isotropy), choosing  $\tau > \underline{\varepsilon}$  accounts for the estimation error so that  $\mathbb{1}_{A(\tau)} = 0$  with high probability. On the other hand, when  $\underline{H} \ne \overline{H}$ , choosing  $\tau < \overline{\varepsilon}$  is necessary to avoid falsely detecting isotropy. An illustration of this can be seen in Figure 5 for the case of anisotropy.

Since  $\underline{\varepsilon}$  is unknown in practice, we construct a data-driven procedure to estimate it, which we denote  $\underline{\hat{\varepsilon}}$ . Let  $\beta = \{\beta_1, \dots, \beta_J\}, 0 < J < \infty$  be a random set of angles, where  $J = J(N, M_0)$  is an integer that depends on the sample size. Let  $\beta^{\perp} = \{\beta_1^{\perp}, \dots, \beta_J^{\perp}\}$  be the set of angles orthogonal to  $\beta$ , where  $\beta_j^{\perp} = \beta_j + \pi/2$ ,  $\forall j = 1, \dots, J$ . The main idea is to estimate the minimum regularity associated to each  $\beta_j$  and  $\beta_j^{\perp}$ , and compute the average difference between these two estimates, given by

$$\widehat{\underline{\varepsilon}} = \frac{1}{J} \sum_{j=1}^{J} \underline{\varepsilon}_{j},\tag{28}$$

where for all j = 1, ..., J, we have

$$\underline{\varepsilon}_{j} = \left| \widecheck{H}_{\mathbf{u}(\beta_{j})} - \widecheck{H}_{\mathbf{u}(\beta_{j}^{\perp})} \right|, \text{ and } \widecheck{H}_{\mathbf{u}(\beta)} = \frac{1}{\#\Delta} \sum_{k=1}^{K_{0}} \widehat{H}_{\mathbf{u}(\beta)}(\Delta_{k}).$$

The principle for this approach is rooted in Lemma 1, which states that under anisotropy, there exists only one maximising direction  $\mathbf{u}(\alpha)$ . Thus if we take any other random direction  $\mathbf{v}(\beta)$ ,  $\beta \neq \alpha$ , then the regularity that we will "catch" corresponds to the minimum one.

The quantity  $\hat{\underline{\varepsilon}}$  in (28) estimates the "irreducible error" that arises in estimating the worst regularity  $\underline{H}$  by simply changing directions, exemplified by Proposition 2. In order to avoid always detecting anisotropy, this error needs to be taken into account, so that  $\tau > \underline{\varepsilon}$ . Averaging the estimated regularities over a grid of  $\Delta$ 's provides added robustness since  $\hat{H}_{\mathbf{u}(\beta)}(\Delta_k)$  is no longer simply an auxiliary quantity.

There are two reasons for computing the  $\underline{\varepsilon}_{j}$ 's using different groups of estimates in  $\beta$  and  $\beta^{\perp}$ . The first is to preserve the independence between summands when computing  $\underline{\hat{\varepsilon}}$  in (28). The second is to ensure that the angles are sufficiently well separated to ensure that the difference in the estimates are not driven by the proximity of angles; see Proposition 2. The threshold is then set to

$$\tau = \widehat{\underline{\varepsilon}} + \exp(-\log(M_0)^{\xi}), \tag{29}$$

for some  $0 < \xi < 0$ . The extra  $\exp(-\log(M_0)^{\xi})$  term in (29) converges to zero slower than the rate of convergence of  $\underline{\hat{H}}$ , and ensures that the strict inequality  $\underline{\varepsilon} < \tau < \overline{\varepsilon}$  is preserved for any  $M_0$  large enough. Algorithm 2 provides a summary of the anisotropic detection procedure.

#### Algorithm 2 Anisotropic Detection

```
Require: Data (Y^{(j)}(\mathbf{t}_m), \mathbf{t}_m), Grid \widetilde{\mathcal{T}} = \{\mathbf{t}_1, \dots, \mathbf{t}_p\}; Integer J; Estimated Angle \widehat{\widehat{\alpha}}
Initialize H \leftarrow \emptyset;

1: for j = 1, \dots J do

2: Sample \beta_j \sim \text{Unif}([\widehat{\widehat{\alpha}} + \pi/4, \widehat{\widehat{\alpha}} + 3\pi/4]);

3: Estimate \widehat{H}_j = \widehat{H}_{\mathbf{v}(\beta_j)} according to (12);

4: H \leftarrow \widehat{H}_j \bigcup H;

5: end for

6: Compute \widehat{\varepsilon} according to (28);

7: Compute \tau according to (29);

8: return \mathbb{1}_{\mathcal{A}(\tau)}; \triangleright 1 indicates anisotropy, isotropy otherwise
```

In theory, the set of angles  $\beta$  can be chosen randomly, as long as  $\beta \neq \pm \hat{\alpha}$ . However, in order to avoid any "continuity" issues, each  $\beta_j$  should be sufficiently far away from  $\hat{\alpha}$ . We thus suggest to sample the angles from a uniform distribution, as seen in Algorithm 2. The power  $\xi$  in (29), which governs the rate of convergence, only needs to be  $\xi \in (0,1)$  in theory. Following Golovkine et al. (2023), we choose  $\xi = 1/3$ , a value that seems to work well in practice. The integer  $J(N, M_0)$  should be increasing with N and  $M_0$ , so that  $\hat{\underline{\varepsilon}}$  eventually converges. In view of computational efficiency, we suggest to select  $J(N, M_0) = \lceil (N \times M_0)^{1/4} \rceil$ , which is aligned with the rate of convergence of  $\hat{H}$  and also works well in practice.

We establish the consistency of Algorithm 2 in the following proposition.

**Proposition 6.** Let  $\widehat{H} = \widehat{H}_{\mathbf{u}(\widehat{\alpha})}$ ,  $\widehat{\underline{H}} = \widehat{H}_{\mathbf{u}(\widehat{\alpha}+\pi/2)}$ , and  $\tau$  be defined as in Algorithm 2. Suppose that the assumptions of Corollary 1 hold true. Then Algorithm 2 is consistent, in the sense that

$$\lim_{N,M_0\to\infty}\mathbb{P}\left(\left|\widehat{\overline{H}}-\widehat{\underline{H}}\right|>\tau,\underline{H}\neq\overline{H}\right)=1,$$

and

$$\lim_{N,M_0\to\infty}\mathbb{P}\left(\left|\widehat{\overline{H}}-\underline{\widehat{H}}\right|>\tau,\underline{H}=\overline{H}\right)=0.$$

The proof can be found in the Supplementary Material.

Simulation results for the anisotropic detection procedure described in Section 7.2 can be seen in Table 1. The percentage column indicates the percentage of cases classified as

Setup	$\overline{H}$	σ	$M_0$	Percentage
Isotropic	0.5	0.1	$51 \times 51$	0
Isotropic	0.5	0.1	$101 \times 101$	0
Anisotropic	0.8	0.1	$51 \times 51$	35.8
Anisotropic	0.8	0.1	$101 \times 101$	42.4
Anisotropic	0.9	0.1	$51 \times 51$	80.6
Anisotropic	0.9	0.1	$101 \times 101$	97

Table 1: Table showing the results of the anisotropic detection approach using thresholding. Percentage column indicates the percentage of the cases classified as anisotropic (i.e  $\mathbb{1}_{\mathcal{A}} = 1$ ) for the different setups.

anisotropic ( $\mathbb{1}_{\mathcal{A}} = 1$ ). In the isotropic case, we achieve virtually perfect classification, even for relatively small values of  $M_0$ . In the anisotropic case, we require either a sufficiently large number of points observed on each surface, or for the difference  $\overline{H} - \underline{H}$  to be well-separated. When the difference in regularities is large enough, we can achieve almost perfect classification for  $M_0 = 101 \times 101$ . In the context of regularity estimation and anisotropic detection, this is a relatively small number of points. For example, Richard (2016) constructs a statistical test for isotropic detection, where the number of surfaces N plays a more important role. In his simulations, N = 6000, a much larger quantity.

## Acknowledgements

We thank Valentin Patilea for a careful reading of this paper, and providing detailed suggestions and valuable feedback.

## **Funding**

Sunny Wang gratefully acknowledge support from PIA EUR DIGISPORT project (ANR-18-EURE-0022).

## Supplementary Material

In the supplement, we provide detailed proofs for the Propositions, Lemmas and Theorems in the main paper. Moreover, additional simulation results for different processes are available.

#### References

- Ammous, S., Dedecker, J., and Duval, C. (2024). Adaptive directional estimator of the density in  $\mathbb{R}^d$  for independent and mixing sequences. J. Multivariate Anal., 203:105332.
- Azzimonti, L., Sangalli, L. M., Secchi, P., Domanin, M., and Nobile, F. (2015). Blood flow velocity field estimation via spatial regression with PDE penalization. *J. Amer. Statist. Assoc.*, 110(511):1057–1071.
- Belloni, A., Chernozhukov, V., Chetverikov, D., and Kato, K. (2015). Some new asymptotic theory for least squares series: pointwise and uniform results. *J. Econometrics*, 186(2):345–366.
- Bernardi, M. S., Carey, M., Ramsay, J. O., and Sangalli, L. M. (2018). Modeling spatial anisotropy via regression with partial differential regularization. *J. Multivariate Anal.*, 167:15–30.
- Coeurjolly, J.-F. and Porcu, E. (2018). Fast and exact simulation of complex-valued stationary Gaussian processes through embedding circulant matrix. *J. Comput. Graph. Statist.*, 27(2):278–290.
- Davies, S. and Hall, P. (1999). Fractal analysis of surface roughness by using spatial data. J. R. Stat. Soc. Ser. B Stat. Methodol., 61(1):3–37. With discussion and a reply by the authors.
- Dieker, T. (2004). Simulation of fractional brownian motion.
- Fan, Y. and Guerre, E. (2016). Multivariate local polynomial estimators: Uniform boundary properties and asymptotic linear representation. In *Essays in Honor of Aman Ullah*, volume 36, pages 489–537. Emerald Group Publishing Limited.
- Germain, C., Da Costa, J., Lavialle, O., and Baylou, P. (2003). Multiscale estimation of vector field anisotropy application to texture characterization. *Signal Processing*, 83(7):1487–1503.
- Golovkine, S., Klutchnikoff, N., and Patilea, V. (2022). Learning the smoothness of noisy curves with application to online curve estimation. *Electron. J. Stat.*, 16(1):1485–1560.
- Golovkine, S., Klutchnikoff, N., and Patilea, V. (2023). Adaptive optimal estimation of irregular mean and covariance functions. arxiv:2108.06507v2.
- Herbin, E. (2006). From N parameter fractional Brownian motions to N parameter multi-fractional Brownian motions. Rocky Mountain J. Math., 36(4):1249-1284.
- Horváth, L. and Kokoszka, P. (2012). *Inference for functional data with applications*. Springer Series in Statistics. Springer, New York.
- Jain, A., Hong, L., and Bolle, R. (1997). On-line fingerprint verification. *IEEE Trans. Pattern Anal. Mach. Intell.*, 19(4):302–314.

- Jiang, X. (2005). On orientation and anisotropy estimation for online fingerprint authentication. *IEEE Trans. Signal Process.*, 53(10):4038–4049.
- Kassi, O., Klutchnikoff, N., and Patilea, V. (2023). Learning the regularity of multivariate functional data.
- Kokoszka, P. and Reimherr, M. (2017). *Introduction to functional data analysis*. Texts in Statistical Science Series. CRC Press, Boca Raton, FL.
- Lepski, O. (2015). Adaptive estimation over anisotropic functional classes via oracle approach. Ann. Statist., 43(3):1178–1242.
- Lepski, O. V. and Rebelles, G. (2020). Structural adaptation in the density model. *Math. Stat. Learn.*, 3(3-4):345–386.
- Maissoro, H., Patilea, V., and Vimond, M. (2024). Adaptive estimation for weakly dependent functional times series.
- Matheron, G. (1973). The intrinsic random functions and their applications. *Advances in Appl. Probability*, 5:439–468.
- Ramsay, J. O. and Silverman, B. W. (2005). Functional data analysis. Springer Series in Statistics. Springer, New York, second edition.
- Ramsay, T. (2002). Spline smoothing over difficult regions. J. R. Stat. Soc. Ser. B Stat. Methodol., 64(2):307–319.
- Revuz, D. and Yor, M. (1999). Continuous martingales and Brownian motion, volume 293 of Grundlehren der mathematischen Wissenschaften [Fundamental Principles of Mathematical Sciences]. Springer-Verlag, Berlin, third edition.
- Richard, F. J. P. (2016). Tests of isotropy for rough textures of trended images. *Statist. Sinica*, 26(3):1279–1304.
- Samarov, A. and Tsybakov, A. (2004). Nonparametric independent component analysis. Bernoulli, 10(4):565–582.
- Sangalli, L. M., Ramsay, J. O., and Ramsay, T. O. (2013). Spatial spline regression models. J. R. Stat. Soc. Ser. B. Stat. Methodol., 75(4):681–703.
- Shen, J. and Hsing, T. (2020). Hurst function estimation. Ann. Statist., 48(2):838 862.
- Stein, M. L. (2002). Fast and exact simulation of fractional Brownian surfaces. *J. Comput. Graph. Statist.*, 11(3):587–599.
- Tsybakov, A. B. (2009). *Introduction to nonparametric estimation*. Springer Series in Statistics. Springer, New York. Revised and extended from the 2004 French original, Translated by Vladimir Zaiats.

- Wang, S. G., Patilea, V., and Klutchnikoff, N. (2024+). Adaptive functional principal components analysis. J. R. Stat. Soc. Ser. B. Stat. Methodol.
- Wood, A. T. A. and Chan, G. (1994). Simulation of stationary Gaussian processes in  $[0,1]^d$ . J. Comput. Graph. Statist., 3(4):409-432.
- Wood, S. N., Bravington, M. V., and Hedley, S. L. (2008). Soap film smoothing. J. R. Stat. Soc. Ser. B Stat. Methodol., 70(5):931–955.

## Structural adaptation via directional regularity: rate accelerated estimation in multivariate functional data Supplementary Material

Omar Kassi, Sunny G.W. Wang

December 30, 2024

In this supplementary material, detailed proofs to the statements in the main paper are provided.  $a_n \sim b_n$  denotes  $\lim_{n\to\infty} a_n/b_n = 1$ , while  $a \wedge b = \min\{a,b\}$  and  $a \vee b = \max\{a,b\}$ . As usual,  $a_n = o(b_n)$  means that  $\lim_{n\to\infty} a_n/b_n = 0$ , while  $a_n = O(b_n)$  denotes  $\limsup_{n\to\infty} a_n/b_n \leq C$ . Finally,  $a_n \approx b_n$  means that  $0 < \liminf_{n\to\infty} a_n/b_n \leq \lim\sup_{n\to\infty} a_n/b_n < \infty$ .

#### 1 Proofs

Proof of Lemma 1. Let  $\mathbf{t} \in \mathcal{T}$ . In the case where  $\mathbf{v} = \pm \mathbf{u_2}$ , Lemma 1 is a direct consequence of Definition 1. We will prove the case where  $\mathbf{v} \neq \pm \mathbf{u_2}$  by examining the mean-squared variation  $\theta_{\mathbf{v}}$ .

Let  $\mathbf{v} = \langle \mathbf{v}, \mathbf{u_1} \rangle \mathbf{u_2} + \langle \mathbf{v}, \mathbf{u_2} \rangle \mathbf{u_2} =: a_1 \mathbf{u_1} + a_2 \mathbf{u_2}$ . The mean squared variation  $\theta$  along the direction  $\mathbf{v}$  can be decomposed as follows:

$$\theta_{\mathbf{v}}(\mathbf{t}, \Delta) = \mathbb{E}\left[\left\{X\left(\mathbf{t} - \frac{\Delta}{2}\mathbf{v}\right) - X\left(\mathbf{t} + \frac{\Delta}{2}\mathbf{v}\right)\right\}^{2}\right]$$
$$= A_{1} + A_{2} + R,$$

where

$$A_{1} := \mathbb{E}\left[\left\{X\left(\mathbf{t} - \frac{a_{1}\Delta}{2}\mathbf{u_{1}} - \frac{a_{2}\Delta}{2}\mathbf{u_{2}}\right) - X\left(\mathbf{t} + \frac{a_{1}\Delta}{2}\mathbf{u_{1}} - \frac{a_{2}\Delta}{2}\mathbf{u_{2}}\right)\right\}^{2}\right],$$

$$A_{2} := \mathbb{E}\left[\left\{X\left(\mathbf{t} + \frac{a_{1}\Delta}{2}\mathbf{u_{1}} - \frac{a_{2}\Delta}{2}\mathbf{u_{2}}\right) - X\left(\mathbf{t} + \frac{a_{1}\Delta}{2}\mathbf{u_{1}} + \frac{a_{2}\Delta}{2}\mathbf{u_{2}}\right)\right\}^{2}\right],$$

$$R := 2\mathbb{E}\left[\left\{X\left(\mathbf{t} - \frac{a_{1}\Delta}{2}\mathbf{u_{1}} - \frac{a_{2}\Delta}{2}\mathbf{u_{2}}\right) - X\left(\mathbf{t} + \frac{a_{1}\Delta}{2}\mathbf{u_{1}} - \frac{a_{2}\Delta}{2}\mathbf{u_{2}}\right)\right\}\right].$$

$$\times \left\{X\left(\mathbf{t} + \frac{a_{1}\Delta}{2}\mathbf{u_{1}} - \frac{a_{2}\Delta}{2}\mathbf{u_{2}}\right) - X\left(\mathbf{t} + \frac{a_{1}\Delta}{2}\mathbf{u_{1}} + \frac{a_{2}\Delta}{2}\mathbf{u_{2}}\right)\right\}\right].$$

We will handle each of these terms separately. By Definition 1, we have

$$A_1 = L_{\mathbf{u_1}} \left( \mathbf{t} - \frac{a_2 \Delta}{2} \mathbf{u_2} \right) |a_1 \Delta|^{2H_{\mathbf{u_1}} \left( \mathbf{t} - \frac{a_2 \Delta}{2} \mathbf{u_2} \right)} + O\left( |a_1 \Delta|^{2H_{\mathbf{u_1}} \left( \mathbf{t} - \frac{a_2 \Delta}{2} \mathbf{u_2} \right) + \zeta} \right).$$

Since  $L_{\mathbf{u_1}}$  and  $H_{\mathbf{u_1}}$  are continuously differentiable, by performing a first-order Taylor expansion, we obtain

$$L_{\mathbf{u_1}}\left(\mathbf{t} - \frac{a_2\Delta}{2}\mathbf{u_2}\right) = L_{\mathbf{u_1}}\left(\mathbf{t}\right) - \frac{a_2\Delta}{2}\partial_{\mathbf{u_2}}L_{\mathbf{u_1}}(\mathbf{t}) + o(\Delta),$$

and

$$H_{\mathbf{u_1}}\left(\mathbf{t} - \frac{a_2\Delta}{2}\mathbf{u_2}\right) = H_{\mathbf{u_1}}\left(\mathbf{t}\right) + \frac{a_2\Delta}{2}\partial_{\mathbf{u_2}}H_{\mathbf{u_2}}(\mathbf{t}) + o(\Delta),$$

where  $\partial_{\mathbf{u_2}}$  denotes the partial derivative along the direction  $\mathbf{u_2}$ . Thus, we have

$$|a_{1}\Delta|^{2H_{\mathbf{u}_{1}}\left(\mathbf{t}-\frac{a_{2}\Delta}{2}\mathbf{u}_{2}\right)} = |a_{1}\Delta|^{2H_{\mathbf{u}_{1}}\left(\mathbf{t}\right)+a_{2}\Delta\partial_{\mathbf{u}_{2}}H_{\mathbf{u}_{2}}\left(\mathbf{t}\right)+o(\Delta)}$$

$$= |a_{1}\Delta|^{2H_{\mathbf{u}_{1}}\left(\mathbf{t}\right)} \times \exp\left(a_{2}\Delta\partial_{\mathbf{u}_{2}}H_{\mathbf{u}_{2}}\left(\mathbf{t}\right)\log|a_{1}\Delta|+o(\Delta)\log|a_{1}\Delta|\right)$$

$$= |a_{1}\Delta|^{2H_{\mathbf{u}_{1}}\left(\mathbf{t}\right)} \times \left\{1 + a_{2}\Delta\partial_{\mathbf{u}_{2}}H_{\mathbf{u}_{2}}\left(\mathbf{t}\right)\log|a_{1}\Delta|+o(\Delta)\log|a_{1}\Delta|\right\}$$

$$= |a_{1}\Delta|^{2H_{\mathbf{u}_{1}}\left(\mathbf{t}\right)} + O\left(\Delta^{2H_{\mathbf{u}_{1}}+1}\log(\Delta)\right).$$

This allows us to conclude that

$$A_1 = L_{\mathbf{u_1}}(\mathbf{t}) |a_1 \Delta|^{2H_{\mathbf{u_1}}} + O\left(\Delta^{2H_{\mathbf{u_1}}+\zeta}\right) + O\left(\Delta^{2H_{\mathbf{u_1}}(\mathbf{t})+1} \log(\Delta)\right). \tag{SM.1}$$

Employing similar arguments, we also obtain

$$A_2 = L_{\mathbf{u_2}}(\mathbf{t})|a_2\Delta|^{2H_{\mathbf{u_2}}(\mathbf{t})} + O\left(\Delta^{2H_{\mathbf{u_2}}(\mathbf{t})+\zeta}\right) + O\left(\Delta^{2H_{\mathbf{u_2}}(\mathbf{t})+1}\log(\Delta)\right). \tag{SM.2}$$

Finally, an application of Cauchy-Schwarz inequality gives us

$$R = O\left(\Delta^{H_{\mathbf{u_1}}(\mathbf{t}) + H_{\mathbf{u_2}}(\mathbf{t})}\right). \tag{SM.3}$$

Collecting (SM.1), (SM.2) and (SM.3), we have

$$\theta_{\mathbf{v}}(\mathbf{t}, \Delta) = L_{\mathbf{u_1}}(\mathbf{t})|a_1\Delta|^{2H_{\mathbf{u_1}}} + L_{\mathbf{u_2}}(\mathbf{t})|a_2\Delta|^{2H_{\mathbf{u_2}}} + O\left(\Delta^{H_{\mathbf{u_1}}(\mathbf{t}) + H_{\mathbf{u_2}}(\mathbf{t})}\right) + O\left(\Delta^{2H_{\mathbf{u_1}} + \zeta}\right) + O\left(\Delta^{2H_{\mathbf{u_1}}(\mathbf{t}) + 1}\log(\Delta)\right)O\left(\Delta^{2H_{\mathbf{u_2}} + \zeta}\right) + O\left(\Delta^{2H_{\mathbf{u_2}}(\mathbf{t}) + 1}\log(\Delta)\right).$$
 (SM.4)

When  $H_{\mathbf{u_1}}(\mathbf{t}) < H_{\mathbf{u_2}}(\mathbf{t})$  the dominating term in (SM.4) is clearly given by  $L_{\mathbf{u_1}}(\mathbf{t})|a_1\Delta|^{2H_{\mathbf{u_1}}}$ , as  $\Delta$  is sufficiently small. Thus according to Definition (1), the regularity in the point  $\mathbf{t}$  is given by  $H_{\mathbf{u_1}}(\mathbf{t})$ . The converse holds when  $H_{\mathbf{u_1}}(\mathbf{t}) > H_{\mathbf{u_2}}(\mathbf{t})$ . This completes the proof.  $\square$ 

Proof of Proposition 1. Let  $\mathbf{t} \in \mathcal{T}$  and set  $\widetilde{\alpha}$  to be the angle between  $\mathbf{u_1}$  and  $\mathbf{e_1}$ . Then  $\alpha \equiv \widetilde{\alpha}[2\pi]$  or  $\alpha \equiv \widetilde{\alpha} + \pi/2[2\pi]$ ; where the equivalence holds modulo a  $2\pi$  translation. Since  $(\mathbf{u_1}, \mathbf{u_2})$  and  $(\mathbf{e_1}, \mathbf{e_2})$  are orthonormal bases of  $\mathbb{R}^2$ , we have

$$|\langle \mathbf{e}_i, \mathbf{u}_i \rangle| = |\cos(\widetilde{\alpha})|, \quad |\langle \mathbf{e}_i, \mathbf{u}_j \rangle| = |\sin(\widetilde{\alpha})| \quad \text{for } i, j = 1, 2 \text{ and } j \neq i.$$

Substituting  $\mathbf{v}$  with  $\mathbf{e_1}$  and  $\mathbf{e_2}$  into (SM.4), we obtain

$$\theta_{\mathbf{e_1}}(\mathbf{t}, \Delta) = L_{\mathbf{u_1}}(\mathbf{t}) |\cos(\widetilde{\alpha})\Delta|^{2H_1(\mathbf{t})} + L_{\mathbf{u_2}}(\mathbf{t}) |\sin(\widetilde{\alpha})\Delta|^{2H_2(\mathbf{t})} + O\left(\Delta^{2\underline{H}(\mathbf{t}) + \{\zeta \wedge |H_1(\mathbf{t}) - H_2(\mathbf{t})|\}}\right),$$

and

$$\theta_{\mathbf{e}_2}(\mathbf{t}, \Delta) = L_{\mathbf{u}_1}(\mathbf{t}) |\sin(\widetilde{\alpha})\Delta|^{2H_1(\mathbf{t})} + L_{\mathbf{u}_2}(\mathbf{t}) |\cos(\widetilde{\alpha})\Delta|^{2H_2(\mathbf{t})} + O\left(\Delta^{2\underline{H}(\mathbf{t}) + \{\zeta \wedge |H_1(\mathbf{t}) - H_2(\mathbf{t})|\}}\right),$$

since  $|H_1(\mathbf{t}) - H_2(\mathbf{t})| < 1$ . Taking the ratios between the two quantities above, we obtain

$$\frac{\theta_{\mathbf{e}_2}(\mathbf{t}, \Delta)}{\theta_{\mathbf{e}_1}(\mathbf{t}, \Delta)} = |\tan(\widetilde{\alpha})|^{2\underline{H}(\mathbf{t})} \mathbf{1}_{\{H_1(\mathbf{t}) < H_2(\mathbf{t})\}} + |\cot(\widetilde{\alpha})|^{2\underline{H}(\mathbf{t})} \mathbf{1}_{\{H_1(\mathbf{t}) > H_2(\mathbf{t})\}} + O\left(\Delta^{\{\zeta \land |H_1(\mathbf{t}) - H_2(\mathbf{t})|\}}\right).$$

Since 
$$|\tan(\widetilde{\alpha})| = |\tan(\widetilde{\alpha} + \pi/2)|$$
 and  $|\cot(\widetilde{\alpha})| = |\cot(\widetilde{\alpha} + \pi/2)|$ , the proof is now complete.  $\square$ 

Proof of Proposition 2. Recall that whenever we denote  $H(\Delta)$ , with an explicit dependence on  $\Delta$ , we are referring to the proxy of H. Whenever the dependence is dropped, we are referring to the true regularity.

If  $\beta_1 = \beta_2$ , the bound in Proposition 2 is trivially true. Suppose now that  $\beta_1 \neq \beta_2$ . By construction, we have

$$H_{\mathbf{u}(\beta_{1})}(\Delta) - H_{\mathbf{u}(\beta_{2})}(\Delta) = \log \left( \frac{\theta_{\mathbf{u}(\beta_{1})}(\mathbf{t}, 2\Delta)}{\theta_{\mathbf{u}(\beta_{2})}(\mathbf{t}, 2\Delta)} \times \frac{\theta_{\mathbf{u}(\beta_{2})}(\mathbf{t}, \Delta)}{\theta_{\mathbf{u}(\beta_{1})}(\mathbf{t}, \Delta)} \right)$$

$$= \log \left( 1 + \frac{\theta_{\mathbf{u}(\beta_{1})}(\mathbf{t}, 2\Delta) - \theta_{\mathbf{u}(\beta_{2})}(\mathbf{t}, 2\Delta)}{\theta_{\mathbf{u}(\beta_{2})}(\mathbf{t}, 2\Delta)} \right) + \log \left( 1 + \frac{\theta_{\mathbf{u}(\beta_{2})}(\mathbf{t}, \Delta) - \theta_{\mathbf{u}(\beta_{1})}(\mathbf{t}, \Delta)}{\theta_{\mathbf{u}(\beta_{1})}(\mathbf{t}, \Delta)} \right)$$

$$\leq (I) + (II),$$

where

$$(I) := \frac{\theta_{\mathbf{u}(\beta_1)}(\mathbf{t}, 2\Delta) - \theta_{\mathbf{u}(\beta_2)}(\mathbf{t}, 2\Delta)}{\theta_{\mathbf{u}(\beta_2)}(\mathbf{t}, 2\Delta)},$$

and

$$(II) := \frac{\theta_{\mathbf{u}(\beta_2)}(\mathbf{t}, \Delta) - \theta_{\mathbf{u}(\beta_1)}(\mathbf{t}, \Delta)}{\theta_{\mathbf{u}(\beta_1)}(\mathbf{t}, \Delta)}.$$

For the first term (I), we have

$$\theta_{\mathbf{u}(\beta_2)}(\mathbf{t}, 2\Delta) \times (I) = \theta_{\mathbf{u}(\beta_1)}(\mathbf{t}, 2\Delta) - \theta_{\mathbf{u}(\beta_2)}(\mathbf{t}, 2\Delta)$$

$$= \mathbb{E}\left[\left\{X\left(\mathbf{t} - \Delta\mathbf{u}(\beta_1)\right) - X\left(\mathbf{t} + \Delta\mathbf{u}(\beta_1)\right)\right\}^2 - \left\{X\left(\mathbf{t} - \Delta\mathbf{u}(\beta_2)\right) - X\left(\mathbf{t} + \Delta\mathbf{u}(\beta_2)\right)\right\}^2\right]$$

$$= \mathbb{E}\left[\left(\left\{X\left(\mathbf{t} - \Delta\mathbf{u}(\beta_1)\right) - X\left(\mathbf{t} - \Delta\mathbf{u}(\beta_2)\right)\right\} + \left\{X\left(\mathbf{t} + \Delta\mathbf{u}(\beta_2)\right) - X\left(\mathbf{t} + \Delta\mathbf{u}(\beta_1)\right)\right\}\right)$$

$$\times \left(\left\{X\left(\mathbf{t} - \Delta\mathbf{u}(\beta_1)\right) - X\left(\mathbf{t} + \Delta\mathbf{u}(\beta_1)\right)\right\} + \left\{X\left(\mathbf{t} - \Delta\mathbf{u}(\beta_2)\right) - X\left(\mathbf{t} + \Delta\mathbf{u}(\beta_2)\right)\right\}\right].$$

An application of Cauchy-Schwarz, together with the elementary inequalities  $(a + b)^2 \le 2a^2 + 2b^2$  and  $1 - \cos(x) \le x^2/2$ , combined with assumption (H3), yields for p = 2,

$$\begin{aligned} \theta_{\mathbf{u}(\beta_2)}(\mathbf{t}, 2\Delta) \times (I) &\leq 2^{1+\underline{H}} \mathfrak{a} \Delta^{2\underline{H}} \|\mathbf{u}(\beta_1) - \mathbf{u}(\beta_2)\|^{\underline{H}} \\ &\leq 2^{1+\underline{H}} \mathfrak{a} \Delta^{2\underline{H}} (2 - 2\cos(\beta_1 - \beta_2))^{\underline{H}} \\ &\leq 2^{1+\underline{H}} \mathfrak{a} \Delta^{2\underline{H}} (\beta_1 - \beta_2)^{2\underline{H}}. \end{aligned}$$

By Definition 1, we have

$$\theta_{\mathbf{u}(\beta_2)}(\mathbf{t}, 2\Delta) = L_{\mathbf{u}(\beta_2)}(\mathbf{t})(2\Delta)^{2H_{\mathbf{u}(\beta_2)}} \times \{1 + O(\Delta^{\zeta})\}$$

Thus, we obtain

$$(I) \leq \frac{\mathfrak{a}2^{1+\underline{H}-2H_{\mathbf{u}(\beta_2)}}}{L_{\mathbf{u}(\beta_2)}(\mathbf{t})} \Delta^{2(\underline{H}-H_{\mathbf{u}(\beta_2)})} (\beta_1 - \beta_2)^{2\underline{H}} \times \{1 + O\left(\Delta^{\zeta}\right)\}.$$

Using similar arguments, one can show that

$$(II) \leq \frac{\mathfrak{a}2^{1-\underline{H}}}{L_{\mathbf{u}(\beta_1)}(\mathbf{t})} \Delta^{2(\underline{H}-H_{\mathbf{u}(\beta_1)})} (\beta_1 - \beta_2)^{2\underline{H}} \times \{1 + O(\Delta^{\zeta})\}.$$

Collecting the bounds on (I) and (II) completes the proof.

*Proof of Proposition 3.* The proof is decomposed into several steps. A key ingredient in this proof is establishing a uniform concentration inequality of the form

$$\sup_{\beta \in [0,2\pi]} \left| \widehat{\theta}_{\mathbf{u}(\beta)}(\mathbf{t}, \Delta) - \theta_{\mathbf{u}(\beta)}(\mathbf{t}, \Delta) \right|. \tag{SM.5}$$

The first few steps will be focused on deriving (SM.5), which combined with some extra effort on manipulating  $\sup_{\beta \in [0,2\pi]} \left| \widehat{H}_{\mathbf{u}(\beta)}(\Delta) - H_{\mathbf{u}(\beta)}(\Delta) \right|$ , allows us to arrive at our Proposition.

Step 1: Risk decomposition.

Let  $\mathbf{t}^+(\Delta, \beta)$  and  $\mathbf{t}^-(\Delta, \beta)$  denote the closest point to  $\mathbf{t} + \Delta/2\mathbf{u}(\beta)$  and  $\mathbf{t} - \Delta/2\mathbf{u}(\beta)$  respectively, among the observed points  $\{\mathbf{t}_m; 1 \leq m \leq M_0\}$ . In this proof,  $\mathbf{t}^+(\Delta, \beta)$  and  $\mathbf{t}^-(\Delta, \beta)$  are simply denoted by  $\mathbf{t}^+$  and  $\mathbf{t}^-$  respectively. Note that since

$$\sup_{\beta \in [0,2\pi]} \left( \widehat{\theta}_{\mathbf{u}(\beta)}(\mathbf{t}, \Delta) - \theta_{\mathbf{u}(\beta)}(\mathbf{t}, \Delta) \right) = \sup_{\beta \in [0,2\pi]} \frac{1}{\#\widetilde{\mathcal{T}}} \sum_{\mathbf{t} \in \widetilde{\mathcal{T}}} \left( \widehat{\theta}_{\mathbf{u}(\beta)}(\mathbf{t}, \Delta) - \theta_{\mathbf{u}(\beta)}(\mathbf{t}, \Delta) \right) \\
\leq \frac{1}{\#\widetilde{\mathcal{T}}} \sum_{\mathbf{t} \in \widetilde{\mathcal{T}}} \sup_{\beta \in [0,2\pi]} \left( \widehat{\theta}_{\mathbf{u}(\beta)}(\mathbf{t}, \Delta) - \theta_{\mathbf{u}(\beta)}(\mathbf{t}, \Delta) \right), \quad (SM.6)$$

it suffices to bound the difference in the last display of (SM.6) without taking into account the averaging procedure over  $\widetilde{\mathcal{T}}$ .

Intercalating by  $\mathbb{E}[\{X(\mathbf{t}^-) - X(\mathbf{t}^+)\}^2]$  and  $2\sigma^2$ , we obtain

$$\widehat{\theta}_{\mathbf{u}(\beta)}(\mathbf{t}, \Delta) - \theta_{\mathbf{u}(\beta)}(\mathbf{t}, \Delta) = \frac{1}{N} \sum_{j=1}^{N} \left\{ X^{(j)}(\mathbf{t}^{-}) - X^{(j)}(\mathbf{t}^{+}) \right\}^{2} - \mathbb{E}[\{X(\mathbf{t}^{-}) - X(\mathbf{t}^{+})\}^{2}]$$

$$+ \mathbb{E}[\{X(\mathbf{t}^{-}) - X(\mathbf{t}^{+})\}^{2}] - \theta_{\mathbf{u}(\beta)}(\mathbf{t}, \Delta) + 2(\sigma^{2} - \widehat{\sigma}^{2}) + O_{\mathbb{P}}(N^{-1/2}),$$

where the  $O_{\mathbb{P}}(N^{-1/2})$  is given by the law of large numbers. Taking supremums, we have the following decomposition:

$$\sup_{\beta \in [0,2\pi]} \left( \widehat{\theta}_{\mathbf{u}(\beta)}(\mathbf{t}, \Delta) - \theta_{\mathbf{u}(\beta)}(\mathbf{t}, \Delta) \right) \leq \underbrace{\frac{1}{N} \sum_{j=1}^{N} \bar{Z}_{j}}_{\text{stochastic term}} + \underbrace{\sup_{\beta \in [0,2\pi]} \left\{ \mathbb{E} \left[ \left( X \left( \mathbf{t}^{+}(\Delta, \beta) \right) - X \left( \mathbf{t}^{-}(\Delta, \beta) \right) \right)^{2} \right] - \theta_{\mathbf{u}(\beta)}(\mathbf{t}, \Delta) \right\},}_{\text{bias term}}$$

where  $\bar{Z}_j = Z_j - \mathbb{E}[Z_j]$ , and

$$Z_j = \sup_{\beta \in [0,2\pi]} \left( X^{(j)} \left( \mathbf{t}^+(\Delta,\beta) \right) - X^{(j)} \left( \mathbf{t}^-(\Delta,\beta) \right) \right)^2, \qquad j \in \{1,\cdots,N\}.$$

Step 2: Bounding the bias term.

Recall that the estimator for the variance of the noise term is given by

$$2\widehat{\sigma}^2 = \frac{1}{M_0} \sum_{m=1}^{M_0} \frac{1}{N} \sum_{j=1}^{N} (Y^{(j)}(\mathbf{t}_m) - Y^{(j)}(\mathbf{t}_{m,1}))^2,$$

with  $\mathbf{t}_{m,1}$  denoting the closest observed point to  $\mathbf{t}_m$  amongst  $\{\mathbf{t}_k; 1 \leq k \leq M_0, k \neq m\}$ . Using the identity  $a^2 - b^2 = (a - b)^2 + 2b(a - b)$ , we obtain the following decomposition:

$$\mathbb{E}\left[\left(X\left(\mathbf{t}^{+}(\Delta,\beta)\right) - X\left(\mathbf{t}^{-}(\Delta,\beta)\right)\right)^{2}\right] - \theta_{\mathbf{u}(\beta)}(\mathbf{t},\Delta)$$

$$= \mathbb{E}\left[\left(X\left(\mathbf{t}^{+}\right) - X\left(\mathbf{t}^{-}\right)\right)^{2}\right] - \mathbb{E}\left[\left(X\left(\mathbf{t} - \frac{\Delta}{2}\mathbf{u}(\beta)\right) - X\left(\mathbf{t} + \frac{\Delta}{2}\mathbf{u}(\beta)\right)\right)^{2}\right]$$

$$=: \mathcal{B}_{1} + \mathcal{B}_{2}, \quad (SM.7)$$

where

$$\mathcal{B}_{1} = \mathbb{E}\left[\left\{\left(X\left(\mathbf{t}^{+}\right) - X\left(\mathbf{t} + \frac{\Delta}{2}\mathbf{u}(\beta)\right)\right) - \left(X\left(\mathbf{t}^{-}\right) - X\left(\mathbf{t} - \frac{\Delta}{2}\mathbf{u}(\beta)\right)\right)\right\}^{2}\right],$$

and

$$\begin{split} \mathcal{B}_2 &= 2\mathbb{E}\left[\left\{X\bigg(\mathbf{t} - \frac{\Delta}{2}\mathbf{u}(\beta)\bigg) - X\bigg(\mathbf{t} + \frac{\Delta}{2}\mathbf{u}(\beta)\bigg)\right\} \\ &\quad \times \left\{\bigg(X\left(\mathbf{t}^+\right) - X\bigg(\mathbf{t} + \frac{\Delta}{2}\mathbf{u}(\beta)\bigg)\bigg) - \bigg(X\left(\mathbf{t}^-\right) - X\bigg(\mathbf{t} - \frac{\Delta}{2}\mathbf{u}(\beta)\bigg)\bigg)\right\}\right]. \end{split}$$

In the common design setup, we have  $\|\mathbf{t}^{\pm} - \{\mathbf{t} \pm \Delta/2\mathbf{u}(\beta)\}\| \le (2M_0)^{-1/2}$  by the Pythagoras theorem, since the furthest distance between points is at most half of the diagonal of each grid point, which has length  $M_0^{-1/2}$ . Using the elementary inequality  $(a-b)^2 \le 2a^2 + 2b^2$  and assumption (H3), we obtain

$$\mathcal{B}_1 \le \mathfrak{a} 2^{2-\underline{H}} M_0^{-\underline{H}}. \tag{SM.8}$$

Applying Cauchy-Schwarz inequality and using assumption (H3), we have

$$\mathcal{B}_2 \le 2\mathfrak{a}\Delta^{-\underline{H}}\sqrt{2^{2-\underline{H}}M_0^{-\underline{H}}}.$$
 (SM.9)

Gathering (SM.7), (SM.8) and (SM.9), we obtain

$$\sup_{\beta \in [0,2\pi]} \left\{ \mathbb{E} \left[ \left( X \left( \mathbf{t}^{+}(\Delta,\beta) \right) - X \left( \mathbf{t}^{-}(\Delta,\beta) \right) \right)^{2} \right] - \theta_{\mathbf{u}(\beta)}(\mathbf{t},\Delta) \right\} \\
\leq \mathfrak{a} \left( \sqrt{2} \right)^{2-\underline{H}} \left\{ \left( \sqrt{2} \right)^{2-\underline{H}} M_{0}^{-\frac{1}{2}\underline{H}} + 2\Delta^{\underline{H}} \right\} M_{0}^{-\frac{1}{2}\underline{H}}. \quad (SM.10)$$

Step 3: Bounding the stochastic term.

We will control the stochastic term by applying an appropriate version of Bernstein's inequality (Boucheron et al., 2013, Theorem 2.10). In order to do so, we need to appropriately control the moments of the stochastic term.

Since  $x \mapsto x^p$  is convex, we have

$$\mathbb{E}\left[|\bar{Z}_j|^p\right] \le 2^p \mathbb{E}[|Z_j|^p] = 2^p \mathbb{E}\left[\sup_{\beta \in [0,2\pi]} \left(X\left(\mathbf{t}^+\right) - X\left(\mathbf{t}^-\right)\right)^{2p}\right], \qquad 1 \le j \le N.$$

Whenever  $\mathbf{t}^+ \neq \mathbf{t}^-$ , we have for any  $r \in [0, \underline{H})$ 

$$\mathbb{E}\left[|\bar{Z}_{j}|^{p}\right] \leq 2^{p}\mathbb{E}\left[\sup_{\beta\in[0,2\pi]}\left(X\left(\mathbf{t}^{+}\right)-X\left(\mathbf{t}^{-}\right)\right)^{2p}\right]$$

$$=2^{p}\mathbb{E}\left[\left(\sup_{\beta\in[0,2\pi]}\frac{|X\left(\mathbf{t}^{+}\right)-X\left(\mathbf{t}^{-}\right)|}{\|\mathbf{t}^{+}-\mathbf{t}^{-}\|^{r}}\|\mathbf{t}^{+}-\mathbf{t}^{-}\|^{r}\right)^{2p}\right]$$

$$\leq \mathbb{E}\left[\left(\sup_{\mathbf{t}\neq\mathbf{s}}\frac{|X\left(\mathbf{t}\right)-X\left(\mathbf{s}\right)|}{\|\mathbf{t}-\mathbf{s}\|^{r}}\right)^{2p}\right]\times\left\{\sqrt{2}M_{0}^{-1/2}+\Delta\right\}^{2pr}2^{p}. \quad (SM.11)$$

If  $\mathbf{t}^{+} = \mathbf{t}^{-}$ , then the bound in (SM.11) trivially holds since  $\left(X^{(j)}(\mathbf{t}^{+}) - X^{(j)}(\mathbf{t}^{-})\right)^{2p} = 0$ . Set  $q = \lfloor 1/(\underline{H} - r) \rfloor > 1$ . By Jensen's inequality, we have

$$\mathbb{E}\left[\left(\sup_{\mathbf{t}\neq\mathbf{s}}\frac{|X(\mathbf{t})-X(\mathbf{s})|}{\|\mathbf{t}-\mathbf{s}\|^r}\right)^{2p}\right] \leq \mathbb{E}\left[\left(\sup_{\mathbf{t}\neq\mathbf{s}}\frac{|X(\mathbf{t})-X(\mathbf{s})|}{\|\mathbf{t}-\mathbf{s}\|^r}\right)^{2qp}\right]^{\frac{1}{q}}.$$

Assumption (H3) and (Revuz and Yor, 2013, Theorem 2.1) show that the last term is finite. Moreover, one can recover the exact constants in the proof of (Revuz and Yor, 2013, Theorem 2.1). Combining these two facts, we obtain

$$\mathbb{E}\left[\left(\sup_{\mathbf{t}\neq\mathbf{s}}\frac{|X(\mathbf{t})-X(\mathbf{s})|}{\|\mathbf{t}-\mathbf{s}\|^r}\right)^{2qp}\right]\leq \mathcal{S}_1\times\mathcal{S}_2,$$

where

$$S_1 := \frac{2^{2rpq}}{\left(1 - 2^{r - H + \frac{2}{2qp}}\right)^{2qp}},$$

and

$$\mathcal{S}_2 := \frac{(qp)!}{2} \mathfrak{a} \mathfrak{A}^{3qp-2}.$$

Using the inequality  $e^x - 1 \ge x$  which is valid for all  $x \in \mathbb{R}$ , we obtain

$$S_1 \le \frac{2^{2pq\underline{H}}}{\log(2)^{2pq}} \left( \frac{1}{H - r + \frac{2}{2pq}} \right)^{2qp} \le \frac{2^{2pq\underline{H}}}{\log(2)^{2pq}} \left( \frac{1}{H - r} \right)^{2qp},$$

where the last inequality is obtained with the definition of  $q = \lfloor (\underline{H} - r)^{-1} \rfloor$ . Approximating the factorial term in  $S_2$  with Sterling's formula, we have

$$\{(qp)!\}^{\frac{1}{q}} \sim \left(\frac{q}{e}\right)^p p^p (2qp\pi)^{\frac{1}{2q}} \sim q^p p! \frac{(2qp\pi)^{\frac{1}{2q}}}{\sqrt{2\pi p}}.$$

Moreover,

$$\frac{(2qp\pi)^{\frac{1}{2q}}}{\sqrt{2\pi p}} \le \sqrt{e}.$$

Collecting the two bounds above for  $S_1$  and  $S_2$ , we obtain

$$\mathbb{E}\left[\left(\sup_{\mathbf{t}\neq\mathbf{s}}\frac{|X(\mathbf{t})-X(\mathbf{s})|}{\|\mathbf{t}-\mathbf{s}\|^r}\right)^{2p}\right] \leq \left(\frac{2^{\underline{H}}\mathfrak{A}}{\log(2)(\underline{H}-r)}\right)^{2p}q^p\left(\frac{\mathfrak{a}}{2\mathfrak{A}^2}\right)^{\frac{1}{q}}\sqrt{e}p!. \tag{SM.12}$$

Combining (SM.12) and (SM.11), we finally obtain

$$\mathbb{E}[|\overline{Z}_j|^p] \leq \left(\frac{2^{\underline{H}}\mathfrak{A}}{\log(2)(H-r)}\right)^{2p} q^p \left(\frac{\mathfrak{a}}{2\mathfrak{A}^2}\right)^{\frac{1}{q}} \sqrt{e}p! \times \left\{\sqrt{2}M_0^{-1/2} + \Delta\right\}^{2pr} 2^p \leq \frac{p!}{2}\mathfrak{b}\mathfrak{B}^{p-2},$$

where

$$\mathfrak{B} = \left(\frac{\sqrt{2}2^{\underline{H}}\mathfrak{A}}{\log(2)}\right)^2 (\underline{H} - r)^{-3} \left\{\sqrt{2}M_0^{-1/2} + \Delta\right\}^{2r}, \quad \text{and} \quad \mathfrak{b} = \sqrt{e}\mathfrak{B}^2 \left(\frac{\mathfrak{a}}{2\mathfrak{A}^2}\right)^{\frac{\underline{H} - r}{1 - \underline{H} + r}}.$$

An application of Bernstein's inequality implies that for any  $\varepsilon > 0$ , we have

$$\mathbb{P}\left(\frac{1}{N}\sum_{j=1}^{N}\bar{Z}_{j} \geq \varepsilon\right) \leq \exp\left(-\frac{\varepsilon^{2}N}{2(\mathfrak{b}+\mathfrak{B}\varepsilon)}\right). \tag{SM.13}$$

Step 4: Bounding the noise term.

We will proceed similarly as in the previous step. Let  $m \in \{1, ..., M_0\}$ , and

$$\widehat{\sigma}_m^2 = \frac{1}{2N} \sum_{i=1}^N (Y^{(j)}(\mathbf{t}_m) - Y^{(j)}(\mathbf{t}_{m,1})^2.$$

The estimate of the noise is given by

$$\widehat{\sigma}^2 = \frac{1}{M_0} \sum_{m=1}^{M_0} \widehat{\sigma}_m^2.$$

By the triangle inequality, we can perform a bias-variance decomposition of the form

$$|\sigma^2 - \widehat{\sigma}_m^2| \le B_m + V_m,$$

where

$$B_m = |\sigma^2 - \mathbb{E}[\widehat{\sigma}_m^2]| \text{ and } V_m = |\mathbb{E}[\widehat{\sigma}_m^2] - \widehat{\sigma}_m^2|.$$

Thus

$$|\sigma^2 - \widehat{\sigma}^2| \le \frac{1}{M_0} \sum_{m=1}^{M_0} B_m + \frac{1}{M_0} \sum_{m=1}^{M_0} V_m.$$

Since the surfaces are i.i.d, assumption (H3) gives us

$$\frac{1}{M_0} \sum_{m=1}^{M_0} B_m = \frac{1}{M_0} \sum_{m=1}^{M_0} \left| \mathbb{E}[\hat{\sigma}_m^2 - \sigma^2] \right| \le \frac{1}{M_0} \sum_{m=1}^{M_0} \frac{1}{2} \mathbb{E}\left[ \left\{ X(\mathbf{t}_m) - X(\mathbf{t}_{m,1}) \right\}^2 \right] \quad (SM.14)$$

$$\le \frac{1}{M_0} \sum_{m=1}^{M_0} \frac{\mathfrak{a}}{M_0^H} = \frac{\mathfrak{a}}{M_0^H}.$$

Let p > 1 and set  $Z_m^{(j)} = (Y_m^{(j)} - Y_{m,1}^{(j)})^2/2$ . Using a convexity argument, together with

assumptions (H3) and (H4), we obtain

$$\begin{split} \mathbb{E}\left[\left|\frac{1}{M_{0}}\sum_{m=1}^{M_{0}}Z_{m}^{(j)} - \mathbb{E}Z_{m}^{(j)}\right|^{p}\right] &\leq 2^{p}\frac{1}{M_{0}}\sum_{m=1}^{M_{0}}\mathbb{E}[|Z_{m}^{(j)}|^{p}] \\ &\leq 2^{2p-1}\frac{1}{M_{0}}\sum_{m=1}^{M_{0}}\left\{\mathbb{E}\left[\left\{X(\mathbf{t}_{m}) - X(\mathbf{t}_{m,1})\right\}^{2p}\right] + \mathbb{E}\left[\left\{\varepsilon_{m}^{(j)} + \varepsilon_{m,1}^{(j)}\right\}^{2p}\right]\right\} \\ &\leq 2^{2p-1}\frac{1}{M_{0}}\sum_{m=1}^{M_{0}}\left\{\mathbb{E}\left[\left(X(\mathbf{t}_{m}) - X(\mathbf{t}_{m,1})\right)^{2p}\right] + 2^{2p-1}\mathbb{E}\left[\varepsilon_{m}^{(j)}^{2p} + \varepsilon_{m,1}^{(j)}^{2p}\right]\right\} \\ &\leq 2^{2p-1}\frac{1}{M_{0}}\sum_{m=1}^{M_{0}}\left\{\frac{p!}{2}\mathfrak{a}\mathfrak{A}^{p-2}\left(\frac{1}{M_{0}^{H}}\right)^{p} + 2^{2p}\frac{p!}{2}\mathfrak{G}^{p-2}\sigma^{2}\right\} \\ &\leq \frac{p!}{2}\mathfrak{A}_{1}^{p-2}\mathfrak{a}_{1}, \end{split}$$

where

$$\mathfrak{A}_1 = 4 \max \left\{ \frac{\mathfrak{A}}{(2M_0)\underline{\mu}}, 4\mathfrak{G} \right\}, \qquad \mathfrak{a}_1 = \frac{8\mathfrak{a}}{M_0^{2\underline{\mu}}} + 2^4 \sigma^2.$$

For any  $\eta > 0$ , Bernstein's inequality implies

$$\mathbb{P}\left(\frac{1}{M_0} \sum_{m=1}^{M_0} \left| \frac{1}{N} \sum_{j=1}^{N} Z_m^{(j)} - \mathbb{E} Z_m^{(j)} \right| \ge \eta \right) = \mathbb{P}\left(\frac{1}{M_0} \sum_{m=1}^{M_0} V_m \ge \eta \right) \le 2 \exp\left(-\frac{\eta^2 N}{2\mathfrak{a}_1 + 2\mathfrak{A}_1 \eta}\right). \tag{SM.15}$$

Combining (SM.14) and (SM.15), we obtain for any  $\eta > \mathfrak{a}M_0^{-\underline{H}}$ ,

$$\mathbb{P}\left(|\widehat{\sigma}^2 - \sigma^2| \ge 2\eta\right) \le 2\exp\left(-\frac{\eta^2 N}{2\mathfrak{a}_1 + 2\mathfrak{A}_1\eta}\right). \tag{SM.16}$$

Step 5: Collecting bounds.

Gathering (SM.10), (SM.13) and (SM.16), and keeping in mind the risk decomposition in (SM.6), we have for any  $\varepsilon$  that satisfies

$$\varepsilon \ge \mathfrak{a} \left(\sqrt{2}\right)^{2-\underline{H}} \left\{ \left(\sqrt{2}\right)^{2-\underline{H}} M_0^{-\frac{1}{2}\underline{H}} + 2\Delta^{\underline{H}} \right\} M_0^{-\frac{1}{2}\underline{H}} + 2\mathfrak{a} M_0^{-\underline{H}}, \tag{SM.17}$$

the following concentration inequality for any  $r \in [0, \underline{H})$ :

$$\mathbb{P}\left[\sup_{\beta\in[0,2\pi]}\left\{\widehat{\theta}_{\mathbf{u}(\beta)}(\mathbf{t},\Delta) - \theta_{\mathbf{u}(\beta)}(\mathbf{t},\Delta)\right\} \ge 2\varepsilon\right] \le \mathbb{P}\left[\frac{1}{N}\sum_{j=1}^{N}\bar{Z}_{j} \ge \varepsilon/2\right] + \mathbb{P}\left[2(\widehat{\sigma}^{2} - \mathbb{E}\widehat{\sigma}^{2}) \ge \varepsilon/2\right] \\
\le 2\exp\left(-\frac{1}{4} \times \frac{\varepsilon^{2}N}{2\mathfrak{b} + \mathfrak{B}\varepsilon}\right) + 2\exp\left(-\frac{1}{16} \times \frac{\varepsilon^{2}N}{8\mathfrak{a}_{1} + \mathfrak{A}_{1}\varepsilon}\right).$$

Using analogous arguments, a similar inequality is valid for

$$\mathbb{P}\left[\sup_{\beta\in[0,2\pi]}\left\{\theta_{\mathbf{u}(\beta)}(\mathbf{t},\Delta)-\widehat{\theta}_{\mathbf{u}(\beta)}(\mathbf{t},\Delta)\right\}\geq 2\varepsilon\right],$$

which gives us

$$\mathbb{P}\left[\sup_{\beta\in[0,2\pi]}\left|\widehat{\theta}_{\mathbf{u}(\beta)}(\mathbf{t},\Delta) - \theta_{\mathbf{u}(\beta)}(\mathbf{t},\Delta)\right| \ge 2\varepsilon\right] \le 4\exp\left(-\frac{1}{4} \times \frac{\varepsilon^2 N}{2\mathfrak{b} + \mathfrak{B}\varepsilon}\right) + 4\exp\left(-\frac{1}{16} \times \frac{\varepsilon^2 N}{8\mathfrak{a}_1 + \mathfrak{A}_1\varepsilon}\right).$$
(SM.18)

Step 6: Uniform bound for the estimated regularity.

By construction, we can write

$$\sup_{\beta \in [0,2\pi]} |\widehat{H}_{\mathbf{u}(\beta)}(\Delta) - H_{\mathbf{u}(\beta)}(\Delta)| = \frac{1}{2\log(2)} \sup_{\beta \in [0,2\pi]} \left| \log \left( \frac{\widehat{\theta}_{\mathbf{u}(\beta)}(2\Delta)}{\theta_{\mathbf{u}(\beta)}(2\Delta)} \times \frac{\theta_{\mathbf{u}(\beta)}(\Delta)}{\widehat{\theta}_{\mathbf{u}(\beta)}(\Delta)} \right) \right|.$$

We can deduce that

$$\mathbb{P}\left(\sup_{\beta\in[0,2\pi]}|\widehat{H}_{\mathbf{u}(\beta)}(\Delta) - H_{\mathbf{u}(\beta)}(\Delta)| \geq \eta\right) \leq \mathbb{P}\left(\sup_{\beta\in[0,2\pi]}\frac{\widehat{\theta}_{\mathbf{u}(\beta)}(2\Delta)}{\theta_{\mathbf{u}(\beta)}(2\Delta)}\sup_{\beta\in[0,2\pi]}\frac{\theta_{\mathbf{u}(\beta)}(\Delta)}{\widehat{\theta}_{\mathbf{u}(\beta)}(\Delta)} \geq 2^{2\eta}\right) \\
+ \mathbb{P}\left(\inf_{\beta\in[0,2\pi]}\frac{\widehat{\theta}_{\mathbf{u}(\beta)}(2\Delta)}{\theta_{\mathbf{u}(\beta)}(2\Delta)}\inf_{\beta\in[0,2\pi]}\frac{\theta_{\mathbf{u}(\beta)}(\Delta)}{\widehat{\theta}_{\mathbf{u}(\beta)}(\Delta)} \leq 2^{-2\eta}\right) \\
\leq \varrho_{1} + \varrho_{2} + \varrho_{3} + \varrho_{4},$$

where

$$\varrho_{1} = \mathbb{P}\left(\sup_{\beta \in [0,2\pi]} \frac{\widehat{\theta}_{\mathbf{u}(\beta)}(2\Delta)}{\theta_{\mathbf{u}(\beta)}(2\Delta)} \ge 2^{\eta}\right), \qquad \varrho_{2} = \mathbb{P}\left(\sup_{\beta \in [0,2\pi]} \frac{\theta_{\mathbf{u}(\beta)}(\Delta)}{\widehat{\theta}_{\mathbf{u}(\beta)}(\Delta)} \ge 2^{\eta}\right), \\
\varrho_{3} = \mathbb{P}\left(\inf_{\beta \in [0,2\pi]} \frac{\widehat{\theta}_{\mathbf{u}(\beta)}(2\Delta)}{\theta_{\mathbf{u}(\beta)}(2\Delta)} \le 2^{-\eta}\right), \qquad \text{and} \qquad \varrho_{4} = \mathbb{P}\left(\inf_{\beta \in [0,2\pi]} \frac{\theta_{\mathbf{u}(\beta)}(\Delta)}{\widehat{\theta}_{\mathbf{u}(\beta)}(\Delta)} \le 2^{-\eta}\right).$$

The terms  $\varrho_3$  and  $\varrho_4$  can be bounded with similar arguments. We therefore provide the details only for  $\varrho_1$  and  $\varrho_2$ . For  $\varrho_1$  we have

$$\varrho_{1} = \mathbb{P} \left( \sup_{\beta \in [0,2\pi]} \frac{\widehat{\theta}_{\mathbf{u}(\beta)}(2\Delta)}{\theta_{\mathbf{u}(\beta)}(2\Delta)} \ge 2^{\eta} \right) \\
= \mathbb{P} \left( \sup_{\beta \in [0,2\pi]} \left\{ \widehat{\theta}_{\mathbf{u}(\beta)}(2\Delta) - \theta_{\mathbf{u}(\beta)}(2\Delta) \right\} \ge (2^{\eta} - 1) \inf_{\beta \in [0,2\pi]} \theta_{\mathbf{u}(\beta)}(2\Delta) \right) \\
\le \mathbb{P} \left( \sup_{\beta \in [0,2\pi]} \left\{ \widehat{\theta}_{\mathbf{u}(\beta)}(2\Delta) - \theta_{\mathbf{u}(\beta)}(2\Delta) \right\} \ge \frac{\eta}{2} \inf_{\beta \in [0,2\pi]} \theta_{\mathbf{u}(\beta)}(2\Delta) \right).$$

For  $\varrho_2$ , we have

$$\varrho_{2} = \mathbb{P}\left(\sup_{\beta \in [0,2\pi]} \frac{\theta_{\mathbf{u}(\beta)}(\Delta)}{\widehat{\theta}_{\mathbf{u}(\beta)}(\Delta)} \ge 2^{\eta}\right) = \mathbb{P}\left(\inf_{\beta \in [0,2\pi]} \frac{\widehat{\theta}_{\mathbf{u}(\beta)}(\Delta)}{\theta_{\mathbf{u}(\beta)}(\Delta)} < 2^{-\eta}\right) \\
= \mathbb{P}\left(\inf_{\beta \in [0,2\pi]} \left\{\widehat{\theta}_{\mathbf{u}(\beta)}(\Delta) - \theta_{\mathbf{u}(\beta)}(\Delta)\right\} < \left(2^{-\eta} - 1\right) \sup_{\beta \in [0,2\pi]} \theta_{\mathbf{u}(\beta)}(\Delta)\right) \\
= \mathbb{P}\left(\sup_{\beta \in [0,2\pi]} \left\{\theta_{\mathbf{u}(\beta)}(\Delta) - \widehat{\theta}_{\mathbf{u}(\beta)}(\Delta)\right\} > \left(1 - 2^{-\eta}\right) \sup_{\beta \in [0,2\pi]} \theta_{\mathbf{u}(\beta)}(\Delta)\right) \\
\le \mathbb{P}\left(\sup_{\beta \in [0,2\pi]} \left\{\theta_{\mathbf{u}(\beta)}(\Delta) - \widehat{\theta}_{\mathbf{u}(\beta)}(\Delta)\right\} > \frac{\eta}{2} \sup_{\beta \in [0,2\pi]} \theta_{\mathbf{u}(\beta)}(\Delta)\right).$$

Moreover, by Definition 1, a positive constant  $\underline{L}$  exists such that for any sufficiently small  $\Delta$ , we have

$$\theta_{\mathbf{u}(\beta)}(\mathbf{t}, \Delta) \geq \underline{L} \Delta^{2\overline{H}}.$$

Thus, we can conclude that for any  $\eta$  satisfying

$$\eta \geq \frac{4\Delta^{-2\overline{H}}\mathfrak{a}}{\underline{L}} \times \left\{ \left(\sqrt{2}\right)^{-\underline{H}} \left\{ \left(\sqrt{2}\right)^{2-\underline{H}} M_0^{-\frac{1}{2}\underline{H}} + 2\Delta^{\underline{H}} \right\} M_0^{-\frac{1}{2}\underline{H}} + M_0^{-\underline{H}} \right\},$$

we obtain by (SM.18)

$$\mathbb{P}\left(\sup_{\beta\in[0,2\pi]}|\widehat{H}_{\mathbf{u}(\beta)}(\Delta) - H_{\mathbf{u}(\beta)}(\Delta)| \ge 2\eta\right) \le 4\exp\left(-\frac{1}{4} \times \frac{\eta^2 N \Delta^{4\underline{H}}}{2\mathfrak{b} + \mathfrak{B}\eta\Delta^{2\underline{H}}}\right) + 4\exp\left(-\frac{1}{8} \times \frac{\eta^2 \Delta^{4\underline{H}} N}{8\mathfrak{a}_1 + \mathfrak{A}_1\eta\Delta^{2\underline{H}}}\right).$$

This concludes our proof.

Proof of Proposition 4. By construction, we have

$$\mathbb{P}\left(|\widehat{g(\alpha,\Delta)} - g(\alpha,\Delta)| \ge \varepsilon\right) = \mathbb{P}\left(\left|\left(\frac{\widehat{\theta}_{\mathbf{e_2}}(\mathbf{t},\Delta)}{\widehat{\theta}_{\mathbf{e_1}}(\mathbf{t},\Delta)}\right)^{\frac{1}{2\widehat{H}}} - \left(\frac{\theta_{\mathbf{e_2}}(\mathbf{t},\Delta)}{\theta_{\mathbf{e_1}}(\mathbf{t},\Delta)}\right)^{\frac{1}{2\underline{H}}}\right| \ge \varepsilon\right).$$

Next, we apply Lemmas SM.1, SM.2 and SM.3, with the following quantities:

$$a_N = \widehat{\theta}_{\mathbf{e}_2}(\mathbf{t}, \Delta), \quad b_N = \widehat{\theta}_{\mathbf{e}_1}(\mathbf{t}, \Delta), \quad c_N = \frac{1}{2\widehat{H}},$$

and

$$a = \theta_{\mathbf{e}_2}(\mathbf{t}, \Delta), \quad b = \theta_{\mathbf{e}_1}(\mathbf{t}, \Delta), \text{ and } c = \frac{1}{2H}.$$

This gives us

$$\begin{split} & \mathbb{P}\left(|\widehat{g(\alpha,\Delta)} - g(\alpha,\Delta)| \geq \varepsilon\right) \leq 8\mathbb{P}\left(|\widehat{\theta}_{\mathbf{e_2}}(\mathbf{t},\Delta) - \theta_{\mathbf{e_2}}(\mathbf{t},\Delta)| \geq \frac{ab^c \log(2)}{a^c 9e}\varepsilon\right) \\ & + 8\mathbb{P}\left(|\widehat{\theta}_{\mathbf{e_1}}(\mathbf{t},\Delta) - \theta_{\mathbf{e_1}}(\mathbf{t},\Delta)| \geq \frac{\log(2)ab^{2c}}{3e(b^c + a^c)}\varepsilon\right) + 12\mathbb{P}\left(\left|\frac{1}{2\widehat{H}} - \frac{1}{2\underline{H}}\right| \geq \frac{cb^c \log(2)}{3a^c |\log(a)|}\varepsilon\right). \end{split}$$

For  $\Delta$  sufficiently small, a constant  $\tilde{C}_1 > 0$  exists such that

$$\frac{ab^c \log(2)}{a^c 9e} \varepsilon \ge \tilde{C}_1 \Delta^{2\underline{H}+1} \varepsilon, \qquad \frac{\log(2)ab^{2c}}{3e(b^c + a^c)} \ge \tilde{C}_1 \Delta^{2\underline{H}+1} \varepsilon, \qquad \frac{cb^c \log(2)}{3a^c |\log(a)|} \varepsilon \ge \tilde{C}_1 \frac{\Delta^{2\underline{H}}}{|\log(\Delta)|} \varepsilon.$$

Using the lower bounds above, we thus obtain

$$\mathbb{P}\left(|\widehat{g(\alpha,\Delta)} - g(\alpha,\Delta)| \ge \varepsilon\right) \le 8\mathbb{P}\left(|\widehat{\theta}_{\mathbf{e_2}}(\mathbf{t},\Delta) - \theta_{\mathbf{e_2}}(\mathbf{t},\Delta)| \ge \widetilde{C}_1 \Delta^{2\underline{H}+1}\varepsilon\right) \\
+ 8\mathbb{P}\left(|\widehat{\theta}_{\mathbf{e_1}}(\mathbf{t},\Delta) - \theta_{\mathbf{e_1}}(\mathbf{t},\Delta)| \ge \widetilde{C}_1 \Delta^{2\underline{H}+1}\varepsilon\right) + 12\mathbb{P}\left(\left|\frac{1}{2\underline{\widehat{H}}} - \frac{1}{2\underline{H}}\right| \ge \widetilde{C}_1 \frac{\Delta^{2\underline{H}}}{|\log(\Delta)|}\varepsilon\right).$$

For i = 1, 2, the concentration of  $|\widehat{\theta}_{\mathbf{e}_i}(\mathbf{t}, \Delta) - \theta_{\mathbf{e}_i}(\mathbf{t}, \Delta)|$  can be established using (SM.17). More specifically, under assumptions (H1), (H3), and (H4), for any  $\varepsilon$  satisfying

$$\varepsilon \geq \mathfrak{a} \left(\sqrt{2}\right)^{2-\underline{H}} \left\{ \left(\sqrt{2}\right)^{2-\underline{H}} M_0^{-\frac{1}{2}\underline{H}} + 2\Delta^{\underline{H}} \right\} M_0^{-\frac{1}{2}\underline{H}} + 2\mathfrak{a} M_0^{-\underline{H}},$$

we have for any  $r \in [0, \underline{H})$ :

$$\mathbb{P}\left[\left|\widehat{\theta}_{\mathbf{e_i}}(\mathbf{t}, \Delta) - \theta_{\mathbf{e_i}}(\mathbf{t}, \Delta)\right| \ge 2\varepsilon\right] \le 8\exp\left(-\frac{1}{16} \times \frac{\varepsilon^2 N}{8\mathfrak{a}_1 + \mathfrak{A}_1\varepsilon}\right).$$

Note that since  $\mathbf{u}(\alpha) \neq \mathbf{e_1}, \mathbf{e_2}$ , we have the following lower bound:

$$\theta_{\mathbf{e}_1}(\mathbf{t}, \Delta) \ge \underline{L} \Delta^{2\underline{H}}.$$

Thus, for any  $\varepsilon$  such that

$$\eta \geq \frac{4\Delta^{-2\underline{H}}\mathfrak{a}}{\underline{L}} \times \left\{ \left(\sqrt{2}\right)^{-\underline{H}} \left\{ \left(\sqrt{2}\right)^{2-\underline{H}} M_0^{-\frac{1}{2}\underline{H}} + 2\Delta^{\underline{H}} \right\} M_0^{-\frac{1}{2}\underline{H}} + M_0^{-\underline{H}} \right\},$$

we obtain by (SM.18)

$$\mathbb{P}\left(|\widehat{H}_{\mathbf{e_i}}(\Delta) - H_{\mathbf{e_i}}(\Delta)| \ge 2\eta\right) \le 4\exp\left(-\frac{1}{8} \times \frac{\eta^2 \Delta^{4\underline{H}} N}{8\mathfrak{a}_1 + \mathfrak{A}_1 \eta \Delta^{2\underline{H}}}\right). \tag{SM.19}$$

Recall that  $\underline{\widehat{H}}$  is computed by taking over the minimum over i = 1, 2. Since (SM.19) holds for each i, it similarly holds for the minimum. Thus we have

$$\mathbb{P}\left(\left|\frac{\widehat{H}}{\widehat{H}} - \underline{H}\right| \ge 2\eta\right) \le 4 \exp\left(-\frac{1}{8} \times \frac{\eta^2 \Delta^{4\underline{H}} N}{8\mathfrak{a}_1 + \mathfrak{A}_1 \eta \Delta^{2\underline{H}}}\right).$$

In conclusion, for  $\Delta$  sufficiently small, three positive constants  $C_1$ ,  $C_2$  and  $\mathfrak{u}$  exist such that for any  $\varepsilon$  satisfying

$$\frac{|\log(\Delta)|}{\mathfrak{u}\Delta^{2}\underline{H}} \ge \varepsilon \ge \mathfrak{u}\Delta^{-4}\underline{H}|\log(\Delta)|\Delta^{\underline{H}}M_0^{-\frac{1}{2}\underline{H}},$$

we have

$$\mathbb{P}\left(|\widehat{g(\alpha, \Delta)} - \widetilde{g}(\alpha, \Delta)| \ge 2\varepsilon\right) \le C_1 \exp\left(-C_1 \frac{\eta^2 \Delta^{8\underline{H}} N}{\log^2(\Delta)}\right).$$

Proof of Theorem 1. Recall the following quantities

$$\gamma = \cot\left(\left(\frac{\theta_{e_2}(\mathbf{t}, \Delta)}{\theta_{e_1}(\mathbf{t}, \Delta)}\right)^{\frac{1}{2\underline{H}}}\right), \qquad \widehat{\gamma} = \cot\left(\left(\frac{\widehat{\theta}_{e_2}(\mathbf{t}, \Delta)}{\widehat{\theta}_{e_1}(\mathbf{t}, \Delta)}\right)^{\frac{1}{2\underline{\widehat{H}}}}\right),$$

and

$$\widehat{\alpha} = \underset{\beta \in \{\widehat{\gamma}, \frac{\pi}{2} + \widehat{\gamma}, \frac{\pi}{2} - \widehat{\gamma}, \pi - \widehat{\gamma}\}}{\operatorname{arg\,max}} \sum_{k=1}^{K_0} \widehat{H}_{\mathbf{u}(\beta)}(\Delta_k),$$

where  $\mathbf{u}(\beta) = \cos(\beta)\mathbf{e}_1 + \sin(\beta)\mathbf{e}_2$ . Denote

$$(\alpha_1, \alpha_2, \alpha_3, \alpha_4) = (\gamma, \frac{\pi}{2} + \gamma, \frac{\pi}{2} - \gamma, \pi - \gamma), \quad \text{and} \quad (\widehat{\alpha}_1, \widehat{\alpha}_2, \widehat{\alpha}_3, \widehat{\alpha}_4) = (\widehat{\gamma}, \frac{\pi}{2} + \widehat{\gamma}, \frac{\pi}{2} - \widehat{\gamma}, \pi - \widehat{\gamma}).$$

For j = 1, 2, 3, 4, define the event

$$\mathcal{A}_{j} = \left\{ \sum_{k=1}^{K_{0}} \widehat{H}_{\mathbf{u}(\widehat{\alpha}_{j})}(\Delta_{k}) \geq \sum_{k=1}^{K_{0}} \widehat{H}_{\mathbf{u}(\widehat{\alpha}_{i})}(\Delta_{k}), 1 \leq i \leq 4, i \neq j \right\}.$$

Note that the events  $\{A_j; j=1,2,3,4\}$  are disjoint with probability 1. Therefore, we have

$$|\widehat{\alpha} - \alpha| \le \sum_{j=1}^{4} |\widehat{\alpha}_j - \alpha_j| \mathbf{1}_{\mathcal{A}_j} + \sum_{j=1}^{4} |\alpha_j - \alpha| \mathbf{1}_{\mathcal{A}_j} = |\widehat{\gamma} - \gamma| + \sum_{j=1}^{4} |\alpha_j - \alpha| \mathbf{1}_{\mathcal{A}_j}.$$

Again using the fact that  $\{A_j, 1 \leq j \leq 4\}$  are disjoint, we have

$$\mathbb{P}(|\widehat{\alpha}_{j} - \alpha| \ge 2\varepsilon) \le \mathbb{P}(|\widehat{\gamma} - \gamma| \ge \varepsilon) + \mathbb{P}\left(\sum_{j=1}^{4} |\alpha_{j} - \alpha| \mathbf{1}_{\mathcal{A}_{j}} \ge \varepsilon\right)$$
$$= (A) + (B),$$

where

$$(A) := \mathbb{P}(|\widehat{\gamma} - \gamma| \ge \varepsilon), \text{ and } (B) := \sum_{j=1}^{4} \mathbb{P}(|\alpha_j - \alpha| \ge \varepsilon, \mathcal{A}_j).$$

Let  $i_0 = \operatorname{argmin}_{1 \leq j \leq 4} |\alpha - \alpha_j|$ , and g as defined in Proposition 1, namely  $g \in \{\tan, \cot\}$ . Note that the inverse map  $g^{-1}$  is 1-Lipschitz continuous. Thus, by Proposition 1, we have

$$|\alpha_{i_0} - \alpha| = |g^{-1}(g(\alpha_{i_0})) - g^{-1}(g(\alpha))|$$

$$\leq |g(\alpha_{i_0}) - g(\alpha)|$$

$$= O(\Delta^{\zeta \wedge |\overline{H} - \underline{H}|}).$$
(SM.20)

Moreover, observe that

$$(B) = \sum_{j=1; j\neq i_0}^{4} \mathbb{P}(|\alpha_j - \alpha| \geq \varepsilon, \mathcal{A}_j) + \mathbb{P}(|\alpha_{i_0} - \alpha| \geq \varepsilon, \mathcal{A}_{i_0})$$

$$\leq \sum_{j=1; j\neq i_0}^{4} \mathbb{P}(\mathcal{A}_j) + \mathbb{1}_{\{|\alpha_{i_0} - \alpha| \geq \varepsilon\}}$$

$$\leq \sum_{j=1; j\neq i_0}^{4} \mathbb{P}\left(\sum_{k=1}^{K} \widehat{H}_{\mathbf{u}(\widehat{\alpha}_j)}(\Delta_k) - \widehat{H}_{\mathbf{u}(\widehat{\alpha}_{i_0})}(\Delta_k) \geq 0\right) + \mathbb{1}_{\{|\alpha_{i_0} - \alpha| \geq \varepsilon\}}, \quad (SM.21)$$

by Definition of  $i_0$ , and the fact  $\{|\alpha_{i_0} - \alpha| \ge \epsilon\} \cap \mathcal{A}_{i_0}$  is deterministic.

Now for  $k \in \{1, ..., K_0\}$  and  $j \neq i_0$ , we have by an appropriate decomposition

$$\begin{split} \widehat{H}_{\mathbf{u}(\widehat{\alpha}_{j})}(\Delta_{k}) - \widehat{H}_{\mathbf{u}(\widehat{\alpha}_{i_{0}})}(\Delta_{k}) &= \left(\widehat{H}_{\mathbf{u}(\widehat{\alpha}_{j})}(\Delta_{k}) - H_{\mathbf{u}(\widehat{\alpha}_{j})}(\Delta_{k})\right) + \left(H_{\mathbf{u}(\widehat{\alpha}_{j})}(\Delta_{k}) - H_{\mathbf{u}(\alpha_{j})}(\Delta_{k})\right) \\ &+ \left(H_{\mathbf{u}(\alpha_{j})}(\Delta_{k}) - H_{\mathbf{u}(\alpha_{j})}\right) + \left(\underline{H} - \overline{H}\right) \\ &+ \left(H_{\mathbf{u}(\widehat{\alpha}_{i_{0}})}(\Delta_{k}) - \widehat{H}_{\mathbf{u}(\widehat{\alpha}_{i_{0}})}(\Delta_{k})\right) \\ &+ \left(H_{\mathbf{u}(\alpha_{i_{0}})}(\Delta_{k}) - H_{\mathbf{u}(\widehat{\alpha}_{i_{0}})}(\Delta_{k})\right) + \left(H_{\mathbf{u}(\alpha)}(\Delta_{k}) - H_{\mathbf{u}(\alpha_{i})}(\Delta_{k})\right) \\ &+ \left(H_{\mathbf{u}(\alpha)} - H_{\mathbf{u}(\alpha)}(\Delta_{k})\right) \\ &\leq 2 \sup_{\beta \in [0,2\pi]} \left|\widehat{H}_{\mathbf{u}(\beta)}(\Delta_{k}) - H_{\mathbf{u}(\beta)}(\Delta_{k})\right| + \left(H_{\mathbf{u}(\widehat{\alpha}_{j})}(\Delta_{k}) - H_{\mathbf{u}(\alpha_{j})}(\Delta_{k})\right) \\ &+ \left(H_{\mathbf{u}(\alpha_{j})}(\Delta_{k}) - H_{\mathbf{u}(\alpha_{j})}\right) + \left(H_{\mathbf{u}(\alpha_{i_{0}})}(\Delta_{k}) - H_{\mathbf{u}(\widehat{\alpha}_{i_{0}})}(\Delta_{k})\right) \\ &+ \left(H_{\mathbf{u}(\alpha)}(\Delta_{k}) - H_{\mathbf{u}(\alpha_{j})}(\Delta_{k})\right) + \left(H_{\mathbf{u}(\alpha)}(\Delta_{k}) - H_{\mathbf{u}(\alpha)}(\Delta_{k})\right) - \left(\overline{H} - \underline{H}\right). \end{split}$$

Note that the regularity along  $\widehat{\alpha}_j$  and  $\widehat{\alpha}_{i_0}$  is almost surely equal to  $\underline{H}$ . Therefore, by Proposition 2, we obtain the following bounds:

$$\begin{split} H_{\mathbf{u}(\widehat{\alpha}_{j})}(\Delta_{k}) - H_{\mathbf{u}(\alpha_{j})}(\Delta_{k}) &\leq \frac{\mathfrak{a}2^{2-\underline{H}}}{\underline{L}} |\widehat{\alpha}_{j} - \alpha_{j}|^{2\underline{H}}, \\ H_{\mathbf{u}(\alpha_{i_{0}})}(\Delta_{k}) - H_{\mathbf{u}(\alpha)}(\Delta_{k}) &\leq \left\{ \frac{\mathfrak{a}2^{1+\underline{H}-2\overline{H}}}{\underline{L}} \Delta_{k}^{2(\underline{H}-\overline{H})} + \frac{\mathfrak{a}2^{1-\underline{H}}}{\underline{L}} \right\} \times |\alpha_{i_{0}} - \alpha|^{2\underline{H}}, \\ H_{\mathbf{u}(\alpha_{i_{0}})}(\Delta_{k}) - H_{\mathbf{u}(\widehat{\alpha}_{i_{0}})}(\Delta_{k}) &\leq \frac{\mathfrak{a}2^{2-\underline{H}}}{\underline{L}} |\widehat{\alpha}_{i_{0}} - \alpha_{i_{0}}|^{2\underline{H}}. \end{split}$$

Furthermore, by Proposition 2,

$$H_{\mathbf{u}(\alpha_j)}(\Delta_k) - H_{\mathbf{u}(\alpha_j)} = O(\Delta_k^{\zeta}), \text{ and } H_{\mathbf{u}(\alpha)} - H_{\mathbf{u}(\alpha)}(\Delta_k) = O(\Delta_k^{\zeta}).$$

By construction of  $\alpha$  and  $\widehat{\alpha}$ , we have  $\widehat{\alpha}_{i_0} - \alpha_{i_0} = \widehat{\alpha}_j - \alpha_j = \widehat{\gamma} - \gamma$ . Thus we have

$$\widehat{H}_{\mathbf{u}(\widehat{\alpha}_{j})}(\Delta_{k}) - \widehat{H}_{\mathbf{u}(\widehat{\alpha}_{i})}(\Delta_{k}) \leq 2 \sup_{\beta \in [0,2\pi]} \left| \widehat{H}_{\mathbf{u}(\beta)}(\Delta_{k}) - H_{\mathbf{u}(\beta)}(\Delta_{k}) \right| + \frac{\mathfrak{a}2^{3-\underline{H}}}{\underline{L}} |\widehat{\gamma} - \gamma|^{2\underline{H}}$$

$$+ \left\{ \frac{\mathfrak{a}2^{1+\underline{H}-2\overline{H}}}{\underline{L}} \Delta_{k}^{2(\underline{H}-\overline{H})} + \frac{\mathfrak{a}2^{1-\underline{H}}}{\underline{L}} \right\} \times |\alpha_{i_{0}} - \alpha|^{2\underline{H}} - (\overline{H} - \underline{H}) + O\left(\Delta_{k}^{\zeta}\right).$$

By (SM.20) we have that

$$|\alpha_{i_0} - \alpha| = O\left(\Delta^{\zeta \wedge |\overline{H} - \underline{H}|}\right).$$

By Condition (24), we have for any  $k \in \{1, \ldots, K_0\}$ ,

$$\Delta_k = o\left(\Delta^{\frac{\zeta \wedge (\overline{H} - \underline{H})}{\overline{H} - \underline{H}}}\underline{H}\right).$$

This implies that

$$\Delta_k^{2(\underline{H}-\overline{H})} |\alpha_{i_0} - \alpha|^{2\underline{H}} = o(1).$$

Thus, for  $\Delta$  sufficiently small (i.e  $M_0$  sufficiently large), such that

$$\left\{ \frac{\mathfrak{a}2^{1+\underline{H}-2\overline{H}}}{\underline{L}} \Delta_k^{2(\underline{H}-\overline{H})} + \frac{\mathfrak{a}2^{1-\underline{H}}}{\underline{L}} \right\} \times |\alpha_{i_0} - \alpha|^{2\underline{H}} + O\left(\Delta_k^{\zeta}\right) \leq \frac{\overline{H} - \underline{H}}{2},$$

we have

$$\mathbb{P}\left(\widehat{H}_{\mathbf{u}(\widehat{\alpha}_{j})}(\Delta_{k}) - \widehat{H}_{\mathbf{u}(\widehat{\alpha}_{i})}(\Delta_{k}) \geq 0\right) \leq \mathbb{P}\left(\sup_{\beta \in [0,2\pi]} \left| \widehat{H}_{\mathbf{u}(\beta)}(\Delta_{k}) - H_{\mathbf{u}(\beta)}(\Delta_{k}) \right| \geq \frac{\overline{H} - \underline{H}}{8}\right) + \mathbb{P}\left(\frac{\mathfrak{a}2^{3-\underline{H}}}{L} |\widehat{\gamma} - \gamma|^{2\underline{H}} \geq \frac{\overline{H} - \underline{H}}{4}\right).$$

Therefore, by (SM.21), for  $\Delta$  sufficiently small and  $\varepsilon$  satisfying

$$\Delta^{\zeta \wedge \{\overline{H} - \underline{H}\}} = o(\varepsilon),$$

we have

$$(B) \leq \sum_{k=1}^{K_0} \mathbb{P} \left( \sup_{\beta \in [0,2\pi]} \left| \widehat{H}_{\mathbf{u}(\beta)}(\Delta_k) - H_{\mathbf{u}(\beta)}(\Delta_k) \right| \geq \frac{\overline{H} - \underline{H}}{8K_0} \right) + \mathbb{P} \left( \frac{\mathfrak{a}2^{3-\underline{H}}}{L} |\widehat{\gamma} - \gamma|^{2\underline{H}} \geq \frac{\overline{H} - \underline{H}}{4K_0} \right).$$

Combining the bounds on (A) and (B) completes the proof.

Proof of Proposition 5. Let

$$W_m(\mathbf{t}) = W_m(\mathbf{t}, \mathbf{B}) = \frac{K \left( \mathbf{B} R_{\alpha} (\mathbf{t}_m - \mathbf{t}) \right)}{\sum_{m'=1}^{M_0} K \left( \mathbf{B} R_{\alpha} (\mathbf{t}_{m'} - \mathbf{t}) \right)}.$$

We will first derive bounds for the pointwise risk. Fix  $t \in \mathcal{T}$ . By construction, we have

$$X^{new}(\mathbf{t}) - \widehat{X}^{new}(\mathbf{t}, \mathbf{B}) = X^{new}(\mathbf{t}) - \sum_{m=1}^{M_0} Y_m^{new} W_m(\mathbf{t})$$

$$= \mathfrak{D}_b + \mathfrak{D}_v,$$
(SM.22)

where

$$\mathfrak{D}_b := \sum_{m=1}^{M_0} \{ X^{new}(\mathbf{t}) - X^{new}(\mathbf{t}_m) \} W_m(\mathbf{t}),$$

corresponds to the bias term, and

$$\mathfrak{D}_v := \sum_{m=1}^{M_0} arepsilon_m^{new} W_m(\mathbf{t}).$$

is the variance term.

We will first focus on bounding the variance term. Since the errors are i.i.d, we have

$$\mathbb{E}[\mathfrak{D}_v^2] = \sum_{m=1}^{M_0} \sigma^2 W_m^2(\mathbf{t}).$$

We will bound the numerator and denominator terms of  $W_m(\mathbf{t})$  separately. Recall that we use a multiplicative Epanechnikov kernel K, of the form

$$K(\mathbf{s}) = K_{ep}(s_1) \times K_{ep}(s_2), \quad \forall \mathbf{s} = (s_1, s_2) \in \mathbb{R}^2, \text{ and } K_{ep}(x) = \frac{3}{4}(1 - x^2)\mathbb{1}_{\{|x| \le 1\}}.$$

Therefore, for any  $\mathbf{t} \in \mathcal{T}$  and  $1 \leq m \leq M_0$ , we have

$$K\left(\mathbf{B}R_{\alpha}(\mathbf{t}_{m}-\mathbf{t})\right) \leq \left(\frac{3}{4}\right)^{2}.$$
 (SM.23)

Denote  $|\cdot|_{\infty}$  and  $|\cdot|_2$  to be the  $\ell^{\infty}$ -norm and the  $\ell^2$ -norm in  $\mathbb{R}^2$  respectively. It is well-known that  $|\cdot|_{\infty} \leq |\cdot|_2 \leq 2|\cdot|_{\infty}$ . Let  $\lambda \in (0,1)$ . Using the ordinality of the norms, we have

$$\begin{split} \sum_{m'=1}^{M_0} K\left(\mathbf{B} R_{\alpha}(\mathbf{t}_{m'} - \mathbf{t})\right) &\geq \left(\frac{3}{4}\right)^2 (1 - \lambda^2)^2 \sum_{m'=1}^{M_0} \mathbb{1}_{\{|\mathbf{B} R_{\alpha}(\mathbf{t}_{m'} - \mathbf{t})|_{\infty} \leq \lambda\}}, \\ &\geq \left(\frac{3}{4}\right)^2 (1 - \lambda^2)^2 \sum_{m'=1}^{M_0} \mathbb{1}_{\{|\mathbf{B} R_{\alpha}(\mathbf{t}_{m'} - \mathbf{t})|_2 \leq \lambda\}}. \end{split}$$

Since  $R_{\alpha}$  is an orthogonal matrix, we have  $|\mathbf{B}R_{\alpha}(\mathbf{t}_{m'}-\mathbf{t})|_2 = |\mathbf{B}(\mathbf{t}_{m'}-\mathbf{t})|_2$ . Thus using again the ordinality of the norms, we have

$$\sum_{m'=1}^{M_0} K\left(\mathbf{B}R_{\alpha}(\mathbf{t}_{m'} - \mathbf{t})\right) \ge \left(\frac{3}{4}\right)^2 (1 - \lambda^2)^2 \sum_{m'=1}^{M_0} \mathbb{1}_{\{|\mathbf{B}(\mathbf{t}_{m'} - \mathbf{t})|_2 \le \lambda\}}, \\
\ge \left(\frac{3}{4}\right)^2 (1 - \lambda^2)^2 \sum_{m'=1}^{M_0} \mathbb{1}_{\{2|\mathbf{B}(\mathbf{t}_{m'} - \mathbf{t})|_{\infty} \le \lambda\}}.$$

Recall that we are working in the common design setup, where the design points are equally spaced points of the form  $\{(p/\sqrt{M_0}, q/\sqrt{M_0}); 1 \le p, q \le M_0\}$ . Thus we have

$$\begin{split} \sum_{m'=1}^{M_0} \mathbbm{1}_{\{2|\mathbf{B}(\mathbf{t}_{m'}-\mathbf{t})|_{\infty} \leq \lambda\}} &= \sum_{p=1}^{\sqrt{M_0}} \mathbbm{1}_{\left\{\left|\frac{t_1-p/\sqrt{M_0}}{h_1}\right| \leq \frac{\lambda}{2}\right\}} \sum_{q=1}^{\sqrt{M_0}} \mathbbm{1}_{\left\{\left|\frac{t_2-q/\sqrt{M_0}}{h_2}\right| \leq \frac{\lambda}{2}\right\}}, \\ &= \sum_{p=1}^{\sqrt{M_0}} \mathbbm{1}_{\left\{(t_1-\frac{\lambda}{2}h_1)\sqrt{M_0} \leq p \leq (t_1+\frac{\lambda}{2}h_1)\sqrt{M_0}\right\}} \sum_{q=1}^{\sqrt{M_0}} \mathbbm{1}_{\left\{(t_2-\frac{\lambda}{2}h_2)\sqrt{M_0} \leq q \leq (t_2+\frac{\lambda}{2}h_2)\sqrt{M_0}\right\}}, \\ &= \{\lambda h_1\sqrt{M_0}\}\{\lambda h_2\sqrt{M_0}\}\{1+o(1)\}, \\ &= h_1h_2\lambda^2 M_0\{1+o(1)\}, \end{split}$$

by Assumption 5. Therefore we deduce that, for any  $\lambda \in (0,1)$ , the following lower bound holds:

$$\sum_{m'=1}^{M_0} K(\mathbf{B}R_{\alpha}(\mathbf{t}_{m'} - \mathbf{t})) \ge \left(\frac{3}{4}\right)^2 (1 - \lambda^2)^2 h_1 h_2 \lambda^2 M_0.$$
 (SM.24)

To obtain a tight lower bound, we can optimize (SM.24) with respect to  $\lambda$ . By straightforward calculations, we obtain the optimal value of  $\lambda$  to be  $1/\sqrt{3}$ . Gathering (SM.23) and (SM.24), the variance term is bounded by

$$\mathbb{E}\left[\mathfrak{D}_v^2\right] \le \max_{1 \le m \le M_0} W_m(\mathbf{t}) \sum_{m=1}^{M_0} \sigma^2 W_m(\mathbf{t}) \le \frac{27\sigma^2}{4h_1 h_2 M_0}.$$
 (SM.25)

We now proceed to bound the bias term in (SM.22). Since  $x \mapsto x^2$  is convex, and the Nadaraya-Watson weights sum to one, we have

$$\mathbb{E}[\mathfrak{B}_b^2] \leq \sum_{m=1}^{M_0} \mathbb{E}\left[\left\{X^{new}(\mathbf{t}) - X^{new}(\mathbf{t}_m)\right\}^2\right] W_m(\mathbf{t}).$$

Let  $\rho_1 =: |\cos(\alpha)(t_1 - t_{m,1}^{new}) + \sin(\alpha)(t_2 - t_{m,2}^{new})|$ , and  $\rho_2 := |-\sin(\alpha)(t_1 - t_{m,1}^{new}) + \cos(\alpha)(t_2 - t_{m,2}^{new})|$  for all  $1 \le m \le M_0$ . Note that since we are using a multiplicative kernel, whenever  $\rho_k \ge h_k$ , k = 1, 2, then

$$W_m(\mathbf{t}) = 0.$$

We can therefore suppose, without loss of generality, that  $\rho_k \leq h_k$  for k = 1, 2. Using the representation  $\mathbf{u_1} = \cos(\alpha)\mathbf{e_1} + \sin(\alpha)\mathbf{e_2}$  and  $\mathbf{u_2} = -\sin(\alpha)\mathbf{e_1} + \cos(\alpha)\mathbf{e_2}$ , together with  $(a+b)^2 \leq 2a^2 + 2b^2$ , we obtain

$$\mathbb{E}\left[\left\{X^{new}(\mathbf{t}) - X^{new}(\mathbf{t}_m)\right\}^2\right] \leq 2\mathbb{E}\left[\left\{X^{new}(\mathbf{t}) - X^{new}(\langle \mathbf{t}, \mathbf{u_1}\rangle \mathbf{u_1} + \langle \mathbf{t}_m, \mathbf{u_2}\rangle \mathbf{u_2})\right\}^2\right] \\ + 2\mathbb{E}\left[\left\{X^{new}(\langle \mathbf{t}, \mathbf{u_1}\rangle \mathbf{u_1} + \langle \mathbf{t}_m, \mathbf{u_2}\rangle \mathbf{u_2}) - X^{new}(\mathbf{t}_m)\right\}^2\right] \\ = 2\mathbb{E}\left[\left\{X^{new}(\mathbf{t}) - X^{new}(\mathbf{t} + \langle \mathbf{t}_m - \mathbf{t}, \mathbf{u_2}\rangle \mathbf{u_2})\right\}^2\right] \\ + 2\mathbb{E}\left[\left\{X^{new}(\mathbf{t}_m + \langle \mathbf{t} - \mathbf{t}_m, \mathbf{u_1}\rangle \mathbf{u_1}) - X^{new}(\mathbf{t}_m)\right\}^2\right].$$

Since  $X^{new}$  has regularity  $H_i$  along the direction  $\mathbf{u_i}$ , we have by Definition 1

$$\mathbb{E}\left[\left\{X^{new}(\mathbf{t}) - X^{new}(\mathbf{t} + \langle \mathbf{t}_m - \mathbf{t}, \mathbf{u_2} \rangle \mathbf{u_2})\right\}^2\right] \leq L_{\mathbf{u_2}}(\mathbf{t} + \frac{\rho_2}{2}\mathbf{u_2})\rho_2^{2H_2} \leq L_{\mathbf{u_2}}(\mathbf{t} + \frac{\rho_2}{2}\mathbf{u_2})h_2^{2H_2},$$

and

$$\mathbb{E}\left[\left\{X^{new}(\mathbf{t}_m + \langle \mathbf{t} - \mathbf{t}_m, \mathbf{u_1} \rangle \mathbf{u_1}) - X^{new}(\mathbf{t}_m)\right\}^2\right] \leq L_{\mathbf{u_1}}(\mathbf{t} + \frac{\rho_1}{2}\mathbf{u_1})\rho_1^{2H_1} \leq L_{\mathbf{u_1}}(\mathbf{t} + \frac{\rho_1}{2}\mathbf{u_1})h_1^{2H_1}.$$

As a consequence, we have

$$\mathbb{E}\left[\left\{X^{new}(\mathbf{t}) - X^{new}(\mathbf{t}_m)\right\}^2\right] \le 2\|L_{\mathbf{u}_1}\|_{\infty}h_1^{2H_1} + 2\|L_{\mathbf{u}_2}\|_{\infty}h_2^{2H_2}.$$

In summary, this gives us

$$\mathbb{E}\left[\mathfrak{D}_{b}^{2}\right] \leq 2\|L_{\mathbf{u}_{1}}\|_{\infty}h_{1}^{2H_{1}} + 2\|L_{\mathbf{u}_{2}}\|_{\infty}h_{2}^{2H_{2}}.$$
(SM.26)

Gathering (SM.22), (SM.25) and (SM.26), we obtain the following pointwise risk bound:

$$\mathbb{E}\left[\{X^{new}(\mathbf{t}) - \widehat{X}^{new}(\mathbf{t}, \mathbf{B})\}^2\right] \le 2\|L_{\mathbf{u_1}}\|_{\infty}h_1^{2H_1} + 2\|L_{\mathbf{u_2}}\|_{\infty}h_2^{2H_2} + \frac{27\sigma^2}{4h_1h_2M_0}.$$

Now an application of Fubini's theorem gives us the following bound for the squared  $L^2$  risk:

$$\mathbb{E}\left[\|X^{new}(\cdot) - \widehat{X}^{new}(\cdot, \mathbf{B})\|_{2}^{2}\right] \leq 2\|L_{\mathbf{u_1}}\|_{\infty}h_{1}^{2H_{1}} + 2\|L_{\mathbf{u_2}}\|_{\infty}h_{2}^{2H_{2}} + \frac{27\sigma^{2}}{4h_{1}h_{2}M_{0}},$$

since the volume of the square  $\mathcal{T}$  is equal to 1. The proof is now complete.

Proof of Proposition 6. We begin with the anisotropic case, where  $\underline{H} \neq \overline{H}$ . Let  $\mathcal{B} = \{\widehat{\overline{H}}(\Delta) > \widehat{\underline{H}}(\Delta)\}$ ,  $D = \overline{H} - \underline{H}$ , and  $\widehat{D}(\Delta) = \widehat{\overline{H}}(\Delta) - \widehat{\underline{H}}(\Delta)$ . Conditioning on  $\mathcal{B}$ , we can write

$$\mathbb{P}\left(\left|\widehat{D}(\Delta)\right|<\tau,\underline{H}\neq\overline{H}\right)=\mathbb{P}\left(\widehat{D}(\Delta)<\tau,\underline{H}\neq\overline{H},\mathcal{B}\right)+\mathbb{P}\left(\widehat{D}(\Delta)<\tau,\underline{H}\neq\overline{H},\mathcal{B}^c\right).$$

Note that  $\mathcal{B}$  occurs with high probability, since

$$\mathbb{P}(\mathcal{B}) = \mathbb{P}\left(\overline{H}(\Delta) - \overline{H} + \underline{H} - \underline{\widehat{H}}(\Delta) > -D\right)$$

$$= 1 - \mathbb{P}\left(\overline{H}(\Delta) - \overline{H} + \underline{H} - \underline{\widehat{H}}(\Delta) \leq -D\right)$$

$$\geq 1 - \mathbb{P}\left(2 \sup_{\beta \in [0, 2\pi]} \left| \widehat{H}_{\mathbf{u}(\beta)}(\Delta) - H_{\mathbf{u}(\beta)}(\Delta) \right| > D\right)$$

$$= 1 - o(1),$$

where the last equality is a consequence of Proposition 3. We can thus focus on  $\mathbb{P}\left(\widehat{D}(\Delta) \leq \tau, \underline{H} \neq \overline{H}, \mathcal{B}\right)$ . By the triangle inequality, we have

$$\mathbb{P}\left(\widehat{D}(\Delta) \leq \tau, \underline{H} \neq \overline{H}, \mathcal{B}\right) \leq \mathbb{P}\left(\left|\widehat{\overline{H}}(\Delta) - \overline{H}\right| \leq \frac{\tau - D}{2}\right) + \mathbb{P}\left(\left|\widehat{\underline{H}}(\Delta) - \underline{H}\right| \leq \frac{\tau - D}{2}\right).$$

By Proposition 3, we know that  $\widehat{\overline{H}}(\Delta) \stackrel{\mathbb{P}}{\to} \overline{H}$  and  $\widehat{\underline{H}}(\Delta) \stackrel{\mathbb{P}}{\to} \underline{H}$ . On the other hand,  $\tau \stackrel{\mathbb{P}}{\to} 0$ , so  $(\tau - D)/2$  is negative as  $N, M_0 \to \infty$ . Thus we have

$$\lim_{N,M_0\to\infty} \mathbb{P}\left(\left|\widehat{D}(\Delta)\right| \le \tau, \underline{H} \ne \overline{H}\right) = \lim_{N,M_0\to\infty} \mathbb{P}\left(\mathcal{A}^c, \underline{H} \ne \overline{H}\right) = 0,$$

where  $\mathcal{A} = \{|\widehat{D}(\Delta)| > \tau\}$ , concluding the anisotropic case.

We now move on to the isotropic case, where  $\underline{H} = \overline{H}$ . By the triangle inequality, we have

$$\begin{split} \mathbb{P}\left(\left|\widehat{D}(\Delta)\right| > \tau, \underline{H} = \overline{H}\right) &\leq \mathbb{P}\left(\left|\widehat{\overline{H}}(\Delta) - \overline{H}\right| + \left|\widehat{\underline{H}}(\Delta) - \underline{H}\right| > \tau\right) \\ &\leq \mathbb{P}\left(2\sup_{\beta \in [0, 2\pi]} \left|\widehat{H}_{\mathbf{u}(\beta)}(\Delta) - H_{\mathbf{u}(\beta)}\right| > \tau\right). \end{split}$$

Again by Proposition 3, we have

$$\sup_{\beta \in [0,2\pi]} \left| \widehat{H}_{\mathbf{u}(\beta)}(\Delta) - H_{\mathbf{u}(\beta)}(\Delta) \right| = O_{\mathbb{P}}(\Delta^{-\underline{H}} M_0^{-\underline{H}/2}).$$

Moreover, by the construction of  $\tau$ , we have by (19) and (20)

$$\lim_{N,M_0\to\infty}\frac{\tau}{\Delta^{-\underline{H}}M_0^{-\underline{H}/2}}\to\infty,$$

so  $\sup_{\beta \in [0,2\pi]} \left| \widehat{H}_{\mathbf{u}(\beta)} - H_{\mathbf{u}(\beta)} \right|$  is converging to zero faster than  $\tau$ . Thus

$$\lim_{N,M_0\to\infty}\mathbb{P}\left(\left|\widehat{D}\right|>\tau,\underline{H}=\overline{H}\right)=0,$$

and the proof is complete.

#### 2 Technical lemmas

**Lemma SM.1.** Let  $(a',b') \in \mathbb{R}_+ \times \mathbb{R}_+^*$  and  $a_N'$ ,  $b_N'$  be two sequences such that  $\phi_1(u) = \mathbb{P}(|a_N - a| \ge u)$  and  $\phi_2(u) = \mathbb{P}(|b_N - b| \ge u)$  for any u > 0. Then we have

$$\mathbb{P}\left(\left|\frac{a_{N}^{'}}{b_{N}^{'}} - \frac{a^{'}}{b^{'}}\right| \ge u\right) \le \phi_{1}(ub^{'}) + \phi_{2}\left(\frac{u(b^{'})^{2}}{ub^{'} + a^{'}}\right)$$

*Proof.* We have for any u > 0

$$\begin{split} \mathbb{P}\left(\left|\frac{a_{N}^{'}}{b_{N}^{'}} - \frac{a^{'}}{b^{'}}\right| \geq u\right) &= \mathbb{P}\left(\left|\frac{a_{N}^{'}b^{'} - b_{N}^{'}a^{'}}{b^{'}b_{N}^{'}}\right| \geq u\right) \\ &= \mathbb{P}(\left|b^{'}(a_{N}^{'} - a^{'}) + a^{'}(b^{'} - b_{N}^{'})\right| \geq ub^{'}b_{N}^{'}) \\ &\leq \mathbb{P}(b^{'}|a_{N}^{'} - a^{'}| + (ub^{'} + a^{'})|b^{'} - b_{N}^{'}| \geq u(b^{'})^{2}) \\ &\leq \phi_{1}(ub^{'}) + \phi_{2}\left(\frac{u(b^{'})^{2}}{ub^{'} + a^{'}}\right). \end{split}$$

**Lemma SM.2.** Let u > 0. We have

$$\mathbb{P}\left(\left|\left(\frac{a_N}{b_N}\right)^{c_N} - \left(\frac{a}{b}\right)^c\right| \geq u\right) \leq \mathbb{P}\left(|a_N^{c_N} - a^c| \geq ub^c\right) + \mathbb{P}\left(|b_N^{c_N} - b^c| \geq \frac{ub^{2c}}{ub^c + a^c}\right).$$

*Proof.* Apply Lemma SM.1, but with  $a'_N = (a_N)^{c_N}$  and  $b'_N = (b_N)^{c_N}$  and  $a' = a^c$  and  $b' = b^c$ .

**Lemma SM.3.** Let 1 > a > 0. Then for any  $\epsilon > 0$  such that  $\epsilon a^{-c}/3 \le 1$ , we have

$$\mathbb{P}\left(\left|a_N^{c_N} - a^c\right| \ge \epsilon\right) \le 8\mathbb{P}\left(\left|a_N - a\right| \ge \frac{a^{1-c}\log(2)\epsilon}{9e}\right) + 6\mathbb{P}\left(\left|c_N - c\right| \ge c\frac{\log(2)}{3a^c\left|\log(a)\right|}\epsilon\right).$$

*Proof.* We first perform the following decomposition:

$$\begin{split} \mathbb{P}\left(\left|a_N^{c_N} - a^c\right| \geq \epsilon\right) &= \mathbb{P}\left(\left|\left(\frac{a_N}{a}\right)^{c_N} a^{c_N - c} - 1\right| \geq \epsilon a^{-c}\right) \\ &\leq \mathbb{P}\left(\left|\left(\frac{a_N}{a}\right)^{c_N} - 1\right| \geq \frac{\epsilon}{3a^c}\right) + \mathbb{P}\left(\left|a^{c_N - c} - 1\right| \geq \frac{\epsilon}{3a^c}\right) \\ &+ \mathbb{P}\left(\left|\left(\frac{a_N}{a}\right)^{c_N} - 1\right| \left|a^{c_N - c} - 1\right| \geq \frac{\epsilon}{3a^c}\right) \\ &\leq 2\mathbb{P}\left(\left|\left(\frac{a_N}{a}\right)^{c_N} - 1\right| \geq \frac{\epsilon}{3a^c}\right) + 2\mathbb{P}\left(\left|a^{c_N - c} - 1\right| \geq \frac{\epsilon}{3a^c}\right) =: 2\mathfrak{b}_1 + 2\mathfrak{b}_2. \end{split}$$

Next, we bound each term separately, starting with  $\mathfrak{b}_2$ . We have

$$\begin{split} \mathfrak{b}_2 &= \mathbb{P}\left(a^{c_N-c} - 1 \geq \frac{\epsilon}{3a^c}\right) + \mathbb{P}\left(a^{c_N-c} - 1 \leq -\frac{\epsilon}{3a^c}\right) \\ &= \mathbb{P}\left((c_N - c)\log(a) \geq \log\left(1 + \frac{\epsilon}{3a^c}\right)\right) + \mathbb{P}\left((c_N - c)\log(a) \leq \log\left(1 - \frac{\epsilon}{3a^c}\right)\right) \end{split}$$

Using the inequalities  $\log(1+x) \le x$ ,  $\forall x > -1$  and  $\log(1+x) \ge \log(2)x$ ,  $\forall x \in [0,1]$ , we obtain

$$\mathfrak{b}_2 \le \mathbb{P}\left(|c_N - c| \ge \frac{\log(2)}{|\log(a)|} \frac{\epsilon}{3a^c}\right).$$
 (SM.27)

To bound the second term  $\mathfrak{b}_1$  we first write

$$\mathfrak{b}_{1} = \mathbb{P}\left(\left|\left(\frac{a_{N}}{a}\right)^{c_{N}-c}\left(\frac{a_{N}}{a}\right)^{c} - 1\right| \ge \frac{\epsilon}{3a^{c}}\right)$$

$$\leq 2\mathbb{P}\left(\left|\left(\frac{a_{N}}{a}\right)^{c} - 1\right| \ge \frac{\epsilon}{9a^{c}}\right) + 2\mathbb{P}\left(\left|\left(\frac{a_{N}}{a}\right)^{c_{N}-c} - 1\right| \ge \frac{\epsilon}{9a^{c}}\right). \tag{SM.28}$$

We now proceed to bound each term in (SM.28) separately. We have

$$\mathbb{P}\left(\left|\left(\frac{a_N}{a}\right)^{c_N-c} - 1\right| \ge \frac{\epsilon}{9a^c}\right) = \mathbb{P}\left(\left(\frac{a_N}{a}\right)^{c_N-c} \ge 1 + \frac{\epsilon}{9a^c}\right) + \mathbb{P}\left(\left(\frac{a_N}{a}\right)^{c_N-c} \le 1 - \frac{\epsilon}{9a^c}\right) \\
\le \mathbb{P}\left((c_N - c)\log\left(\frac{a_N}{a}\right) \ge \frac{\log(2)}{9a^c}\epsilon\right) + \mathbb{P}\left((c_N - c)\log\left(\frac{a_N}{a}\right) \le -\frac{\epsilon}{9a^c}\right) \\
\le \mathbb{P}\left(\left|c_N - c\right| \ge \sqrt{\frac{\log(2)}{9a^c}\epsilon}\right) + \mathbb{P}\left(\left|\log\frac{a_N}{a}\right| \ge \sqrt{\frac{\log(2)}{9a^c}\epsilon}\right).$$

Using the inequalities:  $e^x - 1 \ge x$ ,  $\forall x \in \mathbb{R}$  and  $e^{-x} - 1 \le -e^{-1}x$ ,  $\forall x \in [0, 1]$ , we obtain

$$\mathbb{P}\left(\left|\log\frac{a_N}{a}\right| \ge \sqrt{\frac{\log(2)}{9a^c}\epsilon}\right) \le \mathbb{P}\left(\left|a_N - a\right| \ge ae^{-1}\sqrt{\frac{\log(2)}{9a^c}\epsilon}\right).$$

Thus

$$\mathbb{P}\left(\left|\left(\frac{a_N}{a}\right)^{c_N-c} - 1\right| \ge \frac{\epsilon}{9a^c}\right) \le \mathbb{P}\left(\left|c_N - c\right| \ge \sqrt{\frac{\log(2)}{9a^c}\epsilon}\right) + \mathbb{P}\left(\left|a_N - a\right| \ge ae^{-1}\sqrt{\frac{\log(2)}{9a^c}\epsilon}\right).$$
(SM.29)

This completes the bound for the second term in (SM.28). For the first term, by using similar arguments, we obtain

$$\mathbb{P}\left(\left|\left(\frac{a_N}{a}\right)^c - 1\right| \ge \frac{\epsilon}{9a^c}\right) \le \mathbb{P}\left(\left|a_N - a\right| \ge c\frac{a\log(2)\epsilon}{e9a^c}\right). \tag{SM.30}$$

Finally, gathering (SM.27), (SM.29) and (SM.30), we obtain

$$\mathbb{P}\left(|a_N^{c_N} - a^c| \ge \epsilon\right) \le 8\mathbb{P}\left(|a_N - a| \ge \frac{a^{1-c}\log(2)\epsilon}{9e}\right) + 6\mathbb{P}\left(|c_N - c| \ge c\frac{\log(2)}{3a^c\log(a)}\epsilon\right).$$

# 3 Pseudocode for anisotropic simulator

```
Algorithm SM.1 Simulation of Anisotropic Functional Data
```

```
Require: \alpha \in [0, 2\pi], N \in \mathbb{N}, H_1, H_2 \in (0, 1), n \in \mathbb{N}, \text{ Function } f, \mathbf{v} \in \{(i/n, j/n)\}_{0 \le i,j \le n}
     Initialise Y(\mathbf{v}) \leftarrow \emptyset
     if \alpha > \pi then
             \alpha \leftarrow \alpha - \pi
     end if
     \mathbf{u_1} \leftarrow (\cos(\alpha), \sin(\alpha))^{\top}
     \mathbf{u_2} \leftarrow (-\sin(\alpha), \cos(\alpha))^{\top}
     \mathbf{t} \leftarrow \{n^{-1}(|\cos(\alpha)| + \sin(\alpha))k\}_{0 \le k \le n}
     for i from 1 to N do
            B_1 \leftarrow \mathtt{fbm}(H_1, n, |\cos(\alpha)| + \sin(\alpha))
            B_2 \leftarrow \mathtt{fbm}(H_2, n, |\cos(\alpha)| + \sin(\alpha))
            if \alpha \leq \pi/2 then
                    B_1 \leftarrow B_1
                    \mathbf{s} \leftarrow \{-\sin(\alpha) + (k/n)(\cos(\alpha) + \sin(\alpha))\}_{0 \le k \le n}
             else
                    \mathbf{t}^{proj} \leftarrow \{\cos(\alpha) + (k/n)(\sin(\alpha) - \cos(\alpha))\}_{0 \le k \le n}
                    B_1^- \leftarrow -\widetilde{B}_1(-\mathbf{t}^{proj}\mathbf{1}\{\mathbf{t_k}^{proj} < 0\})
                    B_1^+ \leftarrow \widetilde{B}_1(\mathbf{t}^{proj}\mathbf{1}\{\mathbf{t_k}^{proj} \geq 0\})
                    B_1 \leftarrow B_1^- \cup B_1^+
                    \mathbf{s} \leftarrow \left\{ (\cos(\alpha) + \sin(\alpha)) + (k/n)(\sin(\alpha) - \cos(\alpha)) \right\}_{0 \le k \le n}
             end if
            \underline{s}_k \leftarrow \arg\min_{x \in \mathbf{t}} |\mathbf{s}_k - x| \mathbf{1} \{\mathbf{s}_k < 0\}
            \overline{s}_k \leftarrow \arg\min_{x \in \mathbf{t}} |\mathbf{s}_k - x| \mathbf{1} \{\mathbf{s}_k \ge 0\}
            B_2^- \leftarrow -\widetilde{B}_2(-s_k)
            B_2^+ \leftarrow \widetilde{B}_2(\overline{s}_k)
             B_2 \leftarrow B_2^- \cup B_2^+
            X^{(i)}(\mathbf{v}) \leftarrow f\left(B_1\left(\langle \mathbf{v}, \mathbf{u_1} \rangle\right), B_2\left(\langle \mathbf{v}, \mathbf{u_2} \rangle\right)\right)
                                                                                                                                     \triangleright f is some composition function
             Y^{(i)}(\mathbf{v}) \leftarrow X^{(i)}(\mathbf{v}) + \epsilon^{(i)}(\mathbf{v})
             Y(\mathbf{v}) \leftarrow Y(\mathbf{v}) \cup Y^{(i)}(\mathbf{v})
     end for
     return Y(\mathbf{v})
```

### 4 Additional Simulation Results

#### 4.1 Angle estimation for products of fBms

In this section, we explore the finite sample performance of Algorithm 1 for the products of two fractional brownian motion. The same simulation setup was used in the main section, omitting the cases of N=150 and  $\sigma=1$ . Boxplots for the risk can be seen in Figure 1.

We see that for the case where  $M_0 = 51^2$ , the performance for the products is comparatively worse than for the sums. This is not surprising, since the noise-to-signal ratio for the products of fBms is higher than for the sum. Let  $X_1$  be the sum of two fBms, and  $X_2$  be the product of two fBms. In particular, we have

$$\frac{\sigma}{\operatorname{Var}(X_1(\mathbf{t}))} \ge \frac{\sigma}{\operatorname{Var}(X_2(\mathbf{t}))},$$

with strictly inequality holding in general. This is because  $Var(X_1(\mathbf{t})) \in [0, 2]$ , while  $Var(X_2(\mathbf{t})) \in [0, 1]$  by construction.

However, we see that our Algorithm still performs relatively well. In particular, for all values of  $M_0$ , the estimation error is still small enough for gains to be made after a change-of-basis in when performing smoothing.

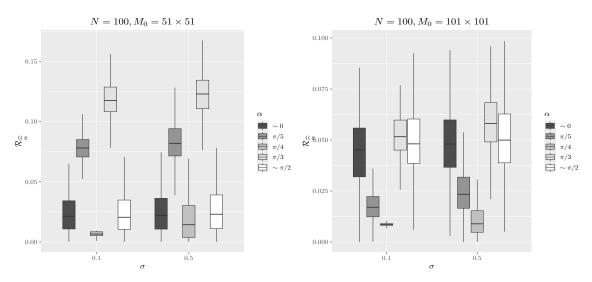


Figure 1: Results for risk of estimated angles  $\alpha$  (with correction). N is the number of curves,  $M_0$  the number of observed points along each curve, and  $\sigma$  is the noise level.

## 4.2 Smoothing for products of fBms

The effects of performing a change-of-basis on smoothing surfaces using our methodology in similarly explored for the products of fBms. The simulation setup is the same as Section 5.2, omitting the case of  $\sigma = 1$ , since the products of fBms already have a higher noise-to-signal ratio, as pointed out in Section 4.1. 400 replications were performed. Boxplots for the

relative risks can be seen in Figure 2. Like in the sum of fBms, we see that performing a change-of-basis is beneficial for all angles except on the boundary, where  $\alpha$  is near 0 or  $\pi/2$ , since it is already anisotropic on the canonical basis.

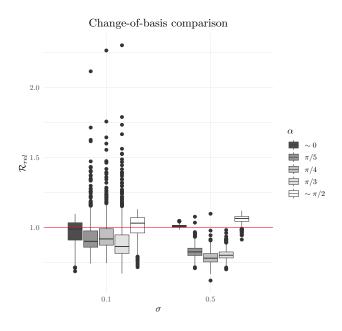


Figure 2: Results for risk of estimated angles  $\alpha$  (with correction). N is the number of curves,  $M_0$  the number of observed points along each curve, and  $\sigma$  is the noise level.

### 4.3 Anisotropic Detection with higher noise-to-signal ratios

Finally, we explore the application of anisotropic detection for the products of fBms. The same setup was used as Section 7.2, with 500 replications performed. The results can be seen in Table 1.

As discussed in Section 7.2, anisotropic detection is a much harder problem, since the accuracy of the regularity estimates play a paramount role, and regularity estimation remains a difficult problem. Thus, one can only expect good results either when many points are observed, or when the difference between the true regularities  $\overline{H} - \underline{H}$  are sufficiently large. This is further exacerbated by the fact that the product of fBms have larger noise-to-signal ratios compared to the sum of fBms. In the isotropic case, we still obtain virtually perfect detection rates, where none of the replications were classified as anisotropic. In contrast, in the anisotropic case, we need the regularities to be sufficiently well separated, and an adequate number of points observed along each surface.

Setup	$\overline{H}$	$\sigma$	$M_0$	Percentage
Isotropic	0.5	1	51	0
Isotropic	0.5	1	101	0
Anisotropic	0.8	1	51	11
Anisotropic	0.8	1	101	12
Anisotropic	0.9	1	51	46.4
Anisotropic	0.9	1	101	68

Table 1: Table showing the results of the anisotropic detection approach using thresholding. Percentage column indicates the percentage of the cases classified as anisotropic (i.e  $\mathbb{1}_{\mathcal{A}} = 1$ ) for the different setups.

## References

Boucheron, S., Lugosi, G., and Massart, P. (2013). Concentration Inequalities: A Nonasymptotic Theory of Independence. Oxford University Press.

Revuz, D. and Yor, M. (2013). Continuous martingales and Brownian motion, volume 293. Springer Science & Business Media.