The infamous 95 GeV bb excess at LEP: Two b or not two b?

Patrick Janot¹

CERN, EP Department 1 Esplanade des Particules, 1217 Meyrin, Switzerland

E-mail: Patrick.Janot@cern.ch

ABSTRACT: A small deviation observed around 95 GeV in the diphoton invariant mass distribution in the LHC Run 2 data has been subject to considerable attention in the past couple of years. The interpretation of this excess as the manifestation of an additional scalar particle at this mass is often claimed to be supported by a previously observed, even smaller, excess in the bb invariant mass distribution in LEP data. This short note aims at confronting this claim to factual experimental observations, through a careful scrutiny of the detailed LEP public notes written at the time on the topic. It is found that the LEP data strongly disfavour the production of a new 95 GeV scalar particle, as well as any other new physics interpretation in the 95-100 GeV mass range.

ARXIV EPRINT: 2407.10948

¹LEP Coordinator in 1999 and 2000

\mathbf{C}	ontents	
1	Introduction	1
2	Dijet mass resolution in the LEP Higgs boson search	2
3	The LEP data relevant to a 95 GeV scalar production	4
4	The LEP excess at $\sqrt{s} = 189 \mathrm{GeV}$	5
5	What do the LEP data at $\sqrt{s} \ge 192 \mathrm{GeV}$ say?	8
6	Conclusion	11

1 Introduction

The CMS and ATLAS collaborations recently released the result of their search for diphoton resonances with masses below 110 GeV with the full Run 2 data sample [1, 2]. One of the motivations for this search was a 2.9σ excess observed in the CMS diphoton mass distribution at 95.3 GeV in 2016 with approximately a quarter of the Run 2 data [3]. The significance of the excess did not increase with the four times larger CMS data sample recorded from 2016 to 2018, nor did it increase with an eight-fold increase of the statistics achieved in an unofficial combination of the CMS and the ATLAS Run 2 data [4]. Should the 2016 CMS excess originate from an actual new physics signal, a more impressive $2.9\sigma \times \sqrt{8} = 8.2\sigma$ significance would have naively been expected by now at Run 2.

This ill-behaved $\sim 3\sigma$ (local) significance has, however, triggered a large number of phenomenological preprints and publications [5–38] in the past two years, in an attempt of exhibiting more or less credible new physics explanations for this 95 GeV excess.¹ To reinforce the limited strength of the observed "signal" and psychologically increase the substance of their claims, all these papers refer to a 2.3 σ deviation seen around 98 GeV in the SM Higgs boson search at LEP at the end of the previous millennium [46]. This small excess seen in the $b\bar{b}$ (but not in the $\tau^+\tau^-$) invariant mass distribution is consistently used in support of the 3 σ deviation in the LHC diphoton mass distribution at 95 GeV.

The argumentation used in these papers to justify this support is based on the claims from Refs. [5, 6], the language of which has been systematically propagated from one paper to the next without questioning the robustness of the reasoning. In a first leap of faith, it is stated that the small excess of $b\bar{b}$ events at LEP hints at the production of a new scalar particle ϕ with mass of approximately 98 GeV through the process $e^+e^- \to Z\phi \to Zb\bar{b}$,

¹Earlier similar papers [39–45] alluded to a 96 GeV scalar instead, following the movements of the CMS excess.

with a signal strength (i.e., the ratio to the corresponding SM Higgs cross section) of 0.117 ± 0.057 , as inferred from Ref. [47]. In a second step, it is argued that the dijet mass resolution at LEP would be so much worse than the diphoton mass resolution at LHC that the 98 GeV LEP excess could actually correspond to the putative 95 GeV particle responsible for the diphoton excess at LHC.²

It is the purpose of this short note to expose the flaws of this reasoning. This note is organised as follows. In Section 2, the dijet mass determination in the LEP Higgs boson search is recalled, and it is shown that its resolution is not that different from the diphoton mass resolution at LHC. A brief description of the LEP data collected between 1998 and 2000, relevant for the search of a 95 GeV Higgs boson, is given in Section 3. The LEP conference notes and publications are scrutinised in Sections 4 and 5. This scrutiny leads to the conclusion that the LEP data cannot be used in support of the production of a scalar particle with mass 95 GeV, as these data (i) do not show any consistent evidence for such a particle, and (ii) actually strongly disfavour this hypothesis. A summary of these findings is given in Section 6.

2 Dijet mass resolution in the LEP Higgs boson search

The simplest way to measure a dijet mass (called "raw" dijet mass in the following) is to use the measured energies and momenta of the particles reconstructed and identified in the LEP detectors, and belonging to one of the two jets. For example, with the sophisticated particle-flow reconstruction in the ALEPH detector [48], the resolution on the raw dijet mass M (averaged over all quark flavours) is parameterised as follows:

$$\sigma(M) = (0.59 \pm 0.03) \sqrt{M/\text{GeV}} + (0.6 \pm 0.3) \,\text{GeV},$$
 (2.1)

corresponding to a relative resolution of about 7% for a dijet mass of 95 GeV: this is indeed significantly worse than the 1 to 2.5% resolution of the diphoton mass in the CMS detector [1]. The raw $b\bar{b}$ mass measurement is affected in addition by undetected neutrinos from frequent semi-leptonic decays, which further degrade the resolution to about 10%. It would a priori require at least 100 events to reach a 3σ separation between a 98 GeV and a 95 GeV particle. It is assumed here that the claim of Ref. [5, 6] regarding the "coarse/limited $b\bar{b}$ mass resolution at LEP" is based on this reasoning.

The search for the Higgs boson at LEP, however, proceeds by the analysis of the $e^+e^- \to ZH \to Zb\bar{b}$ process, the kinematics of which is highly constrained for the four total energy and momentum conservation equations and, for the non-leptonic Z decays, by the knowledge of the Z mass. These constraints decisively improves the $b\bar{b}$ mass resolution with respect to the raw mass, in a way that depends on the Z decay channel [49], as described below.

1. When the Z decays into a pair of charged leptons $\ell^+\ell^-$ ($\ell=e,\mu$), the $b\bar{b}$ mass is defined as the mass recoiling against the very-well measured lepton pair in the

 $^{^2}$ About half of the papers [4–38] do not mention the 98 GeV value and directly allude to a LEP $b\bar{b}$ excess at 95 GeV, or remain vague, referring to the "95–100 GeV region".

context of total energy/momentum conservation, without even bothering with the Higgs boson decay products:

$$m_{\rm b\bar{b}}^2 = s + m_{\ell\ell}^2 - 2\sqrt{s}(E_{\ell^+} + E_{\ell^-}),$$
 (2.2)

where $m_{\ell\ell}$ is the measured lepton pair invariant mass, E_{ℓ^+} , E_{ℓ^-} are the two measured lepton energies, and \sqrt{s} is the centre-of-mass energy. In the ALEPH detector, the Higgs boson mass relative resolution achieved in this channel is of the order of 1%.

2. When the Z decays instead into a pair of quarks $q\bar{q}$ or a pair of taus $\tau^+\tau^-$, leading to a four-jet final state, the energies of the Z decay products are not measured well enough and the recoil method is thus no longer very precise. The four jet energies, however, can be recomputed from the very accurately measured jet directions (or velocities) $\vec{\beta}_i = \vec{p}_i^{\text{raw}}/E_i^{\text{raw}}$, where \vec{p}_i^{raw} , E_i^{raw} are the measured momentum and energy of jet i, by solving for E_1, E_2, E_3, E_4 the four (linear) total energy-momentum conservation equations:

$$\vec{\beta}_1 E_1 + \vec{\beta}_2 E_2 + \vec{\beta}_3 E_3 + \vec{\beta}_4 E_4 = \vec{0}, \tag{2.3}$$

$$E_1 + E_2 + E_3 + E_4 = \sqrt{s},$$
 (2.4)

allowing the dijet invariant masses m_{12} (for the Z) and m_{34} (for the Higgs boson) to be more precisely determined from the recomputed jet energies E_1 , E_2 , E_3 and E_4 , obtained by a straightforward 4×4 matrix inversion. In this four-jet final state, the Z mass constraint is applied as follows

$$m_{b\bar{b}} = m_{12} + m_{34} - m_{Z}, \tag{2.5}$$

and yields an even more accurate reconstructed $b\bar{b}$ mass determination with a typical relative core resolution of the order of 2% in the ALEPH detector.

3. Finally, when the Z decays into a pair of neutrinos $\nu\bar{\nu}$, the only remaining constraint is that the missing mass should equal $m_{\rm Z}$. Applying this constraint yields a second-order polynomial equation, which solves as:

$$m_{\rm b\bar{b}} = \frac{\sqrt{s}E_{\rm raw} - \sqrt{s}E_{\rm raw}^2 - m_{\rm raw}^2 \left(s - m_{\rm Z}^2\right)}}{m_{\rm raw}},$$
 (2.6)

where E_{raw} and m_{raw} are the raw total energy and mass of the visible final state particles measured in the detector. In the ALEPH detector, the typical reconstructed $m_{\text{b}\bar{\text{b}}}$ relative resolution achieved in that case is of the order of 3%.

In summary, the total energy, total momentum and Z mass constraints – when applied to the ZH final state kinematics – improves the $b\bar{b}$ mass relative core resolution from 10% to 1–3% in the ALEPH detector.³ This kinematically constrained $b\bar{b}$ mass core resolution

³When averaged over the four LEP detectors and all channels, the $b\bar{b}$ mass relative core resolution is slightly worse than that of the sole ALEPH detector. This remark does not affect the conclusions of this note. A core resolution of $\sigma_{\rm core}^{\rm LEP}=3\,{\rm GeV}$ is conservatively assumed throughout.

is remarkably similar to the 1-2.5% diphoton raw mass resolution in the CMS detector (for which no kinematic constraint exists). With this resolution, a handful of events in the core of the signal mass distribution over a relatively small background would suffice to unambiguously distinguish the $b\bar{b}$ invariant mass distributions resulting from the decay of either a 95 GeV or a 98 GeV particle, in contrast with the hypothesis made implicitly or explicitly in Refs. [4–38].

To understand the next sections, it is important to note that, beside the core mass resolution, non-Gaussian tails may occur for several reasons, such as inaccuracies in the jet clustering, incorrect jet assignment, or hard initial/final state radiation, making the reconstructed final state less compatible with the ZH kinematics. Also, the Z mass constraint imposes that the inferred bb mass is always smaller than the ZH production threshold $\sqrt{s} - m_{\rm Z}$. The bb mass distribution predicted for a particle with mass close to (or larger than) this threshold will therefore be skewed towards smaller values. As a consequence, and while the narrow core of the mass distribution would allow the mass of a hypothetical new particle to be determined with a GeV precision from a handful of events, each event, when taken individually, has a nonzero probability to have a true mass far from the kinematically constrained $m_{\rm b\bar{b}}$ value. An excess at any reconstructed mass therefore affects the signal-to-noise likelihood ratios and the confidence levels over broad ranges of particle mass hypotheses, whether it comes from a true signal or from a background fluctuation. A true signal, however, comes with expected characteristic likelihood ratio behaviour, invariant mass distribution, and centre-of-mass energy dependence, which need to be confronted with the data to ascertain the signal interpretation. This basic sanity check is definitely missing in Ref. [5, 6] and in the following incarnations [4, 7–38], but is carefully addressed in the following sections.

3 The LEP data relevant to a 95 GeV scalar production

In e⁺e⁻ collisions, the production of a 95 GeV scalar particle in association with a Z boson becomes significant for centre-of-mass energies \sqrt{s} in excess of the kinematic threshold 95 + 91 = 186 GeV. As indicated in Table 1, LEP overtook this threshold in 1998, with a regular \sqrt{s} increase until the end of 2000 all the way to 209.2 GeV. Table 1 gives the total integrated luminosities collected at LEP at each of the (averaged) centre-of-mass energies above this threshold, together with the cross section of the e⁺e⁻ \rightarrow Z $\phi \rightarrow$ Zb $\bar{\rm b}$ process for $m_{\phi} = 95$ GeV for a signal strength of 0.117; the cross section of the dominant e⁺e⁻ \rightarrow ZZ \rightarrow Zb $\bar{\rm b}$ background; and, for illustration, the SM ZH cross section with H \rightarrow b $\bar{\rm b}$ for $m_{\rm H} = 98$ GeV. The corresponding numbers of signal and background events expected to be produced in 1998, 1999, and 2000 are given in the last three rows.

Conference notes giving relevant details about the SM Higgs boson search at LEP were submitted in 1999 [52] for the 1998 data at $\sqrt{s} = 189 \,\mathrm{GeV}$; in 2000 [53] for the 1999 data at $192 \le \sqrt{s} \le 202 \,\mathrm{GeV}$; and in 2001 [54], for the 2000 data at $200 \le \sqrt{s} \le 210 \,\mathrm{GeV}$, respectively. The year 2000 started with collisions at $\sqrt{s} = 200$ and $202 \,\mathrm{GeV}$ for a week or so, but the vast majority of the 2000 data were collected above $205 \,\mathrm{GeV}$, culminating

Table 1: Integrated luminosities collected by the four LEP experiments in the last three years of operation, at centre-of-mass energies of 189 GeV and above. The cross sections of the $e^+e^- \rightarrow Z\phi \rightarrow Zb\bar{b}$ process for $m_{\phi} = 95$ GeV for a signal strength of 0.117, calculated with the HZHA program [50]; the dominant $e^+e^- \rightarrow ZZ \rightarrow Zb\bar{b}$ background [51]; and, for illustration, of the SM Higgs production with H \rightarrow b \bar{b} for $m_{\rm H} = 98$ GeV; as well as the corresponding numbers of signal and background events expected to be produced in 1998, 1999, and 2000 are given in the last six rows

Year	1998	1999			2000		
$\sqrt{s} \; (\text{GeV})$	189	192	196	200	202	205	≥ 206
$L \text{ (pb}^{-1})$	683	113	315	331	156	325	536
$\sigma_{95}^{0.117} \text{ (pb)}$	0.017	0.025	0.031	0.034	0.036	0.037	0.038
$\sigma_{\mathrm{Zb}ar{\mathrm{b}}} \; \mathrm{(pb)}$	0.182	0.215	0.252	0.274	0.282	0.291	0.296
$\sigma_{98}^{\mathrm{SM}} \; \mathrm{(pb)}$	0.049	0.131	0.203	0.246	0.261	0.278	0.284
$N_{95}^{0.117}$	12	29			32		
$N_{ m Zbar b}$	124	238			253		
$N_{98}^{ m SM}$	34	201			242		

at 209.2 GeV in the very last days. These data are labelled "200–210 GeV" in some of the figures of this note. The final overall combination is presented in Ref. [46].

4 The LEP excess at $\sqrt{s} = 189 \,\text{GeV}$

The raison-d'être of this note is almost entirely based on a small excess of events in the 1998 LEP data. The distribution of the reconstructed mass in searches for the SM Higgs boson at $\sqrt{s} = 189 \, \text{GeV}$ from the four LEP experiments is displayed in Fig. 1, taken from Ref. [52]. A small overall excess of 13 events with respect to the SM background is indeed observed (153 events observed for 139.8 expected). This excess is mostly concentrated at the highest masses, with 66 events observed for 54 expected (mostly from the ZZ background) in a 12 GeV window above 90 GeV, corresponding to an excess of 12 events. The probability for this excess to arise from a background fluctuation (i.e, in the absence of signal) is estimated to amount to about 1% in Ref. [52], for test masses from 94 to 98 GeV, corresponding locally to 2.3 standard deviations.

The predictions for a 95 GeV or a 98 GeV Higgs boson are not shown in Fig. 1, but the prediction for a 91 GeV SM Higgs boson is displayed above the dominant $e^+e^- \rightarrow ZZ$ background (confirming the excellent reconstructed mass resolution at LEP). A signal at this mass would amount to 89 selected events out of 174 events expected to be produced with $H \rightarrow b\bar{b}$. Of these 89 events, 74 would be expected to have a reconstructed mass in a 12 GeV interval (i.e., $\pm 2\sigma_{core}^{LEP}$) around 91 GeV, corresponding to a selection efficiency of approximately 42% in this mass range. Assuming a mild dependence of the selection efficiency with the Higgs boson mass, and from the numbers of produced events displayed

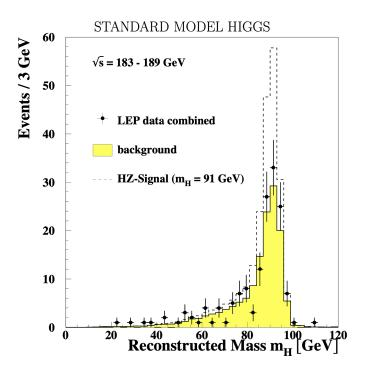


Figure 1: From Ref. [52]: Distribution of the reconstructed Higgs boson mass in searches from the SM Higgs boson. The figure displays the data (dots with error bars), the predicted SM background (shaded histogram) and the prediction for a SM Higgs boson of 91 GeV mass (dashed histogram). The distributions combine the data of all four LEP experiments at 189 GeV plus the OPAL data at 183 GeV. The number of data events entering this figure is 153 for 139.8 expected. A SM signal at 91 GeV would amount to 89 events. The events entering these distributions were selected as follows. After a loose pre-selection in each experiment, the events were ranked according to their signal purity, determined from a discriminating variable that combines many features of the events (the most important of which being variables which tag b-flavoured jets) to distinguish on a statistical basis events from background processes and events from a Higgs boson signal. An experiment-dependent lower cut was then applied on this signal purity, thus rejecting the most background-like events, in order to get an equal signal-to-background ratio in all four experiments.

in Table 1, about 5 events would thus be selected in a 12 GeV window above 90 GeV for a 95 GeV signal with strength 0.117, while 14 events would be selected for a SM Higgs boson of mass 98 GeV in the same interval. These numbers are to be compared with the observed excess of 12 events with a reconstructed mass above 90 GeV. Given the expected background rate, and the fact that 98 GeV is exactly at the kinematic threshold for ZH production at $\sqrt{s} = 189$ GeV, thus biasing the signal reconstructed mass distribution to lower values, these 12 events would not suffice to distinguish it from a 95 GeV signal.

On the sole basis of these rates (thus ignoring the details of reconstructed mass distribution), the observed excess appears to be compatible with a 98 GeV SM Higgs boson. This statement is confirmed by the observed behaviour of the (negative) log-likelihood ratio as a function of the *test* Higgs boson mass, displayed in Fig. 2 [54]. This test-statistics compares the compatibility of the data with the background and the signal-plus-background hypotheses, on the basis of the number of events and the *reconstructed* mass distribution,

but also the jet flavour tagging, to mention only the most discriminant variables. This log-likelihood ratio exhibits a minimum for a *test* mass around 98 GeV, in agreement with the value expected from the signal-plus-background hypothesis at this *true* mass⁴.

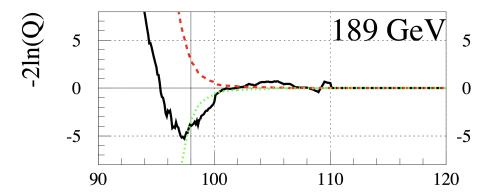


Figure 2: (From Ref. [54]) The observed (negative) log-likelihood ratio at $\sqrt{s} = 189 \,\text{GeV}$ as a function of the test Higgs boson mass (full curve). The dashed/dotted curves show the expected average behaviour as a function of the true Higgs boson mass for background and signal+background.

On the other hand, a 95 GeV scalar with 0.117 signal strength, in line with what is requested from Refs. [4–38] to support the LHC findings at 95 GeV, would be able to account for almost half of the observed LEP excess,⁵ and cannot be excluded. The atypical observed mass distribution of the excess, however, almost uniformly distributed from 87 to 99 GeV, led the LEP experiments and the LEP Higgs working group to comment as follows in Ref. [52]: "The observation appears to deviate from the SM background expectation over a large range of test masses, [in a way that] is not typical of a Higgs boson signal but indicates, rather, a slight overall excess of the data with respect to the SM background prediction (also apparent in Fig. 1) which could either be a statistical fluctuation or a systematic underestimate of the [ZZ] background.".

To firmly decide whether the LEP excess either arises from a small background fluctuation or a 98 GeV SM Higgs boson signal, or is a hint of a 95 GeV signal with strength 0.117 requires significantly more data. It so happens, as shown in Table 1, that three times more data were collected by the LEP experiments in 1999 and 2000 at higher centre-of-mass energies (from 192 to 210 GeV), with the additional bonus of a larger ZH cross section (further away from the ZH production threshold). Should the excess observed at $\sqrt{s} = 189$ GeV be due to a genuine 95 (98) GeV signal, about 5 (13) times more signal events would have been produced in the 1999/2000 data, while the dominant ZZ background increases only by a factor of four. The observed 2.3 standard deviations at 189 GeV should therefore naively become an unambiguous discovery with 5.8σ (15 σ) significance in the 1999/2000 data –

⁴At this point, the reader's attention is called to reflect upon the difference between the *reconstructed*, the *test* and the *true* Higgs boson masses. A clear mastering of these totally different concepts, albeit mixed up in Figs. 1 and 2, is required to avoid claims such as those made in Refs. [5, 6] and the following avatars.

⁵A signal strength of 0.28 would be needed for a 95 GeV scalar to account for the entirety of the excess observed.

which has not happened. These data are examined in a more quantitative manner in the next section.

5 What do the LEP data at $\sqrt{s} \ge 192 \,\text{GeV say}$?

A first update of the SM Higgs boson search at LEP was prepared for the Winter 2000 conferences in Ref. [53], with the data taken in 1999 at centre-of-mass energies between 192 and 202 GeV. The *reconstructed* mass distribution obtained with these data is displayed in Fig. 3, together with the expectation from a 105 GeV SM Higgs boson. The data agree with the SM background over the whole reconstructed mass range.

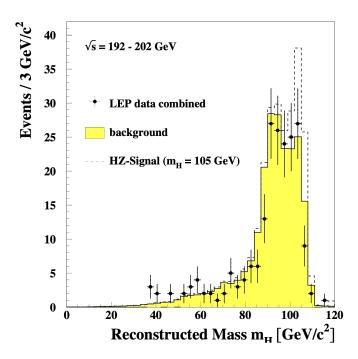


Figure 3: (From Ref. [53]) Distribution of the reconstructed mass in SM Higgs boson searches conducted at \sqrt{s} between 192 and 202 GeV. The figure displays the data (dots with error bars), the predicted SM background (shaded histogram) and the prediction for a Higgs boson of 105 GeV mass (dashed histogram). The number of data events in this figure is 201 while 220 are expected from SM background processes. A signal at 105 GeV would contribute 41 additional events.

The following observations can be made.

- 1. As indicated in Ref. [53], a signal at 105 GeV would contribute 41 events in this distribution, out of 77 events expected to be produced with $H \to b\bar{b}$. Of these 41 events, 31 (24) are expected to be reconstructed with a mass within a $\pm 6 \,(\pm 3)\,\text{GeV}$ window around 105 GeV, corresponding to a selection efficiency of 40 (31)% in this mass range. These efficiencies are not expected to vary significantly with the true Higgs boson mass.
- 2. With such selection efficiency, an excess of 80 events would be expected from a 98 GeV SM Higgs boson in a 12 GeV reconstructed mass interval around 98 GeV. In

this interval, 102 events are observed, in agreement with 99 events expected from the SM background. The probability that 99 + 80 = 179 events expected fluctuates down to 102 observed events or less is about 3×10^{-10} . A 98 GeV SM Higgs boson is therefore excluded beyond any doubts (with 99.99999997% confidence) from these 1999 data alone. This interpretation of the excess observed in the 1998 data is thus dismissed in the following.

3. Similarly, an excess of 12 (9) events would be expected from a 95 GeV scalar with a signal strength of 0.117 in a 12 (6) GeV reconstructed mass interval around 95 GeV. In this interval, 102 (50) events are observed in agreement with 102 (51) events expected from the SM background. The existence of such a 95 GeV signal is therefore not upheld by the 1999 data. These data alone, however, do not suffice to reach a 95% confidence level exclusion. The probability that 51 + 9 = 60 events expected fluctuates down to 50 events observed or less is still 9.3%. The 95 GeV interpretation of the excess observed in the 1998 data is disfavoured with more than 90% C.L., but the 2000 data are needed to go further.

Shortly after the end of the LEP data taking in November 2000, the LEP Higgs working group updated again their findings [54], with the data taken in the year 2000. The three reconstructed mass distributions shown in this paper with three different expected signal purities – called "Loose", "Medium" and "Tight" – are reproduced in Fig. 4, together with the expectation from the SM backgrounds and from a 115 GeV SM Higgs boson. A small excess of events was observed at this mass in the last few months of the year 2000 when LEP was producing collisions at the highest energies (above 206 GeV). The LHC search for the SM Higgs boson search showed in 2011 that this excess was also due to a fluctuation of the SM background. The numbers of events observed in a 12 GeV reconstructed mass interval around 95 GeV are listed in Table 2 for each of the selections, together with the number of events expected from SM backgrounds. On the basis on the numbers of signal expected for a Higgs boson mass of 115 GeV, the selection efficiencies for a 95 GeV signal in this mass interval are estimated to be of the order of 40%, 20% and 10%, respectively, yielding the number of signal events expected for a signal strength of 0.117 as displayed in the last row of Table 2.

The data are well described by the Standard Model predictions in this mass interval. The numbers of events observed in the three selections certainly do not suggest the presence of a 95 GeV scalar and a signal strength of 0.117. Because the "Loose" selection of the 2000 data has an efficiency similar to that of the selection used in Fig. 3 for the 1999 data, it is chosen for a combination of all data at $\sqrt{s} \ge 192$ GeV. In the 1999/2000 combined data, an excess of 25 (19) events would be expected from a 95 GeV scalar with a signal strength of 0.117 in a 12 (6) GeV reconstructed mass interval around 95 GeV. In this interval, 177 (89) events are observed in agreement with the 173 (86) events expected from the SM background. The probability that 86+19=105 events expected in a 6 GeV window around

⁶Unlike in the final publication of the LEP Working Group [46], non-biasing selection algorithms are used in Ref. [54] for these three mass distributions.

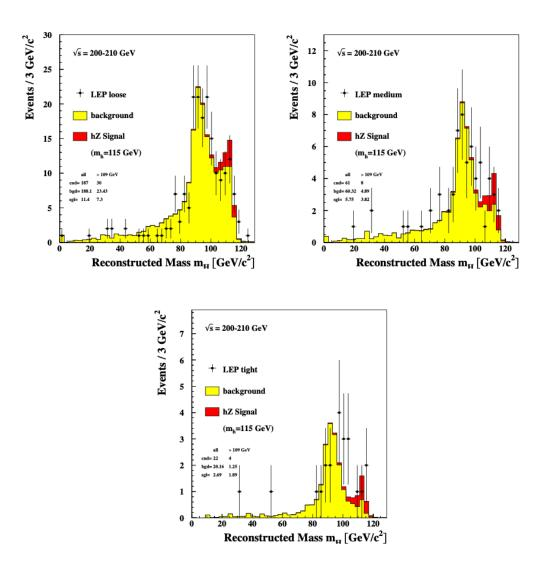


Figure 4: Distributions of the reconstructed Higgs boson mass obtained from three non-biasing selections with increasing signal purities, from the LEP data collected in the year 2000. The histograms show the Monte Carlo predictions, lightly shaded for the SM background, heavily shaded for an assumed SM Higgs boson of mass 115 GeV, together with the data (dots with error bars). The numbers of events observed and expected are given in the three plots.

Table 2: For each of the three (Loose, Medium, Tight) selections applied to the LEP data collected in 2000 in a 12 GeV mass interval around 95 GeV: number of events observed (first row); number of events expected from the SM backgrounds (middle row); number of signal events expected for a mass of 95 GeV and a signal strength of 0.117 (last row).

Selection	Loose	Medium	Tight
Number of events observed	75	23	9
Number of background events expected	71	24	10
Number of signal events expected	13	6.5	3.2

95 GeV fluctuates down to 89 events observed or less is reduced to 6.2%. The interpretation of the LEP excess at $\sqrt{s} = 189 \,\text{GeV}$ as originating from a 95 GeV scalar particle with a signal strength of 0.117 is therefore excluded at the 94% C.L. by the subsequent data.

Now, as mentioned in Section 4, the LEP data at $\sqrt{s}=189\,\mathrm{GeV}$ would actually require a larger signal strength of ~ 0.28 for a 95 GeV scalar particle to account for the totality of the excess observed with reconstructed masses above 90 GeV. It is only when the 1998 data are combined with the 1999/2000 data – where there is no evidence for such a particle – that the (internally inconsistent) 95 GeV signal strength artificially shrinks to 0.117. Such a signal strength of 0.28 is excluded at the 99.994% C.L. by the 1999/2000 data. The same exercise can be repeated for all masses between 95 and 100 GeV, a range sometimes referred to in new physics interpretations. The signal strength needed to entirely account for the excess observed at $\sqrt{s}=189\,\mathrm{GeV}$, is shown in Table 3 as a function of the hypothetical scalar particle mass, together with the number of signal events expected in a 12 GeV mass interval and the level of exclusion of this hypothesis with the subsequent data at $\sqrt{s}\geq 192\,\mathrm{GeV}$.

Table 3: For scalar masses between 95 and 100 GeV: signal strength needed to entirely account for the excess observed at $\sqrt{s} = 189 \,\text{GeV}$ with reconstructed masses above 90 GeV; number of signal events expected in a 12 GeV mass interval around the hypothesised scalar mass; probability to observe as many events or less in this mass interval with the data sample at $\sqrt{s} \ge 192 \,\text{GeV}$ under the signal hypothesis.

Mass (GeV)	95	96	97	98	99	100
Signal strength	0.28	0.37	0.53	0.85	1.33	1.88
Signal events expected	61	74	99	150	221	290
Signal probability	6.010^{-5}	1.710^{-6}	5.010^{-10}	3.510^{-17}	1.610^{-32}	5.610^{-50}

As a consequence, the most likely and only remaining explanation of the LEP $b\bar{b}$ excess with reconstructed mass above 90 GeV, observed solely at $\sqrt{s} = 189 \, \text{GeV}$, is either a small upward statistical fluctuation or an underestimate of the ZZ background at this centre-of-mass energy. A similar, though less quantitative, statement had already been made by the LEP experiments and the LEP Higgs working group in Ref. [54]: "In the 189 GeV data, an excess had been observed [...] compatible with the dominant $e^+e^- \to ZZ$ background. [...] There is no evidence for a systematic effect at threshold in the data collected above 189 GeV.".

6 Conclusion

In this note, it has been recalled that a 2.3σ excess (~ 12 events) over the SM backgrounds is observed in the Higgs boson search at LEP within the $683 \,\mathrm{pb^{-1}}$ of data collected in 1998 at $\sqrt{s} = 189 \,\mathrm{GeV}$. While this excess is compatible in strength with the production of a Standard Model Higgs boson of mass $98 \,\mathrm{GeV}$, three popular interpretations (either a small upward fluctuation of the SM backgrounds, or a $98 \,\mathrm{GeV}$ SM Higgs boson, or a $95 \,\mathrm{GeV}$

scalar with reduced signal strength) were still open at the end of 1998. For the latter interpretation, a signal strength of 0.28 is needed to account for the observed excess, reduced to 0.117 when the data collected in 1999 and 2000, where no such deviation is observed, are included. A careful scrutiny of the reconstructed mass distributions made with the data sample of $1776 \,\mathrm{pb}^{-1}$ collected at \sqrt{s} between 192 GeV and 209 GeV in 1999 and 2000 has indeed not revealed any excess of events compatible with the last two interpretations of the small excess seen in 1998. The 1999 data alone exclude the 98 GeV scalar interpretation with a level of confidence of 99.99999997%. The combination of the 1999 and 2000 data excludes the 95 GeV scalar interpretation with a signal strength of 0.117 (0.28) at the 94% (99.994%) confidence level.

In the defence of the authors of Refs. [4–38], it remains true that the confidence level of the background-only hypothesis $1 - \text{CL}_b$ obtained with a combination of all data from 189 to 209 GeV presents a minimum at 98 GeV, still corresponding to a 2.3σ deviation (with no increase whatsoever with respect to the sole 189 GeV data). The distribution of this confidence level as a function of the *test* mass is shown in the left panel of Fig. 5, reproduced from the final LEP Higgs working group publication in 2003 [46]. Two independent small

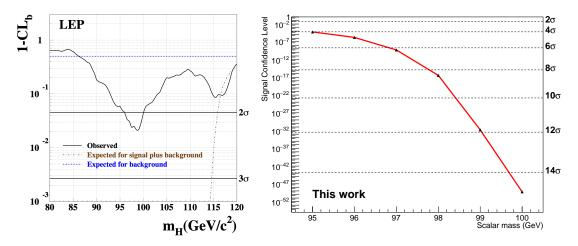


Figure 5: Left panel, taken from Ref. [46]: The LEP-combined background confidence level $1-\mathrm{CL_b}$ as a function of the test mass m_H , with all data at centre-of-mass energies from 189 to 209 GeV. Full curve: observation; dashed curve: expected background confidence level; dash-dotted line: the position of the minimum of the median expectation of $1-\mathrm{CL_b}$ for the signal plus background hypothesis, when the signal mass indicated on the abscissa is tested. The horizontal solid lines indicate the levels for 2σ and 3σ deviations from the background hypothesis. Right panel, this work: The signal (plus background) hypothesis confidence level as a function of the test mass from 95 to 100 GeV, with data at centre-of-mass energies above 192 GeV. The signal strength is tuned as a function of the test mass to account for the excess observed at $\sqrt{s} = 189$ GeV. The horizontal solid lines indicate the levels for 2σ to 14σ deviations from the signal-plus-background hypothesis.

excesses conspire to produce this small deviation. First, an excess of events is observed above 102 GeV (7 events observed vs 2.4 expected) in the Tight selection of Fig. 4 from

the data collected in the last few months of LEP, which leads to the famous secondary minimum at 115 GeV in Fig. 5. This excess biases the background confidence level to smallish values (at the level of $\sim 1\sigma$) all the way down to test masses of 90 GeV because of non-Gaussian tails in the reconstructed mass distributions expected for these true masses. This first excess has been demonstrated by the LHC to be due to a statistical fluctuation of the background rather than to the production of a 115 GeV Higgs boson. Second, the excess observed at $\sqrt{s}=189$ GeV sculpts a minimum around a test mass of 98 GeV, increasing the overall deviation from $\sim 1\sigma$ to over 2σ in the test mass interval between 95 and 100 GeV. Should this excess observed at 189 GeV be due to the production of a scalar particle with mass between 95 and 100 GeV, it would have been backed up by larger excesses in the data collected at higher centre-of-mass energies. Such excesses have not been witnessed. The right panel of Fig. 5 shows the confidence level of this signal (plus background) hypothesis in this mass range with a combination of all data from 192 to 209 GeV (also in Table 3). The signal-plus-background hypothesis is at least 1000 times less likely than a background-only fluctuation at 189 GeV.

Sadly, two background fluctuations in very different mass ranges do not make a new physics signal. It is therefore high time to stop using these fluctuations in support of any signal interpretation of the 3σ excess observed around 95 GeV by CMS in their diphoton mass distribution. Altogether, the 1999-2000 LEP data strongly disfavour the production of a new 95 GeV Higgs boson with a signal strength of 0.117, as well as any other new physics interpretation in the 95–100 GeV mass range of the 2.3σ excess observed in the 1998 data .

Disclaimer

The numbers presented in this note have been obtained solely from the information publicly available in Refs. [46, 51–55], and with the help of the HZHA generator [50] for the Higgs production cross sections and branching fractions at $m_{\rm H}=91,95,98,105$ and 115 GeV. In particular, the numbers of events observed and expected in specific mass distribution intervals have been directly read off the histograms of Figs. 1, 3 and 4. The expected numbers were rounded to the nearest integer. Other event-by-event information, used by the LEP Higgs working group 20 years ago, was not available to the author. Should this event-by-event information still exist, exclusion confidence levels could be further optimized with a refined analysis carried out by former members of the LEP Higgs working group. The conclusions of the reported (sub-optimal, but statistically sound) analysis, which do not challenge the published LEP limits on Higgs boson production but demonstrate the incompatibility of the data at $\sqrt{s} \geq 192\,{\rm GeV}$ with any signal interpretation of the small excess observed at 189 GeV with large confidence levels, are probably already clear enough.

⁷Back in June 2000, that is before the appearance of this excess at reconstructed masses above 102 GeV, the combined $1-CL_b$ was contained between 30% and 70% for any test mass above 102 GeV, and amounted to 20% at 100 GeV [55]. The high-mass excess made it drop to 5% at 100 GeV, as shown in Fig. 5, i.e., from less than 1σ to about 2σ .

Acknowledgments

I can't thank Daniel Treille enough for giving me the inspiration and the motivation to start the archaeological work presented in this note. It would be unfair not to gratefully mention the presentation of Thomas Biekötter, Sven Heinemeyer and Georg Weiglein in the CERN Collider Cross Talk meeting [56] and their subsequent contribution to the CERN/EP Newsletter [57], which made me bite the bullet. I have also no alternative but to warmly thank Christophe Grojean and Jean-Baptiste de Vivie for a careful reading of the manuscript and for many subtle suggestions. Finally, my best thoughts go to Marumi Kado and Jean-Baptiste de Vivie, who had written 25 years ago an internal ALEPH note entitled "Two \tilde{b} or not two \tilde{b} ?" [58], a title that I shamelessly plagiarised here.

References

- [1] CMS collaboration, Search for a standard model-like Higgs boson in the mass range between 70 and 110 GeV in the diphoton final state in proton-proton collisions at $\sqrt{s} = 13$ TeV, 2405.18149.
- [2] ATLAS collaboration, Search for diphoton resonances in the 66 to 110 GeV mass range using pp collisions at $\sqrt{s} = 13$ TeV with the ATLAS detector, 2407.07546.
- [3] CMS collaboration, Search for a standard model-like Higgs boson in the mass range between 70 and 110 GeV in the diphoton final state in proton-proton collisions at $\sqrt{s} = 8$ and 13 TeV, Phys. Lett. B **793** (2019) 320 [1811.08459].
- [4] T. Biekötter, S. Heinemeyer and G. Weiglein, 95.4 GeV diphoton excess at ATLAS and CMS, Phys. Rev. D 109 (2024) 035005 [2306.03889].
- [5] T. Biekötter, S. Heinemeyer and G. Weiglein, Mounting evidence for a 95 GeV Higgs boson, JHEP 08 (2022) 201 [2203.13180].
- [6] T. Biekötter, S. Heinemeyer and G. Weiglein, The CMS di-photon excess at 95 GeV in view of the LHC Run 2 results, Phys. Lett. B 846 (2023) 138217 [2303.12018].
- [7] D. Azevedo, T. Biekötter and P.M. Ferreira, 2HDM interpretations of the CMS diphoton excess at 95 GeV, JHEP 11 (2023) 017 [2305.19716].
- [8] P. Escribano, V.M. Lozano and A. Vicente, Scotogenic explanation for the 95 GeV excesses, Phys. Rev. D 108 (2023) 115001 [2306.03735].
- [9] A. Belyaev, R. Benbrik, M. Boukidi, M. Chakraborti, S. Moretti and S. Semlali, Explanation of the hints for a 95 GeV Higgs boson within a 2-Higgs Doublet Model, JHEP 05 (2024) 209 [2306.09029].
- [10] S. Ashanujjaman, S. Banik, G. Coloretti, A. Crivellin, B. Mellado and A.-T. Mulaudzi, SU(2)L triplet scalar as the origin of the 95 GeV excess?, Phys. Rev. D 108 (2023) L091704 [2306.15722].
- [11] J.A. Aguilar-Saavedra, H.B. Câmara, F.R. Joaquim and J.F. Seabra, Confronting the 95 GeV excesses within the U(1)'-extended next-to-minimal 2HDM, Phys. Rev. D 108 (2023) 075020 [2307.03768].
- [12] J. Dutta, J. Lahiri, C. Li, G. Moortgat-Pick, S.F. Tabira and J.A. Ziegler, *Dark Matter Phenomenology in 2HDMS in light of the 95 GeV excess*, 2308.05653.

- [13] U. Ellwanger and C. Hugonie, Additional Higgs Bosons near 95 and 650 GeV in the NMSSM, Eur. Phys. J. C 83 (2023) 1138 [2309.07838].
- [14] J. Cao, X. Jia, J. Lian and L. Meng, 95 GeV diphoton and bb excesses in the general next-to-minimal supersymmetric standard model, Phys. Rev. D 109 (2024) 075001 [2310.08436].
- [15] D. Borah, S. Mahapatra, P.K. Paul and N. Sahu, Scotogenic $U(1)L\mu$ - $L\tau$ origin of $(g-2)\mu$, W-mass anomaly and 95 GeV excess, Phys. Rev. D 109 (2024) 055021 [2310.11953].
- [16] A. Ahriche, M.L. Bellilet, M.O. Khojali, M. Kumar and A.-T. Mulaudzi, *The scale invariant scotogenic model: CDF-II W-boson mass and the 95~GeV excesses*, 2311.08297.
- [17] G. Arcadi, G. Busoni, D. Cabo-Almeida and N. Krishnan, *Is there a (Pseudo)Scalar at 95 GeV*?, 2311.14486.
- [18] A. Ahriche, The 95 GeV Excess in the Georgi-Machacek Model: Single or Twin Peak Resonance, 2312.10484.
- [19] T.-K. Chen, C.-W. Chiang, S. Heinemeyer and G. Weiglein, 95 GeV Higgs boson in the Georgi-Machacek model, Phys. Rev. D 109 (2024) 075043 [2312.13239].
- [20] P.S.B. Dev, R.N. Mohapatra and Y. Zhang, Explanation of the 95 GeV γγ and bb excesses in the minimal left-right symmetric model, Phys. Lett. B 849 (2024) 138481 [2312.17733].
- [21] W. Li, H. Qiao, K. Wang and J. Zhu, Light dark matter confronted with the 95 GeV diphoton excess, 2312.17599.
- [22] A. Belyaev, R. Benbrik, M. Boukidi, M. Chakraborti, S. Moretti and S. Semlali, *Probing 95 GeV Higgs in the 2HDM Type-III*, *PoS* **LHCP2023** (2024) 299 [2402.03998].
- [23] C.-X. Liu, Y. Zhou, X.-Y. Zheng, J. Ma, T.-F. Feng and H.-B. Zhang, 95 GeV excess in a CP-violating μ-from-ν SSM, Phys. Rev. D 109 (2024) 056001 [2402.00727].
- [24] K. Wang and J. Zhu, 95 GeV light Higgs in the top-pair-associated diphoton channel at the LHC in the minimal dilaton model*, Chin. Phys. C 48 (2024) 073105 [2402.11232].
- [25] J. Cao, X. Jia and J. Lian, Unified Interpretation of Muon g-2 anomaly, 95 GeV Diphoton, and $b\bar{b}$ Excesses in the General Next-to-Minimal Supersymmetric Standard Model, 2402.15847.
- [26] J. Kalinowski and W. Kotlarski, Interpreting 95 GeV di-photon/ $b\bar{b}$ excesses as a lightest Higgs boson of the MRSSM, 2403.08720.
- [27] U. Ellwanger and C. Hugonie, Nmssm with correct relic density and an additional 95 GeV Higgs boson, Eur. Phys. J. C 84 (2024) 526 [2403.16884].
- [28] J. Kalinowski and W. Kotlarski, Constraining Higgs sectors of BSM models the case of 95 GeV "Higgs", in Workshop on the Standard Model and Beyond, 4, 2024 [2404.12233].
- [29] M.A. Diaz, G. Cerro, S. Dasmahapatra and S. Moretti, Bayesian Active Search on Parameter Space: a 95 GeV Spin-0 Resonance in the (B-L)SSM, 2404.18653.
- [30] U. Ellwanger, C. Hugonie, S.F. King and S. Moretti, NMSSM Explanation for Excesses in the Search for Neutralinos and Charginos and a 95 GeV Higgs Boson, 2404.19338.
- [31] S.Y. Ayazi, M. Hosseini, S. Paktinat Mehdiabadi and R. Rouzbehi, *The Vector Dark Matter*, LHC Constraints Including a 95 GeV Light Higgs Boson, 2405.01132.

- [32] A. Arhrib, K.H. Phan, V.Q. Tran and T.-C. Yuan, When Standard Model Higgs Meets Its Lighter 95 GeV Higgs, 2405.03127.
- [33] R. Benbrik, M. Boukidi and S. Moretti, Superposition of CP-Even and CP-Odd Higgs Resonances: Explaining the 95 GeV Excesses within a Two-Higgs Doublet Model, 2405.02899.
- [34] Z.-f. Ge, F.-Y. Niu and J.-L. Yang, The origin of the 95 GeV excess in the flavor-dependent $U(1)_X$ model, Eur. Phys. J. C 84 (2024) 548 [2405.07243].
- [35] J.-L. Yang, M.-H. Guo, W.-H. Zhang, H.-B. Zhang and T.-F. Feng, Explaining the possible 95 GeV excesses in the B-L symmetric SSM, 2406.01926.
- [36] J. Lian, The 95GeV Excesses in the \mathbb{Z}_3 -symmetric Next-to Minimal Supersymmetric Standard Model, 2406.10969.
- [37] K. Mosala, A.-T. Mulaudzi, T. Mathaha, P. Sharma, M. Kumar, B. Mellado et al., *The Observation of a 95 GeV Scalar at Future Electron-Positron Colliders*, 2407.16806.
- [38] J. Gao, J. Ma, L. Wang and H. Xu, A 95 GeV Higgs boson and spontaneous CP-violation at the finite temperature, 2408.03705.
- [39] T. Biekötter, M. Chakraborti and S. Heinemeyer, A 96 GeV Higgs boson in the N2HDM, Eur. Phys. J. C 80 (2020) 2 [1903.11661].
- [40] A. Kundu, S. Maharana and P. Mondal, A 96 GeV scalar tagged to dark matter models, Nucl. Phys. B 955 (2020) 115057 [1907.12808].
- [41] J. Cao, X. Jia, Y. Yue, H. Zhou and P. Zhu, 96 GeV diphoton excess in seesaw extensions of the natural NMSSM, Phys. Rev. D 101 (2020) 055008 [1908.07206].
- [42] J.A. Aguilar-Saavedra and F.R. Joaquim, Multiphoton signals of a (96 GeV?) stealth boson, Eur. Phys. J. C 80 (2020) 403 [2002.07697].
- [43] T. Biekötter, M. Chakraborti and S. Heinemeyer, The "96 GeV excess" at the LHC, Int. J. Mod. Phys. A 36 (2021) 2142018 [2003.05422].
- [44] S. Heinemeyer, C. Li, F. Lika, G. Moortgat-Pick and S. Paasch, Phenomenology of a 96 GeV Higgs boson in the 2HDM with an additional singlet, Phys. Rev. D 106 (2022) 075003 [2112.11958].
- [45] R. Benbrik, M. Boukidi, S. Moretti and S. Semlali, Explaining the 96 GeV Di-photon anomaly in a generic 2HDM Type-III, Phys. Lett. B 832 (2022) 137245 [2204.07470].
- [46] LEP WORKING GROUP FOR HIGGS BOSON SEARCHES, ALEPH, DELPHI, L3, OPAL collaboration, Search for the standard model Higgs boson at LEP, Phys. Lett. B 565 (2003) 61 [hep-ex/0306033].
- [47] J. Cao, X. Guo, Y. He, P. Wu and Y. Zhang, Diphoton signal of the light Higgs boson in natural NMSSM, Phys. Rev. D 95 (2017) 116001 [1612.08522].
- [48] ALEPH collaboration, Performance of the ALEPH detector at LEP, Nucl. Instrum. Meth. A 360 (1995) 481.
- [49] ALEPH, DELPHI, OPAL collaboration, J. Boucrot et al., "Search for neutral Higgs at LEP 200, presented at the ECFA Workshop in Aachen (1986)." CERN-EP-87-40 (Appendix A), https://cds.cern.ch/record/175613, 1987. 10.5170/CERN-1987-008-V-2.312.

- [50] P. Janot and G. Ganis, "The HZHA generator." in Physics at LEP, CERN 96-01, Vol. 2., p.309, Eds G. Altarelli, T. Sjöstrand, F. Zwirner, https://cds.cern.ch/record/300671", 1996. 10.5170/CERN-1996-001-V-1.
- [51] ALEPH, DELPHI, OPAL, L3 collaboration, ZZ Cross Section Measurements, hep-ex/0009004.
- [52] ALEPH, DELPHI, L3, OPAL collaboration, P. Bock et al., "Searches for Higgs bosons: preliminary combined results from the four LEP experiments at $\sqrt{s} = 189$ GeV." International Europhysics Conference on High-Energy Physics, Tampere, Finland, 15 21 Jul 1999, http://cds.cern.ch/record/411797, 1999.
- [53] LEP WORKING GROUP FOR HIGGS BOSON SEARCHES, ALEPH, DELPHI, L3, OPAL collaboration, P. Bock et al., "Searches for Higgs bosons: preliminary combined results using LEP data collected at energies up to 202 GeV." Contribution of the LEP experiments to the Winter 2000 conferences, https://cds.cern.ch/record/436918, 2000.
- [54] ALEPH, DELPHI, L3, OPAL and the LEP Higgs Working Group, Search for the Standard Model Higgs Boson at LEP, hep-ex/0107029.
- [55] LEP WORKING GROUP FOR HIGGS BOSON SEARCHES, ALEPH, DELPHI, L3, OPAL collaboration, S. Andringa et al., "Searches for Higgs bosons: Preliminary combined results using LEP data collected at energies up to 209 GeV." Contribution of the LEP experiments to the ICHEP'2000 conference in Osaka, Japan, https://inspirehep.net/files/f01612ca4297436066ab97980cd6fb05, July, 2000.
- [56] T. Biekötter et al., "H(95) $\rightarrow \gamma \gamma$ excess?." Collider Cross Talk, https://indico.cern.ch/event/1297350/, 14 Sept 2023.
- [57] T. Biekötter, S. Heinemeyer and G. Weiglein, "LHC anomalies hint at possible light Higgs boson signature." Newsletter of the CERN/EP Department, https://ep-news.web.cern.ch/content/lhc-anomalies-hint-possible-light-higgs-boson-signature, 29 Feb 2024.
- [58] M. Kado and J.B. De Vivie de Régie, "Two sb or not two sb?." CERN-ALEPH-2000-075, CERN-ALEPH-PHYSIC-2000-023, https://cds.cern.ch/record/647451, 2000.