Spectral scheme for atomic structure calculations in density functional theory

Sayan Bhowmik^a, John E. Pask^c, Andrew J. Medford^a, Phanish Suryanarayana^{a,b,*}

^aCollege of Engineering, Georgia Institute of Technology, Atlanta, GA 30332, USA ^bCollege of Computing, Georgia Institute of Technology, Atlanta, GA 30332, USA ^cPhysics Division, Lawrence Livermore National Laboratory, Livermore, CA 94550, USA

Abstract

We present a spectral scheme for atomic structure calculations in pseudopotential Kohn-Sham density functional theory. In particular, after applying an exponential transformation of the radial coordinates, we employ global polynomial interpolation on a Chebyshev grid, with derivative operators approximated using the Chebyshev differentiation matrix, and integrations using Clenshaw-Curtis quadrature. We demonstrate the accuracy and efficiency of the scheme through spin-polarized and unpolarized calculations for representative atoms, while considering local, semilocal, and hybrid exchange-correlation functionals. In particular, we find that O(200) grid points are sufficient to achieve an accuracy of 1 microhartree in the eigenvalues for optimized norm conserving Vanderbilt pseudopotentials spanning the periodic table from atomic number Z = 1 to 83.

Keywords: Atomic structure, Density Functional Theory, Pseudopotentials, Exchange-correlation functionals, Spectral scheme

1. Introduction

Over the past few decades, Kohn-Sham Density Functional Theory (DFT) [1, 2] has established itself as a cornerstone of the materials and chemical sciences research, providing an avenue to understand and predict material and chemical properties from the first principles of quantum mechanics. The widespread use of DFT can be attributed to not only its high accuracy-to-cost ratio compared to other such ab initio methods, but also to its generality, being applicable to isolated systems such as molecules and clusters, semi-infinite systems such as nanotubes and surfaces, as well as bulk 3D systems, at both ambient conditions [3] and extreme conditions of temperature and pressure [4].

Despite significant advances, particularly in the context of large-scale parallelization [5], these calculations remain computationally expensive, which has motivated the development of numerous strategies to reduce their cost. These include exploiting the spatial symmetry in the system to reduce the computations to the unit cell or fundamental domain, e.g., translational symmetry of a crystal [6], cyclic symmetry observed in certain molecules/clusters and 1D nanostructures [7, 8], helical symmetry found in certain 1D nanostructures [9, 10], and spherical symmetry of isolated atoms [11, 12].

Atomic structure calculations [13], wherein the electronic structure problem is solved in radial coordinates for isolated atoms, form an integral part of the DFT infrastructure. In particular, they are used for inverting the radial Kohn-Sham equations during generation of pseudopotentials [11, 14, 15], which are critical for efficient and accurate DFT calculations. In addition, they are used for generating an atom-centered

^{*}Corresponding Author (phanish.suryanarayana@ce.gatech.edu)

basis in the projector augmented wave (PAW) [16, 17] method, which allows for coarser grid spacings relative to norm conserving pseudopotentials, and also in Hubbard-corrected DFT (DFT+U) [18, 19], which allows for the study of strongly correlated systems. The densities, orbitals, and potentials from atomic structure calculations are used to generate initial guesses for accelerating the convergence of DFT calculations [20–24]. In addition, the orbitals form a part of the numerical atomic orbitals (NAO) scheme [25–28] within the linear combination of atomic orbitals (LCAO) method, and the densities form a part of the Gaussian multipole (GMP) scheme [29, 30] for generating machine-learned force fields (MLFFs). Isolated atom orbitals also facilitate the analysis of the results of DFT simulations, e.g., projected density of states (PDOS) [31–33].

A number of solution strategies have been developed for atomic structure calculations, including shooting-type methods [11, 12, 17, 34–38], Numerov scheme [39–42], spline approaches [43–45], finite-difference method [46, 47], and finite element method [48–54]. However, many of these methods focus on solving the non-interacting Schrödinger and/or Dirac equations, while only a limited number are specifically designed for Kohn-Sham DFT [11, 12, 17, 37, 38, 45, 47–53]. Among these, most solvers are aimed at all-electron calculations, while only a few can incorporate the pseudopotential approximation [11, 12, 38], a common strategy to reduce the computational cost of DFT calculations. Even these are restricted to local exchange-correlation functionals, with semilocal and hybrid exchange-correlation functionals not implemented heretofore. Indeed, an atomic solver that can accommodate local, semilocal, and hybrid exchange-correlations of atomic structure calculations within the pseudopotential approximation.

In this work, we present a spectral scheme for atomic structure calculations in pseudopotential Kohn-Sham DFT. In particular, after transforming the radial coordinates through an exponential mapping, we employ polynomial interpolation on a Chebyshev grid, on which derivative operators are approximated using the Chebyshev differentiation matrix, and integrals are evaluated using Clenshaw-Curtis quadrature. We demonstrate the accuracy and efficiency of the resulting scheme through spin-polarized and unpolarized calculations for representative atoms, while considering local, semilocal, and hybrid exchange-correlation functionals. In particular, for the choice of optimized norm conserving Vanderbilt (ONCV) pseudopotentials [11] spanning the periodic table from atomic number Z = 1 to 83, we find that O(200) grid points is sufficient to achieve an accuracy of 1 microhartree or better in the eigenvalues.

The remainder of this manuscript is organized as follows. In Section 2, we provide the mathematical background for atomic structure calculations. In Section 3, we describe the spectral scheme, whose accuracy and efficiency is verified through representative examples in Section 4. Finally, we provide concluding remarks in Section 5.

2. Atomic structure problem

The energy functional for an isolated atom in pseudopotential Kohn-Sham DFT takes the form:

$$\mathcal{E}[\widetilde{R}_{nl}^{\sigma}, \widetilde{V}_{H}] = T_{s}[\widetilde{R}_{nl}^{\sigma}] + E_{xc}[\rho^{\sigma}, |\nabla\rho^{\sigma}|, \tau^{\sigma}, \widetilde{R}_{nl}^{\sigma}] + K[\widetilde{R}_{nl}^{\sigma}] + E_{el}[\rho, \widetilde{V}_{H}], \qquad (1)$$

where $\sigma \in \{\uparrow,\downarrow\}$ denotes the spin, with \uparrow and \downarrow denoting the spin-up and spin-down components, respectively; n, l, and m are the principal, azimuthal, and magnetic quantum numbers, respectively, used to index the quantities; $R_{nl}^{\sigma} = \tilde{R}_{nl}^{\sigma}/r$ is the radial part of the Kohn-Sham orbitals ψ_{nlm}^{σ} , i.e., $\psi_{nlm}^{\sigma}(\mathbf{x}) = R_{nl}^{\sigma}(r)Y_{lm}(\theta,\phi)$, with Y_{lm} denoting the spherical harmonics and (r,θ,ϕ) representing the coordinates of the position vector \mathbf{x} in the spherical polar coordinate system; $V_H = \tilde{V}_H/r$ is the Hartree potential; ρ is the

electron density, which is itself dependent on the orbitals:

$$\rho = \sum_{\sigma} \rho^{\sigma} = \frac{1}{4\pi r^2} \sum_{\sigma} \sum_{nl} g^{\sigma}_{nl} (\widetilde{R}^{\sigma}_{nl})^2 , \qquad (2)$$

with g_{nl}^{σ} representing the angular momentum summed occupations, i.e., $g_{nl}^{\sigma} = (2l+1)f_{nlm}^{\sigma}$, $f_{nlm}^{\sigma} \in \{0,1\}$ being the occupation of the Kohn-Sham orbital ψ_{nlm}^{σ} ;

$$|\nabla \rho^{\sigma}| = \left|\frac{d\rho^{\sigma}}{dr}\right| \,; \tag{3}$$

 τ^{σ} is the positive definite form of the kinetic energy density:

$$\tau^{\sigma} = \frac{1}{2} \sum_{nl} \frac{g_{nl}^{\sigma}}{4\pi} \left[\left(\frac{1}{r} \frac{d\widetilde{R}_{nl}^{\sigma}}{dr} - \frac{\widetilde{R}_{nl}^{\sigma}}{r^2} \right)^2 + \frac{l(l+1)}{r^4} (\widetilde{R}_{nl}^{\sigma})^2 \right] ; \tag{4}$$

 E_{xc} is the exchange-correlation energy, for which different approximations exist; and T_s , K, and E_{el} are the electronic kinetic energy, nonlocal pseudopotential energy within the Kleinman-Bylander representation [55], and electrostatic energy, respectively:

$$T_s[\widetilde{R}_{nl}^{\sigma}] = -\frac{1}{2} \sum_{\sigma} \sum_{nl} g_{nl}^{\sigma} \int \left(\widetilde{R}_{nl}^{\sigma}(r) \frac{d^2 \widetilde{R}_{nl}^{\sigma}(r)}{dr^2} + \widetilde{R}_{nl}^{\sigma}(r) \frac{l(l+1)}{r^2} \widetilde{R}_{nl}^{\sigma}(r) \right) dr ,$$
(5a)

$$K[\widetilde{R}_{nl}^{\sigma}] = \sum_{\sigma} \sum_{nl} g_{nl}^{\sigma} \sum_{l} \gamma_l \left(\int \widetilde{\chi}_l(r) \widetilde{R}_{nl}^{\sigma}(r) \, dr \right)^2 \,, \tag{5b}$$

$$E_{el}[\rho, \widetilde{V}_H] = \max_{\widetilde{V}_H} \left(-\frac{1}{2} \int \left(\frac{d\widetilde{V}_H(r)}{dr} \right)^2 dr + 4\pi \int \rho(r) \widetilde{V}_H(r) r \, dr \right) + 4\pi \int \rho(r) V_{loc}(r) r^2 \, dr \,, \quad (5c)$$

with $\chi_l = \tilde{\chi}_l/r$ denoting the nonlocal pseudopotential projectors, V_{loc} representing the local part of the pseudopotential, and the variational problem for \tilde{V}_H derived as in previous work [56–58]. In obtaining the above expressions from the full 3D Kohn-Sham problem, the following relations have been used:

$$\sum_{m} (Y_{lm})^2 = \frac{(2l+1)}{4\pi}, \quad \nabla^2 Y_{lm} = -\frac{l(l+1)}{r^2} Y_{lm}.$$
 (6)

Note that unless specified, the limits of integration for all integrals are zero and infinity.

The electronic ground state is determined by the following variational problem:

$$\min_{\widetilde{R}_{nl}^{\sigma}} \max_{\widetilde{V}_{H}} \mathcal{E}[\widetilde{R}_{nl}^{\sigma}, \widetilde{V}_{H}] \quad \text{s.t.} \quad \int \widetilde{R}_{nl}^{\sigma}(r) \widetilde{R}_{n'l'}^{\sigma}(r) \, dr = \delta_{nn'} \delta_{ll'} \,, \tag{7}$$

where the constraint arises from the requirement of orthonormality between the Kohn-Sham orbitals. The corresponding Euler-Lagrange equations take the form:

$$\begin{bmatrix} \mathcal{H} \equiv -\frac{1}{2}\frac{d^2}{dr^2} + V_{xc} + V_{nl} + \frac{\widetilde{V}_H}{r} + V_{loc} + \frac{l(l+1)}{2r^2} \end{bmatrix} \widetilde{R}_{nl}^{\sigma} = \lambda_{nl}\widetilde{R}_{nl}^{\sigma},$$
$$\widetilde{R}_{nl}^{\sigma}(r=0) = 0, \widetilde{R}_{nl}^{\sigma}(r \to \infty) = 0; \qquad (8a)$$

$$\frac{d^2 V_H(r)}{dr^2} = -4\pi r \rho(r) , \quad \widetilde{V}_H(r=0) = 0 , \\ \widetilde{V}_H(r\to\infty) = Z ;$$
(8b)

where \mathcal{H} represents the Hamiltonian, Z is the number of electrons in valence, V_{nl} is the nonlocal pseudopotential operator:

$$V_{nl}\widetilde{R}_{nl}^{\sigma} = \sum_{l} \gamma_{l}\widetilde{\chi}_{l} \int \widetilde{\chi}_{l}(r')\widetilde{R}_{nl}^{\sigma}(r') dr', \qquad (9)$$

and V_{xc} is the exchange-correlation potential, obtained by taking variation of the exchange-correlation energy E_{xc} . The exchange-correlation energy takes the following form for local and semilocal exchange-correlation functionals:

$$E_{xc}(\rho^{\sigma}, |\nabla \rho^{\sigma}|, \tau^{\sigma}) = 4\pi \int \rho(r) \varepsilon_{xc}(\rho^{\sigma}, |\nabla \rho^{\sigma}|, \tau^{\sigma}) r^2 dr, \qquad (10)$$

whereby the exchange-correlation potential takes the form:

$$V_{xc}^{LDA}\widetilde{R}_{nl}^{\sigma} = \left[\varepsilon_{xc} + \rho^{\sigma} \frac{\partial \varepsilon_{xc}}{\partial \rho^{\sigma}}\right] \widetilde{R}_{nl}^{\sigma}, \qquad (11a)$$

$$V_{xc}^{GGA}\widetilde{R}_{nl}^{\sigma} = V_{xc}^{LDA}\widetilde{R}_{nl}^{\sigma} + \left[-\frac{d}{dr} \left(\rho^{\sigma} \frac{\partial \varepsilon_{xc}}{\partial |\nabla \rho^{\sigma}|} \right) - \frac{2\rho^{\sigma}}{r} \frac{\partial \varepsilon_{xc}}{\partial |\nabla \rho^{\sigma}|} \right] \widetilde{R}_{nl}^{\sigma} , \qquad (11b)$$

$$V_{xc}^{mGGA}\widetilde{R}_{nl}^{\sigma} = V_{xc}^{GGA}\widetilde{R}_{nl}^{\sigma} + \frac{1}{2} \left[\frac{\partial \varepsilon_{xc}}{\partial \tau^{\sigma}} \frac{l(l+1)}{r} \widetilde{R}_{nl}^{\sigma} - \frac{d}{dr} \left(r \frac{\partial \varepsilon_{xc}}{\partial \tau^{\sigma}} \frac{d\widetilde{R}_{nl}^{\sigma}}{dr} \right) - \frac{d}{dr} \left(\frac{\partial \varepsilon_{xc}}{\partial \tau^{\sigma}} \widetilde{R}_{nl}^{\sigma} \right) \right], \quad (11c)$$

with LDA denoting the local density approximation, GGA denoting the generalized gradient approximation, and mGGA denoting the meta-GGA approximation. In the case of hybrid exchange-correlation functionals, the exchange-correlation energy incorporates a certain fraction of the exact exchange energy, which can be reduced to the following form for isolated atoms:

$$E_{X}[\widetilde{R}_{nl}^{\sigma}] = -\frac{1}{2} \sum_{\substack{\sigma \\ \sigma'}} \sum_{\substack{nl \\ n'l'}} g_{nl}^{\sigma} g_{n'l'}^{\sigma'} \sum_{l''=|l-l'|}^{l+l'} \left[\binom{l \quad l' \quad l''}{0 \quad 0 \quad 0}^{2} \int \widetilde{R}_{nl}^{\sigma}(r) \widetilde{R}_{n'l'}^{\sigma'}(r) \, dr \int \frac{r_{<}^{l''}}{r_{>}^{l''+1}} \widetilde{R}_{nl}^{\sigma}(r') \widetilde{R}_{n'l'}^{\sigma'}(r') \, dr' \right]$$
(12)

where $\begin{pmatrix} l & l' & l'' \\ 0 & 0 & 0 \end{pmatrix}$ is the Wigner-3j symbol used for adding angular momenta, $r_{<}$ is $\min(r, r')$ and $r_{>}$ is $\max(r, r')$. The corresponding potential can be written as [59]:

$$V_X \widetilde{R}_{nl}^{\sigma} = -\frac{1}{2} \sum_{\substack{\sigma'\\n'l'}} g_{n'l'}^{\sigma'} \sum_{l''=|l-l'|}^{l+l'} \left[\begin{pmatrix} l & l' & l''\\ 0 & 0 & 0 \end{pmatrix}^2 \widetilde{R}_{n'l'}^{\sigma'} \int \frac{r_{<}^{l''}}{r_{>}^{l''+1}} \widetilde{R}_{n'l'}^{\sigma'}(r') \widetilde{R}_{nl}^{\sigma}(r') dr' \right],$$
(13)

which now forms a part of the Hamiltonian.

3. Spectral scheme

In this section, we present a spectral scheme for solution of the atomic structure problem in Kohn-Sham DFT. In particular, given the Dirichlet boundary conditions on both $\widetilde{R}_{nl}^{\sigma}$ and \widetilde{V}_{H} , we employ algebraic polynomial interpolation. Since the polynomials used for interpolation are global in nature, the resulting scheme inherits the features of a spectral scheme, and hence is referred to as such here [60].

The Kohn-Sham orbitals are expected to be more oscillatory near the nucleus, while smoothly decaying to zero at larger distances. In view of this, we restrict the maximum radial coordinate to r = R, i.e., $r \in [0, R]$, and employ the following transformation:

$$y = 2\left(\frac{1-e^{\beta r}}{1-e^{\beta R}}\right) - 1, \qquad (14)$$

where the parameter $\beta < 0$. This transformation is analogous to the exponential/logarithmic grid used in atomic structure calculations [37, 49], along with scaling and shifting to ensure $y \in [-1, 1]$. Using the chain rule, the derivatives appearing in Eqn. 8 can then be transformed as:

$$\frac{d}{dr} := -\frac{2\beta}{1 - e^{\beta R}} \left[1 - \frac{1}{2} (y+1)(1 - e^{\beta R}) \right] \frac{d}{dy},$$
(15a)
$$\frac{d^2}{dr^2} := -\frac{2\beta^2}{1 - e^{\beta R}} \left[1 - \frac{1}{2} (y+1)(1 - e^{\beta R}) \right] \frac{d}{dy} + \left(-\frac{2\beta}{1 - e^{\beta R}} \left[1 - \frac{1}{2} (y+1)(1 - e^{\beta R}) \right] \right)^2 \frac{d^2}{dy^2}.$$
(15b)

The integrals appearing in Eqn. 8 and Eqn. 1 can be transformed as:

$$\int_{0}^{R} f(r) dr = \int_{-1}^{1} f\left(\frac{1}{\beta} \log\left(1 - \frac{1}{2}(y+1)(1-e^{\beta R})\right)\right) \left(\frac{-\frac{1}{2}(1-e^{\beta R})}{\beta(1-\frac{1}{2}(y+1)(1-e^{\beta R}))}\right) dy, \quad (16)$$

where f is any given function and the second term is the Jacobian of the transformation. The boundary conditions on $\widetilde{R}_{nl}^{\sigma}$ and \widetilde{V}_{H} in the transformed coordinates take the form:

$$\widetilde{R}_{nl}^{\sigma}(y=-1) = 0, \quad \widetilde{R}_{nl}^{\sigma}(y=1) = 0,$$
(17a)

$$\widetilde{V}_H(y=-1) = 0, \quad \widetilde{V}_H(y=1) = Z.$$
 (17b)

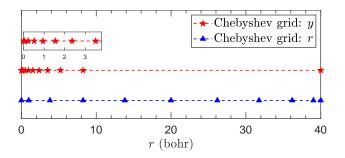


Figure 1: Grid point locations for the Chebyshev grids in r and $y \ (\beta = -0.45)$ for $N_d = 10$.

We employ a Chebyshev grid for discretization:

$$y_j = \cos(j\pi/N_d), \quad j = 0, 1, \cdots, N_d,$$
 (18)

which results in grid points as shown in Fig. 1. Indeed, the transformation used in Eqn. 14 ensures that the resulting grid is concentrated near the nucleus with decreasing resolution away from it, consistent with

the physics of the problem. The corresponding Chebyshev differentiation matrix **D**, which represents the discrete form of the d/dy operator, takes the form [60]:

$$[\mathbf{D}]_{ij} = \begin{cases} \frac{2N_d^2 + 1}{6} & i = j = 0, \\ -\frac{y_j}{2(1 - y_j^2)} & i = j = 1, 2, \cdots, N_d - 1, \\ \frac{c_i}{c_j} \frac{(-1)^{i+j}}{(y_i - y_j)} & i \neq j, i, j = 1, 2, \cdots, N_d - 1, c_k = \begin{cases} 2 & k \in \{0, N_d\}, \\ 1 & \text{otherwise}, \end{cases} \end{cases}$$
(19)
$$-\frac{2N_d^2 + 1}{6} & i = j = N_d, \end{cases}$$

whose pictorial representation can be found in Fig. 2. The discrete form of the d^2/dy^2 operator is then given by \mathbf{D}^2 . The zero Dirichlet boundary conditions on $\widetilde{R}_{nl}^{\sigma}$ at $y \in \{-1, 1\}$ are enforced by removing the first and last rows/columns of \mathbf{D} and \mathbf{D}^2 while solving the eigenproblem in Eqn. 8a. The zero Dirichlet boundary condition on \widetilde{V}_H at y = -1 is enforced by removing the last row and column from \mathbf{D} and \mathbf{D}^2 , while the nonzero Dirichlet boundary condition at y = 1 is enforced by replacing the first row of the matrix \mathbf{L} resulting from the Poisson equation (Eqn. 8b) as: $[\mathbf{L}]_{00} = 1$, $[\mathbf{L}]_{0j} = 0$, $j = 1, 2..., N_d$. Note that for the evaluation of the potential and energy in GGA, meta-GGA, and hybrid exchange-correlation functionals, $d\rho^{\sigma}/dr$ and therefore $d\rho^{\sigma}/dy$ needs to be evaluated. Since there is no particular boundary condition associated with ρ^{σ} at y = -1, \mathbf{D} cannot directly be used, hence we use the following relation:

$$\frac{d\rho^{\sigma}}{dr} = \frac{1}{r} \left[\frac{d(r\rho^{\sigma})}{dr} - r \right] , \qquad (20)$$

with the derivative then transformed as described by Eqn. 15a. In particular, $r\rho^{\sigma}$ satisfies zero Dirichlet boundary conditions at $y \in \{-1, 1\}$, whereby the derivative operator d/dy can be approximated by **D**, with the first and last rows and columns removed, as described above. The integrals are evaluated using Clenshaw-Curtis quadrature [60]:

$$\int_{-1}^{1} f(y) \, dy \approx \sum_{j=0}^{N_d} w_j f(y_j) \,, \tag{21}$$

where y_j and w_j are the nodes and weights of the quadrature rule, and f is any given function. Indeed, the nodes of the Clenshaw-Curtis quadrature coincide with the Chebyshev grid used for the discretization, which allows for highly efficient evaluation of the integrals. Since we are using the same grid for interpolation and quadrature, the quadrature rule is exact only for polynomials of degree N_d . Therefore, the integrals are not evaluated exactly, whereby the overall scheme is strictly pseudospectral rather than spectral. However, we have found that the quadrature error is typically orders of magnitude smaller than the interpolation error, whereby the scheme retains spectral convergence.

4. Results and discussion

We have implemented the spectral scheme described in the previous section in M-SPARC [61, 62], which is a MATLAB version of the large-scale parallel C/C++ electronic structure code SPARC [63, 64]. In regards to the choice of exchange-correlation functional, we employ the Perdew-Zunger [65] (spin-unpolarized) and Perdew-Wang [66] (spin-polarized) variants of LDA, Perdew-Burke-Ernzerhof (PBE) [67]

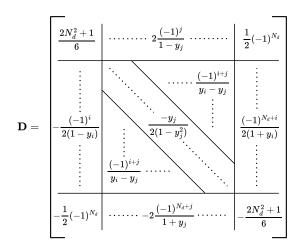


Figure 2: Pictorial representation of the Chebyshev differentiation matrix.

variant of GGA, rSCAN [68] variant of meta-GGA, and PBE0 [69] variant of hybrid. In the PBE and PBE0 calculations, we employ ONCV [11] PBE pseudopotentials with nonlinear core correction from the SPMS set [15]. In the rSCAN calculations, we utilize ONCV pseudopotentials from the SG15 set [70]. In the LDA calculations, we use ONCV pseudopotentials generated using the same parameters as those in the SPMS set.

In calculations with local or semilocal exchange-correlation functionals, we solve the nonlinear eigenproblem (Eqn. 8a) using a fixed-point iteration with respect to the density, referred to as the self-consistent field (SCF) iteration, which is accelerated by the restarted version of Periodic Pulay mixing [71, 72]. We use the density available in the pseudopotential file, partitioned into the spin-up and spin-down components based on the magnetization, as the starting guess. For hybrid exchange-correlation functionals, in addition to such an iteration, we employ an outer fixed-point iteration with respect to the exact-exchange operator. In this case, we first perform a PBE calculation and use the calculated orbitals and density as the starting guess. We solve both the eigenproblem and linear system using direct methods available within MATLAB. In the presentation of the results below, we will refer to the code implementing the spectral scheme as SPARC-atom, and we will use the maximum error in the eigenvalues as the metric for the accuracy, with the corresponding error in total energy generally being one order of magnitude smaller.

First, we optimize the parameter β appearing in the transformation (Eqn. 14) for the choice of PBE exchange-correlation functional. In Fig. 3, we present the variation in the error as a function of β , with the error defined as the maximum difference in eigenvalue over all the 69 atoms in the SPMS set of pseudopotentials, the reference being the ONCVPSP code [73]. We observe that the error is relatively insensitive to β in the range of -0.65 to -0.3, with -0.45 corresponding to the minimum. Indeed, we have found these results to be representative for the other choices of exchange-correlation functional, i.e., LDA, rSCAN, and hybrid. In view of this, we will use $\beta = -0.45$ for the remainder of the simulations in this work.

Next, we verify convergence of SPARC-atom with respect to the domain size R and number of grid points N_d . We again consider all the atoms in the SPMS set of pseudopotentials and the PBE exchangecorrelation functional, the results so obtained are presented in Fig. 4. The error is defined to be the maximum difference in eigenvalue over all the atoms, the reference being the results obtained for R = 40 bohr and $N_d = 2000$. We observe exponential convergence with respect to R, with R = 25 bohr sufficient for achieving an accuracy of 10^{-6} ha. We also observe rapid convergence with respect to N_d , with $N_d \sim 400$ sufficient

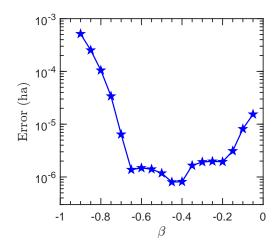


Figure 3: Error as a function of the exponential transformation parameter β for the choice of PBE exchange-correlation functional, with R = 40 bohr and $N_d = 400$. The error is defined to be the maximum difference in eigenvalue over all the atoms in the SPMS set of pseudopotentials, the reference being the results obtained by the ONCVPSP code.

for achieving an accuracy of 10^{-6} ha. The transformed coordinate provides substantial advantages over the radial coordinate: ~ 4x reduction in the number of grid points for an accuracy of 10^{-4} ha, with an even larger reduction expected for an accuracy of 10^{-6} ha. The convergence with N_d would have been even more rapid, if not for the reduced smoothness of the ONCV pseudopotentials, as demonstrated for all-electron DFT calculations in Appendix A and the radial Schrödinger equation in Appendix B. Though we have found these results to be representative for the LDA and rSCAN exchange-correlation functionals, PBE0 requires 2 - 3x larger number of grid points for achieving the same accuracy. This can be attributed to the exchange-operator (Eqn. 13), which requires a higher resolution relative to other parts of the Hamiltonian.

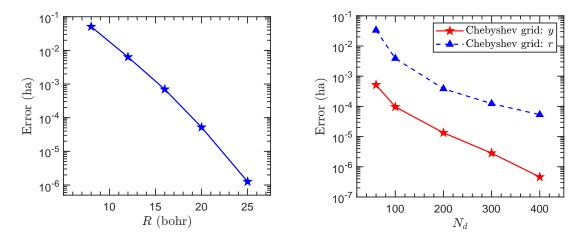


Figure 4: Convergence with domain size R and number of grid points N_d for the PBE exchange-correlation functional [67], with $\beta = -0.45$. The error is defined to be the maximum difference in eigenvalue over all the atoms in the SPMS set of pseudopotentials, the reference being the results obtained by SPARC-atom for R = 40 bohr and $N_d = 2000$.

Next, we verify the accuracy of SPARC-atom for different exchange-correlation functionals: LDA, PBE, rSCAN, and PBE0. We consider the following atoms: helium (He), nitrogen (N), oxygen (O), iron (Fe), manganese (Mn), molybdenum (Mo) and cesium (Cs), which have magnetizations of 0, 3, 2, 4, 5, 6, and 1,

respectively. The results so obtained are summarized in Fig. 5, with the data presented in Tables 1-4. The reference for the spin-unpolarized LDA and PBE calculations is the ONCVPSP code, which is restricted to such calculations, whereas the reference for other results is the SPARC code in standard operation, where we employ 12th-order finite-differences, mesh-size of 0.15 bohr, cubical domain with side of 60 bohr, and Dirichlet boundary conditions. Due to SCF convergence issues in rSCAN calculations for O and Cs in SPARC, we instead employ periodic boundary conditions and a domain size of 30 bohr. Indeed, the SCAN family of functionals is known to suffer from SCF convergence issues [68, 74, 75], particularly for isolated systems in the presence of large vacuum. We have found that for the more popular r2SCAN functional [76], SPARC-atom faces SCF convergence issues at the stricter tolerances required for obtaining highly accurate results, which motivated the choice of rSCAN here. The spin-polarized PBE0 calculations for Fe failed to converge in SPARC, hence are not reported here. We observe from the results that there is excellent agreement between SPARC-atom and ONCVPSP, with all errors below 10^{-6} ha. We also observe that there is very good agreement between SPARC-atom and SPARC, with mean and median errors of $\sim 10^{-5}$ ha. Indeed, agreement increases further as the accuracy of SPARC calculations is improved by using finer meshes and larger vacuums. However, this becomes impractical to do for all systems, since for a mesh-size of 0.04 bohr, which is commensurate with the number of grid points required for an accuracy of 10^{-6} in SPARC-atom when using the Chebyshev grid in r (Fig. 4), there will be a total of more than 3.3 billion grid points in each SPARC calculation.

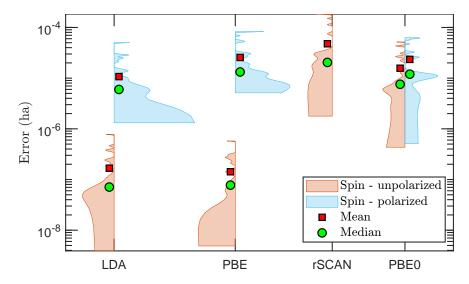


Figure 5: Error distribution for the choice of different exchange-correlation functionals, with $\beta = -0.45$, R = 40 bohr, and $N_d = 400$. The error is defined to be the maximum difference in eigenvalue over the He, N, O, Fe, Mn, Mo, and Cs atoms, the reference being the results obtained by the ONCVPSP code for spin-unpolarized LDA and PBE calculations, and the SPARC code for all other calculations.

Finally, we discuss the computational aspects of atomic structure calculations in SPARC-atom. The key computational kernels are the linear solver, which is invoked once each SCF iteration, and the dense eigensolver, which is invoked a maximum of four times in each SCF iteration, one for each of the occupied azimuthal quantum numbers. The eigensolver is the dominant cost, taking > 92% and > 96% of the total time for $N_d = 200$ and $N_d = 400$, respectively. The overall cost of atomic structure calculations scales cubically with the number of grid points, i.e., $O(N_d^3)$. Given that the number of grid points and the prefactor are both small in the spectral scheme, the calculations are found to be particularly efficient. For instance, spin-unpolarized self-consistent DFT calculations of Mn, which require $N_d = 200$, 200, 250, and 400 for

	n	l	s	g_{nl}	Spin-unpolarized		Spin-polarized			
					SPARC-atom	ONCVPSP	Error	SPARC-atom	SPARC	Error
He	1	0	↑	1	-0.570229	-0.570229	7.8×10^{-7}	-0.570289	-0.570317	2.8×10^{-5}
			\downarrow	1				-0.570289	-0.570317	2.8×10^{-5}
N	2	0	\uparrow	1	-0.677041	-0.677041	$1.9{ imes}10^{-7}$	-0.722837	-0.722887	4.9×10^{-5}
			\downarrow	1				-0.559256	-0.559307	5.1×10^{-5}
	2	1	\uparrow	3	-0.266138	-0.266138	3.9×10^{-7}	-0.308903	-0.308875	2.8×10^{-5}
0	2	0	\uparrow	1	-0.872914	-0.872914	$4.6{\times}10^{-7}$	-0.918374	-0.918399	$2.5{\times}10^{-5}$
			\downarrow	1				-0.801278	-0.801303	2.4×10^{-5}
	2	1	\uparrow	3	-0.338041	-0.338041	2.4×10^{-7}	-0.381406	-0.381420	1.4×10^{-5}
			\downarrow	1				-0.271167	-0.271181	1.4×10^{-5}
Fe	3	0	\uparrow	1	-3.436468	-3.436468	$3.6{\times}10^{-8}$	-3.471922	-3.471927	$4.9{\times}10^{-6}$
			\downarrow	1				-3.366835	-3.366840	4.9×10^{-6}
	3	1	\uparrow	3	-2.202261	-2.202261	4.8×10^{-8}	-2.251541	-2.251547	6.3×10^{-6}
			\downarrow	3				-2.118372	-2.118378	6.3×10^{-6}
	3	2	\uparrow	5	-0.284825	-0.284825	4.6×10^{-8}	-0.335932	-0.335938	6.0×10^{-6}
			\downarrow	1				-0.205288	-0.205294	5.9×10^{-6}
	4	0	\uparrow	1	-0.201710	-0.201710	4.5×10^{-8}	-0.213154	-0.213157	2.6×10^{-6}
			\downarrow	1				-0.185777	-0.185779	2.3×10^{-6}
Mn	3	0	\uparrow	1	-3.138528	-3.138528	9.3×10^{-8}	-3.179547	-3.179549	$2.2{\times}10^{-6}$
			\downarrow	1				-3.024277	-3.024279	1.9×10^{-6}
	3	1	\uparrow	3	-2.002325	-2.002325	7.7×10^{-8}	-2.054675	-2.054677	1.3×10^{-6}
			\downarrow	3				-1.879342	-1.879344	1.1×10^{-6}
	3	2	\uparrow	5	-0.257509	-0.257509	3.7×10^{-7}	-0.307410	-0.307419	9.9×10^{-6}
	4	0	\uparrow	1	-0.194387	-0.194387	2.6×10^{-10}	-0.207673	-0.207682	7.7×10^{-6}
			\downarrow	1				-0.171795	-0.171803	7.9×10^{-6}
Mo	4	0	\uparrow	1	-2.367515	-2.367515	$2.2{\times}10^{-8}$	-2.383101	-2.383106	5.0×10^{-6}
			\downarrow	1				-2.290842	-2.290848	5.1×10^{-6}
	4	1	\uparrow	3	-1.418106	-1.418106	1.1×10^{-7}	-1.441134	-1.441137	2.9×10^{-6}
			\downarrow	3			_	-1.333709	-1.333712	2.9×10^{-6}
	4	2	\uparrow	5	-0.144627	-0.144628	2.4×10^{-7}	-0.172029	-0.172042	1.4×10^{-6}
	5	0	\uparrow	1	-0.159104	-0.159104	5.7×10^{-8}	-0.177067	-0.177069	2.6×10^{-6}
Cs	5	0	1	1	-0.988405	-0.988405	5.0×10^{-8}	-0.987361	-0.987363	1.7×10^{-6}
			\downarrow	1				-0.986088	-0.986089	1.6×10^{-6}
	5	1	\uparrow	3	-0.500051	-0.500051	6.4×10^{-8}	-0.499546	-0.499548	1.8×10^{-6}
			\downarrow	3				-0.496973	-0.496975	1.9×10^{-6}
	6	0	\uparrow	1	-0.081848	-0.081848	2.2×10^{-8}	-0.087726	-0.087728	1.6×10^{-6}

Table 1: Comparison of eigenvalues for the choice of LDA exchange-correlation functional.

$ \begin{array}{c ccccccccccccccccccccccccccccccccccc$		n	l	s	g_{nl}	Spin-unpolarized		Spin-polarized			
$\begin{array}{c c c c c c c c c c c c c c c c c c c $						SPARC-atom	ONCVPSP	Error	SPARC-atom	SPARC	Error
$ \begin{array}{c ccccccccccccccccccccccccccccccccccc$	He	1	0	\uparrow	1	-0.579311	-0.579311	1.4×10^{-7}	-0.579311	-0.579342	3.1×10^{-5}
$\begin{array}{c ccccccccccccccccccccccccccccccccccc$				\downarrow	1				-0.579311	-0.579342	$3.1{\times}10^{-5}$
$\begin{array}{c ccccccccccccccccccccccccccccccccccc$	Ν	2	0	\uparrow	1	-0.682914	-0.682914	2.7×10^{-7}	-0.732055	-0.732106	5.1×10^{-5}
$ \begin{array}{c ccccccccccccccccccccccccccccccccccc$				\downarrow					-0.553662	-0.553715	5.3×10^{-5}
$\begin{array}{c ccccccccccccccccccccccccccccccccccc$		2	1	\uparrow	3	-0.260551	-0.260551	3.2×10^{-7}	-0.306694	-0.306667	$2.6{\times}10^{-5}$
$\begin{array}{c ccccccccccccccccccccccccccccccccccc$	0	2	0	\uparrow	1	-0.880576	-0.880576	5.8×10^{-7}	-0.928616	-0.928646	2.9×10^{-5}
$\begin{array}{c ccccccccccccccccccccccccccccccccccc$				\downarrow					-0.803758	-0.803786	$2.8 { imes} 10^{-5}$
$ \begin{array}{cccccccccccccccccccccccccccccccccccc$		2	1	\uparrow	3	-0.331872	-0.331872	1.5×10^{-7}	-0.378221	-0.378238	1.7×10^{-5}
$\begin{array}{c ccccccccccccccccccccccccccccccccccc$				\downarrow	1				-0.259744	-0.259757	$1.3{ imes}10^{-5}$
$\begin{array}{cccccccccccccccccccccccccccccccccccc$	Fe	3	0	1	1	-3.455077	-3.455077	1.8×10^{-8}	-3.487629	-3.487636	6.6×10^{-6}
$\begin{array}{c ccccccccccccccccccccccccccccccccccc$				Ļ	1				-3.386986	-3.386992	6.5×10^{-6}
$\begin{array}{c ccccccccccccccccccccccccccccccccccc$		3	1	1	3	-2.206535	-2.206535	2.9×10^{-8}	-2.257080	-2.257088	7.9×10^{-6}
$\begin{array}{c ccccccccccccccccccccccccccccccccccc$				\downarrow	3				-2.118574	-2.118582	8.2×10^{-6}
$\begin{array}{c ccccccccccccccccccccccccccccccccccc$		3	2	\uparrow	5	-0.275801	-0.275801	9.4×10^{-9}	-0.331647	-0.331656	8.5×10^{-6}
$\begin{array}{c ccccccccccccccccccccccccccccccccccc$				\downarrow	1				-0.187754	-0.187763	8.9×10^{-6}
$ \begin{array}{c ccccccccccccccccccccccccccccccccccc$		4	0	\uparrow	1	-0.194482	-0.194482	5.9×10^{-8}	-0.205837	-0.205845	7.3×10^{-6}
$\begin{array}{c ccccccccccccccccccccccccccccccccccc$				\downarrow	1				-0.178800	-0.178808	7.3×10^{-6}
$\begin{array}{cccccccccccccccccccccccccccccccccccc$	Mn	3	0	\uparrow	1	-3.156010	-3.156010	1.6×10^{-8}	-3.195297	-3.195310	1.3×10^{-5}
$\begin{array}{c ccccccccccccccccccccccccccccccccccc$				\downarrow					-3.036206	-3.036218	1.3×10^{-5}
$\begin{array}{cccccccccccccccccccccccccccccccccccc$		3	1	\uparrow		-2.006265	-2.006265	2.0×10^{-9}	-2.060678	-2.060689	1.2×10^{-5}
$\begin{array}{c ccccccccccccccccccccccccccccccccccc$											1.1×10^{-5}
$\begin{array}{c ccccccccccccccccccccccccccccccccccc$		3									1.9×10^{-5}
$ \begin{array}{c ccccccccccccccccccccccccccccccccccc$		4	0	\uparrow		-0.187687	-0.187687	1.8×10^{-8}			1.2×10^{-5}
$\begin{array}{c ccccccccccccccccccccccccccccccccccc$				\downarrow	1				-0.165445	-0.165457	1.2×10^{-5}
$\begin{array}{c ccccccccccccccccccccccccccccccccccc$	Mo	4	0	\uparrow	1	-2.364713	-2.364713	$1.4{ imes}10^{-8}$			$7.5{\times}10^{-6}$
$\begin{array}{c ccccccccccccccccccccccccccccccccccc$											7.8×10^{-6}
$\begin{array}{c ccccccccccccccccccccccccccccccccccc$		4	1	\uparrow		-1.414321	-1.414321	6.1×10^{-8}			5.6×10^{-6}
$ \begin{array}{c ccccccccccccccccccccccccccccccccccc$				\downarrow							5.6×10^{-6}
$ \begin{array}{c ccccccccccccccccccccccccccccccccccc$											1.5×10^{-5}
$ \begin{array}{c ccccccccccccccccccccccccccccccccccc$				\uparrow	1	-0.150182					4.7×10^{-6}
$ \begin{array}{cccccccccccccccccccccccccccccccccccc$	Cs	5	0	\uparrow		-0.982389	-0.982389	2.7×10^{-7}			8.2×10^{-5}
\downarrow 3 -0.493419 -0.493502 $8.3>$				\downarrow							$8.3 { imes} 10^{-5}$
		5	1	\uparrow		-0.496788	-0.496788	2.4×10^{-7}	-0.496592	-0.496673	8.1×10^{-5}
				\downarrow	3						8.3×10^{-5}
$6 0 \uparrow 1 -0.076669 -0.076669 3.3 \times 10^{-8} -0.083330 -0.083386 5.6 \times 10^{-8} -0.083386 -0.083386 5.6 \times 10^{-8} -0.083386 -0.083386 -0.083386 -0.083386 -0.083386 -0.083386 -0.083386 -0.083386 -0.083386 -0.083386 -0.083386 -0.083386 -0.083386 -0.083386 -0.083386 -0.083386 -0.083386 -0.086 -0.086 -0.086 -0.086 -0.086 -0.086 -0.08$		6	0	1	1	-0.076669	-0.076669	3.3×10^{-8}	-0.083330	-0.083386	5.6×10^{-5}

Table 2: Comparison of the eigenvalues for the choice of PBE exchange-correlation functional.

	n	l	g_{nl}	Spi		
				SPARC-atom	SPARC	Error
He	1	0	2	-0.605361	-0.605362	8.6×10^{-7}
N	2	0	2	-0.729362	-0.729287	7.5×10^{-5}
	2	1	3	-0.265639	-0.265650	1.1×10^{-5}
\mathbf{O}^{\dagger}	2	0	2	-0.940105	-0.940097	8.3×10^{-6}
	2	1	4	-0.343355	-0.343363	8.3×10^{-6}
Fe	3	0	2	-3.585987	-3.585957	2.9×10^{-5}
	3	1	6	-2.293532	-2.293512	1.9×10^{-5}
	3	2	6	-0.281911	-0.281907	3.9×10^{-6}
	4	0	2	-0.203008	-0.203000	7.6×10^{-6}
Mn	3	0	2	-3.279161	-3.279139	2.1×10^{-5}
	3	1	6	-2.085219	-2.085205	1.4×10^{-5}
	3	2	5	-0.251825	-0.251818	7.1×10^{-6}
	4	0	2	-0.195917	-0.195909	6.8×10^{-6}
Mo	4	0	2	-2.456659	-2.456676	1.6×10^{-5}
	4	1	6	-1.469806	-1.469772	3.4×10^{-5}
	4	2	5	-0.139040	-0.139012	2.8×10^{-5}
	5	0	1	-0.154164	-0.154146	1.8×10^{-5}
Cs†	5	0	2	-1.023124	-1.023145	2.1×10^{-5}
	5	1	6	-0.518869	-0.518889	1.9×10^{-5}
	6	0	1	-0.076437	-0.076396	4.1×10^{-5}

Table 3: Comparison of the eigenvalues for the choice of rSCAN exchange-correlation functional.

$\begin{array}{c c c c c c c c c c c c c c c c c c c $	om SPARC Error
$\begin{array}{c ccccccccccccccccccccccccccccccccccc$	JII STARC LIIU
$ \begin{array}{c ccccccccccccccccccccccccccccccccccc$	$4 - 0.668831 2.7 \times 10^{-5}$
$\begin{array}{c ccccccccccccccccccccccccccccccccccc$	$4 -0.668831 2.7 \times 10^{-5}$
$\begin{array}{c ccccccccccccccccccccccccccccccccccc$	$8 - 0.849205 4.8 \times 10^{-5}$
$ \begin{array}{c ccccccccccccccccccccccccccccccccccc$	
$\begin{array}{c ccccccccccccccccccccccccccccccccccc$	8 -0.376126 3.2×10^{-5}
$\begin{array}{cccccccccccccccccccccccccccccccccccc$	$3 - 1.073195 2.2 \times 10^{-5}$
$\begin{array}{c ccccccccccccccccccccccccccccccccccc$	9 -0.889945 2.6×10^{-5}
$ \begin{array}{c ccccccccccccccccccccccccccccccccccc$	7 -0.468707 9.7×10^{-6}
$\begin{array}{c ccccccccccccccccccccccccccccccccccc$	2 -0.232374 1.1×10^{-5}
$\begin{array}{cccccccccccccccccccccccccccccccccccc$	0
$\begin{array}{c ccccccccccccccccccccccccccccccccccc$	8
$\begin{array}{cccccccccccccccccccccccccccccccccccc$	3 — —
$\begin{array}{c ccccccccccccccccccccccccccccccccccc$	9 — —
$\begin{array}{cccccccccccccccccccccccccccccccccccc$	5 — —
$\begin{array}{c ccccccccccccccccccccccccccccccccccc$	
$\begin{array}{cccccccccccccccccccccccccccccccccccc$	
\downarrow 1 -3.19148	9 — —
$3 1 \pm 3 = -2162655 = -2162657 = 24 \times 10^{-6} = -2224814$	
\downarrow 3 -1.968028	
$3 2 \uparrow 5 -0.258819 -0.258832 1.3 \times 10^{-5} -0.38772'$	
$4 0 \uparrow 1 -0.214786 -0.214794 8.4 \times 10^{-6} -0.22414794 -0.2244794 -0.2244794 -0.2244794 -0.2244794 -0.2244794 -0.2244794 -0.2244794 -0.2244794 -0.2244794 -0.2244794 -0.2244794 -0.2244794 -0.2244794 -0.2244794 -0.2244794 -0.224474 -0.22474 -0.22474 -0.22474 -0.22474 -0.224474 -$	
\downarrow 1 -0.188822	$2 -0.188832 1.0 \times 10^{-5}$
Mo 4 0 \uparrow 1 -2.526864 -2.526861 3.7×10 ⁻⁶ -2.528792	
\downarrow 1 -2.407219	
$4 1 \uparrow 3 \qquad -1.531114 -1.531107 6.4 \times 10^{-6} -1.553602$	
\downarrow 3 -1.394790	
$4 2 \uparrow 5 -0.144338 -0.144344 5.9 \times 10^{-6} -0.216322$	
$5 0 \uparrow 1 -0.147807 -0.147808 6.6 \times 10^{-7} -0.188873$	
Cs 5 0 \uparrow 1 -1.066612 -1.066656 4.3×10 ⁻⁵ -1.062389	
\downarrow 1 -1.060152	
$5 1 \uparrow 3 -0.551294 -0.551337 4.3 \times 10^{-5} -0.547484$	
\downarrow 3 -0.544650	
$6 0 \uparrow 1 -0.076059 -0.076089 3.1 \times 10^{-5} -0.097692$	2 -0.097725 3.3×10^{-5}

Table 4: Comparison of the eigenvalues for the choice of PBE0 exchange-correlation functional.

accuracy of 10^{-6} ha in LDA, PBE, rSCAN, and PBE0 calculations, take 0.36, 0.38, 3.82, and 10.8 seconds, respectively. The significantly larger time taken by rSCAN and PBE0, in addition to the $O(N_d^3)$ scaling, is a consequence of the number of SCF iterations being a factor of ~ 6x larger and ~ 7x larger, respectively. Indeed, these timings will be further reduced with an efficient implementation in a lower level programming language such as C/C++.

5. Concluding remarks

In this work, we have developed a spectral scheme for atomic structure calculations in pseudopotential Kohn-Sham DFT. In particular, following an exponential transformation of the radial coordinates, we have employed global polynomial interpolation on a Chebyshev grid, with the associated Chebyshev differentiation matrix and Clenshaw-Curtis quadrature used to approximate derivative operators and integrals, respectively. We have demonstrated the accuracy and efficiency of the scheme through spin-polarized and unpolarized calculations for representative atoms, while considering the LDA, PBE, rSCAN, and PBE0 exchange-correlation functionals, choices that are representative of the different levels of complexity in the DFT formalism. In particular, considering ONCV pseudopotentials spanning the periodic table from atomic number Z = 1 to 83, we have found that the spectral scheme achieves an accuracy of 1 microhartree in the eigenvalues for $\mathcal{O}(200)$ grid points, a number that is smaller still for smoother potentials.

The current implementation has been developed in M-SPARC, the MATLAB version of the large-scale parallel C/C++ code SPARC. Opportunities for future work include developing an implementation in the SPARC code and extending the formalism to higher levels of theory such the random phase approximation and quantum Monte Carlo.

Acknowledgments

The authors gratefully acknowledge the support of the U.S. Department of Energy, Office of Science under grant DE-SC0023445. This work was performed in part under the auspices of the U.S. Department of Energy by Lawrence Livermore National Laboratory under Contract DE-AC52-07NA27344. This research was also supported by the supercomputing infrastructure provided by Partnership for an Advanced Computing Environment (PACE) through its Hive (U.S. National Science Foundation through grant MRI1828187) and Phoenix clusters at Georgia Institute of Technology, Atlanta, Georgia.

Appendix A. All-electron DFT with LDA exchange-correlation

We now demonstrate the accuracy and efficiency of the spectral scheme for all-electron Kohn-Sham DFT calculations with the LDA exchange-correlation:

$$\left(-\frac{1}{2}\frac{d^2}{dr^2} + V_{xc}^{LDA} + \frac{\tilde{V}_H}{r} - \frac{Z}{r} + \frac{l(l+1)}{2r^2}\right)\tilde{R}_{nl} = \lambda_{nl}\tilde{R}_{nl}, \qquad (A.1)$$

obtained by setting $V_{loc} = -Z/r$ and $V_{nl} = 0$ in Eqn. 8a. In Fig. A.6, we compare the results so obtained for Z = 92 with the NIST values [77], both corresponding to the Vosko-Wilk-Nusair (VWN) [78] variant of the LDA. It is clear that there is rapid convergence in the eigenvalues, with an accuracy of better than 10^{-6} ha achieved with only $N_d \sim 110$ grid points in the transformed coordinates, which translates to a wall time of ~0.68 s, the calculation requiring 18 SCF iterations for a Gaussian starting guess. The requirement of substantially smaller number of grid points relative to pseudopotential DFT can be attributed to reduced smoothness of the Kohn-Sham problem within the ONCV pseudopotential approximation. These results suggest that the spectral scheme can be particularly efficient for smooth pseudopotentials [79, 80]. As in pseudopotential DFT, the transformed coordinate provide substantial advantages over the radial coordinate, with a $\sim 4x$ reduction in the number of grid points for an accuracy of 10^{-6} ha.

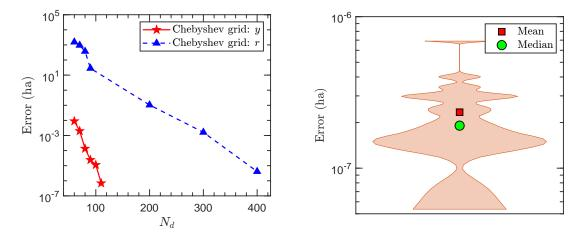


Figure A.6: Accuracy of the spectral scheme for all-electron DFT with LDA exchange-correlation for Z = 92. The error is defined to be the maximum difference in eigenvalue, the reference being NIST. Left: Convergence of the eigenvalues with respect to number of grid points N_d . Right: Violin plot for the distribution of the error in the eigenvalues for $N_d = 110$.

Appendix B. Radial Schrödinger equation

We now demonstrate the accuracy and efficiency of the spectral scheme for the all-electron radial Schrödinger equation [37, 49]:

$$\left(-\frac{1}{2}\frac{d^2}{dr^2} - \frac{Z}{r} + \frac{l(l+1)}{2r^2}\right)\widetilde{R}_{nl} = \lambda_{nl}\widetilde{R}_{nl}, \qquad (B.1)$$

which represents the linearized version of the radial Kohn-Sham DFT equation (Eqn. 8a), obtained by setting $V_{loc} = -Z/r$ and $V_{xc} = V_{nl} = \tilde{V}_H = 0$. In Fig. B.7, we compare the results so obtained for Z = 92with the exact theoretical result. It is clear that there is extremely rapid convergence in the eigenvalues, with an accuracy of better than 10^{-10} ha achieved for only $N_d \sim 80$ grid points in the transformed coordinates. In particular, $N_d \sim 65$ grid points are sufficient to achieve an accuracy of 10^{-6} ha, which translates to a wall time of ~0.018 s. The requirement of substantially smaller number of grid points relative to DFT can be attributed to reduced smoothness of the DFT problem, particularly within the pseudopotential approximation. As in DFT, the transformed coordinate provide substantial advantages over the radial coordinate, with a ~ 5x reduction in the number of grid points for an accuracy of 10^{-6} ha.

References

- [1] W. Kohn and L. J. Sham. Self-consistent equations including exchange and correlation effects. *Phys. Rev.*, 140(4A):A1133, 1965.
- [2] P. Hohenberg and W. Kohn. Inhomogeneous electron gas. Phys. Rev., 136(3B):864, 1964.

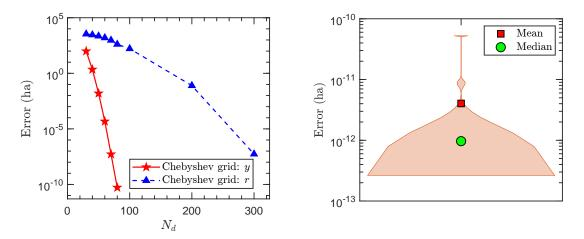


Figure B.7: Accuracy of the spectral scheme for solution of the radial Schrödinger equation for Z = 92. The error is defined with respect to the exact theoretical values. Left: Convergence of the eigenvalues with respect to number of grid points N_d . Right: Violin plot for the distribution of the error in the eigenvalues for $N_d = 80$.

- [3] Kieron Burke. Perspective on density functional theory. *The Journal of chemical physics*, 136(15), 2012.
- [4] Lucas J Stanek, Alina Kononov, Stephanie B Hansen, Brian M Haines, SX Hu, Patrick F Knapp, Michael S Murillo, Liam G Stanton, Heather D Whitley, Scott D Baalrud, et al. Review of the second charged-particle transport coefficient code comparison workshop. *Physics of Plasmas*, 31(5), 2024.
- [5] V. Gavini, S. Baroni, V. Blum, D. R. Bowler, A. Buccheri, J. R. Chelikowsky, S. Das, W. Dawson, P. Delugas, M. Dogan, C. Draxl, G. Galli, L. Genovese, P. Giannozzi, M. Giantomassi, X. Gonze, M. Govoni, F. Gygi, A. Gulans, J. M. Herbert, S. Kokott, T. D Kühne, K. Liou, T. Miyazaki, P. Motamarri, A. Nakata, J. E. Pask, C. Plessl, L. E. Ratcliff, R. M. Richard, M. Rossi, R. Schade, M. Scheffler, O. Schütt, P. Suryanarayana, M. Torrent, L. Truflandier, T. L. Windus, Q. Xu, V. W-Z Yu, and D. Perez. Roadmap on electronic structure codes in the exascale era. *Modelling Simul. Mater. Sci. Eng.*, 31(6):063301, 2023.
- [6] Richard M Martin. *Electronic structure: basic theory and practical methods*. Cambridge University Press, 2020.
- [7] Swarnava Ghosh, Amartya S Banerjee, and Phanish Suryanarayana. Symmetry-adapted real-space density functional theory for cylindrical geometries: Application to large group-IV nanotubes. *Phys. Rev. B*, 100(12):125143, 2019.
- [8] Amartya S Banerjee and Phanish Suryanarayana. Cyclic density functional theory: A route to the first principles simulation of bending in nanostructures. J. Mech. Phys. Solids, 96:605–631, 2016.
- [9] Abhiraj Sharma and Phanish Suryanarayana. Real-space density functional theory adapted to cyclic and helical symmetry: Application to torsional deformation of carbon nanotubes. *Phys. Rev. B*, 103(3):035101, 2021.

- [10] Arpit Bhardwaj and Phanish Suryanarayana. Strain engineering of zeeman and rashba effects in transition metal dichalcogenide nanotubes and their janus variants: an ab initio study. *Nanotechnology*, 35(18):185701, 2024.
- [11] D. R. Hamann. Optimized norm-conserving Vanderbilt pseudopotentials. *Phys. Rev. B*, 88(8):085117, 2013.
- [12] M. Fuchs and M. Scheffler. Ab initio pseudopotentials for electronic structure calculations of polyatomic systems using density-functional theory. *Comput. Phys. Comm.*, 119(1):67–98, 1999.
- [13] S. Lehtola. A review on non-relativistic, fully numerical electronic structure calculations on atoms and diatomic molecules. *Int. J. Quantum Chem.*, 119(19):e25968, 2019.
- [14] N. Troullier and J. L. Martins. Efficient pseudopotentials for plane-wave calculations. *Phys. Rev. B*, 43(3):1993, 1991.
- [15] M. F. Shojaei, J. E. Pask, A. J. Medford, and P. Suryanarayana. Soft and transferable pseudopotentials from multi-objective optimization. *Comput. Phys. Comm.*, 283:108594, 2023.
- [16] P. E. Blöchl. Projector augmented-wave method. Phys. Rev. B, 50(24):17953, 1994.
- [17] N. A. W. Holzwarth, A. R. Tackett, and G. E. Matthews. A projector augmented wave (PAW) code for electronic structure calculations, Part I: atompaw for generating atom-centered functions. *Comput. Phys. Comm.*, 135(3):329–347, 2001.
- [18] V. I. Anisimov and O. Gunnarsson. Density-functional calculation of effective coulomb interactions in metals. *Phys. Rev. B*, 43(10):7570, 1991.
- [19] V. I. Anisimov, J. Zaanen, and O. K. Andersen. Band theory and mott insulators: Hubbard U instead of stoner I. *Phys. Rev. B*, 44(3):943, 1991.
- [20] S. Lehtola. Assessment of initial guesses for self-consistent field calculations. superposition of atomic potentials: Simple yet efficient. J. Chem. Theory Comput., 15(3):1593–1604, 2019.
- [21] S. Lehtola, L. Visscher, and E. Engel. Efficient implementation of the superposition of atomic potentials initial guess for electronic structure calculations in gaussian basis sets. J. Chem. Phys., 152(14), 2020.
- [22] J. H. Van Lenthe, R. Zwaans, H. J. J. Van Dam, and M. F. Guest. Starting SCF calculations by superposition of atomic densities. J. Comput. Chem., 27(8):926–932, 2006.
- [23] S. Ghosh and P. Suryanarayana. SPARC: Accurate and efficient finite-difference formulation and parallel implementation of density functional theory: Isolated clusters. *Comput. Phys. Comm.*, 212:189– 204, 2017.
- [24] S. Ghosh and P. Suryanarayana. SPARC: Accurate and efficient finite-difference formulation and parallel implementation of density functional theory: Extended systems. *Comput. Phys. Comm.*, 216:109– 125, 2017.
- [25] D. R. Bowler, R. Choudhury, M. J. Gillan, and T. Miyazaki. Recent progress with large-scale ab initio calculations: the CONQUEST code. *Phys. Status Solidi B*, 243(5):989–1000, 2006.

- [26] A. García, N. Papior, A. Akhtar, E. Artacho, V. Blum, E. Bosoni, P. Brandimarte, M. Brandbyge, J. I. Cerdá, F. Corsetti, R. Cuadrado, V. Dikan, J. Ferrer, J. Gale, P. García-Fernández, V. M. García-Suárez, S. García, G. Huhs, S. Illera, R. Korytár, P. Koval, I. Lebedeva, L. Lin, P. López-Tarifa, S. G. Mayo, S. Mohr, P. Ordejón, A. Postnikov, Y. Pouillon, M. Pruneda, R. Robles, D. Sánchez-Portal, J. M. Soler, R. Ullah, V. W. Yu, and J. Junquera. Siesta: Recent developments and applications. *J. Chem. Phys.*, 152(20), 2020.
- [27] J. Enkovaara, C. Rostgaard, J. J. Mortensen, J. Chen, M. Dułak, L. Ferrighi, J. Gavnholt, C. Glinsvad, V. Haikola, H. A. Hansen, H. H. Kristoffersen, M. Kuisma, A. H. Larsen, L. Lehtovaara, M. Ljungberg, O. Lopez-Acevedo, P. G. Moses, J. Ojanen, T. Olsen, V. Petzold, N. A. Romero, J. Stausholm-Møller, M. Strange, G. A. Tritsaris, M. Vanin, M. Walter, B. Hammer, H. Häkkinen, G. K. H. Madsen, R. M. Nieminen, J. K. Nørskov, M. Puska, T. T. Rantala, J. Schiøtz, K. S. Thygesen, and K. W. Jacobsen. Electronic structure calculations with GPAW: A real-space implementation of the projector augmentedwave method. J. Phys.: Condens. Matter, 22(25):253202, 2010.
- [28] V. Blum, R. Gehrke, F. Hanke, P. Havu, V. Havu, X. Ren, K. Reuter, and M. Scheffler. Ab initio molecular simulations with numeric atom-centered orbitals. *Comput. Phys. Comm.*, 180(11):2175– 2196, 2009.
- [29] X. Lei and A. J. Medford. A universal framework for featurization of atomistic systems. J. Phys. Chem. Lett., 13(34):7911–7919, 2022.
- [30] L. R. Timmerman, S. Kumar, P. Suryanarayana, and A. J. Medford. Overcoming the chemical complexity bottleneck in on-the-fly machine learned molecular dynamics simulations. arXiv preprint arXiv:2404.07961, 2024.
- [31] U. Herath, P. Tavadze, X. He, E. Bousquet, S. Singh, F. Muñoz, and A. H. Romero. Pyprocar: A python library for electronic structure pre/post-processing. *Comput. Phys. Comm.*, 251:107080, 2020.
- [32] V. Wang, N. Xu, J. Liu, G. Tang, and W. Geng. Vaspkit: A user-friendly interface facilitating high-throughput computing and analysis using vasp code. *Comput. Phys. Comm.*, 267:108033, 2021.
- [33] L. Ward, A. Dunn, A. Faghaninia, N. E. R. Zimmermann, S. Bajaj, Q. Wang, J. Montoya, J. Chen, K. Bystrom, M. Dylla, K. Chard, M. Asta, K. A. Persson, G. J. Snyder, I. Foster, and A. Jain. Matminer: An open source toolkit for materials data mining. *Comput. Mater. Sci.*, 152:60–69, 2018.
- [34] S. Kotochigova, Z. H. Levine, E. L. Shirley, M. D. Stiles, and C. W. Clark. Local-density-functional calculations of the energy of atoms. *Phys. Rev. A*, 55(1):191, 1997.
- [35] J. P. Desclaux, D. F. Mayers, and F. O'brien. Relativistic atomic wave functions. J. Phys. B: Atom. Mol. Phys., 4(5):631, 1971.
- [36] P. Jönsson, X. He, C. F. Fischer, and I. P. Grant. The grasp2k relativistic atomic structure package. *Comput. Phys. Comm.*, 177(7):597–622, 2007.
- [37] O. Čertík, J. E. Pask, and J. Vackář. dftatom: A robust and general schrödinger and dirac solver for atomic structure calculations. *Comput. Phys. Comm.*, 184(7):1777–1791, 2013.
- [38] M. J. T. Oliveira and F. Nogueira. Generating relativistic pseudo-potentials with explicit incorporation of semi-core states using ape, the atomic pseudo-potentials engine. *Comput. Phys. Commun.*, 178(7):524–534, 2008.

- [39] F. L. Tobin and J. Hinze. The eigenvalue problem for a double minimum potential. J. Chem. Phys., 63(2):1034–1035, 1975.
- [40] F. Biegler-König and J. Hinze. Nonrelativistic numerical MCSCF for atoms. J. Comput. Phys., 67(2):290–309, 1986.
- [41] D. Andrae and J. Hinze. Numerical electronic structure calculations for atoms. I. Generalized variable transformation and nonrelativistic calculations. *Int. J. Quantum Chem.*, 63(1):65–91, 1997.
- [42] D. Andrae, M. Reiher, and J. Hinze. Numerical electronic structure calculations for atoms. II. Generalized variable transformation and relativistic calculations. *Int. J. Quantum Chem.*, 76(4):473–499, 2000.
- [43] C. F. Fischer and O. Zatsarinny. A b-spline galerkin method for the dirac equation. *Comput. Phys. Comm.*, 180(6):879–886, 2009.
- [44] I. P. Grant. B-spline methods for radial dirac equations. J. Phys. B: At. Mol. Opt. Phys., 42(5):055002, 2009.
- [45] N. A. W. Holzwarth, M. Torrent, J. Charraud, and M. Côté. Cubic spline solver for generalized density functional treatments of atoms and generation of atomic datasets for use with exchange-correlation functionals including meta-gga. *Phy. Rev. B*, 105(12):125144, 2022.
- [46] J. K. Cayford, W. R. Fimple, D. G. Unger, and S. P. White. A finite-difference newton-raphson solution of the two-center electronic schrödinger equation. J. Comput. Phys., 16(3):259–270, 1974.
- [47] D. Andrae, R. Brodbeck, and J. Hinze. Examination of several density functionals in numerical kohn–sham calculations for atoms. *Int. J. Quantum Chem.*, 82(5):227–241, 2001.
- [48] S. Lehtola. Meta-gga density functional calculations on atoms with spherically symmetric densities in the finite element formalism. J. Chem. Theory Comput., 19(9):2502–2517, 2023.
- [49] O. Čertík, J. E. Pask, I. Fernando, R. Goswami, N. Sukumar, L. A. Collins, G. Manzini, and J. Vackář. High-order finite element method for atomic structure calculations. *Comput. Phys. Comm.*, 297:109051, 2024.
- [50] S. Lehtola. Fully numerical calculations on atoms with fractional occupations and range-separated exchange functionals. *Phys. Rev. A*, 101(1):012516, 2020.
- [51] S. Lehtola. Fully numerical hartree-fock and density functional calculations. i. atoms. *Int. J. Quantum Chem.*, 119(19):e25945, 2019.
- [52] Z. Romanowski. A b-spline finite element solution of the kohn–sham equation for an atom. *Modelling Simul. Mater. Sci. Eng.*, 16(1):015003, 2007.
- [53] Z. Romanowski. Adaptive solver of a kohn–sham equation for an atom. *Modelling Simul. Mater. Sci. Eng.*, 17(4):045001, 2009.
- [54] T. Ozaki and M. Toyoda. Accurate finite element method for atomic calculations based on density functional theory and hartree–fock method. *Comput. Phys. Commun.*, 182(6):1245–1252, 2011.

- [55] L. Kleinman. Relativistic norm-conserving pseudopotential. Phys. Rev. B, 21(6):2630, 1980.
- [56] J. E. Pask and P. A. Sterne. Real-space formulation of the electrostatic potential and total energy of solids. *Phys. Rev. B*, 71(11):113101, 2005.
- [57] P. Suryanarayana, V. Gavini, T. Blesgen, K. Bhattacharya, and M. Ortiz. Non-periodic finite-element formulation of Kohn-Sham density functional theory. *J. Mech. Phys. Solids*, 58(2):256 280, 2010.
- [58] P. Suryanarayana, K. Bhattacharya, and M. Ortiz. A mesh-free convex approximation scheme for Kohn-Sham density functional theory. J. Comput. Phys., 230(13):5226 – 5238, 2011.
- [59] M. Cinal. Highly accurate numerical solution of hartree–fock equation with pseudospectral method for closed-shell atoms. J. Math. Chem., 58(8):1571–1600, 2020.
- [60] Lloyd N Trefethen. Spectral methods in MATLAB. SIAM, 2000.
- [61] Q. Xu, A. Sharma, and P. Suryanarayana. M-SPARC: Matlab-simulation package for ab-initio realspace calculations. *SoftwareX*, 11:100423, 2020.
- [62] B. Zhang, X. Jing, S. Kumar, and P. Suryanarayana. Version 2.0.0-M-SPARC: Matlab-simulation package for ab-initio real-space calculations. *SoftwareX*, 21:101295, 2023.
- [63] Q. Xu, A. Sharma, B. Comer, H. Huang, E. Chow, A. J. Medford, J. E. Pask, and P. Suryanarayana. SPARC: Simulation package for ab-initio real-space calculations. *SoftwareX*, 15:100709, 2021.
- [64] B. Zhang, X. Jing, Q. Xu, S. Kumar, A. Sharma, L. Erlandson, S. J. Sahoo, E. Chow, A. J. Medford, J. E. Pask, and P. Suryanarayana. Sparc v2. 0.0: Spin-orbit coupling, dispersion interactions, and advanced exchange-correlation functionals. *Software Impacts*, 20:100649, 2024.
- [65] J. P Perdew and A. Zunger. Self-interaction correction to density-functional approximations for manyelectron systems. *Phys. Rev. B*, 23(10):5048, 1981.
- [66] J. P. Perdew and Y. Wang. Accurate and simple analytic representation of the electron-gas correlation energy. *Phys. Rev. B*, 45(23):13244, 1992.
- [67] J. P. Perdew, K. Burke, and M. Ernzerhof. Generalized gradient approximation made simple. *Phys. Rev. Lett.*, 77(18):3865, 1996.
- [68] A. P. Bartók and J. R. Yates. Regularized scan functional. J. Chem. Phys., 150(16):161101, 2019.
- [69] C. Adamo and V. Barone. Toward reliable density functional methods without adjustable parameters: The PBE0 model. J. Chem. Phys., 110(13):6158–6170, 1999.
- [70] Martin Schlipf and François Gygi. Optimization algorithm for the generation of ONCV pseudopotentials. *Computer Physics Communications*, 196:36–44, 2015.
- [71] A. S. Banerjee, P. Suryanarayana, and J. E. Pask. Periodic Pulay method for robust and efficient convergence acceleration of self-consistent field iterations. *Chem. Phys. Lett.*, 647:31–35, 2016.
- [72] P. P. Pratapa and P. Suryanarayana. Restarted Pulay mixing for efficient and robust acceleration of fixed-point iterations. *Chem. Phys. Lett.*, 635:69–74, 2015.

- [73] D. R. Hamann. ONCVPSP pseudopotential generation code. www.mat-simresearch.com. Accessed: 2023-05-08.
- [74] R. Kingsbury, A. S. Gupta, C. J. Bartel, J. M. Munro, S. Dwaraknath, M. Horton, and K. A. Persson. Performance comparison of r²SCAN and SCAN metagga density functionals for solid materials via an automated, high-throughput computational workflow. *Phys. Rev. Mater.*, 6(1):013801, 2022.
- [75] S. Lehtola and M. A. L. Marques. Many recent density functionals are numerically ill-behaved. J. *Chem. Phys.*, 157(17), 2022.
- [76] James W. Furness, Aaron D. Kaplan, Jinliang Ning, John P. Perdew, and Jianwei Sun. Accurate and numerically efficient r2scan meta-generalized gradient approximation. *The Journal of Physical Chemistry Letters*, 11(19):8208–8215, 2020.
- [77] NIST atomic reference data for electornic structure calculations. http://physics.nist.gov/ PhysRefData/DFTdata/. Accessed: 2024-05-28.
- [78] S. H. Vosko, L. Wilk, and M. Nusair. Accurate spin-dependent electron liquid correlation energies for local spin density calculations: a critical analysis. *Can. J. Phys.*, 58(8):1200–1211, 1980.
- [79] S. Goedecker, M. Teter, and J. Hutter. Separable dual-space gaussian pseudopotentials. *Phys. Rev. B*, 54(3):1703, 1996.
- [80] C. Hartwigsen, S. Gœdecker, and J. Hutter. Relativistic separable dual-space Gaussian pseudopotentials from H to Rn. *Phys. Rev. B*, 58(7):3641, 1998.