Production of Excited Doubly Heavy Baryons at the Super-ZFactory

Juan-Juan Niu^{1,2},* Jing-Bo Li¹, Huan-Yu Bi^{3,4},[†] and Hong-Hao Ma^{1,2‡}

¹ Department of Physics, Guangxi Normal University, Guilin 541004, China

² Guangxi Key Laboratory of Nuclear Physics and Technology, Guangxi Normal University, Guilin 541004, China

³ Center for High Energy Physics, Peking University, Beijing 100871, China and

⁴ School of Physics, Peking University, Beijing 100871, China (Dated: September 8, 2023)

In the framework of nonrelativistic QCD, the excited doubly heavy baryons are thoroughly studied via the channel $e^+e^- \rightarrow \langle QQ' \rangle [n] \rightarrow \Xi_{QQ'} + \bar{Q'} + \bar{Q}$, which takes place at the collision energy Z-pole. $Q^{(\prime)}$ represents b or c quark for the production of Ξ_{cc} , Ξ_{bc} , and Ξ_{bb} , respectively. All of the intermediate diquark states $\langle QQ' \rangle [n]$ in P-wave, $\langle cc \rangle [{}^1P_1]_{\bar{\mathbf{3}}}$, $\langle cc \rangle [{}^3P_J]_{\mathbf{6}}$, $\langle bc \rangle [{}^1P_1]_{\bar{\mathbf{3}}/\mathbf{6}}$, $\langle bb \rangle [{}^1P_1]_{\bar{\mathbf{3}}}$, and $\langle bb \rangle [{}^3P_J]_{\mathbf{6}}$ with J = 0, 1, or 2, are taken into account. The cross sections and differential distributions, including the transverse momentum, rapidity, angular, and invariant mass, are discussed for the excited baryons production. We find that the contributions of $\langle cc \rangle$, $\langle bc \rangle$, and $\langle bb \rangle$ in P-wave are found to be 3.97\%, 5.08\%, and 5.89\%, respectively, compared to S-wave. Supposing that all excited states can decay into the ground state 100\%, the total events $N_{\Xi_{cc}} = 8.48 \times 10^{4-6}$, $N_{\Xi_{bc}} = 2.26 \times 10^{5-7}$, and $N_{\Xi_{bb}} = 4.12 \times 10^{3-5}$ would be produced at the Super-Z Factory with a high luminosity up to $\mathcal{L} \simeq 10^{34-36} \text{ cm}^{-2}\text{s}^{-1}$.

I. INTRODUCTION

The quark model, which was introduced by Gell-Mann and Zweig in the 1960s [1–3], theoretically predicts the existence of doubly heavy baryons composed of two heavy quarks (b or c) and a light quark (u, d or s). The study about the production and decay of doubly heavy baryons can deepen our understanding of strong interactions. In 2017, the LHCb collaboration first experimentally observed the signal of the doubly charmed baryon Ξ_{cc}^{++} [4], providing direct and reliable evidence for the existence of doubly heavy baryons. Previous studies have mainly focused on nonrelativistic QCD (NRQCD) [5, 6] and heavy quark effective field theories [7], which have predicted some of the fundamental properties of doubly heavy baryons such as their mass, lifetime, production, and decay.

NRQCD is an effective nonrelativistic theory that describes the interactions of quarks and antiquarks in hadronic systems, especially mesons and baryons containing heavy quarks c or b. In hadronic system with nonrelativistic boundaries, the relative velocity v between

^{*} niujj@gxnu.edu.cn

[†] bihy@pku.edu.cn

[‡] mahonghao@pku.edu.cn, corresponding author

quarks is much smaller than the speed of light, enabling nonrelativistic methods to be applied. Within the framework of NRQCD, the production of doubly heavy baryons can be factorized into two parts, the perturbative region and non-perturbative region. In the perturbative region, the production mainly consists of a diquark state $\langle QQ' \rangle[n] + X$, where [n] is the spin and color quantum number of the diquark $\langle QQ' \rangle$. Usually, direct production mechanisms such as strong production [8–11] dominate the diquark production, supported by additional direct production mechanisms such as photon production [11–14] and electronpositron production [15–17], as well as indirect production mechanisms [18–23]. In the non-perturbative region, the hadronization of the diquark to the doubly heavy baryon is primarily involved. Some important advances have been made in theoretical research based on lattice QCD, potential model, QCD sum rules, and so on [24–32]. Due to the decoupling of $SU_C(3)$ color group $3 \bigotimes 3 = \bar{\mathbf{3}} \bigoplus \mathbf{6}$ [2, 3], the color quantum number of the diquark state can be color-antitriplet $\bar{\mathbf{3}}$ and -sextuplet $\mathbf{6}$.

The research on the production mechanisms of doubly heavy baryons are helpful to the study of particle properties and interactions. Among these production mechanisms, electron-positron production is a particularly efficient way because of the relatively clean background, high resolution and detection ability of the e^+e^- collider. The future Super-Z factory [33, 34] is a large experimental facility based on the e^+e^- collider, CEPC or FCC-ee [35, 36], whose collision energy is at the resonance Z^0 peak with a design luminosity up to $\mathcal{L} \simeq 10^{34-36} \text{ cm}^{-2}\text{s}^{-1}$. Like the Super-Z factory, the GigaZ is a similar project [37] based on the International Linear Collider (ILC) with a luminosity $\mathcal{L} \simeq 0.7 \times 10^{34} \text{ cm}^{-2}\text{s}^{-1}$. The Super-Z factory can provide a great opportunity to detect and study some important particle states, like the doubly heavy baryons ($\Xi_{cc}, \Xi_{bc}, \Xi_{bb}$) and its excited states. Furthermore, it can also be utilized for the study of heavy flavor physics and the hadronization of QCD, which is of great significance to the development of particle physics. Several recent studies [15–18] have illustrated the potential for the production and decay of the doubly heavy baryons and its excited states at the future Super-Z factory.

For the production of doubly heavy baryons at e^+e^- collider, the typical physical process is $e^+ + e^- \to \gamma^*/Z^* \to \Xi_{QQ'} + \bar{Q'} + \bar{Q}$, where $\Xi_{QQ'}$ is used to represent the doubly heavy baryon without the light quark specified because the isospin-breaking effect of the doubly heavy baryons can be ignored in the manuscript. At the Super-Z factory, the contribution from the intermediate γ propagator is negligible. Thus we would focus on the production of doubly heavy baryons through the Z^0 propagator. Through e^+e^- annihilation, the production of doubly heavy baryon with intermediate S-wave ($[{}^{1}S_{0}]$ and $[{}^{3}S_{1}]$) diquark states have been analyzed [15–17]. Subsequently in this manuscript, we focus primarily on the production of excited doubly heavy baryon with P-wave diquark states, namely $\langle cc \rangle [{}^{1}P_{1}]_{\bar{\mathbf{3}}}$, $\langle cc \rangle [{}^{3}P_{J}]_{6}, \langle bc \rangle [{}^{1}P_{1}]_{\bar{\mathbf{3}}/6}, \langle bc \rangle [{}^{3}P_{J}]_{\bar{\mathbf{3}}/6}, \langle bb \rangle [{}^{1}P_{1}]_{\bar{\mathbf{3}}}, \text{ and } \langle bb \rangle [{}^{3}P_{J}]_{6} \text{ with } J = 0, 1, \text{ or } 2.$ The contribution of P-wave can serve as a correction of the dominant S-wave contribution. The doubly heavy baryon produced from the intermediate diquark states with higher spin ($[{}^{3}S_{1}]$) or higher orbital $([{}^{1}P_{1}], [{}^{3}P_{J}])$ quantum number can be regarded as the excited states of the doubly heavy baryon. These excited states could decay into the ground states $([{}^{1}S_{0}])$ 100% via electromagnetic or hadronic interactions. In addition to the total cross sections, the differential distributions including the transverse momentum, rapidity, angular, and invariant mass, are also provided to present the detailed kinematic characteristics of doubly heavy baryons, which would also be useful to the experiment.

The remaining parts of this manuscript are arranged as follows. In Sec. II, we give the detailed calculation technology for the production of excited doubly heavy baryons at the

Super-Z factory within the NRQCD framework. Then the numerical analysis of the total cross sections, the differential distributions, as well as the theoretical uncertainty are given in Sec. III. Finally, Sec. IV is reserved for a summary.

II. CALCULATION TECHNOLOGY

In this section, the detailed calculation technology for the production of doubly heavy baryon associated with two antiquarks at the Super-Z factory would be given based on the NRQCD factorization theorem. The total cross section of this process can be factorized into the following form:

$$\sigma(e^+e^- \to \Xi_{QQ'} + \bar{Q'} + \bar{Q}) = \sum_n \hat{\sigma} \left(e^+e^- \to \langle QQ' \rangle [n] + \bar{Q'} + \bar{Q} \right) \langle \mathcal{O}^H[n] \rangle, \tag{1}$$

where $\langle \mathcal{O}^H[n] \rangle$ is the non-perturbative matrix element, which is proportional to the transition probability of the diquark $\langle QQ' \rangle[n]$ into the doubly heavy baryon $\Xi_{QQ'}$. For the diquark in color-antitriplet $\bar{\mathbf{3}}$, the transition probability can be obtained from the original Schrödinger wave function for the S-wave and its first derivative for the P-wave, which can be naturally connected to the radial wave function at the origin and its first derivative,

$$\langle \mathcal{O}^{H}[S]_{\bar{\mathbf{3}}} \rangle = |\Psi(0)|^{2} = \frac{1}{4\pi} |R(0)|^{2},$$

$$\langle \mathcal{O}^{H}[P]_{\bar{\mathbf{3}}} \rangle = |\Psi'(0)|^{2} = \frac{3}{4\pi} |R'(0)|^{2}.$$
 (2)

However the transition probability of diquark in color-sextuplet **6** is currently uncertain, and here we use the same transition probability as color-antitriplet $\bar{3}$.

For the $\langle cc \rangle [n]$ and $\langle bb \rangle [n]$ diquark states production in S-wave, there are two spin and color configurations: $[{}^{1}S_{0}]_{6}$ and $[{}^{3}S_{1}]_{\bar{\mathbf{3}}}$, while for in P-wave, there are four configurations: $[{}^{1}P_{1}]_{\bar{\mathbf{3}}}$, $[{}^{3}P_{J}]_{6}$ (J = 0, 1, 2). As for the (bc)-diquark, there are four spin and color configurations for S-wave: $[{}^{1}S_{0}]_{\bar{\mathbf{3}}/6}$ and $[{}^{3}S_{1}]_{\bar{\mathbf{3}}/6}$, and eight configurations for P-wave: $\langle bc \rangle [{}^{1}P_{1}]_{\bar{\mathbf{3}}/6}$, $\langle bc \rangle [{}^{3}P_{J}]_{\bar{\mathbf{3}}/6}$ (J = 0, 1, or 2).

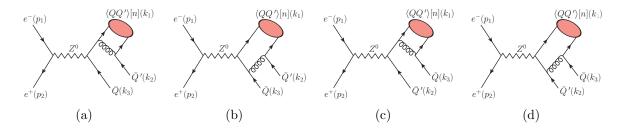


Figure 1. Feynman diagrams for the process $e^{-}(p_1) + e^{+}(p_2) \rightarrow \langle QQ' \rangle [n](k_1) + \bar{Q'}(k_2) + \bar{Q}(k_3)$, where $Q^{(\prime)}$ denotes as heavy c or b quark in $\langle QQ' \rangle [n]$, i.e., $\langle cc \rangle [{}^{1}P_{1}]_{\mathbf{\bar{3}}}$, $\langle bc \rangle [{}^{1}P_{1}]_{\mathbf{\bar{3}}}$, $\langle bc \rangle [{}^{1}P_{1}]_{\mathbf{\bar{3}}}$ and $\langle bb \rangle [{}^{3}P_{J}]_{\mathbf{6}}$, with J = 0, 1, or 2 for the P-wave diquark.

At the Super-Z factory, we focus on the production of doubly heavy baryon through the Z^0 exchange, as the contribution of the intermediate γ propagator is relatively small. The corresponding Feynman diagrams for this perturbative process $e^-(p_1) + e^+(p_2) \rightarrow Z^0 \rightarrow$

 $\langle QQ' \rangle [n](k_1) + \bar{Q'}(k_2) + \bar{Q}(k_3)$ are shown in Fig. 1. To be mentioned, for the production of $\langle cc \rangle$ and $\langle bb \rangle$ diquarks, there are four additional Feynman diagrams by exchanging the two identical heavy quark line in the diquark. The perturbative differential cross section in Eq. 1 can be written as

$$d\hat{\sigma}\left(e^+e^- \to \langle QQ'\rangle[n] + \bar{Q'} + \bar{Q}\right) = \frac{\overline{\sum}|\mathcal{M}[n]|^2 d\Phi_3}{4\sqrt{(p_1 \cdot p_2)^2 - m_e^4}},\tag{3}$$

where m_e denotes the mass of electron and positron, $\overline{\Sigma}$ means to average over the spin states of the electron and positron, and sum over the color and spin of the final-state particles. $d\Phi_3$ represents the 3-body phase space, $\mathcal{M}[n]$ is the hard amplitude for the production of diquark $\langle QQ' \rangle$ with spin and color quantum number [n]. For the production of diquark $\langle QQ' \rangle [n]$ in S-wave, the fermion line $Q'\bar{Q}'$ needs to be reversed by properly inserting the charge conjugate matrix $C = -i\gamma^2\gamma^0$ into the amplitudes. After this action, the amplitudes can be related to the familiar meson production $(Q\bar{Q}')[n](k_1) + Q'(k_2) + \bar{Q}(k_3)$ with an additional factor $(-1)^{\zeta+1}$, where ζ stands for the number of vector vertices in the $Q'\bar{Q}'$ fermion line. Specifically, $\zeta = 1$ for the subfigures (a) and (b) in Fig. 1; as for the last two subfigures (c)and (d), $\zeta = 2$ ($\zeta = 1$) for vector (axial-vector) contributions of the interaction vertex $\Gamma_{ZQ'}$. A detailed proof can be found in Ref. [15, 16].

We now present the hard amplitude $\mathcal{M}[n]$ of the *P*-wave diquark states, which can be obtained by taking the first derivative of the relative momentum k between these two constituent quarks of the diquark in the amplitude of *S*-wave. The relative momentum kappears primarily as the constituent quark momenta of the diquark, $k_{11} = \frac{m_Q}{M_{QQ'}}k_1 + k$ and $k_{12} = \frac{m_{Q'}}{M_{QQ'}}k_1 - k$, in the projector and propagators. Here, m_Q and $m_{Q'}$ are the masses of heavy quarks. To ensure the gauge invariance, the mass of diquark $M_{QQ'}$ is taken to be $m_Q + m_{Q'}$. Specifically, the amplitude $\mathcal{M}[P]$ can be written as

$$\mathcal{M}_{a}[{}^{1}P_{1}] = \kappa \varepsilon_{\alpha}^{l}(k_{1}) \frac{d}{dk_{\alpha}} \left[\mathcal{L}_{ss'}^{\nu} \mathcal{D}_{\mu\nu} \bar{u}_{i}(k_{2}) \gamma_{\rho} \frac{\Pi_{[{}^{1}S_{0}]}(k_{1})}{(q_{2}+k_{12})^{2}} \gamma_{\rho} \frac{\not{k}_{1}+\not{k}_{2}+m_{Q}}{(k_{1}+k_{2})^{2}-m_{Q}^{2}} \Gamma_{ZQ}^{\mu} v_{j}(k_{3}) \right] \bigg|_{k=0}, \quad (4)$$

$$\mathcal{M}_{b}[{}^{1}P_{1}] = \kappa \varepsilon_{\alpha}^{l}(k_{1}) \frac{d}{dk_{\alpha}} \left[\mathcal{L}_{ss'}^{\nu} \mathcal{D}_{\mu\nu} \bar{u}_{i}(k_{2}) \gamma_{\rho} \frac{\Pi_{[{}^{1}S_{0}]}(k_{1})}{(k_{2}+k_{12})^{2}} \Gamma_{ZQ}^{\mu} \frac{-k_{12}-k_{2}-k_{3}+m_{Q}}{(k_{12}+k_{2}+k_{3})^{2}-m_{Q}^{2}} \gamma_{\rho} v_{j}(k_{3}) \right] \bigg|_{k=0}$$
(5)

$$\mathcal{M}_{c}[{}^{1}P_{1}] = \kappa \varepsilon_{\alpha}^{l}(k_{1}) \frac{d}{dk_{\alpha}} \left[\mathcal{L}_{ss'}^{\nu} \mathcal{D}_{\mu\nu} \bar{u}_{i}(k_{2}) \gamma_{\rho} \frac{k_{11} + k_{2} + k_{3} + m_{Q'}}{(k_{11} + k_{2} + k_{3})^{2} - m_{Q'}^{2}} \Gamma_{ZQ'}^{\mu} \frac{\Pi_{[{}^{1}S_{0}]}(k_{1})}{(k_{3} + k_{11})^{2}} \gamma_{\rho} v_{j}(k_{3}) \right] \Big|_{k=0}$$
(6)

$$\mathcal{M}_{d}[{}^{1}P_{1}] = \kappa \,\varepsilon_{\alpha}^{l}(k_{1}) \frac{d}{dk_{\alpha}} \left[\mathcal{L}_{ss'}^{\nu} \mathcal{D}_{\mu\nu} \bar{u}_{i}(k_{2}) \Gamma_{ZQ'}^{\mu} \frac{-\not{k}_{1} - \not{k}_{3} + m_{Q'}}{(k_{1} + k_{3})^{2} - m_{Q'}^{2}} \gamma_{\rho} \frac{\Pi_{[{}^{1}S_{0}]}(k_{1})}{(k_{3} + k_{11})^{2}} \gamma_{\rho} v_{j}(k_{3}) \right] \bigg|_{k=0}, \quad (7)$$

and

$$\mathcal{M}_{a}[{}^{3}P_{J}] = \kappa \varepsilon_{\alpha\beta}^{J}(k_{1}) \frac{d}{dk_{\alpha}} \left[\mathcal{L}_{ss'}^{\nu} \mathcal{D}_{\mu\nu} \bar{u}_{i}(k_{2}) \gamma_{\rho} \frac{\Pi_{[3S_{1}]}^{\beta}(k_{1})}{(q_{2}+k_{12})^{2}} \gamma_{\rho} \frac{\not{k}_{1} + \not{k}_{2} + m_{Q}}{(k_{1}+k_{2})^{2} - m_{Q}^{2}} \Gamma_{ZQ}^{\mu} v_{j}(k_{3}) \right] \bigg|_{k=0}, \quad (8)$$

$$\mathcal{M}_{b}[{}^{3}P_{J}] = \kappa \varepsilon_{\alpha\beta}^{J}(k_{1}) \frac{d}{dk_{\alpha}} \left[\mathcal{L}_{ss'}^{\nu} \mathcal{D}_{\mu\nu} \bar{u}_{i}(k_{2}) \gamma_{\rho} \frac{\Pi_{[}^{\beta}S_{1}]}{(k_{2}+k_{12})^{2}} \Gamma_{ZQ}^{\mu} \frac{-k_{12}-k_{2}-k_{3}+m_{Q}}{(k_{12}+k_{2}+k_{3})^{2}-m_{Q}^{2}} \gamma_{\rho} v_{j}(k_{3}) \right] \bigg|_{k=0}$$
(9)

$$\mathcal{M}_{c}[{}^{3}P_{J}] = \kappa \, \varepsilon_{\alpha\beta}^{J}(k_{1}) \frac{d}{dk_{\alpha}} \left[\mathcal{L}_{ss'}^{\nu} \mathcal{D}_{\mu\nu} \bar{u}_{i}(k_{2}) \gamma_{\rho} \frac{\not{k}_{11} + \not{k}_{2} + \not{k}_{3} + m_{Q'}}{(k_{11} + k_{2} + k_{3})^{2} - m_{Q'}^{2}} \Gamma_{ZQ'}^{\mu} \frac{\Pi_{[{}^{3}S_{1}]}^{\beta}(k_{1})}{(k_{3} + k_{11})^{2}} \gamma_{\rho} v_{j}(k_{3}) \right] \Big|_{k=0}^{(10)}$$

$$\mathcal{M}_{d}[{}^{3}P_{J}] = \kappa \,\varepsilon^{J}_{\alpha\beta}(k_{1}) \frac{d}{dk_{\alpha}} \left[\mathcal{L}^{\nu}_{ss'} \mathcal{D}_{\mu\nu} \bar{u}_{i}(k_{2}) \Gamma^{\mu}_{ZQ'} \frac{-\not{k}_{1} - \not{k}_{3} + m_{Q'}}{(k_{1} + k_{3})^{2} - m^{2}_{Q'}} \gamma_{\rho} \frac{\Pi^{\beta}_{[{}^{3}S_{1}]}(k_{1})}{(k_{3} + k_{11})^{2}} \gamma_{\rho} v_{j}(k_{3}) \right] \bigg|_{k=0}, \quad (11)$$

where the overall parameter $\kappa = \frac{Cg^2g_s^2}{\cos^2\theta_W}$, $\Gamma^{\mu}_{ZQ^{(\prime)}}$ means the interaction vertex,

$$\Gamma_{Zc}^{\mu} = \gamma^{\mu} \left[\alpha \left(\frac{1}{4} - \frac{2}{3} \sin^2 \theta_w \right) - \frac{\gamma^5}{4} \right], \tag{12}$$

$$\Gamma^{\mu}_{Zb} = -\gamma^{\mu} \left[\alpha \left(\frac{1}{4} - \frac{1}{3} \sin^2 \theta_w \right) - \frac{\gamma^5}{4} \right], \tag{13}$$

where $\alpha = 1$ for $Z^0 - Q - \bar{Q}$ vertex and $\alpha = -1$ for the vertex $Z^0 - Q' - \bar{Q}'$, the leptonic vector $\mathcal{L}_{ss'}^{\nu} = \bar{\nu}_s(p_2) \gamma^{\nu} \left(\sin^2 \theta_w + \frac{\gamma^5}{4} - \frac{1}{4} \right) u_{s'}(p_1), Z^0$ propagator $\mathcal{D}_{\mu\nu} = \frac{i}{p^2 - m_Z^2 + im_Z \Gamma_Z} \left(-g_{\mu\nu} + \frac{p_{\mu}p_{\nu}}{p^2} \right), \Gamma_Z$ is the total decay width of Z^0 boson, and θ_W refers to the Weinberg angle. ε_{α}^l is the polarization vector of 1P_1 diquark and $\varepsilon_{\alpha\beta}^J$ is the polarization tensor of 3P_J diquark with J = 0, 1, or 2. Both of them need to be polarization summed to select the proper total angular momentum, and the sum formulas of polarization vector and polarization tensor satisfy the following forms [38],

$$\sum_{l_z} \varepsilon^l_{\alpha} \varepsilon^{l*}_{\alpha'} = \Pi_{\alpha\alpha'}, \tag{14}$$

$$\varepsilon^{0}_{\alpha\beta}\varepsilon^{0*}_{\alpha'\beta'} = \frac{1}{3}\Pi_{\alpha\beta}\Pi_{\alpha'\beta'},\tag{15}$$

$$\sum_{J_z} \varepsilon^1_{\alpha\beta} \varepsilon^{1*}_{\alpha'\beta'} = \frac{1}{2} \left(\Pi_{\alpha\alpha'} \Pi_{\beta\beta'} - \Pi_{\alpha\beta'} \Pi_{\alpha'\beta} \right), \tag{16}$$

$$\sum_{J_z} \varepsilon_{\alpha\beta}^2 \varepsilon_{\alpha'\beta'}^{2*} = \frac{1}{2} \left(\Pi_{\alpha\alpha'} \Pi_{\beta\beta'} + \Pi_{\alpha\beta'} \Pi_{\alpha'\beta} \right) - \frac{1}{3} \Pi_{\alpha\beta} \Pi_{\alpha'\beta'}, \tag{17}$$

with the definition

$$\Pi_{\alpha\beta} = -g_{\alpha\beta} + \frac{p_{1\alpha}p_{1\beta}}{M_{QQ'}^2}.$$
(18)

The color factor \mathcal{C} in overall parameter κ can be described as

$$\mathcal{C}_{ij,l} = \frac{1}{\sqrt{2}} \times \sum_{a=1}^{8} \sum_{m,n=1}^{3} (T^a)_{mi} (T^a)_{nj} \times G_{mnl},$$
(19)

where i, j, m, n are the color indices of the outgoing \bar{Q}, \bar{Q}', Q and Q', respectively, a and l denote the color indices of the gluon and the diquark $\langle QQ' \rangle$; G_{mnl} can be considered equal to the antisymmetric function ε_{mnl} for $\bar{\mathbf{3}}$ state, or the symmetric function f_{mnl} for $\mathbf{6}$ state, which satisfy

$$\varepsilon_{mnl}\varepsilon_{m'n'l} = \delta_{mm'}\delta_{nn'} - \delta_{mn'}\delta_{nm'},$$

$$f_{mnl}f_{m'n'l} = \delta_{mm'}\delta_{nn'} + \delta_{mn'}\delta_{nm'}.$$
 (20)

The projector $\Pi_{[{}^{1}S_{0}]}(k_{1}), \ \Pi_{[{}^{3}S_{1}]}^{\beta}(k_{1})$, and its first derivative of the relative momentum k are

$$\Pi_{[{}^{1}S_{0}]}(k_{1}) = \frac{-\sqrt{M_{QQ'}}}{4m_{Q}m_{Q'}} \left(k_{12} - m_{Q'} \right) \gamma^{5} \left(k_{11} + m_{Q} \right), \qquad (21)$$

$$\Pi^{\beta}_{[{}^{3}S_{1}]}(k_{1}) = \frac{-\sqrt{M_{QQ'}}}{4m_{Q}m_{Q'}} \left(k_{12} - m_{Q'} \right) \gamma^{\beta} \left(k_{11} + m_{Q} \right), \qquad (22)$$

$$\frac{d}{dk_{\alpha}}\Pi_{[{}^{1}S_{0}]}(k_{1})\Big|_{k=0} = \left.\frac{\sqrt{M_{QQ'}}}{4m_{Q}m_{Q'}}\gamma^{\alpha}\gamma^{5}\left(\not\!\!\!k_{1}+m_{Q}-m_{Q'}\right),\tag{23}$$

$$\frac{d}{dk_{\alpha}}\Pi^{\beta}_{[{}^{3}S_{1}]}(k_{1})\Big|_{k=0} = \left.\frac{\sqrt{M_{QQ'}}}{4m_{Q}m_{Q'}}\left[\gamma^{\alpha}\gamma^{\beta}\left(\not\!\!\!k_{1}+m_{Q}-m_{Q'}\right)-2g^{\alpha\beta}\left(\not\!\!\!k_{12}-m_{Q'}\right)\right].$$
 (24)

III. NUMERICAL ANALYSIS

The input parameters used in the numerical calculation are taken as follows [11, 25, 39]:

$$\begin{aligned} G_F &= 1.16637 \times 10^{-5} \text{ GeV}^{-2}, \Gamma_z = 2.4952 \text{ GeV}, \ m_Z = 91.1876 \text{ GeV}, \\ m_W &= 80.385 \text{ GeV}, \ m_c = 1.8 \text{ GeV}, \ m_b = 5.1 \text{ GeV}, \\ M_{\Xi_{cc}} &= 3.6 \text{ GeV}, M_{\Xi_{bc}} = 6.9 \text{ GeV}, M_{\Xi_{bb}} = 10.2 \text{ GeV}, \\ |R_{cc}(0)| &= 0.700 \text{ GeV}^{3/2}, |R_{bc}(0)| = 0.904 \text{ GeV}^{3/2}, |R_{bb}(0)| = 1.382 \text{ GeV}^{3/2}, \\ |R'_{cc}(0)| &= 0.102 \text{ GeV}^{5/2}, |R'_{bc}(0)| = 0.200 \text{ GeV}^{5/2}, |R'_{bb}(0)| = 0.479 \text{ GeV}^{5/2}. \end{aligned}$$

The strong coupling constant is set to be $\alpha_s(2m_c) = 0.242$ for Ξ_{cc} and Ξ_{bc} production, and $\alpha_s(2m_b) = 0.180$ for the production of Ξ_{bb} .

Because of the identity for the $\langle cc \rangle$ and $\langle bb \rangle$ diquark production, an additional factor of $2^2/(2!2!)$ should be multiplied, where 2^2 contributes to the four additional Feynman diagrams, and 1/(2!2!) accounts for the identities of two heavy quarks inside the diquark and two final-state antiquarks. The color factor $C^2 = 4/3$ for the production of color $\bar{\mathbf{3}}$ state, and 2/3 for $\mathbf{6}$ state.

With the help of FeynArts 3.9 [40], FeyCalc 9.3 [41] and modified FormCalc [42] programs, the cross sections and the differential distributions of all considered intermediate diquark states can be obtained. The cross sections (σ) and events (N) for the excited Ξ_{cc} , Ξ_{bc} , and Ξ_{bb} baryons produced at the Super-Z factory ($\sqrt{S} = m_Z$) with luminosity $\mathcal{L} \simeq 10^{34} \text{ cm}^{-2} \text{s}^{-1}$ are presented in Tables I and II. The events produced at the GigaZ (N_{GigaZ}) with luminosity $\mathcal{L} \simeq 0.7 \times 10^{34} \text{ cm}^{-2} \text{s}^{-1}$ are also displayed in Tables I and II. In order to compare with the contribution from S-wave diquark states, the corresponding cross sections and events of S-wave diquarks produced at the Super-Z factory and GigaZ are also presented in Tables I and II. Our estimation for the $\Xi_{QQ'}$ production with S-wave diquark states at Super-Z factories is consistent with literature [15, 29, 31]. However, they are slightly different from those in the previous literature [17] for the reason that we revised the contribution of the axial vector in the interaction vertex $\Gamma^{\mu}_{ZQ'}$ on the reversed fermion line $Q'\bar{Q}'$ with an extra factor -1 in subfigures (c) and (d) of Fig. 1.

State		Ξ_{cc}					Ξ_{bb}					
	$[{}^{1}S_{0}]_{6}$	$[{}^{3}S_{1}]_{\overline{3}}$	$[^1P_1]_{\overline{3}}$	$[{}^{3}P_{0}]_{6}$	$[{}^{3}P_{1}]_{6}$	$[{}^{3}P_{2}]_{6}$	$[{}^{1}S_{0}]_{6}$	$[{}^{3}S_{1}]_{\overline{3}}$	$[^1P_1]_{\overline{3}}$	$[{}^{3}P_{0}]_{6}$	$[{}^{3}P_{1}]_{6}$	$[^{3}P_{2}]_{6}$
σ	267.02	548.63	11.43	8.23	9.14	3.58	25.94	12.93	0.73	0.61	0.69	0.27
N	267.02	548.63	11.43	8.23	9.14	3.58	25.94	12.93	0.73	0.61	0.69	0.27
$N_{\rm GigaZ}$	186.91	384.04	8.00	5.76	6.40	2.51	18.16	9.05	0.51	0.43	0.48	0.19

Table I. Cross sections (in unit: fb) and events (in unit: 10^2) for Ξ_{cc} and Ξ_{bb} baryons produced at the Super-Z factory and GigaZ, respectively.

Table II. Cross sections (in unit: fb) and events (in unit: 10^2) for Ξ_{bc} baryon produced at the Super-Z factory and GigaZ, respectively.

State		$ \begin{array}{c c} \Xi_{bc} \\ \hline \begin{bmatrix} 1 S_0 \end{bmatrix}_{\overline{3}} \begin{bmatrix} 1 S_0 \end{bmatrix}_{6} \begin{bmatrix} 3 S_1 \end{bmatrix}_{\overline{3}} \begin{bmatrix} 3 S_1 \end{bmatrix}_{6} \begin{bmatrix} 1 P_1 \end{bmatrix}_{\overline{3}} \begin{bmatrix} 1 P_1 \end{bmatrix}_{6} \begin{bmatrix} 3 P_0 \end{bmatrix}_{\overline{3}} \begin{bmatrix} 3 P_0 \end{bmatrix}_{6} \begin{bmatrix} 3 P_1 \end{bmatrix}_{\overline{3}} \begin{bmatrix} 3 P_1 \end{bmatrix}_{6} \begin{bmatrix} 3 P_2 \end{bmatrix}_{\overline{3}} \begin{bmatrix} 3 P_2 \end{bmatrix}_{\overline{3}} \begin{bmatrix} 3 P_2 \end{bmatrix}_{6} \\ \hline \end{bmatrix} $										
	$[{}^1S_0]_{\overline{3}}$	$[{}^{1}S_{0}]_{6}$	$[{}^{3}S_{1}]_{\overline{3}}$	$[{}^{3}S_{1}]_{6}$	$[^1P_1]_{\overline{3}}$	$[^1P_1]_{6}$	$[{}^{3}P_{0}]_{\overline{3}}$	$[{}^{3}P_{0}]_{6}$	$[{}^{3}P_{1}]_{\overline{3}}$	$[{}^{3}P_{1}]_{6}$	$[{}^{3}P_{2}]_{\overline{3}}$	$[{}^{3}P_{2}]_{6}$
σ	609.10	304.55	825.00	412.50	17.28	8.64	11.95	5.98	22.24	11.12	21.43	10.72
N	609.10	304.55	825.00	412.50	17.28	8.64	11.95	5.98	22.24	11.12	21.43	10.72
$N_{\rm GigaZ}$	426.37	213.19	577.50	288.75	12.09	6.05	8.37	4.18	15.57	7.79	15.00	7.50

Tables I and II reveal that:

- By summing over all the different *P*-wave configurations of (*QQ'*) diquark, the total cross sections of excited Ξ_{cc}, Ξ_{bc}, and Ξ_{bb} from the orbital excited diquark states are 32.38 fb, 109.36 fb, and 2.29 fb, respectively. These contributions correspond to 3.97 %, 5.08 %, and 5.89 % of the contributions from the total *S*-wave.
- The largest *P*-wave contribution arises from the $[{}^{3}P_{1}]_{\overline{\mathbf{3}}}$ intermediate diquark state for Ξ_{bc} production, and $[{}^{1}P_{1}]_{\overline{\mathbf{3}}}$ for Ξ_{cc} and Ξ_{bb} production.
- At the Super-Z factory, the total produced events of the excited Ξ_{cc} , Ξ_{bc} , and Ξ_{bb} from all summed *P*-wave diquark states are 3.24×10^3 , 1.09×10^4 , and 2.30×10^2 , respectively, per year. While at the GigaZ, the total produced events per year are 2.27×10^3 , 7.66×10^3 , and 1.60×10^2 , accordingly.
- Assuming that all the considered excited states can decay into the ground state 100 %, the total cross sections for Ξ_{cc} , Ξ_{bc} , and Ξ_{bb} production are 848.03 fb, 2260.51 fb, and 41.16 fb, resulting in a large number of produced events up to 8.48×10^4 , 2.26×10^5 , and 4.12×10^3 .

• When the luminosity of the Super-Z factory increases to 10^{36} cm⁻²s⁻¹, the corresponding produced events of doubly heavy baryons will increase by 100 times. Considering the subsequent decay of $\Xi_{QQ'}$ and the abilities of the detector, they are likely to be discovered experimentally at the future Super-Z factory.

A large produced events of the doubly heavy baryons enable us to further study the kinematic properties of $\Xi_{QQ'}$, such as the transverse momentum (p_t), rapidity (y), angular and invariant mass distributions, which are presented in Figs. (2-4) with different intermediate $\langle cc \rangle [n], \langle bc \rangle [n], \text{ and } \langle bb \rangle [n]$ diquarks, respectively. The definition of the invariant mass is $s_{ij} = (k_i + k_j)^2$, and θ_{ij} is the angle between momentum $\vec{k_i}$ and $\vec{k_j}$.

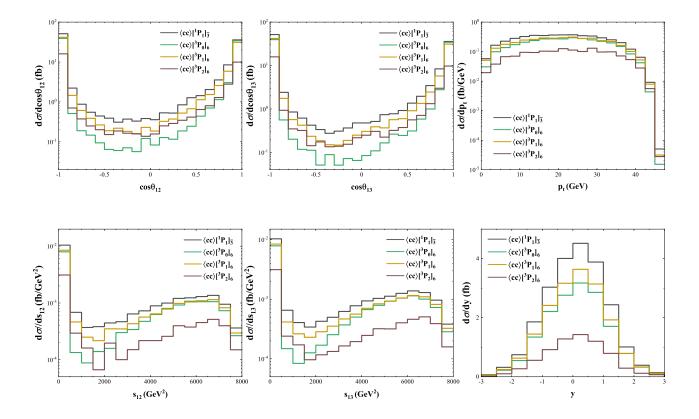


Figure 2. The $\cos\theta_{12}$, $\cos\theta_{13}$, p_t , s_{12} , s_{13} , and y distributions for the *P*-wave Ξ_{cc} production with intermediate $\langle cc \rangle [n]$ diquark at the Super-*Z* factory.

Figs. (2-4) indicate that the distributions for the considered excited Ξ_{cc} and Ξ_{bb} with different *P*-wave configurations of diquark have similar behaviors, while they are slightly different from Ξ_{bc} production. $d\sigma/d\cos\theta_{12}$ ($d\sigma/d\cos\theta_{13}$) could reach its maximum when excited $\Xi_{QQ'}$ and $\bar{Q'}(\bar{Q})$ move in the same direction or are back to back. The same conclusion can be drawn from the invariant mass differential distributions $d\sigma/s_{12}$ and $d\sigma/s_{13}$. The transverse momentum distribution, $d\sigma/dp_t$, shall increase and then decreases with increasing p_t , i.e., the contribution of $d\sigma/dp_t$ is relatively insignificant in the small p_t regions ($p_t <$ 5 GeV) and large p_t regions ($p_t > 40$ GeV). From the figures of rapidity distributions, we can see that there are obvious backward-forward asymmetry, which is mainly caused by the exchange of Z^0 boson in the production of doubly heavy baryons at the Super-Z factory. And the small rapidity regions (|y| < 2.0) make the major contribution to $d\sigma/dy$.

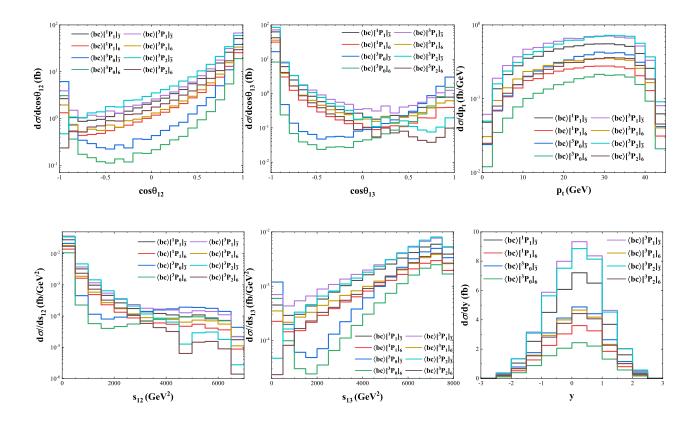


Figure 3. The $\cos\theta_{12}$, $\cos\theta_{13}$, p_t , s_{12} , s_{13} , and y distributions for the *P*-wave Ξ_{bc} production with intermediate $\langle bc \rangle[n]$ diquark at the Super-*Z* factory.

Then the theoretical uncertainty from the mass of heavy quark (m_c and m_b) would be given in Tables III and IV by varying $m_c = 1.8 \pm 0.3$ GeV and $m_b = 5.1 \pm 0.4$ GeV, separately, while other parameters remain at their central values. The cross sections for $\Xi_{QQ'}$ production from different diquark configurations are all listed when $m_c = 1.5$, 1.65, 1.8, 1.95, and 2.1 GeV and $m_b = 4.7$, 4.9, 5.1, 5.3, and 5.5 GeV. According to Tables III and IV, it is evident that all the cross sections decrease with the increment of m_c . Specifically, compared with the result of the central value $\sigma_{m_c=1.8 \text{ GeV}}$ for Ξ_{cc} production, the result of $m_c = 1.5$, 1.65, 1.95, and 2.1 GeV increases by 151.35\%, 55.31\%, -33.35\%, and -54.25\%, respectively. While for the production of Ξ_{bc} , the result of $m_c = 1.5$, 1.65, 1.95, and 2.1 GeV changes by 140.56\%, 51.70\%, -31.57\%, and -51.65\%, respectively. Whereas, the change of m_b has a little effect on $\sigma_{\Xi_{bc}}$, and as compared to the result of the central value $\sigma_{m_b=5.1 \text{ GeV}}$, respectively. All the cross sections for Ξ_{bb} production decrease with the increment of m_b . Explicitly, the σ of $m_b = 4.7$, 4.9, 5.3, and 5.5 GeV changes by 54.82\%, 23.93\%, -18.72\%, and -33.49\%, respectively, compared with $\sigma_{m_b=5.1 \text{ GeV}}$.

Then, the theoretical uncertainty of the non-perturbative matrix element $\langle \mathcal{O}^H[n] \rangle$ would be discussed. For the diquark in color-antitriplet $\bar{\mathbf{3}}$, it can be approximately obtained from the original of the radial wave function for *S*-wave and its first derivative for *P*-wave. At present, there are two common views regarding the transition probability of the colorsextuplet **6** [10]. A conventional view claims that the contribution of color-sextuplet state is as important as that of color-antitriplet by the velocity scaling rule, resulting in the same

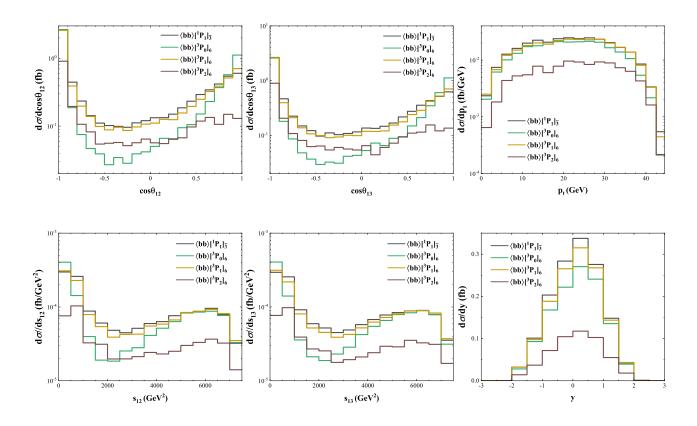


Figure 4. The $\cos\theta_{12}$, $\cos\theta_{13}$, p_t , s_{12} , s_{13} , and y distributions for the *P*-wave Ξ_{bb} production with intermediate $\langle bb \rangle [n]$ diquark at the Super-*Z* factory.

transition probability of color-sextuplet and -antitriplet, $h_6 \simeq h_{\bar{3}}$ [16, 20]. Another view suggests that the contribution of color-sextuplet state should be suppressed to the colorantitriplet by order v^2 , that is, $h_6 \simeq v^2 h_{\bar{3}}$, or it could even be ignored [15, 21]. Based on this situation, the produced events of doubly heavy baryons from intermediate diquark in color-sextuplet would also be suppressed, and our numerical results can be treated as an upper limit at the Super-Z factory.

Finally, we present a quantitive uncertainty analysis of the radial wave functions at the origin and their first derivatives for doubly heavy diquarks. At present, the first derivative of the radial wave function at the origin for the $\langle cc \rangle$ -, $\langle bc \rangle$ -, $\langle bb \rangle$ -diquark systems have been calculated under two different potential models, i.e., K²O [25] potential and Buchmüller-Tye (B.T.) [43] potential, and the results are listed in Table V. We can see that the results obtained by the power-low potential are larger than those calculated under K²O and B.T. potential models. The radial wave functions calculated with the K²O potential and B.T. potential are very similar. To obtain the uncertainty of the radial wave functions and their first derivative at the origin of the diquark systems, we take the average of the radial wave functions at the origin are $0.582^{+0.118}_{-0.059}, 0.784^{+0.120}_{-0.062}, and 1.358^{+0.024}_{-0.013} \text{ GeV}^{3/2}$ for the $\langle cc \rangle$ -, $\langle bc \rangle$ -, and $\langle bb \rangle$ -diquark systems respectively. Similarly for the first derivatives of the radial wave functions at the origin, the uncertainties are $0.115 \pm 0.013, 0.201 \pm 0.01, and 0.479 \pm 0 \text{ GeV}^{5/2}$ for the $\langle cc \rangle$ -, $\langle bc \rangle$ -, and $\langle bb \rangle$ -diquark

$m_c \; (\text{GeV})$	1.5	1.65	1.8	1.95	2.1
$\sigma_{\Xi_{cc}}([{}^1P_1]_{\overline{3}})$	28.86	17.80	11.43	7.60	5.20
$\sigma_{\Xi_{cc}}([{}^3P_0]_{6})$	20.57	12.74	8.23	5.50	3.78
$\sigma_{\Xi_{cc}}([{}^3P_1]_{6})$	23.00	14.20	9.14	6.09	4.18
$\sigma_{\Xi_{cc}}([{}^3P_2]_{6})$	8.95	5.54	3.58	2.39	1.65
$\sigma_{\Xi_{bc}}([{}^1P_1]_{\overline{3}})$	42.05	26.37	17.28	11.75	8.25
$\sigma_{\Xi_{bc}}([{}^1P_1]_{6})$	21.02	13.18	8.64	5.87	4.13
$\sigma_{\Xi_{bc}}([{}^{3}P_{0}]_{\overline{3}})$	24.59	16.82	11.95	8.77	6.60
$\sigma_{\Xi_{bc}}([{}^3P_0]_{6})$	12.29	8.41	5.98	4.38	3.30
$\sigma_{\Xi_{bc}}([{}^{3}P_{1}]_{\overline{3}})$	51.40	33.11	22.24	15.48	11.11
$\sigma_{\Xi_{bc}}([{}^3P_1]_{6})$	25.70	16.56	11.12	7.74	5.55
$\sigma_{\Xi_{bc}}([{}^{3}P_{2}]_{\overline{3}})$	57.34	34.30	21.43	13.89	9.29
$\sigma_{\Xi_{bc}}([{}^3P_2]_{6})$	28.67	17.15	10.72	6.95	4.65

Table III. Uncertainty of cross sections (in unit: fb) by varying $m_c = 1.8 \pm 0.3$ GeV.

Table IV. Uncertainty of cross sections (in unit: fb) by varying $m_b = 5.1 \pm 0.4$ GeV.

$m_b(\text{GeV})$	4.7	4.9	5.1	5.3	5.5
$\sigma_{\Xi_{bc}}([{}^1P_1]_{\overline{3}})$	17.80	17.52	17.28	17.05	16.85
$\sigma_{\Xi_{bc}}([{}^1P_1]_{6})$	8.90	8.76	8.64	8.53	8.43
$\sigma_{\Xi_{bc}}([{}^{3}P_{0}]_{\overline{3}})$	13.21	12.55	11.95	11.42	10.94
$\sigma_{\Xi_{bc}}([{}^3P_0]_{6})$	6.60	6.27	5.98	5.71	5.47
$\sigma_{\Xi_{bc}}([{}^{3}P_{1}]_{\overline{3}})$	23.43	22.81	22.24	21.73	21.27
$\sigma_{\Xi_{bc}}([{}^3P_1]_{6})$	11.71	11.40	11.12	10.87	10.63
$\sigma_{\Xi_{bc}}([{}^{3}P_{2}]_{\overline{3}})$	21.05	21.24	21.43	21.61	21.79
$\sigma_{\Xi_{bc}}([{}^3P_2]_{6})$	10.52	10.62	10.72	10.81	10.89
$\sigma_{\Xi_{bb}}([{}^1P_1]_{\overline{3}})$	1.14	0.91	0.73	0.59	0.48
$\sigma_{\Xi_{bb}}([{}^{3}P_{0}]_{6})$	0.94	0.76	0.61	0.50	0.41
$\sigma_{\Xi_{bb}}([^3P_1]_{6})$	1.06	0.85	0.69	0.56	0.46
$\sigma_{\Xi_{bb}}([{}^3P_2]_{6})$	0.41	0.33	0.27	0.22	0.18

systems respectively. The uncertainties of the total cross sections caused by the radial wave functions at the origin are $604.93^{+129.97}_{-117.3}$, $1728.90^{+533.81}_{-458.14}$ and $39.81^{+1.36}_{-1.33}$ fb for Ξ_{cc} , Ξ_{bc} , and Ξ_{bb} production, respectively. However, the calculation of the radial wave function is non-trivial, and there are some naive assumptions for estimating its value at the origin [6, 11], which might introduce greater uncertainty. Fortunately, these radial wave functions are global factors in our calculations, and it is easy to update the numerical results in the future if more accurate radial wave function values are available.

State	;	S-wave	,	P-wave			
State	$\langle cc \rangle$	$\langle bc \rangle$	$\langle bb \rangle$	$\langle cc \rangle$	$\langle bc \rangle$	$\langle bb \rangle$	
power-low [11]	0.700	0.904	1.382	-	-	-	
$K^{2}O$ [25]	0.523	0.722	1.345	0.102	0.200	0.479	
B.T.[43]	0.530	0.726	1.346	0.128	0.202	0.479	

Table V. Radial wave functions at the origin and their first derivatives of the $\langle cc \rangle$ -, $\langle bc \rangle$ -, and $\langle bb \rangle$ -diquark systems.

IV. SUMMARY

In this manuscript, the production of excited doubly heavy baryon $\Xi_{QQ'}$ with intermediate diquark in *P*-wave has been analyzed at the Super-*Z* factory using NRQCD theory. At the collision energy $\sqrt{s} = m_Z$, the contribution of the intermediate γ propagator is negligible compared to that of the *Z* propagator through the annihilation process, $e^+ + e^- \rightarrow \langle QQ' \rangle[n] \rightarrow \Xi_{QQ'} + \bar{Q} + \bar{Q}'$, where $Q^{(\prime)} = b$ or *c* quark.

The total cross sections and relevant events for the production of excited Ξ_{cc} , Ξ_{bc} , and Ξ_{bb} baryons from the *P*-wave diquark state at the Super-*Z* factory with $\mathcal{L} \simeq 10^{34} \text{ cm}^{-2} \text{s}^{-1}$ in one operational year are

$$\begin{aligned} \sigma_{\Xi_{cc}} &= 32.38 \text{ fb}, & N_{\Xi_{cc}} &= 3.24 \times 10^3; \\ \sigma_{\Xi_{bc}} &= 109.36 \text{ fb}, & N_{\Xi_{bc}} &= 1.09 \times 10^4; \\ \sigma_{\Xi_{bb}} &= 2.30 \text{ fb}, & N_{\Xi_{bb}} &= 2.30 \times 10^2; \end{aligned}$$

which are 3.97%, 5.08%, and 5.89% of the contribution of all summed S-wave, correspondingly. The produced events per year at the GigaZ are 0.7 times of that at the Super-Z factory. Assuming that all the considered excited states can decay into the ground state 100 %, the total cross sections for Ξ_{cc} , Ξ_{bc} , and Ξ_{bb} production are 848.03 fb, 2260.51 fb, and 41.17 fb, respectively, which result in a large number of produced events up to 8.48×10^4 , 2.26×10^5 , and 4.12×10^3 , respectively. When the luminosity of the Super-Z factory increases to 10^{36} cm⁻²s⁻¹, the number of produced $\Xi_{QQ'}$ events will increase by 100 times, showing that the Super-Z factory could be a potential platform for the study of doubly heavy baryons, and we expect more signals of doubly heavy baryons to be detected by the experiment.

To provide some guidance for experimental measurements, the relevant transverse momentum, rapidity, angular, and invariant mass distributions are presented. The largest contributions can be achieved when the excited $\Xi_{QQ'}$ baryons and $\bar{Q'}$ (\bar{Q}) are moving side by side or back to back. The contribution of $d\sigma/dp_t$ is mainly presented in the region 5 GeV $< p_t < 40$ GeV. There are obvious backward-forward asymmetry in the rapidity distributions, and the small rapidity (|y| < 2.0) dominates the major contribution of $d\sigma/dy$.

Finally, we discussed the theoretical uncertainty from the heavy quark mass $(m_c \text{ and } m_b)$, the non-perturbative matrix element, and the radial wave functions. The results indicate a monotonic decrease for $\sigma_{\Xi_{cc}}$ and $\sigma_{\Xi_{bc}}$ in all considered configurations with m_c . While the change of m_b has little effect on $\sigma_{\Xi_{bc}}$. All the cross sections for Ξ_{bb} production decrease with the increment of m_b . If the contribution of the color-sextuplet state should be suppressed to color-antitriplet by order v^2 or could even be ignored, the number of produced events of doubly heavy baryons from intermediate diquark in color-sextuplet would also be suppressed, and our numerical results can be treated as an upper limit at the Super-Z factory. According to the current wave functions at the origin and their first derivatives calculated with different potential models, the uncertainties of the cross sections are still large for the production of $\Xi_{QQ'}$.

Acknowledgements: We would like to thank the fruitful discussion with Xu-Chang Zheng. This work was partially supported by the Natural Science Foundation of Guangxi (No. 2020GXNSFBA159003), the Guangxi Technology Base and Talent Subject (No. Guike AD20238014 and No. Guike AD23026182), and the National Natural Science Foundation of China (No.12005045). The research was also supported by the China Postdoctoral Science Foundation under Grant No. 2022TQ0012 and No. 2023M730097, and the Central Government Guidance Funds for Local Scientific and Technological Development, China (No. Guike ZY22096024).

- [1] M. Gell-Mann, A Schematic Model of Baryons and Mesons. Phys. Lett. 8, 214 (1964).
- [2] G. Zweig, An SU(3) model for strong interaction symmetry and its breaking. Version 1, CERN-TH-401 (1964).
- [3] G. Zweig, An SU(3) model for strong interaction symmetry and its breaking. Version 2, Developments in the Quark Theory of Hadrons, Volume 1. Edited by D. Lichtenberg and S. Rosen. pp. 22-101 (1980).
- [4] R. Aaij *et al.* [LHCb Collaboration], Observation of the doubly charmed baryon Ξ_{cc}^{++} . Phys. Rev. Lett. **119**, 112001 (2017).
- [5] G. T. Bodwin, E. Braaten and G. P. Lepage, Rigorous QCD analysis of inclusive annihilation and production of heavy quarkonium. Phys. Rev. D 51, 1125 (1995).
- [6] A. F. Falk, M. E. Luke, M. J. Savage and M. B. Wise, Heavy quark fragmentation to baryons containing two heavy quarks, Phys. Rev. D 49, 555-558 (1994).
- [7] W. E. Caswell and G. P. Lepage, Effective Lagrangians for Bound State Problems in QED, QCD, and Other Field Theories, Phys. Lett. B 167, 437-442 (1986).
- [8] C. H. Chang, C. F. Qiao, J. X. Wang and X. G. Wu, Estimate of the hadronic production of the doubly charmed baryon Xi(cc) under GM-VFN scheme, Phys. Rev. D 73, 094022 (2006).
- [9] C. H. Chang, J. P. Ma, C. F. Qiao and X. G. Wu, Hadronic production of the doubly charmed baryon Xi(cc) with intrinsic charm, J. Phys. G 34, 845 (2007).
- [10] J. P. Ma and Z. G. Si, Factorization approach for inclusive production of doubly heavy baryon. Phys. Lett. B 568, 135 (2003).
- [11] S. P. Baranov, On the production of doubly flavored baryons in p p, e p and gamma gamma collisions. Phys. Rev. D 54, 3228 (1996).
- [12] G. Chen, X. G. Wu, Z. Sun, Y. Ma and H. B. Fu, Photoproduction of doubly heavy baryon at the ILC. JHEP 1412, 018 (2014).
- [13] H. Y. Bi, R. Y. Zhang, X. G. Wu, W. G. Ma, X. Z. Li and S. Owusu, Photoproduction of doubly heavy baryon at the LHeC. Phys. Rev. D 95, 074020 (2017).
- [14] S. Y. Li, Z. G. Si and Z. J. Yang, Doubly heavy baryon production at gamma gamma collider. Phys. Lett. B 648, 284 (2007).
- [15] X. C. Zheng, C. H. Chang and Z. Pan, Production of doubly heavy-flavored hadrons at e⁺e⁻ colliders. Phys. Rev. D 93, 034019 (2016).

- [16] J. Jiang, X. G. Wu, Q. L. Liao, X. C. Zheng and Z. Y. Fang, Doubly Heavy Baryon Production at A High Luminosity e⁺e⁻ Collider, Phys. Rev. D 86, 054021 (2012).
- [17] J. Jiang, X. G. Wu, S. M. Wang, J. W. Zhang and Z. Y. Fang, A Further Study on the Doubly Heavy Baryon Production around the Z^0 Peak at A High Luminosity e^+e^- Collider, Phys. Rev. D 87, 054027 (2013).
- [18] Q. L. Liao, Y. Deng, Y. Yu, G. C. Wang and G. Y. Xie, Heavy P-wave quarkonium production via Higgs decays. Phys. Rev. D 98, 036014 (2018).
- [19] P. H. Zhang, L. Guo, X. C. Zheng and Q. W. Ke, Excited doubly heavy baryon production via W⁺ boson decays, Phys. Rev. D 105, 034016 (2022).
- [20] J. J. Niu, L. Guo, H. H. Ma, X. G. Wu and X. C. Zheng, Production of semi-inclusive doubly heavy baryons via top-quark decays, Phys. Rev. D 98, no.9, 094021 (2018).
- [21] J. J. Niu, L. Guo, H. H. Ma and X. G. Wu, Production of doubly heavy baryons via Higgs boson decays, Eur. Phys. J. C 79, no.4, 339 (2019).
- [22] H. H. Ma and J. J. Niu, "Excited doubly heavy baryons production via Higgs decays," Eur. Phys. J. C 83, no.1, 5 (2023)
- [23] H. H. Ma, J. J. Niu and X. C. Zheng, "Excited doubly heavy baryons production via top-quark decays," Phys. Rev. D 107, no.1, 014006 (2023)
- [24] V. V. Kiselev, A. E. Kovalsky and A. I. Onishchenko, Heavy quark potential in the static limit of QCD, Phys. Rev. D 64, 054009 (2001).
- [25] V. V. Kiselev, A. K. Likhoded, O. N. Pakhomova and V. A. Saleev, Mass spectra of doubly heavy Omega QQ' baryons, Phys. Rev. D 66, 034030 (2002).
- [26] G. T. Bodwin, D. K. Sinclair and S. Kim, Quarkonium decay matrix elements from quenched lattice QCD, Phys. Rev. Lett. 77, 2376-2379 (1996).
- [27] V. V. Kiselev, A. K. Likhoded and A. I. Onishchenko, Semileptonic B_c meson decays in sum rules of QCD and NRQCD, Nucl. Phys. B 569, 473-504 (2000).
- [28] E. Bagan, H. G. Dosch, P. Gosdzinsky, S. Narison and J. M. Richard, Hadrons with charm and beauty, Z. Phys. C 64, 57-72 (1994).
- [29] A. Ali, A. Y. Parkhomenko, Q. Qin and W. Wang, Prospects of discovering stable doubleheavy tetraquarks at a Tera-Z factory, Phys. Lett. B 782, 412-420 (2018).
- [30] A. Ali, Q. Qin and W. Wang, Discovery potential of stable and near-threshold doubly heavy tetraquarks at the LHC, Phys. Lett. B **785**, 605-609 (2018).
- [31] Q. Qin, Y. F. Shen and F. S. Yu, Discovery potentials of double-charm tetraquarks, Chin. Phys. C 45, no.10, 103106 (2021).
- [32] Z. G. Wang, Analysis of the doubly heavy baryon states and pentaquark states with QCD sum rules, Eur. Phys. J. C 78, no.10, 826 (2018).
- [33] C. H. Chang, J. X. Wang and X. G. Wu, Production of a heavy quarkonium with a photon or via ISR at Z peak in e⁺ e⁻ collider, Sci. China, Phys. Mech. Astron. 53, 2031 (2010).
- [34] J. Erler, S. Heinemeyer, W. Hollik, G. Weiglein and P. M. Zerwas, Physics impact of GigaZ, Phys. Lett. B 486, 125-133 (2000).
- [35] J. B. Guimarães da Costa *et al.* [CEPC Study Group], CEPC Conceptual Design Report: Volume 2 - Physics & Detector.
- [36] A. Abada *et al.* [FCC], FCC-ee: The Lepton Collider: Future Circular Collider Conceptual Design Report Volume 2, Eur. Phys. J. ST 228, no.2, 261-623 (2019).
- [37] K. Fujii *et al.* [LCC Physics Working Group], Tests of the Standard Model at the International Linear Collider, [arXiv:1908.11299 [hep-ex]].
- [38] A. Petrelli, M. Cacciari, M. Greco, F. Maltoni and M. L. Mangano, NLO production and

decay of quarkonium, Nucl. Phys. B 514, 245-309 (1998).

- [39] M. Tanabashi et al. [Particle Data Group], Review of Particle Physics. Phys. Rev. D 98, 030001 (2018).
- [40] T. Hahn, Generating Feynman diagrams and amplitudes with FeynArts 3. Comput. Phys. Commun. 140, 418 (2001).
- [41] V. Shtabovenko, R. Mertig and F. Orellana, FeynCalc 9.3: New features and improvements, Comput. Phys. Commun. 256, 107478 (2020).
- [42] T. Hahn and M. Perez-Victoria, Automatized one loop calculations in four-dimensions and D-dimensions, Comput. Phys. Commun. 118, 153-165 (1999).
- [43] V. V. Kiselev and A. K. Likhoded, "Baryons with two heavy quarks," Phys. Usp. 45, 455-506 (2002)