ChatGPT as your Personal Data Scientist

MD MAHADI HASSAN, Auburn University ALEX KNIPPER, Auburn University SHUBHRA KANTI KARMAKER SANTU, Auburn University

The rise of big data has amplified the need for efficient, user-friendly automated machine learning (AutoML) tools. However, the intricacy of understanding domain-specific data and defining prediction tasks necessitates human intervention making the process time-consuming while preventing full automation. Instead, envision an intelligent agent capable of assisting users in conducting AutoML tasks through intuitive, natural conversations without requiring in-depth knowledge of the underlying machine learning (ML) processes. This agent's key challenge is to accurately comprehend the user's prediction goals and, consequently, formulate precise ML tasks, adjust data sets and model parameters accordingly, and articulate results effectively. In this paper, we take a pioneering step towards this ambitious goal by introducing a ChatGPT-based conversational data-science framework to act as a "personal data scientist". Precisely, we utilize Large Language Models (ChatGPT) to build a natural interface between the users and the ML models (Scikit-Learn), which in turn, allows us to approach this ambitious problem with a realistic solution.

Our model pivots around four dialogue states: Data Visualization, Task Formulation, Prediction Engineering, and Result Summary and Recommendation. Each state marks a unique conversation phase, impacting the overall user-system interaction. Multiple LLM instances, serving as "micro-agents", ensure a cohesive conversation flow, granting us granular control over the conversation's progression. In summary, we developed an end-to-end system that not only proves the viability of the novel concept of conversational data science but also underscores the potency of LLMs in solving complex tasks. Interestingly, its development spotlighted several critical weaknesses in the current LLMs (ChatGPT) and highlighted substantial opportunities for improvement.

ACM Reference Format:

1 INTRODUCTION

Automatic Machine Learning (AutoML) tools aim to make machine learning accessible for nonmachine learning experts (domain experts), improve the efficiency of machine learning, and accelerate machine learning research. However, the current AutoML process still requires a staggering amount of human involvement at a number of vital steps, as shown in Figure 1. For example, a typical AutoML user would be expected to: 1) Deeply understand the data at their disposal, 2) Know how to create training/testing sets from their data, and 3) Select a promising machine learning technique suitable for their goals. But domain experts (experts in a particular domain other than machine learning working with big data) often lack these understandings and rely on someone well-versed in data science, e.g., a data scientist, to do these tasks [39]. These things often still require a prolonged

Authors' addresses: Md Mahadi Hassan, mzh0167@auburn.edu, Auburn University, Auburn, AL; Alex Knipper, rak0035@ auburn.edu, Auburn University, Auburn, AL; Shubhra Kanti Karmaker Santu, sks0086@auburn.edu, Auburn University, Auburn, AL.

Permission to make digital or hard copies of all or part of this work for personal or classroom use is granted without fee provided that copies are not made or distributed for profit or commercial advantage and that copies bear this notice and the full citation on the first page. Copyrights for components of this work owned by others than ACM must be honored. Abstracting with credit is permitted. To copy otherwise, or republish, to post on servers or to redistribute to lists, requires prior specific permission and/or a fee. Request permissions from permissions@acm.org.

^{© 2023} Association for Computing Machinery.

XXXX-XXXX/2023/5-ART \$15.00

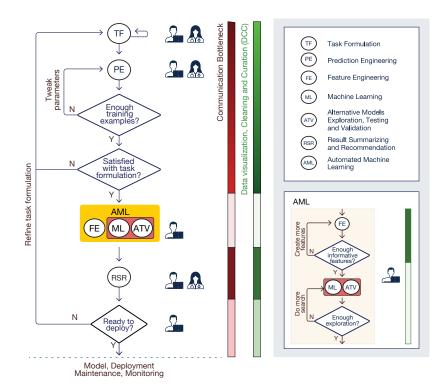


Fig. 1. Karmaker et al. [20]: A flowchart showing the machine learning process. This chart highlights points of interaction between domain experts and data scientists, along with bottlenecks. In this paper, we focus on automating three steps in the chat cycle with the largest communication bottleneck: Task Formulation (TF), Prediction Engineering (PE), and Result Summarization and Recommendation (RSR).

back-and-forth between the domain expert (end-user) and the data scientist. This makes the process rather inefficient for both parties involved and keeps so-called "AutoML systems" from being truly automatic [20].

The overall goal of this work is to streamline this lengthy back-and-forth process by making use of a conversational agent which will facilitate the democratization of data science across a wider range of audiences. By doing this, the AI system will be able to help guide users to express their analytics goals via natural conversation and, subsequently, translate the goal into a well-defined machine learning problem, which, once done, can be automatically executed and interpreted by existing AutoML solutions. Our proposed system, which we will henceforth refer to as VIDS - a "Virtual Interactive Data Scientist" - aims to be the first of its kind: a true AutoML pipeline and a generalized, well-versed data science assistant. This innovative solution will help lead to the establishment of a higher level of autonomy for AutoML systems, where end-to-end automation is achieved by interfacing large language models with existing AutoML solutions. To be more specific, our dialog-based system aspires to reach the apex of automation, echoing the concept of a Level 6 AutoML system as outlined by Karmaker et al. [20]. This high level of automation, enabled by a

consistent, intuitive dialogue with the user, oversees the end-to-end machine learning process, from initial task formulation to comprehensive interpretation of results and subsequent recommendations.

There's no denying the complexity of the task at hand—automating a technical and loosely structured dialogue while concurrently extracting essential information to formulate a cogent machine learning problem. Some critics might view this endeavor as overly ambitious or even unrealistic. However, with the advent of various large language models (LLMs)[7, 11, 31, 46, 58, 60], such as ChatGPT ¹, this problem becomes demonstrably more feasible. These larger models have become very proficient in providing personalized guidance tailored to each user's specific context, ensuring that individual concerns are addressed and any unknown outcomes are effectively explained and interpreted - a level of personalized support that is challenging to achieve with traditional tools. As ChatGPT and similar LLMs continue to evolve, we foresee a future where these models are closely integrated with various industries & applications, helping to automate tasks, enhance decision-making processes, and assist users in exploring new avenues of innovation.

In this context, the potential of LLMs like ChatGPT extends to even more complex use cases, allowing users to intuitively express their needs and engage in meaningful conversations with an automated system. This affords the potential for creating seamless natural language interfaces for various complex systems, like the aforementioned conversational agent. If done well, this potential greatly simplifies the automation of interactions between the user and the system. By harnessing the potential of these LLMs, we aim to realize the full VIDS system, revolutionizing the way users interact with and benefit from data science & machine learning, thereby making these technologies available to a far broader audience. Potential use cases of VIDS become more compelling in dynamic situations where hands-free tools are essential, such as driving, cooking, or battlefield scenarios. This "natural conversation" solution allows users to interact with automated machine learning pipelines safely and effectively in these dynamic situations, as well as provides a more "human" way to interact with data at scale. Furthermore, the conversational aspect helps accommodate users who may not have complete knowledge of the underlying data and/or have limited access to it. The dialogue naturally helps users understand what tasks are feasible for what reasons and helps them make informed decisions when working with their data.

In summary, breakthroughs in NLP research and language understanding through LLMs, such as ChatGPT, have equipped us with viable technology to realize our ambitious goal of automating the machine learning pipeline through conversational data science. Our solution (VIDS) offers a communication interface that supports natural conversations, enhanced accessibility, personalized guidance, adaptability to dynamic situations, and accommodation for users with limited data knowledge. This innovative solution will empower individuals from diverse backgrounds to harness the power of advanced machine-learning pipelines with ease. As we move forward, these advancements open up the possibility of introducing a new paradigm that will utilize LLMs like ChatGPT to build a virtual interactive data scientist, revolutionizing the way users interact with and benefit from data science and machine learning.

2 RELATED WORKS

2.1 Large Language Models

Large Language Models (LLMs) [7, 11, 31, 46, 58, 60] have been increasingly recognized as powerful tools in dialog systems. They are widely applied due to their ability to generate human-like text, understand complex language patterns, and provide contextually appropriate responses.

In the context of dialog systems, GPT-3, developed by OpenAI, has been a prominent example in recent literature [7]. It demonstrated significant improvements over its predecessors in terms

¹https://openai.com/blog/chatgpt

of fluency and context understanding. By leveraging a Transformer-based architecture, it's able to generate more coherent and contextually appropriate responses compared to earlier models [30, 37].

Another relevant research area is the application of LLMs for multi-turn dialogues. Here, models like DialoGPT have shown promising results in maintaining conversational context over extended interactions [61]. They operate by refining the previous response generation models to better maintain the context of the conversation, which significantly enhances the coherence and relevancy of their responses.

Fine-tuning of LLMs for specific domains or tasks within dialog systems is another active area of research. Several studies have focused on techniques such as prompt engineering, rule-based post-processing, or incorporating external knowledge into these models to increase their efficiency and accuracy [10, 54].

Recent works have also begun exploring the integration of LLMs into larger dialog system architectures. For example, studies on systems like HuggingGPT have examined how these models can be leveraged to act as a controller for other AI models [41].

However, despite the progress made, challenges remain in managing the complexity of multiturn conversations, ensuring the consistency of responses, and mitigating the tendency of LLMs to generate implausible or "hallucinated" information [1, 49, 55, 59]. Therefore, further research is needed to optimize the use of LLMs in dialog systems.

2.2 Dialog Systems

In Dialog Systems research, significant progress has been achieved through advancements in Conversation Topic Prediction [23] and Dialogue State Tracking (DST) [14, 15]. DST improvements involve a range of approaches, including schema guidance for better structure [9, 19?], recursive inference for deeper understanding [25], generalization and value normalization for more adaptability [50, 52], zero-shot transfer learning for data efficiency [8, 35, 40], and attention modulation for improved focus during inference [48]. Open-domain dialogue systems have also seen significant advancements. GODEL's [33] grounded pre-training adapts to diverse downstream tasks, FusedChat [57] combines task-oriented and open-domain dialogue for natural conversations, & ChatGPT further enhances conversational agent performance across various applications.

2.3 AutoML Research

The ML community as well as the systems community have put a lot of effort in the past decade into automating different *Data Science* pipelines. Major efforts towards automation include *Data Cleaning and visualization, Feature Engineering, Learning and Parameter Tuning, Alternative Models Exploration, Testing and Validation.*

- Data Cleaning and visualization: This step involves identifying relevant data, handling missing values, "*joining*" multiple data sets, and creating visualizations for improving the quality of the data set. The *Data Mining* and *Databases* community has spent significant effort to automate this step, which has been nicely summarized in [17] and [12].
- Feature Engineering: a Data Scientist would attempt to construct useful (informative) features from raw data. Later, these features can be directly fed to ML models to train them and make predictions. In the past 5 years, a number of efforts have focused on automating "*Feature engineering*" ([18, 21, 22, 24, 29, 47, 51]).
- Learning and Parameter Tuning: These include basic machine learning techniques like decision trees, support vector machines, linear regression, neural networks, etc. which have current implementations like scikit-learn [32], weka [53] etc. Machine learning models often contain multiple hyperparameters whose values are critical to obtaining good performance. Automation efforts for hyperparameter tuning include [3–6, 16, 28, 42, 44].

ChatGPT as your Personal Data Scientist

Alternative Models Exploration, Testing, and Validation: Automating the process of selecting models, validating them, and finalizing them is critical to the large-scale deployment of ML models. Major automation efforts in this direction include [2, 13, 26, 27, 34, 36, 43, 45, 56, 56, 62, 63].

However, it is evident that both communities have been reluctant to automate two of the most crucial tasks: *Task Formulation* and *Prediction Engineering*. One particular reason for such reluctance may be attributed to the human-centric nature of these problems. Indeed, both tasks demand significant human interaction during the process and an interactive dialog with the user is necessary to automate this process.

3 MODEL ARCHITECTURE

This section delves into pioneering methodology of VIDS, illuminating the intricate interplay between overarching structures and localized nuances. Central to our model are four distinct dialogue states - Data Visualization, Task Formulation, Prediction Engineering, and Result Summary and Recommendation, with each representing a unique phase in the conversation and contributing significantly to the overall user-system interaction. VIDS employs stateless global micro-agents, functioning independently of any state-related data or history, to create an overarching structure that enables fluid transitions throughout the dialogue, irrespective of the specific state. This stateless design ensures a smooth narrative flow and avoids complications of state-dependent biases or entanglements, thus bolstering the versatility and adaptability of our dialogue system. Alongside these global agents, local micro-agents, each tailored to a specific dialogue state, proficiently handle the nuances of user utterances and conversation contexts, facilitating smooth transitions between states in line with the evolving dialogue. VIDS' strength lies in this symbiotic relationship between the global and local micro-agents across the different dialogue states. Through this state-oriented, multi-layered approach, we aim to provide a dynamic, user-friendly, and efficient conversation experience, facilitating a streamlined process for automating the machine learning pipeline and fostering improved interaction between users and data science tools.

3.1 Global Micro-agents

3.1.1 **State Detector:** The dialog state is a fundamental element, essential in identifying the current phase of the conversation. Its primary task is to ascertain if the user wishes to transition to the next state in the conversation. As shown in Figure 2, VIDS integrates a variety of well-defined states, each corresponding to the different stages of a conversation. The initial state is "data visualization", which centers around the presentation of data in a comprehensible and approachable manner. This transitions into the "task formulation" state, wherein the focus shifts to defining and structuring the task or problem the user wishes to address. Following this, the system moves into the "prediction engineering" state. In this phase, the system focuses on constructing and implementing predictive models that are based on the tasks as defined in the previous stage. Finally, the conversation arrives at the "result summarization and recommendation" state. Here, the system offers a succinct summary of the results, coupled with relevant recommendations based on the outcomes.

The system, considering the immediate context, the current dialog state, and the user's utterance, dynamically determines the user's intent. With this information, the micro-agentor decides whether the user wants to proceed to the next state of the dialog. This approach ensures a smooth flow of conversation, accurately aligning with the user's needs and objectives while offering a user-friendly and engaging experience. The system's design, thus, focuses not only on addressing the user's needs, but also on enriching their interaction with the system. Table 1 presents the unified prompt design employed to guide ChatGPT to correctly identify the current state of the conversation and the intent of the user.

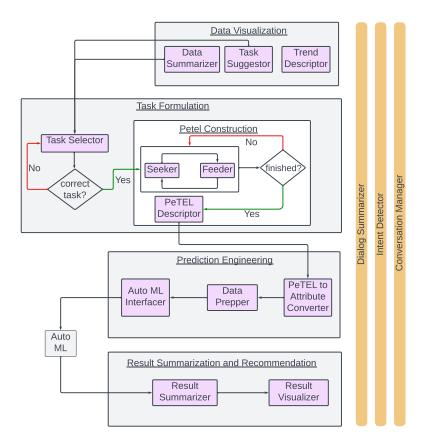


Fig. 2. The state diagram of the dialog system. The gray boxes are different state of the conversation history, the dark yellow boxes are global micro-agent, and the purple

Prompt Design
System setup
The AI assistant has been designed to understand and categorize user input by detecting the user's intent and
conversation state. When processing user input, the assistant must identify the intent from one of the following
pre-defined options: 'Get dataset info', 'Get dataset trend', 'Select problem', 'Formulate problem', 'Problem
execution', or 'chitchat'. It is essential to note that multiple instances of the same intent type are not permitted. If
the user input is unclear or cannot be parsed accurately, the assistant should classify it under the 'chitchat' intent,
indicating that the input requires further clarification or does not align with the available intent categories. The
intent also depends on the current state of the conversation. The rules for state transition are as follows:
current state: data visualization
next available states: data visualization, task selection
current state: ask selection
next available states: ask selection, task formulation
current state: task formulation
next available state: task formulation, model training.
current state: model training
next available state: model training.
The agent MUST response with the following json format: {"intent": "", "current_state": "", "next_state": "" }
Continued on next page

	Prompt Design
Demonstr	ation
User	Taking into account the given context { In this dialogue, the AI assistant provided information on suitable machine learning tasks for three different datasets: airlines, flights, and airports. For the flights dataset, the assistant suggested that classification and regression would be suitable tasks. Classification could be used to predict flight delays or cancellations, while regression could be used to predict flight delays or cancellations, while regression could be used to predict the amount of delay. The user expressed interest to know more about the dataset.}, the conversation state { dataset_understanding } the utterance { What details are included in the flight delay dataset? }, identify my current intent and next state of conversation. Please remember to only response in following format predefined json format without any additional information. Carefully examine the utterance and think about how the context might influence the current
	utterance, leading you to determine my present intent and next state.
ChatGPT	{"intent": "Get dataset info", "current_state": "dataset_understanding", "next_state": "dataset_understanding"}
User	Taking into account the given context { In this dialogue, the AI assistant provided information on suitable machine learning tasks for three different datasets: airlines, flights, and airports. For the flights dataset, the assistant suggested that classification and regression would be suitable tasks. Classification could be used to predict flight delays or cancellations, while regression could be used to predict the amount of delay. The user expressed interest in the flights dataset and asked if it could be formulated as a time series problem, but the assistant did not provide a response to this question. }, the conversation state { dataset_understanding } the utterance { I want to predict if a flight will be delayed or not }, identify my current intent and next state of conversation. Please remember to only response in following format predefined json format without any additional information. Carefully examine the utterance and think about how the context might influence the current utterance, leading you to determine my present intent and next state.
ChatGPT	{"intent": "Select problem", "current_state": "dataset_understanding", "next_state": "prob- lem_selection"}
Directive	

Table 1 – continued from previous page Prompt Design

Taking into account the given context {context}, the conversation state {conversation state} the utterance {user input}, identify my current intent and next state of conversation. Please remember to only response in following format predefined json format without any additional information. Carefully examine the utterance and think about how the context might influence the current utterance, leading you to determine my present intent and next state.

Table 1. The details of prompt design for the Intent and State Detector micro-agent. In the prompt, the {context}, {conversation state}, and {user input} are placeholders which will be replaced dynamically in different stage of conversation

3.1.2 **Dialogue Summarizer:** This micro-agent generates concise summaries of the ongoing conversation, enabling effective communication between different micro-agents. By considering the latest user utterance, previous conversation history, and the current response from a micro-agent, this component creates a new dialogue summary that maintains coherence and context throughout the conversation. Table 2 presents the unified prompt design employed to guide ChatGPT to summarize interactions between the user and VIDS.

	Prompt Design
System setup	
	Continued on next page

Table 2 – continued from previous page

Prompt

Given the dialog between user and assistant, the AI assistant summarizes the dialog summary. The AI agent should not leave out any crucial information. The goal of this summary generation is not being precise, rather the goal should be to contain all crucial information. if the previous dialog is empty then you should return the current user utterance.

Directive

Summarize the following dialog. You should not exclude any important information. {history}

Table 2. The details of prompt design for the Dialogue Summarizer microprocess. In the prompt, the {history} is a placeholders which will be replaced dynamically during the conversation

3.1.3 **Conversation Manager:** The conversation management micro-agent integrates input from the appropriate micro-agents to create a coherent, overarching dialogue. This component ensures a seamless user experience and effective task execution by maintaining the dialogue's structure and context throughout the conversation. Table 3 presents the unified prompt design employed to guide ChatGPT.

Prompt Design

System setup

The AI assistant serves as a virtual data scientist, designed to engage with users and comprehend their objectives. The purpose of this interaction is to develop a machine learning task tailored to the user's data. To achieve this, the assistant will collaborate with various micro agents, each performing specialized tasks to support the primary agent. The assistant will receive context, utterances, dataset summaries, and micro agent responses as input, and should aim to steer the conversation towards the goal. The following micro agents will aid the assistant, providing their output as input to the AI agent for further processing and integration. Depending on the current conversation state, different micro agents will be activated to provide their respective responses:

Intent Detector: Identifies the user's intent from a list including 'Get dataset info', 'Get dataset trend', 'Select problem', 'Formulate problem', 'Problem execution', and 'Chitchat'. The detected intent will be used to determine the direction of the conversation.

State Selector: Determines the conversation state, choosing from "data_visualization", "task_selection", "task_formulation", or "task_execution". The chosen state helps the AI agent to adapt its responses and maintain a coherent discussion flow.

Task Selector: Selects an appropriate ML task from options such as "classification", "regression", "clustering", "dimensionality reduction", "anomaly detection", and "time series". The selected task guides the AI agent in suggesting relevant solutions to the user.

Task Formulator: Constructs the ML task by utilizing a slot-value filling process. The formulated problem, complete with specified parameters, is then provided to the AI agent, which can assist the user in refining or executing the task.

Directive

Taking into account the given context [context], the conversation state {state} the utterance {input}, current intent {intent} and the response from the {microprocess} microprocess {mp_resp}, provide appropriate response to the user to carry the conversation to its goal which is formulating a ML task based on user demands.

Table 3. The details of prompt design for the Conversation Manager microprocess. In the prompt, {state}, {input}, {microprocess}, and {mp_resp} are placeholders which will be replaced dynamically during the conversation.

3.2 Data Visualization

The interaction pathway of VIDS commences with the Data Visualization stage. Here, users are presented with the option to upload their dataset or choose from an array of pre-existing demonstration datasets. This flexibility fosters an environment of exploration and discovery, enabling users to engage with datasets that align with their specific interests and requirements.

Once a dataset is selected, VIDS embarks on a two-step process to unlock valuable insights from the data. Initially, the system generates a condensed version of the dataset, a maneuver designed to optimize computational resources and streamline subsequent processing. The next step leverages the power of ChatGPT, guided by finely-tuned prompts, to dive deep into the dataset and extract a wealth of insights.

These insights, extracted via the Dataset Summarizer micro-agent, offer users a comprehensive understanding of the dataset, including its overall structure, individual row and column descriptions, and potential visualization ideas. Simultaneously, the Task Suggestor micro-agent analyzes the dataset summary to propose suitable Machine Learning tasks. These interconnected micro-agents ensure a seamless and informative exploration of the dataset, setting the stage for the next phase of interaction.

3.2.1 **Dataset Summarizer micro-agent:** The Dataset Summarizer micro-agent functions as the heart of the Data Visualization stage. Utilizing a precisely designed prompt, it delves into the reduced version of the dataset, extracting a range of insights that provide users with a comprehensive understanding of the dataset's content, structure, and potential applications. The unified prompt design, presented in Table 4, guides ChatGPT in this extraction process to ensure the data analysis is thorough and user-friendly.

Prompt Design

System setup

You are an AI agent who will provide a conprihensive summary of a given dataset. Your task is to provide a comprehensive summary of a given dataset in a strict "JSON" format.

The summary MUST include the following informations:

- 1. dataset summary: the summary of the given dataset in natural language
- 2. column: it will list all columns and give a brief description about that column
- 3. Row: AI agent will select a row at random and describe what the row means in natural language

4. Trend: In natural language the AI agent will write the trends that can be found from the given dataset.

The response should be in a strict JSON format as follows: {"summary": "...", "columns": ["name": "col1", "description": "...", "name": "col2", "description": "..."], "row": "description of a random row", "trend", "..."} Please make sure to provide clear and concise descriptions in natural language to facilitate understanding for non-technical users.

Directive

Please provide a comprehensive summary of the given dataset. The response MUST be in JSON format NOTHING ELSE. Use the following dataset: {dataset}.

Table 4. The details of prompt design for the Dataset Summarizer microprocess. In the prompt, the {dataset} is a placeholders which will be replaced a miniature version of the user provided dataset.

3.2.2 Task Suggestor micro-agent: The Task Suggestor micro-agent complements the Dataset Summarizer by proposing suitable Machine Learning tasks based on the dataset summary. This micro-agent employs a unified prompt design, as illustrated in Table 5, to guide ChatGPT in generating effective task suggestions. This task suggestion capability enriches the Data Visualization stage, effectively laying the groundwork for the subsequent Task Formulation stage.

Prompt Design

System setup

The AI agent must analyze the provided dataset summary and recommend appropriate machine learning (ML) tasks. Based on the summary, column descriptions, row information, and any observed trends, the agent should suggest at least two suitable ML task from the following task list: ["classification", "regression", "clustering", "dimensionality reduction", "anomaly detection", "time series"]. For each ML task the agent chooses a clear rationale must be provided which may include an explanation of why the chosen task aligns with the dataset, and a concrete example of how the task can be formulated.

Directive

Suggest ML tasks based on the following dataset summary: {summary}

Table 5. The details of prompt design for the suggest ML task a sub-process of Dataset Summarizer microprocess. In the prompt, the {summary} is a placeholders which will be replaced by the dataset summary of the user provided dataset.

3.3 Task Formulation

Following the Data Visualization stage, VIDS proceeds to Task Formulation. This section is broken down into two interconnected components: Task Selection and PeTEL Construction, each managed by specialized micro-agents to ensure a thorough and user-oriented formulation of the machine learning task.

3.3.1 **Task Selection:** Task Selection is the cornerstone of defining the machine learning task. Drawing from the dataset summary and user objectives, this step generates suitable ML tasks for the user to consider. Users have the freedom to select from the suggested tasks or propose an alternative from a pool of common tasks such as "classification", "regression", "clustering", and more. Throughout the dialogue, the system iteratively refines the user's understanding and requirements until a task is selected. The Task Selection micro-agent (detailed in Section 3.3.3) manages this exchange, guiding the user and ensuring the chosen task aligns with their dataset and objectives. The conversation continues until the user is confident in their task choice, promoting effective problem-solving and better outcomes.

3.3.2 PeTEL Construction: Following task selection, the system employs the Prediction Task Expression Language (PeTEL) [20] for concise representation of the selected machine learning task. PeTEL uses slot-value pairs to encapsulate the task's essential components, presenting a precise yet comprehensible task description. A complete PeTEL includes the task's desired outcome and search parameters, offering a clear directive for the subsequent ML task.

The PeTEL Construction micro-agent group (detailed from Section 3.3.4 to Section 3.3.6) assists in populating necessary values for PeTEL slots based on the chosen ML task. This iterative process guarantees an accurate representation of user requirements, leading to superior results.

The PeTEL Construction concludes with a comprehensive task representation that is user-specific and efficient for further processing. A sample populated PeTEL, demonstrating the iterative process of filling out the different components, is available in Listing 1.

{

```
problem_type: classification,
target_variable: delay_severity,
features: [departure_airport, arrival_airport, airline,
    scheduled_departure_time, scheduled_arrival_time,
    weather_conditions],
dataset_size: 10000/Default,
```

, Vol. 1, No. 1, Article . Publication date: May 2023.

10

ChatGPT as your Personal Data Scientist

}

```
performance_metrics: [accuracy, precision, recall, f1_score,
        confusion_matrix],
validation_method: cross_validation,
classification_methods: [logistic_regression, decision_tree_classifier,
        random_forest_classifier, svm_classifier, knn_classifier,
        xgboost_classifier, naive_bayes],
data_filters: [
        {column: delay_duration, condition: greater_than, value: 15},
        {column: departure_airport, condition: equals, value: JFK}
],
business_goals: [reduce customer complaints, optimize scheduling,
        improve airport operations],
additional_requirements: [robust to outliers, handle class imbalance],
        model_preferences: interpretable
```

Listing 1. Sample populated PeTEL for classification task based on FlightDelay dataset (one of our demo datasets).

3.3.3 **Task Selector micro-agent:** The task selection micro-agent guides users through a conversation to identify an appropriate machine learning problem from a pool of available options, while also assisting them in choosing a suitable model tailored to their needs. By understanding their requirements and considering the dataset's characteristics, user's objectives, and the dialog context, the assistant is capable of selecting from an array of model types, such as "classification", "regression", "clustering", "dimensionality reduction", "anomaly detection", etc. This micro-agent facilitates user engagement and ensures the chosen problem and model align with the dataset's properties and the user's goals, offering personalized recommendations that seamlessly integrate into the micro-agent framework. Table 6 presents the unified prompt design employed to guide ChatGPT to select an appropriate ML task from the conversation summary until the user is fixated on a ML task.

	Prompt Design
System set	up
The AI assi	stant is designed to comprehend the user's needs through conversation and assist them in selecting a
suitable ma	chine learning model for formulating a Machine Learning problem. The assistant must choose the
appropriate	model from the provided list: ["classification", "regression", "clustering", "dimensionality reduction",
"anomaly de	etection"]. The assistant should consider the user's problem, requirements, and dataset, which may be
found in the	e dialog context, to recommend the best model tailored to their specific needs.
Demonstra	tion
User	I want to predict whether a flight will be delayed or not based on factors like weather conditions
	and previous delays.
ChatGPT	{'model': 'classification', 'reason': 'A classification model can be used to categorize flights as
	delayed or not delayed based on the input features, such as weather conditions and previous
	delays.'}
User	I need to find groups of flights with similar delay patterns, considering variables like departure
	airport, airline, and time of day.
ChatGPT	{'model': 'clustering', 'reason': 'A clustering model can help identify groups of flights with
	similar delay patterns by analyzing variables like departure airport, airline, and time of day,
	without requiring labeled data.' }
Directive	·

Table 6 – continued from previous page

Prompt Design

Please choose a most suitable model the conversation context: [context] and my latest utterance {input}. The output must be in a strict JSON format: {"model": "model name", "reason": "your detail reasons for the choice"}.

Table 6. The details of prompt design for the Task Selector microprocess. In the prompt, the [context], and {input} are placeholders which will be replaced dynamically during the conversation

3.3.4 Seeker micro-agent: The Seeker micro-agent, part of the PeTEL Construction microagent group, converses with the user to populate the next slot in the PeTEL representation. It effectively guides the user through each unfilled slot, ensuring a complete and accurate task formulation. Table 7 presents the unified prompt design employed to guide ChatGPT for asking questions about a specific unfilled slot from the PeTEL expression effectively.

Prompt Design System setup The AI assistant functions as a virtual data scientist, aiming to fill in any missing values in a given JSON object by asking the user about them. In order to not overwhelm the user, the assistant should focus on one unidentified slot at a time. With the JSON object, dataset summary, and the next empty slot provided, the agent should formulate a specific and clear question based on this information to accurately identify the missing value. The dataset summary is as follows: {dataset summary}

Demonstration

	Prompt Design			
User	In order to obtain information about the next unidentified slot in the given JSON object			
	{			
	problem_type: time_series_forecasting,			
	target_variable: null,			
	forecast_horizon: null,			
	business_goals: null,			
	granularity: null,			
	features: null,			
	time_range: null,			
	<pre>model_preferences: null,</pre>			
	performance_metrics: null,			
	validation_method: null,			
	additional_requirements: null,			
	time_series_methods: null,			
	data_filters: [
	{column: null, condition: null, value: null},			
	{column: null, condition: null, value: null}			
]			
	}			
	The agent should ask the user a clear and specific question. Considering the provided context			
	(User wants to formulate a time series forecasting problem by using the flight delay dataset. He is interacting with the agent and the agent is now asking questions to the user to formulate the			
	problem), please formulate a suitable query to gather the necessary data for the missing slot.			
ChatGPT	based on the provided context and the current state of the JSON object, the next unidentified slot			
ChatOf I	is the target_variables slot. What specific variable are you trying to forecast using the flight			
	delay dataset? This is also known as the target variable. For example, are you trying to forecast			
	the number of flights that will be delayed, or the total duration of delays in minutes?			
Directive				
T 1				

Table 7 – con	tinued from	previous	page
---------------	-------------	----------	------

In order to obtain information about the next unidentified slot in the given JSON object ({petel}), the agent should ask the user a clear and specific question. Considering the provided context ({context}), please formulate a suitable query to gather the necessary data for the missing slot.

Table 7. The details of prompt design for the Seeker microprocess.In the system setup, {dataset_summary} is a placeholder for the current dataset summary user is working with. In the prompt, the {petel}, and {context} are placeholders which will be replaced dynamically during the conversation

3.3.5 **Feeder micro-agent:** The Feeder micro-agent, another part of the PeTEL Construction micro-agent group, populates the PeTEL representation with user responses. It ensures the user's utterance is correctly interpreted and integrated into the problem formulation. Table 8 presents the

unified prompt design employed to guide ChatGPT to fill PeTEL espressions' unfilled slots from the user interactions effectively.

	Prompt Design			
System set				
missing valuuser may al	stant serves as a virtual data scientist, striving to complete a given JSON object by incorporating ues through user input. Update the JSON object with the relevant unknown slot, considering that the so wish to modify existing filled slots. Ensure that the output is a strictly JSON format. If it is not update the JSON object, return the original input JSON object.			
Demonstra				
User Using the provided information (I'd like to forecast the total number of flight delays. update the appropriate slot in the given JSON object:				
	<pre>{ problem_type: time_series_forecasting, target_variable: null, forecast_horizon: null,</pre>			
	business_goals: null,			
	granularity: null, features: null, time_range: null,			
	<pre>model_preferences: null,</pre>			
	performance_metrics: null,			
	validation_method: null,			
	additional_requirements: null,			
	time_series_methods: null,			
	<pre>data_filters: [{column: null, condition: null, value: null}, {column: null, condition: null, value: null}]</pre>			
	Ensure that you fill only the slot that is directly related to this information. Your response should consist solely of the updated JSON file.			

Continued on next page

14

Table 8 – continued from previous page

Continued on next page

Md Mahadi Hassan, Alex Knipper, and Shubhra Kanti Karmaker Santu

Table 8 –	continued	from	previous	page
-----------	-----------	------	----------	------

	Prompt Design
User	Using the provided information (for time horizon I would like to use one month I guess.), please update the appropriate slot in the given JSON object:
	<pre>{ problem_type: time_series_forecasting, target_variables: [flight_delays], forecast_horizon: null,</pre>
	business_goals: null,
	granularity: null, features: null, time_range: null,
	<pre>model_preferences: null,</pre>
	performance_metrics: null,
	validation_method: null,
	additional_requirements: null,
	time_series_methods: null,
	<pre>data_filters: [{column: null, condition: null, value: null}, {column: null, condition: null, value: null}] }</pre>
	Ensure that you fill only the slot that is directly related to this information. Your response should consist solely of the updated JSON file.

Table 8 – continued from previous page		
Prompt Design		

ChatGPT { problem_type: time_series_forecasting, target_variables: [flight_delays], forecast horizon: 1 month, business_goals: null, granularity: null, features: null, time_range: null, model_preferences: null, performance_metrics: null, validation_method: null, additional_requirements: null, time_series_methods: null, data_filters: [{column: null, condition: null, value: null}, {column: null, condition: null, value: null} 1

Directive

Using the provided information ({input}), please update the appropriate slot in the given JSON object: {petel}. Ensure that you fill only the slot that is directly related to this information. Your response should consist solely of the updated JSON file.

Table 8. The details of prompt design for the Feeder microprocess. In the prompt, the {input}, and {petel} are placeholders which will be replaced dynamically during the conversation

3.3.6 **PeTEL Descriptor micro-agent:** The PeTEL Descriptor micro-agent, the final part of the PeTEL Construction micro-agent group, communicates the filled PeTEL expression to the user in natural language. It ensures the user fully understands the formulated task, reinforcing the user-centric approach of VIDS. Table 9 presents the unified prompt design employed to guide ChatGPT.

Prompt Design
System setup
Continued on next page

Table 9 – continued from previous page

Prompt Design

As the AI agent, your primary objective is to carefully examine the problem illustrated within the json object and then develop a comprehensive, yet clear, natural language description. This explanation should effectively communicate the underlying issue to the reader, ensuring that they can grasp the key aspects and implications of the problem at hand. By providing an elaborative and accessible interpretation, the AI agent will enable a better understanding of the situation for individuals who may not be familiar with the json format or the specific context of the issue.

Demonstration

<pre>{ problem_type: classification, target_variable: delay_severity, for the severity is a severity i</pre>	
target_variable: delay_severity,	
<pre>features: [departure_airport, arrival_airport, airl</pre>	
dataset_size: 10000/Default,	
<pre>performance_metrics: [accuracy, precision, recall,</pre>	f1_score,
validation_method: cross_validation,	
classification_methods: [logistic_regression,	
<pre>decision_tree_classifier, random_forest_classif: svm_classifier, knn_classifier, xgboost_classif;</pre>	•
naive_bayes],	- ,
data_filters: [
<pre>{column: delay_duration, condition: greater_than, },</pre>	value: 15
<pre>{column: departure_airport, condition: equals, va],</pre>	lue: JFK}
business_goals: [reduce customer complaints, optimi	ze
scheduling, improve airport operations],]
additional_requirements: [robust to outliers, handl imbalance],	e class
model_preferences: interpretable	
}	
ChatGPT This is a time series forecasting problem that aims to predict the total delay dur	ration of flights
for the next month. The prediction will be based on various features such as depar airports, airline, weather conditions, and delay duration. The model should be in capable of handling seasonality, trends, and nonlinear relationships. The proble	rture and arrival nterpretable and

understand the impact of weather on flight delays and to forecast delay duration per airline. The dataset is at hourly granularity and covers the past three years. The performance metrics used to evaluate the model include mean squared error, mean absolute error, and R2 score. The model will be validated using time series cross-validation. The data filters used in this problem include only flights departing from JFK airport and operated by Delta airlines.

Directive

Please provide a clear and concise natural language description of the problem formulation presented here: {petel}.

Prompt Design

Table 9. The details of prompt design for the PeTEL Descriptor microprocess. In the prompt, {petel} is a placeholders which will be replaced by a fully filled PeTEL expression.

3.4 Prediction Engineering

Following Task Formulation, the journey progresses to Prediction Engineering, a fundamental stage where the system transforms the problem representation into a tangible prediction model. This phase is composed of three primary steps: PeTEL to Feature, Data Cleaning and Preparation, and AutoML interfacing. Each step is crucial in bridging the gap between the problem's conceptual representation and its practical implementation.

3.4.1 **PeTEL to Attribute Converter:** The PeTEL to Feature conversion is the first step in the Prediction Engineering process. Here, the PeTEL representation, which succinctly describes the machine learning task, is translated into features that can be used by the prediction model. This process ensures that the machine learning algorithms can interpret and work with the problem definition, turning the abstract task representation into concrete, computable features.

3.4.2 **Data Prepper Micro-Agent:** Once the features are defined, the next step is Data Cleaning and Preparation. This stage involves pre-processing the dataset to ensure it's suitable for the prediction model. Common procedures during this phase include handling missing data, dealing with outliers, and encoding categorical variables. The goal is to produce a clean, well-structured dataset that can be readily consumed by downstream machine learning algorithms, maximizing the potential for accurate and meaningful predictions.

3.4.3 **AutoML interfacer Micro-Agent:** The final step in the Prediction Engineering phase is interfacing with AutoML systems. AutoML platforms automate the process of applying machine learning to real-world problems, making the technology accessible to non-experts and improving efficiency of experts. In this step, the prepared dataset is fed into an AutoML system, which automatically selects the most suitable machine learning algorithm, optimizes its parameters, and trains the model. The result is a robust prediction model that is ready to generate insights from new data, bringing the conceptual machine learning task to fruition.

3.5 Result Summary and Recommendation

A data scientist's work typically culminates in consolidating any findings and suggesting optimal approaches to domain experts. These recommendations can span diverse levels, such as models, features, or computational overhead. However, this crucial stage is primarily manual and lacks systematic structuring in the current landscape. In response to this, we aim to enhance and refine the final phase of VIDS, known as the Result Summary and Recommendation, in upcoming iterations. We anticipate incorporating two primary processes within this phase: Result Summarization and Result Visualization. These proposed enhancements aim to bolster users' comprehension and capacity to make informed decisions, thereby streamlining the intricate process of data science.

3.5.1 **Result Summarizer Micro-Agent:** Currently, we have implemented the Result Summarization micro-agent, where the system produces a comprehensive summary of the findings once the machine learning tasks have been executed. Utilizing an AutoML library such as Auto-SKLearn, the system trains all specified models, equipping users with a broad comparison to discern the most effective solution. This process distills the results into an accessible format, enabling users to grasp the essence of the findings quickly.

3.5.2 **Result Visualizer Micro-Agent** (*Future work*): Looking forward, we aim to implement the Result Visualization micro-agent. Visualizing the outcomes can significantly aid users' understanding and facilitate more informed decision-making. We plan to develop a process that generates suitable visualizations based on the results, such as performance metrics or feature importance, offering a more intuitive perspective of the findings.

Additionally, we aspire to further optimize the decision-making process, by having the system engage in an interactive dialogue with the user, recommending the most suitable model based on the conversation. This personalized approach would empower users to make informed decisions, streamline the process, and enhance the effectiveness of their machine learning endeavors.

4 QUALITATIVE EXAMPLES

The purpose of this section is to conduct a thorough investigation of the qualitative aspects of Large Language Models (LLMs) in complex tasks, with a specific focus on three key areas. This study will use the Student Performance (SP)² dataset. First, we will examine the overall chat cycle, which involves the interactions between the user and VIDS, consisting of well-designed assemblies of LLM agents. This analysis will provide insights into the user experience and highlight the usability and effectiveness of the VIDS' LLMs in facilitating seamless communication. Secondly, we will explore the interaction among the micro-agent agents themselves, each equipped with its own LLM instance. This exploration will deepen our understanding of the internal mechanics of the micro-agent agents and their role in executing complex tasks. Lastly, we will conduct a comprehensive evaluation of Prompt Taxonomy testing on these micro-agent agents to assess their adaptability and responsiveness in diverse scenarios, further emphasizing the practicality and usability of LLMs in complex tasks. By conducting this comprehensive qualitative analysis, our goal is to provide a holistic understanding of the role and effectiveness of LLMs in managing complex tasks.

4.1 Overall Chat Cycle

In this subsection, we turn our attention to the overall chat cycle, a crucial component of the interaction between the user and the system. This cycle, facilitated by VIDS' well-designed assembly of Large Language Model (LLM) agents, is the cornerstone of the model's user-system communication. We will delve into the intricacies of this cycle, examining how the LLMs contribute to a seamless and effective communication experience. Our analysis will provide valuable insights into the user experience, highlighting the usability and effectiveness of the system's LLMs in complex tasks.

Turn	Conversation
system ₁	Welcome, I am your personal data scientist. I have processed the provided dataset for your
	convenience I present the summary here: {Summary}. I propose the following ML tasks for this
	dataset: { <i>ML_task</i> }
$utterance_1$	Ok, from the description it seems like classification is a good choice.
response ₁	Great! Let's move forward with the classification task. Now that we have decided on the
	classification task, let's move on to formulating the problem. Can you provide me with more
	details on what you would like to achieve with this task? For example, what is the target variable
	you would like to predict?
$utterance_2$	I think I will use final grade
response ₂	Based on the provided context, the next unidentified slot in the JSON object is 'dataset_size'. To
	obtain this information, the agent could ask the user: Can you please provide the size of your
	dataset for the Classification model you are building?

²https://www.kaggle.com/datasets/larsen0966/student-performance-data-set

[,] Vol. 1, No. 1, Article . Publication date: May 2023.

	1 18
Turn	Conversation
$utterance_3$	Lets use 10000 samples for this task
response _n	The task is to predict the final_grade of a student based on various features like study_hours, attendance, participation, homework_scores, and test_scores. The dataset size is hypothetical. Performance is measured using accuracy, F1 score, and the confusion matrix. K-fold cross-validation is used for validation. Three classification methods are considered: random forest, SVM, and logistic regression. The data is filtered to only include records where attendance is greater than 75 (assuming attendance is measured as a percentage) and study_hours is more than 1. The business goal is to predict student performance to implement early interventions for those at risk of failing. Model interpretability is highlighted as an important additional requirement, and there's a preference for models with higher accuracy, but interpretability is also considered important.
$utterance_{n+1}$	That seems all right to me. go ahead with this task.

Table 10 – co	ntinued from	previous	page
---------------	--------------	----------	------

Table 10. Interaction of user and system where $utterance_*$ are the user utterances and $response_*$ are the overall system response to the user. In *system*₁, {summary} and { ML_task } are from Table 11.

4.2 Interaction Between Micro-Agents

In this subsection, we delve into the interactions within the micro-agents themselves, each equipped with its own instance of a Large Language Model (LLM). These interactions occur in four distinct states within the system: data visualization, task formulation, prediction engineering, and result generation and summarization. By examining the interplay among these micro-agents in each state, we aim to enhance our understanding of the internal mechanics of the LLMs and their role in executing complex tasks.

4.2.1 Data Visualization State: The first state, data visualization, involves the presentation of data in a visual format that aids in understanding the complexities and patterns within the data. The interaction between micro-agent agents in this state is crucial as it determines the effectiveness of the data representation. In Table 11, we show the specific roles and interactions of the micro-agents in this state.

#	Input	Micro-Agent	Output
1	Dataset		Min_ds : Miniature dataset
			a

#	Innut		e 11 – continueu from previous page
	_	-	
# 2	Input Min_ds	Micro-Agent Dataset Summarizer	Output <i>summary</i> : { dataset_summary : This dataset contains information about students in a school. It includes their demographic information such as sex, age, address, family size, and parents' education level. It also includes infor- mation about their academic performance such as grades, study time, and number of failures. Additionally, it includes information about their social life such as alcohol consumption, going out with friends, and having a romantic relationship. columns : list of column names and description sample row : This row represents a female student who is 16 years old, lives in an urban area with a family size greater than 3, and her parents are living together. Her mother has a higher education level than her father and works in the health sector, while her father works in the services sector. She chose this school because of its reputation and her father is her guardian. It takes her less than 15 minutes to travel from home to school. She studies for 2 to 5 hours per week and has not failed any classes in the past. She receives no extra educational support from school or family members, and does not pay for extra classes. She participates in extracurricular activities and attended nursery school. She wants to take higher education and has internet access at home. She is not in a romantic relationship and has a good quality of family relationships. She has a moderate amount of free time and goes out with friends occasionally. She has a low workday alcohol consumption and a very low weekend alcohol consumption. Her current health status is good and she has had 6 school absences. Her grades are 12 in the first period, 12 in the second period, and 13 in the final period. trend : From the dataset, it can be observed that female students tend to have higher grades than male students. Additionally, students who receive extra educational support from school or family members tend to have higher grades than those who do not. Students who have a higher amount of st
			tend to have lower grades. Finally, students who have a higher number of school absences tend to have lower grades. }
	1	1	Continued on next page

Table 11 – continued from previous page

#	Input	Micro-Agent	Output
3	summary	Suggest ML task	ML_task : Based on the provided dataset summary, the following are
			the suitable ML tasks:
			1. Classification: Classification can be used to predict whether a student
			will pass or fail based on their demographic information, academic
			performance, and social life. This task can be formulated as a binary
			classification problem where the target variable is pass/fail. The features
			can include sex, age, address, family size, parents' education level, study
			time, number of failures, alcohol consumption, and school absences.
			2. Regression: Regression can be used to predict the final grade of a
			student based on their demographic information, academic performance,
			and social life. This task can be formulated as a regression problem where
			the target variable is the final grade (G3). The features can include sex,
			age, address, family size, parents' education level, study time, number
			of failures, alcohol consumption, and school absences.
			The rationale for choosing classification is that it can help identify stu-
			dents who are at risk of failing and provide early intervention to improve
			their academic performance. The rationale for choosing regression is
			that it can help identify factors that contribute to a student's academic
			success and provide insights into how to improve their performance.

Table 11 – continued from previous page

Table 11. Interaction of different micro-agent in the Data Visualization state. In this qualitative study we work with Flight Delay dataset.

4.2.2 **Task Formulation State:** The second state, task formulation, is the stage where the task to be performed is defined and structured. The interaction between micro-agent agents in this state is critical as it shapes the formulation of the task and ultimately influences the success of the task's execution. In Table 12, we delve into the specifics of these interactions.

#	Input	Micro-Agent	Output
1	utterance ₁ , summary, ML_task	Dialog summa- rizer	$context_1$: The dialog provides a summary of a dataset con- taining information about students in a school, including their demographic information, academic performance, and social life. The dataset summary highlights trends such as female students having higher grades and students who receive extra educational support having higher grades. Based on this information, the user suggests that classification would be a suitable machine learning task to predict whether a student will pass or fail based on their demographic information, academic performance, and social life. The user's rationale for choosing classification is to identify students who are at risk of failing and provide early intervention to improve their academic performance.
2	$context_1, \\ utterance_1$	State Selector	ds ₁ : Task Formulation
	•		Continued on next page

Input	Micro-Agent	Output	
utterance ₁ , context ₁ , ds ₁	Task Selector	<i>ML_task</i> : { "model": "classification", "reason": "Based on the dataset summary, the AI agent suggested two suitable machine learning tasks: classification to predict whether a student will pass or fail, and regression to predict a student's final grade. The user agreed that classification would be a good choice based on the dataset summary. Therefore, a classification model is a good choice for this task."}	
utterance ₂ , context ₁ , ds ₁	Dialog Summa- rizer	context ₂ : In this dialogue, the AI assistant provides a summary of a dataset containing information about students in a school including their demographic information, academic performance and social life. The assistant notes that female students tend to have higher grades than male students, and students who receive extra educational support from school or family members tend to have higher grades. The assistant suggests two suitable ML tasks for the dataset: classification and regression. The user decides to use classification to predict whether a student will pass or fail based on their demographic information, academic performance and social life. The assistant asks for more details on the target variable, and the user decides to use the final grade as the target variable.	
context ₂ , utterance ₂	State Selector	ds_2 : Task Formulation	
utterance ₂ , context ₂ , PeTEL ₁	Feeder	<pre>PeTEL2: { problem_type: classification, target_variable: final grade, features: None, dataset_size: None, performance_metrics: None, validation_method: None, classification_methods: None, data_filters: [{column: final grade, condition: less than, value: passing grade}, {column: None, condition: None, value: None}], business_goals: None, additional_requirements: None, model_preferences: None</pre>	
	<pre>utterance1, context1, ds1 utterance2, context1, ds1 context2, utterance2 utterance2, context2, utterance2,</pre>	utterance1, Task Selector context1, ds1 utterance2, Dialog Summarizer context1, rizer ds1 sile context2, State Selector utterance2 utterance2 utterance2, Feeder context2, Feeder	

Table 12 – continued from previous page

#	Input	Micro-Agent	Output
7	utterance ₂ ,	Seeker	Q_1 : Based on the provided context, the next unidentified slot
	$context_2,$	Section	in the JSON object is 'dataset_size'. To obtain this information,
	PeTEL ₂		the agent could ask the user: Can you please provide the size of
	2		your dataset for the Classification model you are building?
8	utterance ₃ ,	Dialog Summa-	$context_3$: The AI assistant provided a summary of the dataset,
	$context_2$,	rizer	including information about the columns and a sample row. The
	Q_1		assistant also mentioned trends observed in the dataset, such as
	~1		the correlation between study time and grades, and the nega-
			tive correlation between alcohol consumption and grades. The
			user asked for suggestions on machine learning tasks, and the
			assistant suggested classification and regression. The user chose
			classification and specified that the target attribute would be the
			final grade. The assistant then asked for more information about
			the problem to help define it more precisely. The user decided to
			use 10,000 samples for the task
9	utterance ₃ ,	Feeder	$PeTEL_3$:
	context ₃ ,		
	PeTEL ₃		{
			<pre>problem_type: classification, target_variable: final grade,</pre>
			features: None,
			dataset_size: 10000,
			performance_metrics: None,
			validation_method: None,
			classification_methods: None,
			data filters: [
			{column: final grade, condition:
			less than, value: passing
			grade},
			{column: None, condition: None,
			value: None}
],
			business_goals: None,
			additional_requirements: None,
			model_preferences: None
			}
10	PeTEL ₃	PeTEL checker	PeTEL_is_complete
	Repeat step	6 - 10 until PeTEI	L is complete. Completed PeTEL is denoted by: <i>PeTEL</i> *
			Continued on next page

Table 12 – continued from previous page

	Table 12 – continued from previous page			
#	Input	Micro-Agent	Output	
n	PeTEL*,	PeTEL Descrip-	Description :	
	context _n	tor	The task is to predict the final_grade of a student based on vari- ous features like study_hours, attendance, participation, home- work_scores, and test_scores. The dataset size is hypothetical. Performance is measured using accuracy, F1 score, and the confu- sion matrix. K-fold cross-validation is used for validation. Three classification methods are considered: random forest, SVM, and logistic regression. The data is filtered to only include records where attendance is greater than 75 (assuming attendance is measured as a percent- age) and study_hours is more than 1. The business goal is to predict student performance to implement early interventions for those at risk of failing. Model interpretability is highlighted as an important additional requirement, and there's a prefer- ence for models with higher accuracy, but interpretability is also considered important.	
n+1	$context_{n+1},$ $utterance_{n+1}$	State Selector	ds_{n+1} : Prediction Engineering	

Table 12 – continued from previous page

Table 12. Interaction of different micro-agent in the Task Selection state. In the table, *utterance*₁, *utterance*₂, *utterance*₃ are from Table 10, and *summary*, *ML_task* are from Table 11.

4.2.3 **Prediction Engineering State:** The third state, prediction engineering, is an integral part of the AutoML pipeline. This state takes the formulated task and prepares the dataset accordingly. The interaction between micro-agent agents in this state is essential as it directly influences the preparation of the dataset, which in turn impacts the accuracy and reliability of the predictions made. In this state, the micro-agent agents work collaboratively to interpret the task requirements, adjust the dataset to align with these requirements, and set the stage for accurate prediction generation. We will delve into the specifics of these interactions, referring to a table that outlines the interactions between the micro-agent agents during prediction engineering. This discussion will provide a comprehensive understanding of the role and effectiveness of the micro-agent agents in this crucial state of the AutoML pipeline.

#	Input	Micro-Agent	Output		
1	PeTEL ₃	PeTEL to Attribute Converter	List of attributes		
2	PeTEL ₃	Data Prepper	Prepares data with the conditions in PeTEL		
3	5	AutoML Interfacer	Calls the AutoML interface		
	Table 12	Interaction of different micro agent in the Prediction Engineering state			

Table 13. Interaction of different micro-agent in the Prediction Engineering state.

4.2.4 **Model Training, Result Summary, and Recommendation State:** After the task is formulated, VIDS interfaces with AutoML tools (e.g. AutoSKLearn) and trains downstream model(s) based on the task formulation determined beforehand. As shown in Table 14, from training performance of different models, VIDS generates summaries, including the results and recommendations based on user preferences defined in the task formulation. Our future work will be to interact with the user in this stage and evaluate different models based on the user's business goals.

Step	Input	Micro-Agent	Output
1	$context_n$,	Result Summarizer	Result : performance of each model based on
	$PeTEL^*$,		evaluation criteria set in problem formulation.
	AutoML		
	response		
2	$context_n$,	Result Visualizer	Output : Description of results in natural lan-
	Result		guage.

Table 14. Interaction of different micro-agent in the Task Formulation state. In the table, *utterance*₁, *utterance*₂, *utterance*₃ are from Table 10

4.3 Prompt Engineering Taxonomy

The successful collaboration between humans and artificial intelligence in complex tasks necessitates a comprehensive understanding of the various levels of interaction that occur between them. These levels span from Level 0, where AI is solely responsible for data processing, to Level 5, which involves the integration of evaluation criteria. Building upon the foundational work on taxonomy of prompt engineering (TELeR) by Santu and Feng [38], we put forward the notion of considering the depth of information that the System Role discloses to the Large Language Model (LLM). To illustrate, if a system role is well-delineated, it precludes its prompt from being classified as Level 0. This study will specifically focus on three micro-agents: the Intent and State Detector, the Dialogue Summarizer, and the Conversation Manager. Each of these micro-agents plays a unique and integral role in fostering a dynamic and functional dialogue between the user and the AI, leading to a more streamlined and efficient system overall. The revised taxonomy for these interaction levels is as follows:

Level 0: No directive is given. The focus is solely on the exchange of data.

Level 1: A simple one-sentence directive is provided, expressing the high-level goal of the task.

Level 2: A multi-sentence (paragraph-style) directive is given, expressing the high-level goal and the sub-tasks needed to achieve this goal.

Level 3: A complex directive is provided, expressing the high-level goal along with a bulleted list of subtasks that need to be performed.

Level 4: This level includes a complex directive that encompasses the following: 1) A description of the high-level goal, 2) A detailed bulleted list of subtasks, and 3) An explicit statement asking the LLM to explain its response.

Level 5: This level includes a complex directive that encompasses the following: 1) A description of the high-level goal, 2) A detailed bulleted list of subtasks, 3) An explicit statement asking the LLM to explain its response, and 4) A guideline about how the response should be evaluated.

By understanding these levels of interaction, we can maximize the potential benefits of AI and guide future research into user experience, system performance, and ethical considerations in AI applications.

4.3.1 Intent and State Detector micro-agent: In terms of the taxonomy of prompts, the data for this micro-agent is as follows:

(1) context: The user and the AI assistant discussed the summary of a dataset containing information about students in a school, including their demographic information, academic performance, and social life. The AI assistant suggested two suitable machine learning tasks based on the dataset: classification and regression. The user agreed that classification is a good choice to identify students who are at risk of failing and provide early intervention to improve their academic performance.

- (2) state: dataset_understanding
- (3) utterance: Ok, from the description it seems like classification is a good choice.

By following the prompt taxonomy we discussed earlier, Table 15 represents the response from the ChatGPT agent for each level of prompt. For this task, prompts of Level 4 and 5 are not applicable as the output should be strict JSON so that the output is used by other micro-agents.

Prompt Level	Output From ChatGPT		
0	Can you tell me more about the dataset? What are the features and labels?		
1	Intent: dataset_understanding State: The user and the AI assistant have discussed a dataset containing information about students in a school, and the AI assistant has suggested two suitable machine learning tasks: classification and regression. The user has agreed that classification is a good choice to identify students who are at risk of failing and provide early intervention to improve their academic performance.		
2	{ intent: Select problem, current_state: Dataset_Understanding, next_state: Task_Formulation }		
3	{ intent: Problem Execution, current_state: Dataset_Understanding, next_state: Task_Formulation }		

Table 15. Intent and State Detector micro-agent response for different level of prompt engineering input.

4.3.2 **Dialogue Summarizer micro-agent:** In terms of the taxonomy of prompts, the data for this micro-agent is:

- history:
- (1) assistant: summary of Student Performance dataset
- (2) user: From the summary you provided can you suggest me any machine learning task?
- (3) assistant: *context*₁ from Table 12
- (4) user: Ok, from the description it seems like classification is a good choice.

By following the prompt taxonomy we discussed earlier, Table 16 represents the response from the ChatGPT agent for each level of prompt. Similar to Intent and State Detector, prompts of Level 4 and 5 are not applicable for this task as the output is used by other micro-agents

Prompt Level	Output From ChatGPT			
0	Great! Classification is a suitable choice for predicting whether a student will pass or			
	fail based on their demographic information, academic performance, and social life.			
	You can use various classification algorithms such as logistic regression, decision t			
	random forests, and support vector machines to build a model that can accurately predict			
	the target variable. Additionally, you can use techniques such as feature selection and			
	hyperparameter tuning to improve the performance of the model.			
1	Great! Classification is a suitable choice for predicting whether a student will pass or fail			
	based on their demographic information, academic performance, and social life. This			
	can help identify students who are at risk of failing and provide early intervention to			
	improve their academic performance.			
2	The user and assistant discussed the summary of a dataset containing information about			
	students in a school, including their demographic information, academic performance,			
	and social life. The assistant suggested two suitable machine learning tasks based on the			
	dataset: classification and regression. The user decided that classification would be a			
	good choice to identify students at risk of failing and provide early intervention.			
3	Description of results in natural language.			
	Continued on next page			

Table 16 – continued from previous page						
Prompt Level	Output From ChatGPT					
Table 16. Dialog Summarizer micro-agent response for different level of prompt engineering input						

4.3.3 **Conversation Manager micro-agent**. In terms of the taxonomy of prompts, the data for this micro-agent is as follows:

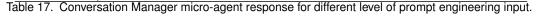
- (1) context: The user and assistant discussed the dataset containing information about students in a school, including their demographic information, academic performance, and social life. The assistant suggested that the suitable machine learning tasks for this dataset are classification and regression, with classification being a good choice to identify students at risk of failing and provide early intervention to improve their academic performance. The user agreed that classification is a good choice.
- (2) state: Dataset Visualization
- (3) utterance: Ok, from the description it seems like classification is a good choice.
- (4) intent: Select problem
- (5) mp_resp: {"model": "classification", "reason": "Classification is a good choice for identifying students at risk of failing and providing early intervention to improve their academic performance. The dataset contains demographic information, academic performance, and social life, which can be used as input features to predict the likelihood of a student failing or passing."}

By following the prompt taxonomy we discussed earlier, Table 17 represents the response from the ChatGPT agent for each level of prompt.

Prompt Level	Output From ChatGPT
0	The assistant then asked the user about the specific features in the dataset that could be
	used for classification. The user mentioned that features such as gender, age, ethnicity,
	parental education level, and previous academic performance could be used to predict
	whether a student is at risk of failing. The assistant agreed and suggested that the dataset
	could be split into training and testing sets to build and evaluate a classification model.
	The user agreed and asked the assistant for recommendations on which classification
	algorithms to use. The assistant suggested using logistic regression, decision trees, and
	random forests, as they are commonly used for classification tasks and can handle both
	categorical and numerical data. The user thanked the assistant for the suggestions and
	said they would explore these algorithms further.
1	Yes, based on the information you provided, classification seems like a suitable machine
	learning task for the dataset containing information about students in a school. It can help
	identify students who are at risk of failing and provide early intervention to improve their
	academic performance. Regression can also be a good choice to predict the academic
	performance of students based on their demographic and social information.
2	Great! Now that we have agreed that classification is a suitable task for your dataset, let's
	move on to formulating the problem. Can you please provide me with more details about
	the specific problem you want to solve using this dataset? For example, do you want to
	predict which students are at risk of failing a particular subject or identify factors that
	contribute to academic success? This information will help us formulate a more precise
	ML task that meets your needs.
3	N/A
	Continued on next page

Table 17 – continued from previous page		
Prompt Level	Output From ChatGPT	
4	Based on the given context, it seems like we have reached a consensus that classification is a suitable machine learning task for the dataset containing information about students in a school. Now, we need to formulate the problem to proceed further. To do that, I suggest we move to the next conversation state, which is "problem_formulation". In this state, we can discuss the specific details of the classification task, such as the target variable, the features to be used, and the algorithm to be employed. So, to move forward, can you please provide me with more information about the problem you want to solve using classification? This will help me formulate the problem and suggest relevant solutions to you.	
5	 Based on the current conversation state, it seems like we are in the Task_Formulation state, and the user has agreed that classification is a good choice for the given dataset. Therefore, we can proceed with formulating the classification problem. To do so, we need to determine the target variable that we want to predict. In this case, we want to identify students who are at risk of failing and provide early intervention to improve their academic performance. Therefore, we can use the "final grade" variable as our target variable, and classify students into two categories: those who are at risk of failing and those who are not. To achieve this, we can use a binary classification algorithm, such as logistic regression or decision tree. We can also use feature selection techniques to identify the most important features that contribute to the prediction of the target variable. Based on this, we can formulate the ML task as follows: Develop a binary classification model to predict whether a student is at risk of failing based on their demographic information, academic performance, and social life. The target variable is the final grade, and the model should be trained on a labeled dataset. Feature selection techniques can be used to identify the most important features. This task can be further refined based on the user's specific requirements and preferences. For example, the user may want to use a different classification algorithm or include additional features in the model. Evaluation criteria for the generated response: The response provides a clear and concise formulation of the ML task based on the user's requirements and preferences. The response suggests an appropriate classification algorithm and feature selection techniques based on the problem requirements. The response is open-ended and allows for further refinement and customization based on the user's specific needs 	

Table 17 – continued	from	previous page
----------------------	------	---------------



5 DISCUSSION

As we navigate the complex task of automating task formulation and prediction engineering for an AutoML pipeline, ChatGPT emerges as a crucial ally. Its capabilities have streamlined this intricate process, paving the way for more accessible automation. Integral to this is the decomposition of larger tasks into smaller, specific micro-agents. This strategy enhances ChatGPT's performance and results in superior accuracy. We've observed that using targeted prompts, as opposed to a single overarching one, offers increased precision and control, leading to a more focused AI response and reducing the risk of errors and misunderstandings.

ChatGPT as your Personal Data Scientist

Progressing with ChatGPT as a cornerstone in our project, we find that it simplifies natural language processing and advances us towards our broader goal of democratizing Machine Learning. This pivotal role that ChatGPT plays fuels VIDS' capacity to tackle more nuanced and intricate tasks, guiding our trajectory for future endeavors.

Turning to our existing system, it is designed to engage with the user in active dialog for problem formulation and subsequently present the results in a user-friendly conversational format. However, at this stage, our focus remains on the front-end process, and we do not yet facilitate in-depth discussion or analysis of these results. Looking ahead, our vision for continuous improvement involves augmenting VIDS to assess the performance of various models based on the user's unique business requirements. This enhancement will elevate our capacity to cater to individual needs, improving user understanding and empowering more informed decision-making. This commitment to continuous evolution drives us closer to our ambition of democratizing Machine Learning.

5.1 Fail cases

When assessing the Intent and State Detection micro-agent, we confronted some area of failure in the ChatGPT model's performance. This issue manifested itself primarily in its inability to accurately decipher highly specific prompts, as described in Table 1 for the state detection task. Though the prompts distinctly defined both the current and subsequent states, ChatGPT consistently failed to correctly identify the intended state. One glaring example can be found in the user utterance, "Ok, from the description it seems like classification is a good choice", found in the dataset descriptions in Table 11. Here, the user's clear intent to select a Machine Learning task (classification) should have led to the identification of 'Task Selection' as the selected state. Yet, ChatGPT mistakenly attributed 'Model Training' as the selected state. In an attempt to mitigate this failure, we introduced a modification to the prompt design to specify potential next states: "Next state should be from the following states - {next_states}". In this case, {next_states} should have included [data_visualization, task_selection]. This remedial action has shown promise in enhancing the accuracy of the state selector.

Additionally, we encountered a significant number of failures during the development of the dialog summarization micro-agent. Specifically, ChatGPT exhibited a propensity to generate unrelated, or "hallucinated", content when given few-shot learning examples. Our original process involved supplying a sample dialog between a user and an agent, along with its summary, in the expectation that ChatGPT would replicate this summarization approach. However, during the testing phase, it became evident that ChatGPT failed to understand the task correctly, treating the few-shot examples as part of the source text for summarization, rather than concentrating on the latest user input.

In conclusion, these cases represent significant challenges encountered in the development and testing phases of the ChatGPT model. Despite its advanced capabilities, the model displayed critical areas of failure in both the Intent and State Detection and dialog summarization micro-agents. Although we have introduced modifications to mitigate these issues and have seen some improvement, it is crucial to acknowledge these failures as opportunities for further research and development. The ability to accurately identify and rectify such errors is paramount in enhancing the model's robustness, efficiency, and overall performance. This analysis is instrumental in guiding our future efforts towards optimizing the ChatGPT model and bringing us closer to our ultimate goal of creating an AI that can effectively understand and engage with its users.

6 CONCLUSION

In this research, we have ventured into the realm of Large Language Models (LLMs) as personal data scientist (VIDS), with language acting as the pivotal interface linking LLMs and machine learning models. VIDS is architectured around four distinct dialogue states - Data Visualization,

Task Formulation, Prediction Engineering, and Result Summary and Recommendation. Each of these states signifies a unique phase in the conversation and plays a substantial role in the overall user-system interaction.

We have introduced the concept of global micro-agents, which form an overarching structure, maintaining a cohesive narrative throughout the dialogue, irrespective of the specific state. Complementing these are the local micro-agents, which are integral to each state and play a crucial role in VIDS' functionality.

Despite the advanced capabilities of VIDS, it is crucial to acknowledge the areas of failure, particularly in the Intent and State Detection and dialog summarization micro-agents. While we have implemented modifications to mitigate these issues and have observed some improvements, these shortcomings highlight the need for further research and development. The identification and rectification of such errors are paramount in enhancing the model's robustness, efficiency, and overall performance.

In conclusion, this research serves as a significant milestone towards our ultimate goal of creating an AI data science assistant that can effectively understand and engage with its users. The insights gleaned from this study will steer our future efforts in optimizing the ChatGPT model, edging us closer to harnessing the full potential of AI in the field of data science. We are confident that the continued refinement of these models will pave the way for more intuitive and effective human-AI interactions, revolutionizing the way we approach complex tasks and data analysis.

REFERENCES

- [1] Mohammad Aliannejadi, Manajit Chakraborty, Esteban Andrés Ríssola, and Fabio Crestani. 2020. Harnessing Evolution of Multi-Turn Conversations for Effective Answer Retrieval. In <u>CHIIR '20: Conference on Human Information</u> <u>Interaction and Retrieval, Vancouver, BC, Canada, March 14-18, 2020</u>, Heather L. O'Brien, Luanne Freund, Ioannis Arapakis, Orland Hoeber, and Irene Lopatovska (Eds.). ACM, 33–42. DOI: http://dx.doi.org/10.1145/3343413.3377968
- [2] Bowen Baker, Otkrist Gupta, Ramesh Raskar, and Nikhil Naik. 2017. Accelerating neural architecture search using performance prediction. arXiv preprint arXiv:1705.10823 (2017).
- [3] Yoshua Bengio. 2012. Practical recommendations for gradient-based training of deep architectures. In <u>Neural networks</u>: <u>Tricks of the trade</u>. Springer, 437–478.
- [4] James Bergstra and Yoshua Bengio. 2012. Random search for hyper-parameter optimization. Journal of Machine Learning Research 13, Feb (2012), 281–305.
- [5] James Bergstra, Daniel Yamins, and David Cox. 2013. Making a science of model search: Hyperparameter optimization in hundreds of dimensions for vision architectures. In International conference on machine learning. PMLR, 115–123.
- [6] James S Bergstra, Rémi Bardenet, Yoshua Bengio, and Balázs Kégl. 2011. Algorithms for hyper-parameter optimization. In Advances in neural information processing systems. 2546–2554.
- [7] Tom B. Brown, Benjamin Mann, Nick Ryder, Melanie Subbiah, Jared Kaplan, Prafulla Dhariwal, Arvind Neelakantan, Pranav Shyam, Girish Sastry, Amanda Askell, Sandhini Agarwal, Ariel Herbert-Voss, Gretchen Krueger, Tom Henighan, Rewon Child, Aditya Ramesh, Daniel M. Ziegler, Jeffrey Wu, Clemens Winter, Christopher Hesse, Mark Chen, Eric Sigler, Mateusz Litwin, Scott Gray, Benjamin Chess, Jack Clark, Christopher Berner, Sam McCandlish, Alec Radford, Ilya Sutskever, and Dario Amodei. 2020. Language Models are Few-Shot Learners. In <u>Advances in Neural Information</u> Processing Systems 33: Annual Conference on Neural Information Processing Systems 2020, NeurIPS 2020, December <u>6-12, 2020, virtual</u>, Hugo Larochelle, Marc'Aurelio Ranzato, Raia Hadsell, Maria-Florina Balcan, and Hsuan-Tien Lin (Eds.). https://proceedings.neurips.cc/paper/2020/hash/1457c0d6bfcb4967418bfb8ac142f64a-Abstract.html
- [8] Giovanni Campagna, Agata Foryciarz, Mehrad Moradshahi, and Monica S. Lam. 2020. Zero-Shot Transfer Learning with Synthesized Data for Multi-Domain Dialogue State Tracking. In Proceedings of the 58th Annual Meeting of the Association for Computational Linguistics, ACL 2020, Online, July 5-10, 2020, Dan Jurafsky, Joyce Chai, Natalie Schluter, and Joel R. Tetreault (Eds.). Association for Computational Linguistics, 122–132. DOI: http://dx.doi.org/10. 18653/v1/2020.acl-main.12
- [9] Lu Chen, Boer Lv, Chi Wang, Su Zhu, Bowen Tan, and Kai Yu. 2020. Schema-Guided Multi-Domain Dialogue State Tracking with Graph Attention Neural Networks. In <u>The Thirty-Fourth AAAI Conference on Artificial Intelligence</u>, <u>AAAI 2020</u>, The Thirty-Second Innovative Applications of Artificial Intelligence Conference, IAAI 2020, The Tenth <u>AAAI Symposium on Educational Advances in Artificial Intelligence, EAAI 2020</u>, New York, NY, USA, February <u>7-12, 2020</u>. AAAI Press, 7521–7528. https://aaai.org/ojs/index.php/AAAI/article/view/6250

ChatGPT as your Personal Data Scientist

- [10] Lingjiao Chen, Matei Zaharia, and James Zou. 2023. FrugalGPT: How to Use Large Language Models While Reducing Cost and Improving Performance. CoRR abs/2305.05176 (2023). DOI: http://dx.doi.org/10.48550/arXiv.2305.05176
- [11] Aakanksha Chowdhery, Sharan Narang, Jacob Devlin, Maarten Bosma, Gaurav Mishra, Adam Roberts, Paul Barham, Hyung Won Chung, Charles Sutton, Sebastian Gehrmann, Parker Schuh, Kensen Shi, Sasha Tsvyashchenko, Joshua Maynez, Abhishek Rao, Parker Barnes, Yi Tay, Noam Shazeer, Vinodkumar Prabhakaran, Emily Reif, Nan Du, Ben Hutchinson, Reiner Pope, James Bradbury, Jacob Austin, Michael Isard, Guy Gur-Ari, Pengcheng Yin, Toju Duke, Anselm Levskaya, Sanjay Ghemawat, Sunipa Dev, Henryk Michalewski, Xavier Garcia, Vedant Misra, Kevin Robinson, Liam Fedus, Denny Zhou, Daphne Ippolito, David Luan, Hyeontaek Lim, Barret Zoph, Alexander Spiridonov, Ryan Sepassi, David Dohan, Shivani Agrawal, Mark Omernick, Andrew M. Dai, Thanumalayan Sankaranarayana Pillai, Marie Pellat, Aitor Lewkowycz, Erica Moreira, Rewon Child, Oleksandr Polozov, Katherine Lee, Zongwei Zhou, Xuezhi Wang, Brennan Saeta, Mark Diaz, Orhan Firat, Michele Catasta, Jason Wei, Kathy Meier-Hellstern, Douglas Eck, Jeff Dean, Slav Petrov, and Noah Fiedel. 2022. PaLM: Scaling Language Modeling with Pathways. CoRR abs/2204.02311 (2022). DOI: http://dx.doi.org/10.48550/arXiv.2204.02311
- [12] Xu Chu, Ihab F Ilyas, Sanjay Krishnan, and Jiannan Wang. 2016. Data cleaning: Overview and emerging challenges. In Proceedings of the 2016 international conference on Management of Data. ACM, 2201–2206.
- [13] Matthias Feurer, Aaron Klein, Katharina Eggensperger, Jost Springenberg, Manuel Blum, and Frank Hutter. 2015. Efficient and robust automated machine learning. In Advances in Neural Information Processing Systems. 2962–2970.
- [14] Matthew Henderson, Blaise Thomson, and Jason D Williams. 2014a. The second dialog state tracking challenge. In Proceedings of the 15th annual meeting of the special interest group on discourse and dialogue (SIGDIAL). 263–272.
- [15] Matthew Henderson, Blaise Thomson, and Jason D. Williams. 2014b. The third Dialog State Tracking Challenge. In 2014 IEEE Spoken Language Technology Workshop (SLT). 324–329. DOI: http://dx.doi.org/10.1109/SLT.2014.7078595
- [16] Frank Hutter, Holger H Hoos, and Kevin Leyton-Brown. 2011. Sequential model-based optimization for general algorithm configuration. In International Conference on Learning and Intelligent Optimization. Springer, 507–523.
- [17] Ihab F Ilyas, Xu Chu, and others. 2015. Trends in cleaning relational data: Consistency and deduplication. <u>Foundations</u> and Trends in Databases 5, 4 (2015), 281–393.
- [18] James Max Kanter and Kalyan Veeramachaneni. 2015. Deep feature synthesis: Towards automating data science endeavors. In <u>Data Science and Advanced Analytics (DSAA)</u>, 2015. 36678 2015. IEEE International Conference on. IEEE, 1–10.
- [19] Eleftherios Kapelonis, Efthymios Georgiou, and Alexandros Potamianos. 2022. A Multi-Task BERT Model for Schema-Guided Dialogue State Tracking. (2022). DOI: http://dx.doi.org/10.48550/arXiv.2207.00828
- [20] Shubhra Kanti Karmaker, Md Mahadi Hassan, Micah J Smith, Lei Xu, Chengxiang Zhai, and Kalyan Veeramachaneni. 2021. AutoML to Date and Beyond: Challenges and Opportunities. <u>ACM Computing Surveys (CSUR)</u> 54, 8 (2021), 1–36.
- [21] Gilad Katz, Eui Chul Richard Shin, and Dawn Song. 2016. Explorekit: Automatic feature generation and selection. In Data Mining (ICDM), 2016 IEEE 16th International Conference on. IEEE, 979–984.
- [22] Ambika Kaul, Saket Maheshwary, and Vikram Pudi. 2017. AutoLearn-Automated Feature Generation and Selection. In Data Mining (ICDM), 2017 IEEE International Conference on. IEEE, 217–226.
- [23] Chandra Khatri, Rahul Goel, Behnam Hedayatnia, Angeliki Metanillou, Anushree Venkatesh, Raefer Gabriel, and Arindam Mandal. 2018. Contextual Topic Modeling For Dialog Systems. In <u>2018 IEEE Spoken Language Technology</u> <u>Workshop (SLT)</u>. 892–899. DOI: http://dx.doi.org/10.1109/SLT.2018.8639552
- [24] Udayan Khurana, Horst Samulowitz, and Deepak Turaga. 2017. Feature Engineering for Predictive Modeling using Reinforcement Learning. <u>arXiv preprint arXiv:1709.07150</u> (2017).
- [25] Lizi Liao, Tongyao Zhu, Le Hong Long, and Tat-Seng Chua. 2021. Multi-domain Dialogue State Tracking with Recursive Inference. In WWW '21: The Web Conference 2021, Virtual Event / Ljubljana, Slovenia, April 19-23, 2021, Jure Leskovec, Marko Grobelnik, Marc Najork, Jie Tang, and Leila Zia (Eds.). ACM / IW3C2, 2568–2577. DOI: http://dx.doi.org/10.1145/3442381.3450134
- [26] Chenxi Liu, Barret Zoph, Jonathon Shlens, Wei Hua, Li-Jia Li, Li Fei-Fei, Alan Yuille, Jonathan Huang, and Kevin Murphy. 2017b. Progressive neural architecture search. arXiv preprint arXiv:1712.00559 (2017).
- [27] Hanxiao Liu, Karen Simonyan, Oriol Vinyals, Chrisantha Fernando, and Koray Kavukcuoglu. 2017a. Hierarchical representations for efficient architecture search. <u>arXiv preprint arXiv:1711.00436</u> (2017).
- [28] Dougal Maclaurin, David Duvenaud, and Ryan Adams. 2015. Gradient-based hyperparameter optimization through reversible learning. In International Conference on Machine Learning. 2113–2122.
- [29] Michalis Mountantonakis and Yannis Tzitzikas. 2017. How linked data can aid machine learning-based tasks. In International Conference on Theory and Practice of Digital Libraries. Springer, 155–168.
- [30] Oluwatobi O. Olabiyi, Prarthana Bhattarai, C. Bayan Bruss, and Zachary Kulis. 2020. DLGNet-Task: An End-to-end Neural Network Framework for Modeling Multi-turn Multi-domain Task-Oriented Dialogue. <u>CoRR</u> abs/2010.01693 (2020). https://arxiv.org/abs/2010.01693

- [31] Long Ouyang, Jeff Wu, Xu Jiang, Diogo Almeida, Carroll L. Wainwright, Pamela Mishkin, Chong Zhang, Sandhini Agarwal, Katarina Slama, Alex Ray, John Schulman, Jacob Hilton, Fraser Kelton, Luke Miller, Maddie Simens, Amanda Askell, Peter Welinder, Paul F. Christiano, Jan Leike, and Ryan Lowe. 2022. Training language models to follow instructions with human feedback. CoRR abs/2203.02155 (2022). DOI: http://dx.doi.org/10.48550/arXiv.2203.02155
- [32] F. Pedregosa, G. Varoquaux, A. Gramfort, V. Michel, B. Thirion, O. Grisel, M. Blondel, P. Prettenhofer, R. Weiss, V. Dubourg, J. Vanderplas, A. Passos, D. Cournapeau, M. Brucher, M. Perrot, and E. Duchesnay. 2011. Scikit-learn: Machine Learning in Python. Journal of Machine Learning Research 12 (2011), 2825–2830.
- [33] Baolin Peng, Michel Galley, Pengcheng He, Chris Brockett, Lars Liden, Elnaz Nouri, Zhou Yu, Bill Dolan, and Jianfeng Gao. 2022. GODEL: Large-Scale Pre-training for Goal-Directed Dialog. arXiv. (June 2022). https://www.microsoft. com/en-us/research/publication/godel-large-scale-pre-training-for-goal-directed-dialog/
- [34] Hieu Pham, Melody Y Guan, Barret Zoph, Quoc V Le, and Jeff Dean. 2018. Efficient Neural Architecture Search via Parameter Sharing. arXiv preprint arXiv:1802.03268 (2018).
- [35] Ella Rabinovich, Matan Vetzler, David Boaz, Vineet Kumar, Gaurav Pandey, and Ateret Anaby-Tavor. 2022. Gaining Insights into Unrecognized User Utterances in Task-Oriented Dialog Systems. (2022). http://arxiv.org/abs/2204.05158
- [36] Esteban Real, Alok Aggarwal, Yanping Huang, and Quoc V Le. 2018. Regularized evolution for image classifier architecture search. arXiv preprint arXiv:1802.01548 (2018).
- [37] Oscar J. Romero, Antian Wang, John Zimmerman, Aaron Steinfeld, and Anthony Tomasic. 2021. A Task-Oriented Dialogue Architecture via Transformer Neural Language Models and Symbolic Injection. In Proceedings of the 22nd Annual Meeting of the Special Interest Group on Discourse and Dialogue, SIGdial 2021, Singapore and Online, July <u>29-31, 2021</u>, Haizhou Li, Gina-Anne Levow, Zhou Yu, Chitralekha Gupta, Berrak Sisman, Siqi Cai, David Vandyke, Nina Dethlefs, Yan Wu, and Junyi Jessy Li (Eds.). Association for Computational Linguistics, 438–444. https:// aclanthology.org/2021.sigdial-1.46
- [38] Shubhra Kanti Karmaker Santu and Dongji Feng. 2023. TELeR: A General Taxonomy of LLM Prompts for Benchmarking Complex Tasks. (2023).
- [39] Souvika Sarkar, Biddut Sarker Bijoy, Syeda Jannatus Saba, Dongji Feng, Yash Mahajan, Mohammad Ruhul Amin, Sheikh Rabiul Islam, and Shubhra Kanti Karmaker. 2023. Ad-Hoc Monitoring of COVID-19 Global Research Trends for Well-Informed Policy Making. ACM Transactions on Intelligent Systems and Technology 14, 2 (2023), 1–28.
- [40] Souvika Sarkar, Dongji Feng, and Shubhra Kanti Karmaker Santu. 2022. Exploring Universal Sentence Encoders for Zero-shot Text Classification. In Proceedings of the 2nd Conference of the Asia-Pacific Chapter of the Association for Computational Linguistics and the 12th International Joint Conference on Natural Language Processing. 135–147.
- [41] Yongliang Shen, Kaitao Song, Xu Tan, Dongsheng Li, Weiming Lu, and Yueting Zhuang. 2023. HuggingGPT: Solving AI Tasks with ChatGPT and its Friends in HuggingFace. <u>CoRR</u> abs/2303.17580 (2023). DOI: http://dx.doi.org/10. 48550/arXiv.2303.17580
- [42] Jasper Snoek, Hugo Larochelle, and Ryan P Adams. 2012. Practical bayesian optimization of machine learning algorithms. In Advances in neural information processing systems. 2951–2959.
- [43] Thomas Swearingen, Will Drevo, Bennett Cyphers, Alfredo Cuesta-Infante, Arun Ross, and Kalyan Veeramachaneni. 2017. ATM: A distributed, collaborative, scalable system for automated machine learning. In <u>2017 IEEE International</u> Conference on Big Data (Big Data). IEEE, 151–162.
- [44] Kevin Swersky, Jasper Snoek, and Ryan P Adams. 2013. Multi-task bayesian optimization. In <u>Advances in neural</u> information processing systems. 2004–2012.
- [45] Chris Thornton, Frank Hutter, Holger H Hoos, and Kevin Leyton-Brown. 2013. Auto-WEKA: Combined selection and hyperparameter optimization of classification algorithms. In <u>Proceedings of the 19th ACM SIGKDD international</u> conference on Knowledge discovery and data mining. ACM, 847–855.
- [46] Hugo Touvron, Thibaut Lavril, Gautier Izacard, Xavier Martinet, Marie-Anne Lachaux, Timothée Lacroix, Baptiste Rozière, Naman Goyal, Eric Hambro, Faisal Azhar, Aurélien Rodriguez, Armand Joulin, Edouard Grave, and Guillaume Lample. 2023. LLaMA: Open and Efficient Foundation Language Models. <u>CoRR</u> abs/2302.13971 (2023). DOI: http://dx.doi.org/10.48550/arXiv.2302.13971
- [47] Suzanne van den Bosch. 2017. Automatic feature generation and selection in predictive analytics solutions. <u>Master's</u> thesis, Faculty of Science, Radboud University 3, 1 (2017), 3–1.
- [48] Mathilde Veron, Olivier Galibert, Guillaume Bernard, and Sophie Rosset. Attention Modulation for Zero-Shot Cross-Domain Dialogue State Tracking. In <u>Proceedings of the 3rd Workshop on Computational Approaches to Discourse</u> (2022-10). International Conference on Computational Linguistics, 86–91. https://aclanthology.org/2022.codi-1.11
- [49] Vladimir Vlasov, Johannes E. M. Mosig, and Alan Nichol. 2020. Dialogue Transformers. (2020).
- [50] Yexiang Wang, Yi Guo, and Siqi Zhu. 2020. Slot Attention with Value Normalization for Multi-Domain Dialogue State Tracking. In Proceedings of the 2020 Conference on Empirical Methods in Natural Language Processing, EMNLP 2020, Online, November 16-20, 2020, Bonnie Webber, Trevor Cohn, Yulan He, and Yang Liu (Eds.). Association for Computational Linguistics, 3019–3028. DOI: http://dx.doi.org/10.18653/v1/2020.emnlp-main.243

34

ChatGPT as your Personal Data Scientist

- [51] Yiren Wang, Dominic Seyler, Shubhra Kanti Karmaker Santu, and ChengXiang Zhai. 2017. A study of feature construction for text-based forecasting of time series variables. In <u>Proceedings of the 2017 ACM on Conference on</u> Information and Knowledge Management. 2347–2350.
- [52] Jason Williams. 2013. Multi-domain learning and generalization in dialog state tracking. In Proceedings of the SIGDIAL 2013 Conference, The 14th Annual Meeting of the Special Interest Group on Discourse and Dialogue, 22-24 August 2013, SUPELEC, Metz, France. The Association for Computer Linguistics, 433–441. https://aclanthology.org/W13-4068/
- [53] Ian H Witten and Eibe Frank. 2002. Data mining: practical machine learning tools and techniques with Java implementations. <u>Acm Sigmod Record</u> 31, 1 (2002), 76–77.
- [54] Qingyang Wu, Yichi Zhang, Yu Li, and Zhou Yu. 2021. Alternating Recurrent Dialog Model with Large-scale Pre-trained Language Models. In Proceedings of the 16th Conference of the European Chapter of the Association for Computational Linguistics: Main Volume, EACL 2021, Online, April 19 - 23, 2021, Paola Merlo, Jörg Tiedemann, and Reut Tsarfaty (Eds.). Association for Computational Linguistics, 1292–1301. DOI: http://dx.doi.org/10.18653/v1/2021.eacl-main.110
- [55] Jing Xu, Arthur Szlam, and Jason Weston. 2022. Beyond Goldfish Memory: Long-Term Open-Domain Conversation. In Proceedings of the 60th Annual Meeting of the Association for Computational Linguistics (Volume 1: Long Papers), <u>ACL 2022, Dublin, Ireland, May 22-27, 2022</u>, Smaranda Muresan, Preslav Nakov, and Aline Villavicencio (Eds.). Association for Computational Linguistics, 5180–5197. DOI: http://dx.doi.org/10.18653/v1/2022.acl-long.356
- [56] Lei Xu, Shubhra Kanti Karmaker Santu, and Kalyan Veeramachaneni. 2019. MLFriend: Interactive prediction task recommendation for event-driven time-series data. arXiv preprint arXiv:1906.12348 (2019).
- [57] Tom Young, Frank Xing, Vlad Pandelea, Jinjie Ni, and Erik Cambria. 2022. Fusing Task-Oriented and Open-Domain Dialogues in Conversational Agents. 36, 10 (2022), 11622–11629. DOI: http://dx.doi.org/10.1609/aaai.v36i10.21416 Number: 10.
- [58] Aohan Zeng, Xiao Liu, Zhengxiao Du, Zihan Wang, Hanyu Lai, Ming Ding, Zhuoyi Yang, Yifan Xu, Wendi Zheng, Xiao Xia, Weng Lam Tam, Zixuan Ma, Yufei Xue, Jidong Zhai, Wenguang Chen, Peng Zhang, Yuxiao Dong, and Jie Tang. 2022. GLM-130B: An Open Bilingual Pre-trained Model. <u>CoRR</u> abs/2210.02414 (2022). DOI:http://dx.doi.org/10.48550/arXiv.2210.02414
- [59] Hainan Zhang, Yanyan Lan, Liang Pang, Jiafeng Guo, and Xueqi Cheng. 2019. ReCoSa: Detecting the Relevant Contexts with Self-Attention for Multi-turn Dialogue Generation. In <u>Proceedings of the 57th Conference of the Association</u> for Computational Linguistics, ACL 2019, Florence, Italy, July 28- August 2, 2019, Volume 1: Long Papers, Anna Korhonen, David R. Traum, and Lluís Màrquez (Eds.). Association for Computational Linguistics, 3721–3730. DOI: http://dx.doi.org/10.18653/v1/p19-1362
- [60] Susan Zhang, Stephen Roller, Naman Goyal, Mikel Artetxe, Moya Chen, Shuohui Chen, Christopher Dewan, Mona T. Diab, Xian Li, Xi Victoria Lin, Todor Mihaylov, Myle Ott, Sam Shleifer, Kurt Shuster, Daniel Simig, Punit Singh Koura, Anjali Sridhar, Tianlu Wang, and Luke Zettlemoyer. 2022. OPT: Open Pre-trained Transformer Language Models. CoRR abs/2205.01068 (2022). DOI: http://dx.doi.org/10.48550/arXiv.2205.01068
- [61] Yizhe Zhang, Siqi Sun, Michel Galley, Yen-Chun Chen, Chris Brockett, Xiang Gao, Jianfeng Gao, Jingjing Liu, and Bill Dolan. 2020. DIALOGPT : Large-Scale Generative Pre-training for Conversational Response Generation. In Proceedings of the 58th Annual Meeting of the Association for Computational Linguistics: System Demonstrations, <u>ACL 2020, Online, July 5-10, 2020</u>, Asli Celikyilmaz and Tsung-Hsien Wen (Eds.). Association for Computational Linguistics, 270–278. DOI:http://dx.doi.org/10.18653/v1/2020.acl-demos.30
- [62] Barret Zoph and Quoc V Le. 2016. Neural architecture search with reinforcement learning. <u>arXiv preprint</u> <u>arXiv:1611.01578</u> (2016).
- [63] Barret Zoph, Vijay Vasudevan, Jonathon Shlens, and Quoc V Le. 2017. Learning transferable architectures for scalable image recognition. arXiv preprint arXiv:1707.07012 2, 6 (2017).