Chiral Josephson effect in double layers: the role of particle-hole duality

Klaus Ziegler

Institut für Physik, Universität Augsburg, D-86135 Augsburg, Germany

(Dated: January 31, 2023)

The Josephson effect of inter-layer s-wave pairing in a double layer of two chiral metals is considered. We employ the duality relation between electron-electron and electron-hole double layers to discuss the zero-energy eigenmodes at a domain wall and their coupling to the superfluid state. This is described in terms of the quasiparticle current and the supercurrent. It turns out that the degeneracy of the zero-energy eigenmodes is resolved by the coupling to the supercurrent. The duality relation between the electron-electron and electron-hole double layers leads to the same current distribution in both systems but to different zero-energy modes.

I. INTRODUCTION

One of the most fascinating observations in condensed matter physics is the pairing effect, leading to phenomena such as superconductivity and superfluidity. Although the pairing effect is of quantum nature, its theoretical description in terms of a macroscopic order parameter field is given by a classical (mean-field) theory. Excitations in the form of quasiparticles, on the other hand, are represented by the Bogoliubov de Gennes (BdG) equation that describes a quantum wave function [1]. A related interesting phenomenon is the Josephson effect [2] that originates in a coupling between the macroscopic superfluid or superconducting order parameter with the quasiparticle modes [3–8]. It has been discussed for different systems, including electron-hole bilayers [9, 10] and electron-hole double layers [11–13] and electron-hole double-bilayers [14, 15]. This effect has the potential for the development of new technologies. For instance, it has been used to create and manipulate qubits in quantum computational devices [16–18]. An important aspect of the quasiparticles is their sensitivity to the underlying spatial structure in terms of geometry and topology, in particular, for zero-energy modes. The interplay of the Josephson effect with the topological properties of the quasiparticle modes was recently discussed for an electron-electron double layer (EEDL) [19] and for an electron-hole double layer (EHDL) [13] separately. The purpose of the present paper is study the connection of these two systems through the particle-hole duality and how this affects the zero-energy eigenmodes, the coupling of these modes to the superfluid and the distribution of currents. This analysis might be useful for future studies of more complex, multi-band systems with electron-electron and electron-hole pairing.

II. MODEL: BOGOLIUBOV DE GENNES EQUATION/HAMILTONIAN

The EEDL and the EHDL are dual to each other [20]. In the following we discuss these two cases separately and compare the resulting Josephson currents in Sect. IV. Both systems are treated within a BCS-like mean-field approach. This leads to an order parameter Δ that characterizes the superconducting state of the EEDL and the superfluid state of the EHDL. Excitations in the form of quasiparticles are obtained form the corresponding BdG Hamiltonian, where the latter describes the quantum fluctuations about the mean-field approximation. In the following discussion we consider the inter-layer pairing but ignore the intra-layer pairing. This is a simplification which is plausible for a small distance of the layers and due to screening inside the layers but has been debated in the literature [21, 22]. Moreover, inter-layer tunneling is suppressed by a dielectric between the layers.

A. Chiral electron-electron double layer

The EEDL comprises two electronic layers with a positively charged extra layer. The latter can either be an external gate (as visualized in Fig. 1a) or is provided by the positive charges inside the metallic layers. In both cases the entire system preserves charge neutrality. The electrons in the two layers repel each other due to the Coulomb interaction. The geometric constraint enable the electrons at fixed density

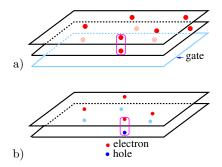


FIG. 1. An electron-electron double layer (a) and an electron-hole double layer (b) with inter-layer pairing due to Coulomb interaction, where the schematic gate in a) is positively charged and guarantees charge neutrality. Inter-layer tunneling is suppressed by a dielectric medium and inter-layer pairing requires a small distance of the layers to make the Coulomb interaction sufficiently strong.

to form inter-layer Cooper pairs. This is formally supported by the duality transformation to the EHDL, in which the electron-hole pairs are subject to an attractive Coulomb interaction. In other words, the formation of inter-layer electron-hole pairs in the EHDL [11] is transformed into to inter-layer electronelectron pairs by the duality transformation [20]. Then the related quasiparticles are described by the BdG Hamiltonian of two layers with opposite chiralities reads [19]

$$H_{\text{EEDL}} = \begin{pmatrix} h_1 \sigma_1 + h_2 \sigma_2 & \Delta \sigma_2 \\ \Delta \sigma_2 & h_1 \sigma_1 - h_2 \sigma_2 \end{pmatrix},\tag{1}$$

where σ_j are Pauli matrices, h_j are tight-binding hopping matrices and Δ is the pairing order parameter. For the subsequent discussion we assume a honeycomb lattice for the underlying spatial structure of the tight-binding model, such that the quasiparticle Hamiltonian describes graphene-like materials. Assuming translational invariance in y direction, the low-energy BdG Hamiltonian becomes with $h_1 \sim i\hbar v_F \partial_x$, $h_2 \sim \hbar v_F k_y$

$$H_{\text{EEDL}} \sim \begin{pmatrix} i\hbar v_F \partial_x \sigma_1 + \hbar v_F k_y \sigma_2 & \Delta(x) \sigma_2 \\ \Delta(x) \sigma_2 & i\hbar v_F \partial_x \sigma_1 - \hbar v_F k_y \sigma_2 \end{pmatrix},\tag{2}$$

where v_F is the Fermi velocity.

Now we consider a domain wall in y direction at x = 0, as sketched in Fig. 2a: $\Delta(x) = \operatorname{sgn}(x)|\Delta|$. The resulting eigenvalue problem can be solved. At zero energy there is an exceptional point for the Hamiltonian (2), where the four-fold degeneracy coalesces to a two-dimensional eigenspace with two independent zero-energy modes (cf. App. A):

$$\Psi_1 = \frac{1}{\mathcal{N}} \begin{pmatrix} 1\\0\\1\\0 \end{pmatrix} e^{-|\Delta||x|/\hbar v_F} , \quad \Psi_2 = \frac{1}{\mathcal{N}} \begin{pmatrix} 0\\1\\0\\-1 \end{pmatrix} e^{-|\Delta||x|/\hbar v_F}$$
(3)

with the normalization $\mathcal{N} = \sqrt{2v_F \hbar/|\Delta|}$. Any superposition of the two zero-energy modes $\Phi = a_1 \Psi_1 + a_2 \Psi_2$ with complex coefficients $a_j = |a_j| e^{i\varphi_j}$ (and normalization $|a_1|^2 + |a_2|^2 = 1$) is also a zero-energy mode. Thus, the zero-energy eigenmodes are complex in general and only real for a special choice of the coefficients. These two modes are expressed separately for the top and for the bottom layer as

$$\Phi_{\uparrow} = \begin{pmatrix} a_1 \\ a_2 \end{pmatrix} \frac{e^{-|\Delta||x|/\hbar v_F}}{\mathcal{N}} , \quad \Phi_{\downarrow} = \begin{pmatrix} a_1 \\ -a_2 \end{pmatrix} \frac{e^{-|\Delta||x|/\hbar v_F}}{\mathcal{N}}, \tag{4}$$

which will be used for the calculation of the Josephson currents in Sect. III.

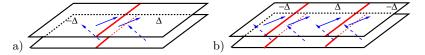


FIG. 2. Electronic double layer with domain walls, which is given by a sign jump of the pairing order parameter. The local currents (blue arrows) flow in the same (opposite) direction in the two layers parallel (perpendicular) to the domain wall.

B. Chiral electron-hole double layer

The BdG Hamiltonian of the EHDL reads [13]

$$H_{\rm EHDL} = \begin{pmatrix} h_1 \sigma_1 + h_2 \sigma_2 & \Delta \sigma_3 \\ \Delta^* \sigma_3 & h_1 \sigma_1 + h_2 \sigma_2 \end{pmatrix},\tag{5}$$

where the chirality of the two layers is the same now and the pairing order parameter appears with a Pauli matrix σ_3 . This means that there is a coupling between the same metallic bands of the two layers with opposite sign though. The BdG Hamiltonian is dual to the BdG Hamiltonian of the EEDL in Eq. (1), and the duality transformation reads

$$H_{\rm EHDL}(i\Delta) = V H_{\rm EEDL}(\Delta) V , \quad V = \begin{pmatrix} \sigma_0 & 0 \\ 0 & \sigma_1 \end{pmatrix}, \tag{6}$$

where the order parameter aquires a global imaginary unit. This implies for the eigenvalue equation $H_{\text{EEDL}}(\Delta)\Psi_E = E\Psi_E$

$$H_{\rm EHDL}(i\Delta)V\Psi_E = VH_{\rm EEDL}(\Delta)VV\Psi_E = EV\Psi_E,\tag{7}$$

i.e., $V\Psi_E$ is eigenmode of $H_{\text{EHDL}}(\Delta)$ with eigenvalue E. Thus, the spectrum is invariant under the duality transformation, whereas the zero-energy eigenmodes are not. In particular, from Eq. (3) for the domain wall $\Delta(x) = i \operatorname{sgn}(x) |\Delta|$ an exceptional point at zero energy and a two-dimensional eigenspace of zero-energy modes

$$V\Psi_1 = \frac{1}{\mathcal{N}} \begin{pmatrix} 1\\0\\0\\1 \end{pmatrix} e^{-|\Delta||x|/\hbar v_F} , \quad V\Psi_2 = \frac{1}{\mathcal{N}} \begin{pmatrix} 0\\1\\-1\\0 \end{pmatrix} e^{-|\Delta||x|/\hbar v_F}.$$
(8)

From these modes we can construct again the zero-energy modes of the individual layers as

$$V\Phi = \begin{pmatrix} \Phi_{\uparrow}' \\ \Phi_{\downarrow}' \end{pmatrix} \quad \text{with} \quad \Phi_{\uparrow}' = \begin{pmatrix} a_1 \\ a_2 \end{pmatrix} \frac{e^{-|\Delta||x|/\hbar v_F}}{\mathcal{N}} , \quad \Phi_{\downarrow}' = \begin{pmatrix} -a_2 \\ a_1 \end{pmatrix} \frac{e^{-|\Delta||x|/\hbar v_F}}{\mathcal{N}}. \tag{9}$$

III. JOSEPHSON CURRENTS

With the help of the BdG equation we derive the continuity equation for the two layers separately as [3]

$$\partial_t \Phi_{\sigma} \cdot \Phi_{\sigma} + \partial_x I_{x\sigma} = 0 \quad (\sigma = \uparrow, \downarrow), \tag{10}$$

where the total current $I = j + j^s$ is the sum of the quasiparticle current j and the supercurrent j^s . For the y component we have $\partial_y I_{y\sigma} = 0$ due to the uniform mode in the y direction. The quasiparticle current operator of a BdG Hamiltonian H_{BdG} reads $j_x = \frac{i}{\hbar}[H_{BdG}, x]$.

The BdG equation of the EEDL yields for the continuity equation (10) in the top layer

$$\partial_t \Phi_{\uparrow} \cdot \Phi_{\uparrow} + \partial_x j_{x\uparrow} = i \frac{\Delta}{\hbar} \Psi_{\downarrow}^* \sigma_2 \Psi_{\uparrow} - i \frac{\Delta^*}{\hbar} \Psi_{\uparrow}^* \sigma_2 \Psi_{\downarrow} = 2 \operatorname{sgn}(x) \frac{|\Delta|^2}{v_F \hbar^2} Re(a_1 a_2^*) e^{-2|\Delta||x|/\hbar v_F}$$
(11)

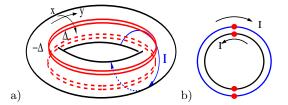


FIG. 3. After gluing both layers in Fig. 2b) individually, we obtain a double torus with a cross-section visualized in b), where each torus has two domain walls. Then the currents wind along the two domain walls clockwise and counterclockwise around each torus, respectively.

and in the bottom layer

$$\partial_t \Phi_{\downarrow} \cdot \Phi_{\downarrow} + \partial_x j_{x\downarrow} = i \frac{\Delta^*}{\hbar} \Psi_{\uparrow}^* \sigma_2 \Psi_{\downarrow} - i \frac{\Delta}{\hbar} \Psi_{\downarrow}^* \sigma_2 \Psi_{\uparrow} = -2 \operatorname{sgn}(x) \frac{|\Delta|^2}{v_F \hbar^2} Re(a_1 a_2^*) e^{-2|\Delta||x|/\hbar v_F}.$$
(12)

The expressions on the right-hand side of the equations are equal up to a minus sign. The quasiparticle currents $j_{x\uparrow}$, $j_{x\downarrow}$ are directly calculated from the commutator $j_x = \frac{i}{\hbar}[H_{\text{EEDL}}, x]$, which gives

$$j_{x\uparrow} = -j_{x\downarrow} = -\frac{|\Delta|}{\hbar} Re(a_1 a_2^*) e^{-2|\Delta||x|/\hbar v_F},$$
(13)

such that we obtain from the continuity equations after integration along the x direction the x-components of the supercurrents as

$$j_{x\uparrow,\downarrow}^s(x) = \mp \frac{|\Delta|}{\hbar} Re(a_1 a_2^*) (1 - e^{-2|\Delta||x|/\hbar v_F}).$$

$$\tag{14}$$

The supercurrent component $j^s_{x\uparrow,\downarrow}(x)$ vanishes at the domain wall x = 0 and becomes $\mp \frac{|\Delta|}{\hbar} Re(a_1 a_2^*)$ for $|x| \gg \hbar v_F / |\Delta|$. Finally, from $j_y = \frac{i}{\hbar} [H_{\text{EEDL}}, y]$ we get the y-components of the quasiparticle currents

$$j_{y\uparrow} = j_{y\downarrow} = -v_F \Phi_{\downarrow} \cdot \sigma_2 \Phi_{\downarrow} = -\frac{|\Delta|}{\hbar} Im(a_1 a_2^*) e^{-2|\Delta||x|/\hbar v_F}.$$
(15)

The corresponding continuity equation of the EHDL reads for the top layer [13]

$$\partial_t \Phi_{\uparrow} \cdot \Phi_{\uparrow} + \partial_x j_{x\uparrow} = i \frac{\Delta}{\hbar} \Psi_{\downarrow}^* \sigma_3 \Psi_{\uparrow} - i \frac{\Delta^*}{\hbar} \Psi_{\uparrow}^* \sigma_3 \Psi_{\downarrow} = 2 \operatorname{sgn}(x) \frac{|\Delta|^2}{v_F \hbar^2} Re(a_1 a_2^*) e^{-2|\Delta||x|/\hbar v_F}$$
(16)

and for the bottom layer

$$\partial_t \Phi_{\downarrow} \cdot \Phi_{\downarrow} + \partial_x j_{x\downarrow} = i \frac{\Delta^*}{\hbar} \Psi_{\uparrow}^* \sigma_3 \Psi_{\downarrow} - i \frac{\Delta}{\hbar} \Psi_{\downarrow}^* \sigma_3 \Psi_{\uparrow} = -2 \mathrm{sgn}(x) \frac{|\Delta|^2}{v_F \hbar^2} Re(a_1 a_2^*) e^{-2|\Delta||x|/\hbar v_F}, \qquad (17)$$

since $i(\Delta - \Delta^*) = -2sgn(x)|\Delta|$. Together with the commutators $j_x = \frac{i}{\hbar}[H_{\text{EHDL}}, x]$ and $j_y = \frac{i}{\hbar}[H_{\text{EHDL}}, y]$ we obtain for the current components of the EHDL the same expression as given in Eqs. (13) - (15). This agreement of the currents is a consequence of the duality relation between the EEDL and the EHDL.

IV. DISCUSSION AND CONCLUSIONS

The main result of our calculation is the relation between the supercurrent and the zero-energy eigenmodes, where the latter are characterized by the complex coefficients a_1 and a_2 in Eqs. (4) and (9), respectively. This relation reads for the supercurrent away from the domain wall as

$$j_{x,\uparrow\downarrow}^{s} \sim \mp \frac{|\Delta|}{\hbar} Re(a_1 a_2^*) = \mp \frac{|\Delta||a_1 a_2|}{\hbar} \cos(\varphi_1 - \varphi_2) \quad (|x| \gg \hbar v_F / |\Delta|)$$
(18)

$$\alpha = \arctan(j_{y\uparrow}/j_{x\uparrow}) = \frac{\pi}{2} - \varphi_2 + \varphi_1.$$
(19)

Thus, the relative phase of the eigenmode coefficients can be tuned by the angle α .

The BdG Hamiltonians H_{EDDL} and H_{EHDL} lead to similar results. In particular, the Josephson currents are the same for both cases, whereas the zero-energy quasiparticle modes are different. The origin of this similarity is the duality relation (6), (7) of the two Hamiltonians and their eigenmodes. Moreover, both Hamiltonians get a sign change under the following transformation

$$H_{\text{EEDL}} \to T H_{\text{EEDL}} T = -H_{\text{EEDL}} , \quad T = \begin{pmatrix} \sigma_3 & 0 \\ 0 & \sigma_3 \end{pmatrix},$$
 (20)

and

$$H_{\rm EHDL} \to T' H_{\rm EHDL} T' = -H_{\rm EHDL} , \quad T' = V T V = \begin{pmatrix} \sigma_3 & 0 \\ 0 & -\sigma_3 \end{pmatrix},$$
 (21)

which reflects the chirality and the fact that their chiralities are not identical.

All these results indicate that a domain wall or an edge affects the current distribution in the system. Thus, for the general case we must take into account all edges and domain walls, where the order parameter changes. On the other hand, we can avoid edges by choosing proper boundary conditions. In y direction we have already assumed periodic boundary conditions to create a uniform mode in this direction. Assuming two domain walls (cf. Fig. 2b)) and periodic boundary conditions in x direction for both layers individually, the resulting system is a double torus, which has no edges except for the domain walls, as visualized in Fig. 3. Then the coefficients a_1 , a_2 are fixed by the matching condition of the supercurrents in the regions between the domain walls.

While these considerations give us an idea about the role of the Josephson effect in chiral double layers, a complete description requires a solution of the entire microscopic model through a self-consistent approach. Then the supercurrent is induced by an external current or external field, which is represented by a vector potential in the BdG Hamiltonian. This external field also affects the order parameter field Δ . In particular, the creation and measurement of currents in the EHDL was discussed in Ref. [23].

Appendix A: Coalescent eigenmodes

For the eigenmodes of the BdG Hamiltonian H_{EEDL} we make the ansatz $\Psi(x) = \psi e^{-bx}$, where ψ is a four-component spinor and b depends on x. This gives for $k_y = 0$ with $\bar{b} = v_F \hbar b$ the four-dimensional eigenvalue equation

$$H_{\rm EEDL}\psi = \begin{pmatrix} 0 & -i\bar{b} & 0 & -i\Delta \\ -i\bar{b} & 0 & i\Delta & 0 \\ 0 & -i\Delta & 0 & -i\bar{b} \\ i\Delta & 0 & -i\bar{b} & 0 \end{pmatrix}\psi = E\psi, \tag{A1}$$

which has the eigenvalue $E_{-} = -\sqrt{|\Delta|^2 - \bar{b}^2}$ with the pair of eigenspinors

$$\psi_{1-} = \begin{pmatrix} 1 \\ 0 \\ \frac{\bar{b}/\Delta}{-i\sqrt{|\Delta|^2 - \bar{b}^2}/\Delta} \end{pmatrix}, \quad \psi_{2-} = \begin{pmatrix} 0 \\ 1 \\ i\sqrt{|\Delta|^2 - \bar{b}^2}/\Delta \\ -\bar{b}/\Delta \end{pmatrix}$$
(A2)

and the eigenvalue $E_+=\sqrt{|\Delta|^2-\bar{b}^2}$ with the pair of eigenspinors

$$\psi_{1+} = \begin{pmatrix} 1 \\ 0 \\ \bar{b}/\Delta \\ i\sqrt{|\Delta|^2 - \bar{b}^2}/\Delta \end{pmatrix}, \quad \psi_{2+} = \begin{pmatrix} 0 \\ 1 \\ -i\sqrt{|\Delta|^2 - \bar{b}^2}/\Delta \\ -\bar{b}/\Delta \end{pmatrix}.$$
 (A3)

This indicates a two-fold degeneracy of the eigenvalues E_{\pm} , respectively. The limit $\bar{b} \to \Delta$ yields E = 0and the pairwise coalescent eigenspinors as

$$\psi_{1-} \to \psi_{1+} \to \begin{pmatrix} 1\\0\\1\\0 \end{pmatrix}, \quad \psi_{2-} \to \psi_{2+} \to \begin{pmatrix} 0\\1\\0\\-1 \end{pmatrix}.$$
(A4)

Thus, the eigenspace at E = 0 has only two dimensions, which represents an exceptional point [24]. This effect is known for solutions of the BdG Hamiltonian with point- and line defects [25].

- [1] I. Sigal, Differential equations of quantum mechanics, Quart. Appl. Math. 80, 451 (2022).
- [2] B. Josephson, Possible new effects in superconductive tunnelling, Physics Letters 1, 251 (1962).
- [3] G. E. Blonder, M. Tinkham, and T. M. Klapwijk, Transition from metallic to tunneling regimes in superconducting microconstrictions: Excess current, charge imbalance, and supercurrent conversion, Phys. Rev. B 25, 4515 (1982).
- [4] A. Furusaki and M. Tsukada, A unified theory of clean josephson junctions, Physica B: Condensed Matter 165-166, 967 (1990), IT-19.
- [5] C. W. J. Beenakker and H. van Houten, Josephson current through a superconducting quantum point contact shorter than the coherence length, Phys. Rev. Lett. 66, 3056 (1991).
- [6] Y. Asano, Y. Tanaka, M. Sigrist, and S. Kashiwaya, Josephson current in s-wave-superconductor/sr₂ruo₄ junctions, Phys. Rev. B 67, 184505 (2003).
- [7] A. Spuntarelli, P. Pieri, and G. Strinati, Solution of the bogoliubov–de gennes equations at zero temperature throughout the bcs–bcc crossover: Josephson and related effects, Physics Reports **488**, 111 (2010).
- [8] J. A. Sauls, Andreev bound states and their signatures, Philosophical Transactions of the Royal Society of London Series A 376, 20180140 (2018), 1805.11069 [cond-mat.supr-con].
- [9] A. V. Balatsky, Y. N. Joglekar, and P. B. Littlewood, Dipolar superfluidity in electron-hole bilayer systems, Phys. Rev. Lett. 93, 266801 (2004).
- [10] F. Pascucci, S. Conti, D. Neilson, J. Tempere, and A. Perali, Josephson effect as a signature of electron-hole superfluidity in bilayers of van der waals heterostructures, Phys. Rev. B 106, L220503 (2022).
- [11] Y. E. Lozovik and V. I. Yudson, A new mechanism for superconductivity: pairing between spatially separated electrons and holes, Soviet Journal of Experimental and Theoretical Physics 44, 389 (1976).
- [12] C. Zhang and G. Jin, Thermal transport through an exciton-condensate josephson junction based on graphene double layers, Applied Physics Letters 103, 202111 (2013), https://doi.org/10.1063/1.4831671.
- [13] K. Ziegler, Josephson effect in excitonic chiral double layers (2022), arXiv:2212.11161.
- [14] A. Perali, D. Neilson, and A. R. Hamilton, High-temperature superfluidity in double-bilayer graphene, Phys. Rev. Lett. 110, 146803 (2013).
- [15] J. I. A. Li, T. Taniguchi, K. Watanabe, J. Hone, and C. R. Dean, Excitonic superfluid phase in double bilayer graphene, Nature Physics 13, 751 (2017), arXiv:1608.05846 [cond-mat.mes-hall].
- [16] Y. Makhlin, G. Schön, and A. Shnirman, Quantum-state engineering with josephson-junction devices, Rev. Mod. Phys. 73, 357 (2001).
- [17] A. F. Kockum and F. Nori, Quantum bits with josephson junctions, in *Fundamentals and Frontiers of the Josephson Effect*, edited by F. Tafuri (Springer International Publishing, Cham, 2019) pp. 703–741.
- [18] A. Mizel, Theory of superconducting qubits beyond the lumped element approximation (2022), arXiv:2211.10852.
- [19] K. Ziegler, A. Sinner, and Y. E. Lozovik, Anomalous josephson effect of s-wave pairing states in chiral double layers, Phys. Rev. Lett. 128, 157001 (2022).
- [20] A. Sinner, Y. E. Lozovik, and K. Ziegler, Pairing transition in a double layer with interlayer Coulomb repulsion, Physical Review Research 2, 033085 (2020), arXiv:1912.13257 [cond-mat.supr-con].
- [21] S. H. Liu and R. A. Klemm, Intralayer versus interlayer pairing in the copper oxide superconductors: The three- and four-layer problems, Phys. Rev. B 45, 415 (1992).
- [22] M. Zimmerman, R. Rapaport, and S. Gazit, Collective interlayer pairing and pair superfluidity in vertically stacked layers of dipolar excitons, Proceedings of the National Academy of Sciences 119, e2205845119 (2022), https://www.pnas.org/doi/pdf/10.1073/pnas.2205845119.
- [23] J.-J. Su and A. H. MacDonald, How to make a bilayer exciton condensate flow, Nature Physics 4, 799 (2008).
- [24] T. Kato, Perturbation theory for linear operators; 2nd ed., Grundlehren der mathematischen Wissenschaften A Series of Comprehensive Studies in Mathematics (Springer, Berlin, 1976).
- [25] I. Mandal, Exceptional points for chiral majorana fermions in arbitrary dimensions, EPL (Europhysics Letters) 110, 67005 (2015).