# LatentSwap3D: Semantic Edits on 3D Image GANs

Enis Simsar<sup>†,1,2</sup>Alessio Tonioni<sup>3</sup>Evin Pınar Örnek<sup>2</sup><sup>1</sup>ETH Zürich - DALAB<sup>2</sup>Technical University of Munich

Federico Tombari<sup>2,3</sup> <sup>3</sup>Google Switzerland

#### Abstract

3D GANs have the ability to generate latent codes for entire 3D volumes rather than only 2D images. These models offer desirable features like high-quality geometry and multi-view consistency, but, unlike their 2D counterparts, complex semantic image editing tasks for 3D GANs have only been partially explored. To address this problem, we propose LatentSwap3D, a semantic edit approach based on latent space discovery that can be used with any offthe-shelf 3D or 2D GAN model and on any dataset. LatentSwap3D relies on identifying the latent code dimensions corresponding to specific attributes by feature ranking using a random forest classifier. It then performs the edit by swapping the selected dimensions of the image being edited with the ones from an automatically selected reference image. Compared to other latent space control-based edit methods, which were mainly designed for 2D GANs, our method on 3D GANs provides remarkably consistent semantic edits in a disentangled manner and outperforms others both qualitatively and quantitatively. We show results on seven 3D GANs ( $\pi$ -GAN, GIRAFFE, StyleSDF, MVCGAN, EG3D, StyleNeRF, and VolumeGAN) and on five datasets (FFHQ, AFHQ, Cats, MetFaces, and CompCars).

# 1. Introduction

3D Generative Adversarial Networks (3D GANs) have broad applications in fields like computer graphics and augmented and virtual reality (AR/VR) thanks to their ability to synthesize photorealistic images with explicit camera pose control. 3D GANs could provide greater control over the subject to be edited by ensuring multi-view consistency when combined with semantic attribute editing. Such capabilities empower various applications ranging from realistic virtual try-on, and virtual product placement in movies or video games, to architectural design. For instance, they can enable *changing hair color*, *wearing eyeglasses*, and *smiling* in the case of face generation or *changing fur color and/or breed type* in the context of animal generation.




Figure 1. Our method (LatentSwap3D) inverts a given image in the latent space of a pre-trained MVCGAN [88] on FFHQ [28] while enabling novel view synthesis. Rows two and three show a comparison on attribute editing (*e.g.*, smiling) between StyleFlow [2] and ours on a real face.

Existing image editing methods have primarily focused on 2D GANs, and they provide robust control over attributes by manipulating latent spaces [26, 48, 61, 62, 84]. However, current editing methods for 3D GANs are: limited to editing pose, expression, and illumination [17, 39, 42, 70-73], require training of the generator from scratch [10, 15, 17, 27, 34, 42, 64, 68, 69, 71] or require additional semantic segmentation maps as conditioning [10, 15, 27, 68, 69]. Therefore, exploring and controlling semantic attributes on latent spaces of any pre-trained 3D GANs for attribute editing without the need to re-train or fine-tune the generator remains an open research question. Although 2D editing methods may be effective for certain 3D GANs that inherit the latent space of StyleGAN, noticeably EG3D[8], they often lead to undesirable artifacts for other 3D GANs as shown in Fig. 1. We argue that semantic attribute editing should perform as effectively on any 3D GAN model even if it does not inherit StyleGAN latent space (e.g., GRAF, GIRAFFE,  $\pi$ -GAN, MVCGAN, StyleSDF, and VolumeGAN) [7, 45, 46, 58, 79, 88].

<sup>&</sup>lt;sup>†</sup>Conducted this research as part of studies at TUM.

This work proposes a method to achieve multi-view consistent attribute editing on *any* pre-trained 3D GAN, *i.e.*, whether or not inheriting StyleGAN-based latent spaces. Our approach first explores 3D GANs' latent spaces. Then, it identifies latent dimensions that strongly correlate with the desired attribute. Finally, it performs edits by swapping the identified codes with the corresponding codes from the automatically selected reference subject already possessing the desired attribute. Unlike linear operations or predicting the edited latent codes, our proposed swapping method ensures that the edited latent codes remain within the range of valid values expected by the generative model.

Like their 2D counterparts, 3D GANs expose various latent spaces that control image generation. Therefore, as a preliminary step to enable attribute edits, we find the most suitable latent space by measuring disentanglement, completeness, and informativeness (DCI) metrics, as proposed in [18] and firstly used in [76] to assess the quality of latent spaces of generative models. To identify which dimensions in the latent space control the presence or absence of a specific attribute, we employ a method that involves training a random forest [5] with latent codes to perform regression for the presence or absence of the desired attribute. The learned random forest provides a ranking of each feature based on its influence on the output label, allowing us to determine which dimension(s) have greater control over the specific edit. Having identified the relevant dimensions, the method performs the desired transformation by swapping the top-K most essential dimensions with the corresponding dimensions from a reference image that exhibits the desired attribute. This explains why our method is dubbed LatentSwap3D. After showing how the number K of swapped dimensions controls the intensity of the transformation, we propose a method to automatically tune K on a per-sample basis to apply the edit without excessively altering the input image, e.g., preserving the identity of the face. The project page can be found at https://enisimsar.github.io/latentswap3d/. Our contributions can be summarized as follows:

- We explore 3D GAN latent spaces to determine their ability to encode semantic attributes in terms of disentanglement, completeness, and informativeness (DCI).
- We propose LatentSwap3D enabling attribute editing tasks for *any pre-trained* 2D or 3D generative model *without the need to re-train or fine-tune the generators*. LatentSwap3D achieves state-of-the-art semantic attribute editing results in terms of *semantic correctness* by preserving identity.
- We first show results for attribute editing of generated images from random seeds of the 3D generators, then we broaden the capabilities of LatentSwap3D to edit the attributes of real images by applying a vanilla GAN inversion or off-the-shelf GAN inversion methods.

We test our method by applying the most popular and state-of-the-art generators:  $\pi$ -GAN [7], MVCGAN [88], EG3D [8], StyleSDF [46], GIRAFFE [45], StyleNeRF [20], VolumeGAN [79], and StyleGAN2 [28], trained on five public datasets: FFHQ [28], CelebA [40], AFHQ [11], CompCars [81], and MetFaces [29]. The main paper focuses on the editing results for  $\pi$ -GAN, MVCGAN and EG3D in the FFHQ, CelebA and AFHQ datasets.

#### 2. Related Work

**Image editing in GANs.** StyleGAN generators [28, 30, 31] are widely used to generate high-quality images by converting a random noise vector into a latent code that can encode semantically meaningful attributes [65, 76]. Image editing can then be implemented as manipulations of those latent codes, either supervised [2, 19, 24, 62, 63] or unsupervised [48, 61, 75, 84]. Supervised methods are based on annotated labels or pre-trained attribute classifiers to predict the presence of semantic attributes. InterFaceGAN [62] learns hyperplanes in latent space, whereas StyleFlow [2] employs conditional normalizing flows. Unsupervised approaches, instead, do not require pre-trained classifiers or labels. Semantic Factorization (SeFa) [61] finds semantic directions by retrieving eigenvectors from a projection matrix by singular value decomposition, while LatentCLR [84] uses a contrastive learning-based method to learn directions. Such editing methods are developed primarily for Style-GAN, which has special linearly editable latent spaces [76]. However, many 3D GANs [7, 45, 46, 79, 88] use a nonlinear style integration unit [52], making direct 2D editing methods ineffective and causing unwanted effects such as identity change, degenerate facial attributes, and entangled edits. In this work, we propose a generalizable semantic editing method that can be used with any 3D or 2D GAN.

3D GANs. Recent advancements in combining NeRF with GAN have led to the development of 3D GANs [7, 20, 47, 58, 78, 88] that allow explicit control over the pose of the object being generated. There are two trends for the 3D GAN architectures: (i) one-staged: use pure volumetric rendering in the generator and (ii) two-staged: use a combination of low-resolution volumetric rendering and 2D GANs to increase the output resolution. GRAF [58] and  $\pi$ -GAN [7] are one-stage generators that provide 3D-aware image and geometry generation using an implicit neural rendering but cannot afford high resolution while training. Two-stage generators [8, 20, 45, 46, 88], include StyleNeRF [20] and MVCGAN [88], which use NeRF-based 3D renderers, and StyleSDF [46], which employs Signed Distance Fields (SDF)-based 3D renderers as the first stage. Additionally, EG3D [8] introduces a hybrid explicit and implicit 3D representation through a tri-plane. Our work proposes an edit method that can be used with any of these models off-the-shelf without additional GAN training.

**3D** appearance & shape edits. Existing research on attribute editing methods for 3D shapes and appearances focuses mainly on learning an edit during the training phase. 3D face generation methods [34-36, 39, 42, 64, 71, 72, 85] often enable explicit control over attributes. However, some of those methods [17, 39, 42, 70-73] are limited to editing only pose, expression, and illumination, while others [34, 64, 85] use a set of predefined labels or losses during the training process, limiting controllability during generation. One of them, CONFIG [34], is trained on real and synthetic data with predefined attributes from scratch to enable semantic editing. Alternatively, [10, 15, 27, 68, 69] propose 3D generators that enable portrait image editing by utilizing semantic maps. However, they also require retraining of the generators from scratch. [37] showed highquality and disentangled edits, such as gender, and age, using StyleFlow [2] on pre-trained EG3D [8]. However, we will show how StyleFlow underperforms for other attributes and on other 3D GANs. Most of the methods above have a restricted focus, as they can only manipulate the attributes of portrait images and cannot be applied to other datasets [11, 81, 87]. Furthermore, these methods are not architecture agnostic and apply attribute editing as one of the tasks optimized during the training phase [34, 64]. Our method instead enables attribute editing on any generator without requiring GAN training and on any dataset, such as human faces, animals, or cars, as we show in experiments.

**Image inversion for generative models.** Editing on real images is possible by obtaining the latent code for an input image by *GAN inversion*. There are different inversion approaches, from learning-based by using encoder networks [51, 55, 74] to optimization-based [1, 90] or hybrid [3, 89]. Several 3D-GAN inversion methods have recently been proposed, including optimization-based [7, 80, 83] and learning-based methods [6, 33, 54]. We also incorporate image inversion with LatentSwap3D for real image edits.

## 3. LatentSwap3D

#### 3.1. Overview

We aim to build a generator-agnostic method for *any pre-trained* 3D GAN *without re-training or fine-tuning*. LatentSwap3D consists of two main components. The first one identifies essential features in the latent space of a 3D GAN that controls the desired attribute through a random forest algorithm. Then, the target attribute is applied in an identity-preserving manner through a feature-swapping approach, see Fig. 2 for an overview of the two components.

#### 3.2. Background

Neural radiance fields (NeRFs) are represented as a set of multilayer perceptrons (MLPs), taking as input a 3D coordinate (x, y, z), and camera azimuth and elevation angles ( $\phi$ ,  $\theta$ ). The output is a spatially varying density and a viewpoint-dependent color. Finally, an image is rendered by sampling rays from the camera location towards the image plane and evaluating the related radiance values [43].

3D GANs are built on top of the exact volumetric rendering and aim to learn to generate NeRF-like volumes from a sampled latent noise vector by training only on unlabeled 2D images. While for 2D GANs, such as StyleGAN[30], the generation is controlled by Adaptive Instance normalization (AdaIN) [25], for a popular family of 3D-GANs, *e.g.*,  $\pi$ -GAN or MVCGAN, it is controlled by feature-wise linear modulation (FiLM) [52] which learns functions fand h which output  $\gamma_{i,c}$  and  $\beta_{i,c}$  as a function of input  $x_i$ ,  $\gamma_{i,c} = f_c(x_i)$  and  $\beta_{i,c} = h_c(x_i)$  where  $\gamma_{i,c}$  and  $\beta_{i,c}$  modulate a neural network's activations  $F_{i,c}$  of  $i^{th}$  input's  $c^{th}$ feature map, via a feature-wise affine transformation:

$$FiLM(\mathbf{F}_{i,c}|\gamma_{i,c},\beta_{i,c}) = \gamma_{i,c}\mathbf{F}_{i,c} + \beta_{i,c}.$$
 (1)

*f* and *h* can be arbitrary functions such as neural networks. In this family of generators,  $x_i$  is the position in space to render, and  $\gamma_{i,c}$  and  $\beta_{i,c}$  are obtained starting from an input latent code *z* and fed into a mapping network to guide image generation through SIREN [66] based FiLM layers:

$$\phi_{i,c}(x_i) = \sin(FiLM(\mathbf{F}_{i,c}|\gamma_{i,c},\beta_{i,c})). \tag{2}$$

A notable exception to this sinusoidal modulation paradigm is represented by EG3D [8], which inherits the network structure and modulation style of the StyleGAN family [30] of generative models to generate three planes of features whose inner product defines the volume used for rendering.

For both families, the underlying idea of having a mapping network re-parametrizing the conditioning vector from a random multivariate normal distribution to a modula*tion/style space* is shared. However, for models like  $\pi$ -GAN and MVCGAN, the use of sine activation functions makes the latent space periodic and, therefore, more challenging to control compared to models based on AdaIn layers (e.g., StyleGAN or EG3D). For instance,  $\beta_{i,c}$  is the phase shift of a sine function and, according to Eq. 2, will give the same output for every  $\beta_{i,c} + 2k * \pi$  with  $k \in \mathbb{Z}$ . While  $\gamma_{i,c}$ controls the frequency of the sine function and affects the periodicity of the output. In practice, linear increases or decreases of  $(\beta_{i,c}, \gamma_{i,c})$  might result in the opposite effect on the output of the sinusoidal activation. This causes some of the method proposals for the latent space of GANs based on AdaIN layers to fail, as shown in Sec. 4. Furthermore, all 3D GANs include several latent spaces, therefore, we need to identify the most suited one for attribute editing.

#### 3.3. Identifying Relevant Latent Dimensions

The core idea of LatentSwap3D lies in using a feature ranking algorithm to determine the importance of features for a

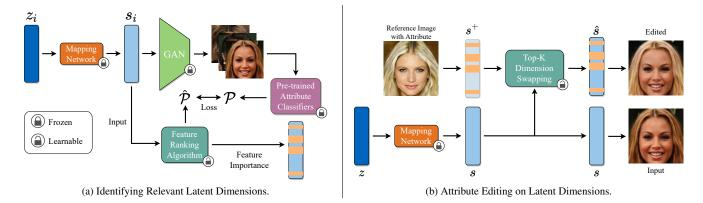


Figure 2. (a) We propose to train a random forest regressor taking latent codes  $s_i$  to predict the presence/absence of a desired attribute. We use the trained forest to rank the importance of dimensions of  $s_i$  concerning the desired attribute. (b) Given the latent code s of an image, first we find the closest latent code in the support set exhibiting the desired attribute (*e.g.*,  $s^+$  to increase *blondeness*), then we swap the top K dimensions related to the attribute to generate an edited latent code  $\hat{s}$  that can be decoded in an edited image.

given attribute. In particular, for all experiments, we rely on a random forest [5] due to its explainability. An overview of the process is summarized in Fig. 2a. To find relevant dimensions in the latent space of a 3D GAN, we start by generating a set of images from randomly sampled latent codes  $z_i$  and corresponding mapped codes  $s_i$ . Then, we assign an attribute score  $\mathcal{P}$  for each image in the generated set using pre-trained image attribute classifiers. The scores correspond to the presence/absence of a particular attribute in the generated images. Using these scores, we train a random forest classifier to predict the presence of an attribute from the latent codes of the generator. Since random forests are very effective models for ranking feature importance, we can explicitly identify the dimensions of the latent code that correspond to desired attributes. In practice, we use the occurrence with which a forest decision node selects the input dimensions to rank the relevance of each dimension regarding the presence of a specific attribute [13].

#### 3.4. Attribute Editing on Latent Dimensions

The existing 2D GAN editing methods perform semantic editing on latent spaces by applying algebraic operations. However, this is not applicable to 3D GANs that utilize periodic activation functions during the style integration process, such as  $\pi$ -GAN and MVCGAN, as discussed in Sec. 3.2, which is parameterized by a frequency and phase shift. Inspired by the style mixing method proposed in StyleGAN, we realize image editing by swapping dimensions between reference and target latent codes. While style mixing swaps entire blocks of latent codes, we automatically identify the target code and use the ranking identified in Sec. 3.3 to precisely swap only a small subset of dimensions. Thanks to this targeted swap, we achieve edits that do not alter the identity of the original image.

We demonstrate the attribute editing process in Fig. 2b. After determining the ranking of latent dimensions for a given attribute with the random forest, LatentSwap3D replaces the top-K features of the latent code of an image being manipulated (s) with those of an image (s<sup>+</sup>) taken from the support set used to train the random forest and exhibiting the desired attribute. The output latent codes ( $\hat{s}$ ) generate the edited image with the desired attribute. In particular, we pick a reference image whose attribute score is the lowest/highest for the desired attribute to remove/add the corresponding transformation to the manipulated image.

The parameter K should be carefully chosen for each transformation to preserve the identity of the generated image after attribute editing. We use the identity loss  $\mathcal{L}_{ID}$  presented in Encoder4Editing [74] to automatically tune the parameter K on a per-sample basis. This loss calculates the cosine similarity between the feature embedding of the original image and that of the edited image. For example, in the face domain, we compute  $\mathcal{L}_{ID}$  based on a pre-trained ArcFace [14] face recognition network, while for other domains, a ResNet-50 [22] network trained for MOCOv2 [9] is used. In particular, we select the maximum K that satisfies the constraint  $\mathcal{L}_{ID} < \tau$ . We provide ablation studies of the parameter K in Sec. 4.2.

To maximize identity preservation, we also choose a suitable reference image by: first selecting the top N images with the highest attribute score from the support set; then choosing the most similar to the one currently being edited according to the cosine similarity between the respective latent codes. This process ensures that features will be swapped among similar samples sharing most attributes except the one we would like to modify.

#### 3.5. 3D Attribute Edits on Real Images

Applying LatentSwap3D to a real image requires first GAN inversion [77] to embed it in the latent space of the pretrained GAN generator. Furthermore, the inversion of 3D GANs also requires finding the camera pose from which the real image has been acquired [54].

For 3D GAN inversion, we follow an iterative optimization approach summarized in Fig. 3, where the latent vector and pose are optimized alternatively. First, the latent vector is initialized to the mean vector in the latent space, while the camera pose is initialized to a neutral frontal position. Next, we start the inversion process by optimizing the camera location, c, while freezing the latent code, then we swap roles and tune the latent vector s, keeping the camera fixed. This process is repeated for a number of optimization steps. Then the camera is fixed, while the latent code is further optimized for a fixed number of steps.

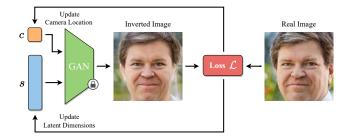


Figure 3. Inversion pipeline for a real image. s, c corresponds to the latent code and camera location, respectively.

We use a linear combination of reconstruction losses computed between the generated image and the reference one to guide the optimization:  $\mathcal{L}_2$ ,  $\mathcal{L}_{LPIPS}$  [86], and identity Loss  $\mathcal{L}_{ID}$  [74]:

$$\mathcal{L} = \lambda_1 \mathcal{L}_2 + \lambda_2 \mathcal{L}_{LPIPS} + \lambda_3 \mathcal{L}_{ID} \tag{3}$$

where the values of  $\lambda$ s are specified in Sec. 4.

#### 4. Experiments

LatentSwap3D is tested with three state-of-the-art 3D GANs:  $\pi$ -GAN [7] as a representative of one-stage 3D generators with periodical latent spaces, MVCGAN [88] as a representative of two-stage 3D generators with high fidelity output, and EG3D [8] used to show how our proposal also generalizes to generators that inherit the latent spaces of StyleGAN. The images used in the experiments are from four different datasets: Flickr-Faces-HQ (FFHQ) [28], Large-scale CelebFaces Attributes (CelebA) [40] Cats [87] and Animal Faces-HQ (AFHQ) [11].

 $\pi$ -GAN [7] is a NeRF-based one-staged 3D GAN. A random noise vector  $z \in \mathbb{Z}$  is first transformed into a 4608dimensional vector  $s \in S$ , corresponding to the frequency and phase shifts of FiLM layers. For  $\pi$ -GAN, we use this S space to apply our edits.

**MVCGAN** [88] proposes a two-stage 3D GAN. In the first stage, a neural volume renderer generates a lowresolution image and the geometry of a shape. In the second stage, a 2D styles-based generator enables high-resolution image generation. Its mapping network is converting from random noise  $z \in \mathbb{Z}$  into intermediate latent codes  $s \in S$ , conditioning the neural rendered. S Space has 4864 dimensions and is the space we select to apply our edits.

**EG3D** [8] is also a two-stage 3D GAN. Unlike MVC-GAN, EG3D firstly feeds latent codes to a style-based 2D generator that predicts three orthogonal feature planes corresponding to the x, y, z axes of a 3D volume. Then, it uses a neural volumetric renderer to decode interpolated features from the three planes into a low-resolution image that later gets fed to a 2D super-resolution network. The mapping network of EG3D converts random noise  $z \in \mathcal{Z}$  into intermediate latent codes  $s \in \mathcal{S}$ , which has 7168 dimensions and is the space we select to apply our edits.

**Implementation.** LatentSwap3D is investigated on 10Ksynthesized images for each dataset to train random forests. Ablation on the size set can be found in Supplementary Material. For the face attributes, such as gender, age, and hair color, we use the pre-trained attribute models of the StyleGAN [30] linear separability metrics. For both Cats and AFHQ datasets, we train a model for each attribute using annotated data from PetFinder.my Adoption Prediction Dataset [53]. For the selection of the number of features K, we set  $\tau$  to 0.25 for the face domain and 0.1 for other domains. During the attribute editing step, we use a support set of 32 images among whom to pick the reference image. The ablation study on choosing  $\tau$  and support set size can also be found in Supplementary Material. The weights in Eq. 3 are tuned to  $\lambda_1 = 1.0, \lambda_2 = 0.6$  and  $\lambda_3 = 0.3$ . To rank feature importance, we use the mean decrease in impurity and the Scikit-learn [50] implementation.

#### 4.1. Exploration of 3D GAN Latent Space

There has been limited investigation into the exploration of the latent spaces of 3D GANs. As a result, the initial phase of our research involves assessing the disentanglement, completeness, and informativeness of a latent space by utilizing the DCI metrics proposed in [18] and adapted in StyleSpace [76]. We conduct experiments to explore each generator's most suitable latent space.

The training data of the DCI regressors are generated using 40 binary classifiers trained with the CelebA attributes [40] such as *blond hair*, *gender*, and *eyeglasses*. 10K random noise vectors,  $z \in \mathbb{Z}$ , are sampled from a multivariate normal distribution and fed into the corresponding generator to get latent codes and the generated images used to train the DCI regressors. Table 1 shows how for  $\pi$ -GAN,




Figure 4. Qualitative results for our method, LatentSwap3D, on CelebA [40] with  $\pi$ -GAN [7], CelebA [40] with MVCGAN [88] and FFHQ [28] with EG3D [8]. A random seed image from different viewpoints is shown on the first row, followed by the edits for specific attributes and their combination (cumulative edits) in the last row, where (+/-) indicates an increase/decrease in the edited attribute. The rightmost column shows a heatmap of the changes in the underlying 3D geometry between the edited and original image.

Generator	Space	Disent.^	Compl.↑	Inform.↑
$\pi$ -GAN	$\mathcal{Z}$	0.44	0.31	0.73
π-GAN	S	0.80	0.91	0.98
MVCGAN	Z	0.43	0.30	0.75
WVCGAN	S	0.85	0.91	0.97
EG3D	$\mathcal{Z}$	0.57	0.33	0.65
EUSD	$\mathcal{W}$	0.86	0.51	0.91

Table 1. DCI metrics for the different latent spaces of  $\pi$ -GAN-CelebA, MVCGAN-CelebAHQ and EG3D-FFHQ.  $\mathcal{Z}$  contains vectors sampled from a multivariate normal distribution.  $\mathcal{S}$  and  $\mathcal{W}$  represent the intermediate latent space.

the S space has significantly better values in terms of disentanglement, completeness, and informativeness. MVCGAN shares similar latent spaces to  $\pi$ -GAN, and the S space is better than the Z space. Finally, the DCI metrics for latent spaces of EG3D show that W space is better than the initial latent space Z. This indicates that intermediate spaces of these models better disentangle the attributes of the generated images.

## 4.2. Qualitative Evaluation

Edits on generated images. Figure 4 illustrates qualitative edits on the CelebA dataset for  $\pi$ -GAN and MVCGAN, and FFHQ for EG3D, where we apply manipulations on attributes such as *blondness*, *smiling*, *changing gender*, *eyeglasses type*, and *age*. For these experiments, we sample a seed image from a frontal viewpoint, extract the latent code, and apply semantic edit in the latent space. Finally, we render the edited face from multiple views. We observe that our method indeed enables attribute edits in a disentangled fashion while maintaining 3D consistency from multiple views.




Figure 5. Results for AFHQ dataset [11] with MVCGAN and EG3D generators.

We furthermore visualize 3D difference maps to evaluate the 3D consistency by extracting the depth maps from the underlying 3D geometry between the edited face and the original one and calculating the absolute depth differences. The rightmost column of Fig. 4 shows difference maps in the form of heat maps, and the red color indicates distinct changes. Especially in the case of MVCGAN, visual edits correspond nicely to actual edits in the underlying 3D geometry (*e.g.*, the smiling edit modifies the chin and lips). We further observe that the semantic edit quality is naturally bounded by the 3D generator's quality (*e.g.*, difference maps from  $\pi$ -GAN blonde and smiling are noisier). In addition to disentangled attribute editing experiments on human faces, Fig. 5 shows the results of MVCGAN, and EG3D on the AFHQ dataset to prove the applicability of our method. Our method can successfully modify the breed and fur color.

Edits on real images. As explained in Sec. 3.5, our method operates on real images captured from any viewpoint, then successfully performs editing tasks on them. Figure 6 shows semantic edits, *i.e.*, smiling and wearing eyeglasses, on the sample inverted in the latent space of MVCGAN.




Figure 6. Inversion, editing, and novel view synthesis for real images using our method and MVCGAN as a generator.

**Comparison of CONFIG and LatentSwap3D.** We compare our proposed method, LatentSwap3D, to CON-FIG [34], which is a neural face image generator developed to enable semantic edits. CONFIG has been explicitly trained to manipulate certain attributes and it requires a high amount of synthetic data, while LatentSwap3D finds the latent codes that enable the semantically meaningful edits on images without re-training the generator part.




Figure 7. Comparison of CONFIG [34] and our method on smiling and beard attributes for a real face image.

Figure 7 shows real images attribute editing of the two methods for smiling (+) and beard. First, we observe that the inversion quality of real images in LatentSwap3D is better than the CONFIG method. Moreover, as the realism of semantic edits is tightly coupled to inversion quality, our LatentSwap3D generates more realistic edited images that preserve the identity of the subject. This experiment clearly shows the advantage of having a generator-agnostic method like LatentSwap3D that can easily harvest the latest advances on 3D consistent image generation over methods like CONFIG, which are bounded to a specific architecture and training regime.

2D editing methods on 3D GANs. We compare our method with the state-of-the-art 2D-based latent space manipulators, namely, InterFaceGAN [62], SeFa [84], Latent-CLR [61], and StyleFlow [2]. In Fig. 8, we show a smile edit on  $\pi$ -GAN, MVCGAN, and EG3D. For SeFa and LatentCLR, identified directions that roughly correspond to the desired edits have been manually selected. Our method provides impressive results for  $\pi$ -GAN, MVCGAN, and EG3D generators, whereas the other methods sometimes result in nonsensical images or entangled edits. Since Inter-FaceGAN applies linear operations, if the coefficients of the manipulation are too large, they might conflict with the periodicity of latent space and generate unnatural images (such as the face edit on  $\pi$ -GAN). StyleFlow changes the identity and fails to apply the desired attributes. On the other hand, SeFa and LatentCLR provide unsupervised edits, but there are no semantically meaningful edits, and sometimes they cannot preserve the identity.




Figure 8. Comparison between InterFaceGAN [62], SeFa [61], LatentCLR [84], StyleFlow [2] and LatentSwap3D on  $\pi$ -GAN, MVCGAN, and EG3D models while performing a *smiling* edit.

**Impact of parameter top**-K. Figure 9 shows a qualitative example that emphasizes the impact of the number of dimension K swapped for two attribute edits. Higher K values increase the strength of the edit but simultaneously result in images less similar to the input. The percentage reported above/below each sample shows the value of identity loss  $\mathcal{L}_{ID}$ , in Fig. 9. Increasing K results in images less similar to the input to the reference image. We automatically set K for each sample being edited such that  $\mathcal{L}_{ID}$ , corresponds to  $\tau$ , does not go above 25% for face datasets and 10% for other domains (animals). The rightmost faces are the most similar in the support set.




Figure 9. The % corresponds to the identity loss  $\mathcal{L}_{ID}$  between edited and original as described in Sec. 3.4

**Proposed method on StyleGAN2.** LatentSwap3D is not limited to 3D GANs but also works *without modifications* on image-based GANs like StyleGAN2, see Fig. 10. First, by applying the procedure in Sec. 3.3, we identify the latent codes from the style space of StyleGAN2 that are most important for the desired attribute. Then, we swap those latent codes to generate the desired edits, as explained in Sec. 3.4.




Figure 10. Several attribute edits for human and animal faces on StyleGAN2 [30] for AFHQ [11], MetFaces [29], and FFHQ [28] by using LatentSwap3D.

#### 4.3. Quantitative Evaluation

Semantic Correctness. To evaluate the effectiveness of our attribute edits quantitatively, we use a pre-trained smile attribute classifier [60] to measure the percentage of smiling images in a set of 2500 images of not smiling faces. We edit the images with different methods and measure the increase in percentage. For the result, see Tab. 2. With  $\pi$ -GAN, our method increases the percentage of smiling images by 84% whereas InterFaceGAN and StyleFlow increase only by 77% and 79%, respectively. The same improvement applies to images generated by MVCGAN and EG3D. Percentages of improvement for each of them are 92% and 84%, respectively.

	$\pi$ -GAN	MVCGAN	EG3D
Unedited Images	4%	3%	9%
InterFaceGAN [62]	81%	84%	85%
StyleFlow [2]	83%	78%	88%
Ours (LatentSwap3D)	88%	95%	93%

Table 2. Semantic correctness metric among different image editing methods for  $\pi$ -GAN [7], MVCGAN [88], and EG3D[8] on smiling attribute edits of face images.

**Identity preservation.** We measure the identity preservation between input and edited images using an identity verification tool [60] based on FaceNet512 [57]. Table 3 shows the identity preservation metric on 10K images, and compared to the other methods, our method is the best to preserve the identity of the input image.

	$\pi$ -GAN	MVCGAN	EG3D
LatentCLR [61]	54%	61%	69%
SeFa [84]	62%	64%	58%
InterFaceGAN [62]	30%	51%	71%
StyleFlow [2]	68%	65%	72%
Ours (LatentSwap3D)	74%	71%	73%

Table 3. Identity preservation metric among different image editing methods for  $\pi$ -GAN [7], MVCGAN [88], and EG3D[8] on several attribute edits of face images.

## 5. Conclusions

To the best of our knowledge, we propose the first generator- and dataset-agnostic semantic editing method for 3D GANs. We show this by applying our method to various generators (e.g.,  $\pi$ -GAN, GIRAFFE, StyleSDF, MVCGAN, EG3D and VolumeGAN) and datasets (e.g., FFHQ, AFHQ, Cats, MetFaces, and CompCars). Additionally, our method enables complex edits and multi-view consistent rendering from a single image of a real face or an object, opening the path to multiple practical applications. The broader impact of this work includes possible use cases in compression for video conferencing or 3D manipulation for AR overlays. On the other hand, like all GAN-based image editing methods, LatentSwap3D will suffer from datasets bias and is limited by the images that can be modeled by the GAN being manipulated. However, considering the rapid progress in generative modeling and the generality of our proposed framework, we envision that our method will be equally applicable in future generations of generative models, resulting in even more impressive editing capabilities.

**Acknowledgements** We are grateful to Google University Relationship GCP Credit Program for the support of this work by providing computational resources.

## References

- Rameen Abdal, Yipeng Qin, and Peter Wonka. Image2stylegan: How to embed images into the stylegan latent space? In *ICCV*, 2019. 3
- [2] Rameen Abdal, Peihao Zhu, Niloy J Mitra, and Peter Wonka. Styleflow: Attribute-conditioned exploration of stylegangenerated images using conditional continuous normalizing flows. In *TOG*, 2021. 1, 2, 3, 7, 8
- [3] David Bau, Jun-Yan Zhu, Jonas Wulff, William Peebles, Hendrik Strobelt, Bolei Zhou, and Antonio Torralba. Seeing what a gan cannot generate. In *ICCV*, 2019. 3
- [4] Mikołaj Bińkowski, Dougal J. Sutherland, Michael Arbel, and Arthur Gretton. Demystifying MMD GANs. In *ICLR*, 2018. 4
- [5] Leo Breiman. Random forests. *Machine learning*, 45(1): 5–32, 2001. 2, 4, 5
- [6] Shengqu Cai, Anton Obukhov, Dengxin Dai, and Luc Van Gool. Pix2nerf: Unsupervised conditional π-gan for single image to neural radiance fields translation. In *CVPR*, 2022. 3
- [7] Eric R Chan, Marco Monteiro, Petr Kellnhofer, Jiajun Wu, and Gordon Wetzstein. pi-gan: Periodic implicit generative adversarial networks for 3d-aware image synthesis. In *CVPR*, 2021. 1, 2, 3, 5, 6, 8
- [8] Eric R Chan, Connor Z Lin, Matthew A Chan, Koki Nagano, Boxiao Pan, Shalini De Mello, Orazio Gallo, Leonidas Guibas, Jonathan Tremblay, Sameh Khamis, et al. Efficient geometry-aware 3d generative adversarial networks. In *CVPR*, 2022. 1, 2, 3, 5, 6, 8
- [9] Xinlei Chen, Haoqi Fan, Ross Girshick, and Kaiming He. Improved baselines with momentum contrastive learning. arXiv preprint arXiv:2003.04297, 2020. 4
- [10] Yuedong Chen, Qianyi Wu, Chuanxia Zheng, Tat-Jen Cham, and Jianfei Cai. Sem2nerf: Converting single-view semantic masks to neural radiance fields. In ECCV, 2022. 1, 3
- [11] Yunjey Choi, Youngjung Uh, Jaejun Yoo, and Jung-Woo Ha. Stargan v2: Diverse image synthesis for multiple domains. In *CVPR*, 2020. 2, 3, 5, 6, 8, 1, 7
- [12] Corinna Cortes and Vladimir Vapnik. Support-vector networks. *Machine learning*, 20(3):273–297, 1995. 5
- [13] Antonio Criminisi and Jamie Shotton. Decision forests for computer vision and medical image analysis. Springer Science & Business Media, 2013. 4
- [14] Jiankang Deng, Jia Guo, Xue Niannan, and Stefanos Zafeiriou. Arcface: Additive angular margin loss for deep face recognition. In *CVPR*, 2019. 4
- [15] Kangle Deng, Gengshan Yang, Deva Ramanan, and Jun-Yan Zhu. 3d-aware conditional image synthesis. In *CVPR*, 2023.1, 3
- [16] Yu Deng, Jiaolong Yang, Sicheng Xu, Dong Chen, Yunde Jia, and Xin Tong. Accurate 3d face reconstruction with weakly-supervised learning: From single image to image set. In CVPRW, 2019. 6
- [17] Yu Deng, Jiaolong Yang, Dong Chen, Fang Wen, and Xin Tong. Disentangled and controllable face image generation via 3d imitative-contrastive learning. In *CVPR*, 2020. 1, 3

- [18] Cian Eastwood and Christopher KI Williams. A framework for the quantitative evaluation of disentangled representations. In *ICLR*, 2018. 2, 5
- [19] Lore Goetschalckx, Alex Andonian, Aude Oliva, and Phillip Isola. Ganalyze: Toward visual definitions of cognitive image properties. In *ICCV*, 2019. 2
- [20] Jiatao Gu, Lingjie Liu, Peng Wang, and Christian Theobalt. Stylenerf: A style-based 3d-aware generator for highresolution image synthesis. In *ICLR*, 2022. 2, 3
- [21] Ligong Han, Sri Harsha Musunuri, Martin Renqiang Min, Ruijiang Gao, Yu Tian, and Dimitris Metaxas. Ae-stylegan: Improved training of style-based auto-encoders. In WACV, 2022. 8
- [22] Kaiming He, Xiangyu Zhang, Shaoqing Ren, and Jian Sun. Deep residual learning for image recognition. In CVPR, 2016. 4, 5, 7
- [23] Martin Heusel, Hubert Ramsauer, Thomas Unterthiner, Bernhard Nessler, and Sepp Hochreiter. Gans trained by a two time-scale update rule converge to a local nash equilibrium. In *NeurIPS*, 2017. 4
- [24] Xueqi Hu, Qiusheng Huang, Zhengyi Shi, Siyuan Li, Changxin Gao, Li Sun, and Qingli Li. Style transformer for image inversion and editing. In *CVPR*, 2022. 2
- [25] Xun Huang and Serge Belongie. Arbitrary style transfer in real-time with adaptive instance normalization. In *ICCV*, 2017. 3, 4
- [26] Ali Jahanian, Lucy Chai, and Phillip Isola. On the "steerability" of generative adversarial networks. *ICLR*, 2020. 1
- [27] Kaiwen Jiang, Shu-Yu Chen, Feng-Lin Liu, Hongbo Fu, and Lin Gao. Nerffaceediting: Disentangled face editing in neural radiance fields. In SIGGRAPH ASIA, 2022. 1, 3
- [28] Tero Karras, Samuli Laine, and Timo Aila. A style-based generator architecture for generative adversarial networks. In *CVPR*, 2019. 1, 2, 5, 6, 8, 7
- [29] Tero Karras, Miika Aittala, Janne Hellsten, Samuli Laine, Jaakko Lehtinen, and Timo Aila. Training generative adversarial networks with limited data. In *NeurIPS*, 2020. 2, 8, 7
- [30] Tero Karras, Samuli Laine, Miika Aittala, Janne Hellsten, Jaakko Lehtinen, and Timo Aila. Analyzing and improving the image quality of StyleGAN. In CVPR, 2020. 2, 3, 5, 8, 4
- [31] Tero Karras, Miika Aittala, Samuli Laine, Erik Härkönen, Janne Hellsten, Jaakko Lehtinen, and Timo Aila. Alias-free generative adversarial networks. In *NeurIPS*, 2021. 2
- [32] Diederik P Kingma and Jimmy Ba. Adam: A method for stochastic optimization. In *ICLR*, 2015. 5
- [33] Jaehoon Ko, Kyusun Cho, Daewon Choi, Kwangrok Ryoo, and Seungryong Kim. 3d gan inversion with pose optimization. In WACV, 2023. 3
- [34] Marek Kowalski, Stephan J. Garbin, Virginia Estellers, Tadas Baltrušaitis, Matthew Johnson, and Jamie Shotton. Config: Controllable neural face image generation. In *ECCV*, 2020. 1, 3, 7
- [35] Jeong-gi Kwak, Yuanming Li, Dongsik Yoon, Donghyeon Kim, David Han, and Hanseok Ko. Injecting 3d perception of controllable nerf-gan into stylegan for editable portrait image synthesis. In ECCV, 2022.


- [36] Yeonkyeong Lee, Taeho Choi, Hyunsung Go, Hyunjoon Lee, Sunghyun Cho, and Junho Kim. Exp-gan: 3d-aware facial image generation with expression control. In ACCV, 2022. 3
- [37] Connor Z. Lin, David B. Lindell, Eric R. Chan, and Gordon Wetzstein. 3d gan inversion for controllable portrait image animation. In ECCV 2022 Workshop on Learning to Generate 3D Shapes and Scenes, 2022. 3
- [38] Huan Ling, Karsten Kreis, Daiqing Li, Seung Wook Kim, Antonio Torralba, and Sanja Fidler. Editgan: High-precision semantic image editing. In *NeurIPS*, 2021. 4
- [39] Yuchen Liu, Zhixin Shu, Yijun Li, Zhe Lin, Richard Zhang, and SY Kung. 3d-fm gan: Towards 3d-controllable face manipulation. In *ECCV*, 2022. 1, 3
- [40] Ziwei Liu, Ping Luo, Xiaogang Wang, and Xiaoou Tang. Deep learning face attributes in the wild. In *ICCV*, 2015. 2, 5, 6, 7
- [41] Scott M. Lundberg, Gabriel Erion, Hugh Chen, Alex De-Grave, Jordan M. Prutkin, Bala Nair, Ronit Katz, Jonathan Himmelfarb, Nisha Bansal, and Su-In Lee. From local explanations to global understanding with explainable ai for trees. *Nature Machine Intelligence*, 2(1):2522–5839, 2020. 5
- [42] Safa C Medin, Bernhard Egger, Anoop Cherian, Ye Wang, Joshua B Tenenbaum, Xiaoming Liu, and Tim K Marks. Most-gan: 3d morphable stylegan for disentangled face image manipulation. In AAAI, 2022. 1, 3
- [43] Ben Mildenhall, Pratul P Srinivasan, Matthew Tancik, Jonathan T Barron, Ravi Ramamoorthi, and Ren Ng. NeRF: Representing scenes as neural radiance fields for view synthesis. In ECCV, 2020. 3
- [44] Myauto.ge Cars Dataset. Myauto.ge cars dataset, 2020. 2
- [45] Michael Niemeyer and Andreas Geiger. GIRAFFE: Representing scenes as compositional generative neural feature fields. In *CVPR*, 2021. 1, 2
- [46] Roy Or-El, Xuan Luo, Mengyi Shan, Eli Shechtman, Jeong Joon Park, and Ira Kemelmacher-Shlizerman. StyleSDF: High-Resolution 3D-Consistent Image and Geometry Generation. In CVPR, 2022. 1, 2
- [47] Xingang Pan, Xudong Xu, Chen Change Loy, Christian Theobalt, and Bo Dai. A shading-guided generative implicit model for shape-accurate 3d-aware image synthesis. *NeurIPS*, 2021. 2
- [48] Or Patashnik, Zongze Wu, Eli Shechtman, Daniel Cohen-Or, and Dani Lischinski. Styleclip: Text-driven manipulation of stylegan imagery. In *ICCV*, 2021. 1, 2, 8
- [49] Karl Pearson. X. on the criterion that a given system of deviations from the probable in the case of a correlated system of variables is such that it can be reasonably supposed to have arisen from random sampling. *The London, Edinburgh, and Dublin Philosophical Magazine and Journal of Science*, 50 (302):157–175, 1900. 5
- [50] F. Pedregosa, G. Varoquaux, A. Gramfort, V. Michel, B. Thirion, O. Grisel, M. Blondel, P. Prettenhofer, R. Weiss, V. Dubourg, J. Vanderplas, A. Passos, D. Cournapeau, M. Brucher, M. Perrot, and E. Duchesnay. Scikit-learn: Machine learning in Python. *JMLR*, 2011. 5
- [51] Guim Perarnau, Joost van de Weijer, Bogdan Raducanu, and Jose M. Álvarez. Invertible Conditional GANs for image editing. In *NeurIPS Workshop*, 2016. 3

- [52] Ethan Perez, Florian Strub, Harm de Vries, Vincent Dumoulin, and Aaron C. Courville. Film: Visual reasoning with a general conditioning layer. In AAAI, 2018. 2, 3
- [53] PetFinder.my Adoption Prediction. Petfinder.my adoption prediction, 2019. 5, 7
- [54] Pierluigi Zama Ramirez, Diego Martin Arroyo, Alessio Tonioni, and Federico Tombari. Unsupervised novel view synthesis from a single image. arXiv preprint arXiv:2102.03285, 2021. 3, 5
- [55] Elad Richardson, Yuval Alaluf, Or Patashnik, Yotam Nitzan, Yaniv Azar, Stav Shapiro, and Daniel Cohen-Or. Encoding in style: a stylegan encoder for image-to-image translation. In *CVPR*, 2021. 3
- [56] Daniel Roich, Ron Mokady, Amit H Bermano, and Daniel Cohen-Or. Pivotal tuning for latent-based editing of real images. In *ToG*, 2022. 8
- [57] Florian Schroff, Dmitry Kalenichenko, and James Philbin. Facenet: A unified embedding for face recognition and clustering. In CVPR, 2015. 8
- [58] Katja Schwarz, Yiyi Liao, Michael Niemeyer, and Andreas Geiger. GRAF: Generative radiance fields for 3D-aware image synthesis. In *NeurIPS*, 2020. 1, 2
- [59] Maximilian Seitzer. pytorch-fid: FID Score for PyTorch. https://github.com/mseitzer/pytorch-fid, 2020. Version 0.1.1. 4
- [60] Sefik Ilkin Serengil and Alper Ozpinar. Hyperextended lightface: A facial attribute analysis framework. In *ICEET*, 2021.
- [61] Yujun Shen and Bolei Zhou. Closed-form factorization of latent semantics in gans. In *CVPR*, 2021. 1, 2, 7, 8
- [62] Yujun Shen, Ceyuan Yang, Xiaoou Tang, and Bolei Zhou. Interfacegan: Interpreting the disentangled face representation learned by gans. *IEEE TPAMI*, 2020. 1, 2, 7, 8
- [63] Yichun Shi, Xiao Yang, Yangyue Wan, and Xiaohui Shen. Semanticstylegan: Learning compositional generative priors for controllable image synthesis and editing. In *CVPR*, 2022. 2
- [64] Alon Shoshan, Nadav Bhonker, Igor Kviatkovsky, and Gerard Medioni. Gan-control: Explicitly controllable gans. In *ICCV*, 2021. 1, 3
- [65] Enis Simsar, Umut Kocasari, Ezgi Gülperi Er, and Pinar Yanardag. Fantastic style channels and where to find them: A submodular framework for discovering diverse directions in gans. In WACV, 2023. 2
- [66] Vincent Sitzmann, Michael Zollhöfer, and Gordon Wetzstein. Scene representation networks: Continuous 3Dstructure-aware neural scene representations. In *NeurIPS*, 2019. 3
- [67] Vincent Sitzmann, Julien N.P. Martel, Alexander W. Bergman, David B. Lindell, and Gordon Wetzstein. Implicit neural representations with periodic activation functions. In *NeurIPS*, 2020. 4, 8
- [68] Jingxiang Sun, Xuan Wang, Yichun Shi, Lizhen Wang, Jue Wang, and Yebin Liu. Ide-3d: Interactive disentangled editing for high-resolution 3d-aware portrait synthesis. *SIG-GRAPH ASIA*, 2022. 1, 3

- [69] Jingxiang Sun, Xuan Wang, Yong Zhang, Xiaoyu Li, Qi Zhang, Yebin Liu, and Jue Wang. Fenerf: Face editing in neural radiance fields. In *CVPR*, 2022. 1, 3
- [70] Keqiang Sun, Shangzhe Wu, Zhaoyang Huang, Ning Zhang, Quan Wang, and HongSheng Li. Controllable 3d face synthesis with conditional generative occupancy fields. *NeurIPS*, 2022. 1, 3
- [71] Junshu Tang, Bo Zhang, Binxin Yang, Ting Zhang, Dong Chen, Lizhuang Ma, and Fang Wen. Explicitly controllable 3d-aware portrait generation. arXiv preprint arXiv:2209.05434, 2022. 1, 3
- [72] Ayush Tewari, Mohamed Elgharib, Gaurav Bharaj, Florian Bernard, Hans-Peter Seidel, Patrick Pérez, Michael Zollhofer, and Christian Theobalt. Stylerig: Rigging stylegan for 3d control over portrait images. In *CVPR*, 2020. 3
- [73] Ayush Tewari, Mohamed Elgharib, Mallikarjun BR, Florian Bernard, Hans-Peter Seidel, Patrick Pérez, Michael Zöllhofer, and Christian Theobalt. Pie: Portrait image embedding for semantic control. In *SIGGRAPH ASIA*, 2020. 1, 3
- [74] Omer Tov, Yuval Alaluf, Yotam Nitzan, Or Patashnik, and Daniel Cohen-Or. Designing an encoder for stylegan image manipulation. *TOG*, 2021. 3, 4, 5
- [75] Andrey Voynov and Artem Babenko. Unsupervised discovery of interpretable directions in the gan latent space. In *ICML*, 2020. 2
- [76] Zongze Wu, Dani Lischinski, and Eli Shechtman. Stylespace analysis: Disentangled controls for stylegan image generation. In *CVPR*, 2021. 2, 5, 4
- [77] W. Xia, Y. Zhang, Y. Yang, J. Xue, B. Zhou, and M. Yang. Gan inversion: A survey. *IEEE TPAMI*, 2023. 5
- [78] Xudong Xu, Xingang Pan, Dahua Lin, and Bo Dai. Generative occupancy fields for 3d surface-aware image synthesis. *NeurIPS*, 2021. 2
- [79] Yinghao Xu, Sida Peng, Ceyuan Yang, Yujun Shen, and Bolei Zhou. 3d-aware image synthesis via learning structural and textural representations. In *CVPR*, 2022. 1, 2, 3
- [80] Yiran Xu, Zhixin Shu, Cameron Smith, Jia-Bin Huang, and Seoung Wug Oh. In-n-out: Face video inversion and editing with volumetric decomposition. arXiv preprint arXiv:2302.04871, 2023. 3
- [81] Linjie Yang, Ping Luo, Chen Change Loy, and Xiaoou Tang. A large-scale car dataset for fine-grained categorization and verification. In *CVPR*, 2015. 2, 3, 7
- [82] Fei Yin, Yong Zhang, Xuan Wang, Tengfei Wang, Xiaoyu Li, Yuan Gong, Yanbo Fan, Xiaodong Cun, Ying Shan, Cengiz Oztireli, et al. 3d gan inversion with facial symmetry prior. In *CVPR*, 2023. 6
- [83] Yu Yin, Kamran Ghasedi, HsiangTao Wu, Jiaolong Yang, Xin Tong, and Yun Fu. Nerfinvertor: High fidelity nerf-gan inversion for single-shot real image animation. In CVPR, 2023. 3
- [84] Oğuz Kaan Yüksel, Enis Simsar, Ezgi Gülperi Er, and Pinar Yanardag. Latentclr: A contrastive learning approach for unsupervised discovery of interpretable directions. In *ICCV*, 2021. 1, 2, 7, 8

- [85] Jichao Zhang, Aliaksandr Siarohin, Yahui Liu, Hao Tang, Nicu Sebe, and Wei Wang. Training and tuning generative neural radiance fields for attribute-conditional 3d-aware face generation. arXiv preprint arXiv:2208.12550, 2022. 3
- [86] Richard Zhang, Phillip Isola, Alexei A Efros, Eli Shechtman, and Oliver Wang. The unreasonable effectiveness of deep features as a perceptual metric. In *CVPR*, 2018. 5
- [87] Weiwei Zhang, Jian Sun, and Xiaoou Tang. Cat head detection - how to effectively exploit shape and texture features. In *ECCV*, 2008. 3, 5, 1, 7
- [88] Xuanmeng Zhang, Zhedong Zheng, Daiheng Gao, Bang Zhang, Pan Pan, and Yi Yang. Multi-view consistent generative adversarial networks for 3d-aware image synthesis. In *CVPR*, 2022. 1, 2, 5, 6, 8
- [89] Jiapeng Zhu, Yujun Shen, Deli Zhao, and Bolei Zhou. Indomain gan inversion for real image editing. In ECCV, 2020. 3
- [90] Jun-Yan Zhu, Philipp Krähenbühl, Eli Shechtman, and Alexei A Efros. Generative visual manipulation on the natural image manifold. In *ECCV*, 2016. 3

# LatentSwap3D: Semantic Edits on 3D Image GANs



# Supplementary Material

Figure 11. Detailed comparison to other methods for  $\pi$ -GAN, MVCGAN and EG3D. The edited attributes are annotated.

We first provide additional quantitative and qualitative results for our LatentSwap3D. Then, we show ablation studies on hyper-parameters, alternative edit techniques and feature ranking methods. Finally, we discuss limitations, implementation details, and future work.

# 6. Additional Results

## 6.1. Additional Comparison to Other Methods

In addition to Fig. 8, we report here an additional comparison among LatentSwap3D, InterFaceGAN [62] and Style-Flow [2]. As seen in Fig. 11, our approach provides meaningful semantic edits without changing the identity on the input image and performs best for all desired attributes among 3D GANs, while the other methods may change the identity or make entangled edits.

## 6.2. Additional Animal Editing

To further support our findings, we included additional attribute editing examples for animals in addition to Fig. 5. Figure 12 shows the successful edits of color and breed attributes on pre-trained  $\pi$ -GAN, MVCGAN, and EG3D generators using our proposed LatentSwap3D.

In Fig. 13, we show additional qualitative results on applying edits to samples generated from a StyleGAN model trained on AFHQ [11] - Dogs dataset. We use the attribute classifiers presented in Sec. 9.3 to identify the dimension to edit. Note that even if the classifiers are trained on cat images, they can successfully be used for attribute editing on dog images.




Figure 12. Results for Cats dataset [87] with  $\pi$ -GAN and AFHQ dataset [11] with MVCGAN and EG3D generators.



Figure 13. Results for AFHQ dataset [11], for dog images, from LatentSwap3D on StyleGAN2.

#### 6.3. Additional Real Image Editing Results

We show additional real image editing results for MVC-GAN. Thanks to the generator model's high-resolution output, our editing results are also in very high resolution. In Fig. 14, we show results for face inversion and several attribute editings, *e.g.*, smiling, changing hair color, and wearing eyeglasses. In all cases, our edits correctly maintain the 3D consistency of the generated face.




Figure 14. Additional inverted and edited examples from our approach on MVCGAN.

## 6.4. LatentSwap3D on Other 3D-aware Generators

**GIRAFFE** consists of NeRF and 2D GANs. The NeRF part outputs the features of the 3D shape and texture, while the 2D GAN part outputs the final image [45]. In Fig. 15, we show smiling and wearing eyeglasses edits from LatentSwap3D on the GIRAFFE - FFHQ model. To test how well LatentSwap3D generalizes to different datasets, we extended the experiment to include CompCars [81] using the pre-trained GIRAFFE generator. Furthermore, due to the lack of classifiers for car attributes, as a proof of concept, we trained a ResNet-50 to classify the color of a car from scratch on Myauto.ge Cars Dataset [44]. As seen from Fig. 16, our approach can successfully edit the color of the cars using these classifiers.




Figure 15. LatentSwap3D on GIRAFFE [45] - FFHQ



Figure 16. LatentSwap3D on GIRAFFE - CompCars [81].

		π-C	JAN		MVCGAN			EG3D				
	Ce	lebA	C	ats	FF	FHQ	AF	FHQ	FF	ΉQ	AF	FHQ
Method	FID	KID	FID	KID	FID	KID	FID	KID	FID	KID	FID	KID
Unedited	50.7	0.045	57.4	0.055	54.1	0.048	47.1	0.041	47.5	0.039	39.5	0.037
LCLR.	53.4	0.051	60.1	0.062	55.6	0.052	51.2	0.047	59.6	0.049	40.1	0.031
SeFa	68.2	0.062	59.2	0.059	69.4	0.063	49.2	0.045	64.3	0.051	44.1	0.038
IGAN.	48.9	0.034	59.6	0.059	62.3	0.056	53.1	0.039	58.8	0.053	45.8	0.039
SFlow.	52.1	0.047	59.1	0.058	56.3	0.051	50.8	0.041	60.5	0.050	40.4	0.034
Ours	51.2	0.048	58.8	0.057	60.8	0.053	50.3	0.041	61.1	0.051	42.1	0.035

Table 4. Quantitative comparison of FID and KID among different image editing methods for  $\pi$ -GAN, MVCGAN, and EG3D on attribute edits of face and animal images. The selected attributes are mentioned in Sec. 9.4.

**VolumeGAN** is a high-quality 3D-aware generative model explicitly trained to learn a structural and a textural representation, and it is based on NeRF [79]. The results of our approach on VolumeGAN - FFHQ are provided in Fig. 17. Our approach applies the desired attributes, *e.g.*, removing eyeglasses, changing the hair color, and reducing the facial hair, to the latent space of VolumeGAN, without changing the identity of the input face.

**StyleNeRF** is another high-resolution 3D-aware generative model that integrates a NeRF into a 2D style-based generator [20]. StyleNeRF is able to generate high-resolution and 3D consistent images/shapes from unstructured 2D images. Figure 18 shows our attribute editing, *e.g.*, smiling, removing bangs, and changing the hair color on StyleNeRF - FFHQ. LatentSwap3D operates successfully on the latent space of StyleNeRF by preserving the identity.




Figure 17. LatentSwap3D on VolumeGAN [79] - FFHQ.




Figure 18. LatentSwap3D on StyleNeRF [20] - FFHQ.

#### 6.5. Additional Quantitative Analysis

We report *Distribution-level Image Quality* metrics in addition to *Identity Preservation* and *Semantic Correctness* metrics. We calculate Frechet Inception Distance (FID) [23, 59] and Kernel Inception Distance (KID) [4] between 10K edited images and the CelebA test dataset for the face domain and AFHQ test dataset for the animal domain. Although our method does not have the best FID and KID metrics, it is on par with other methods. Since these metrics do not indicate the methods' editing capability [38], results in Tab. 4 should be considered together with *semantic correctness* and *identity preservation* metrics in Sec. 4.3, Tab. 2, and Tab. 3 which instead measure the effectiveness of the edits. LatentSwap3D outperforms competitors in those metrics while providing competitive FID.

#### 7. Ablation Studies

This section reports some ablation studies on a study on hyper-parameters of LatentSwap3D, alternative latent space edit methods: linear operations and direct optimization of the desired attribute, a comparison of the use of random forests vs. other ranking methods for latent dimensions ranking, and camera pose optimization during inversion.

#### 7.1. Hyper-Parameters

**Selection of training set size.** We conduct an ablation study to assess the impact of training set size on a random forest that identifies the relevant dimensions for the given attribute. To this end, we generated additional samples from pre-trained generators at no extra cost. More samples will provide more diversity in the training set of the random forests; as expected, increasing the size of the training sets improves semantic correctness and identity preservation. However, doubling the training from 10K to 20K samples has diminishing returns (same *Semantic Correctness*), as seen in Tab. **5**. For the sake of efficiency, we picked 10K for all our experiments.

Training Set Size	Sem. Cor. ↑	Ident. Pres. ↑
5K samples	92%	73%
10K samples (default)	95%	71%
20K samples	95%	70%

Table 5. Semantic correctness and Identity preservation metrics on various training set sizes on MVCGAN - FFHQ.

Selection of  $\tau$ . The metrics for *Semantic Correctness* and *Identity Preservation* with respect to different values of  $\tau$  are presented in Tab. 6. It is important to note that the choice of  $\tau$  significantly impacts the identity preservation metric. Specifically, as  $\tau$  increases, the identity preservation metric decreases. In contrast, the *Semantic Correctness* 

metric exhibits diminishing returns after  $\tau = 25\%$ . Therefore, we picked this value and kept it constant during our experiments.

$\tau$	Sem. Cor. ↑	Ident. Pres. ↑
15%	78%	88%
25%	95%	71%
35%	96%	65%
45%	97%	58%
55%	97%	44%
65%	97%	31%

Table 6. Semantic correctness and Identity preservation metrics on different values of  $\tau$  on MVCGAN - FFHQ.

Selection of support set size. We also report the semantic correctness and identity preservation metrics for different support set sizes for finding the reference image. As shown in Tab. 7, decreasing the support set size leads to improved semantic correctness since the reference image has more representative features based on the desired attribute. Conversely, increasing the support set size improves the identity loss metric. Based on the results, the optimal support set size identified is 32, which we used during all our experiments.

Support Set Size	Sem. Cor. ↑	Ident. Pres. ↑
1	95%	70%
16	95%	70%
32	95%	71%
128	94%	72%
1024	93%	72%

Table 7. Semantic correctness and Identity preservation metrics on different support set sizes on MVCGAN - FFHQ.

#### 7.2. Alternative Edit Techniques

Linear operations. StyleGAN-based generators use AdaIN [25] layers to guide the image generation process. AdaIN layers apply a linear transformation to the input features; therefore, they are suitable to be modified with simple linear transformations in the latent space. For example, recently [76] showed that such linear operations are enough to provide disentangled and fine-grained manipulations in the latent space of StyleGAN2 [30]. While some 3D GANs employ a style space where linear operations can be applied, such as EG3D, others do not, and one of the objectives of this work was to be able to develop a method that is completely generator agnostic. For example,  $\pi$ -GAN and StyleSDF use SIREN [67] layers that enforce periodicity due to the presence of sin-based activation functions in the learned latent space. Intuitively linear edits of latent codes (such as additions or subtractions) will not

perform nicely in a periodic latent space, therefore motivating the need to resort to the feature swapping mechanism of LatentSwap3D. To verify this intuition, we conducted an ad-hoc experiment performing linear operations, such as addition and subtraction, on the latent spaces of  $\pi$ -GAN and StyleSDF. We reported the results in Fig. 19. Linear edits in this context are defined as constant changes on the top 256 features ranked from our trained Random Forests. To increase or decrease the corresponding latent codes, we look at the sign of the difference between the latent codes of the image that will be edited and the reference images that have the desired attribute. Linear operations on  $\pi$ -GAN can result in images with some artefacts (e.g.,  $\pi$ -GAN smiling) or lower intensity edits (e.g.,  $\pi$ -GAN - black hair). For StyleSDF, linear operations can apply the desired edit and generate realistic images but have an undesired side effect on the identity. The StyleSDF - female edit changes the background and clothing, while the StyleSDF - age edit also changes the hairstyle. For both generators and all four attributes, LatentSwap3D can perform disentangled edits free of artifacts and preserving identity.




Figure 19. Effect of *linear manipulations* (LM) on the latent space of the 3D GANs,  $\pi$ -GAN and StyleSDF.

Direct optimization. Since we have differentiable image classifiers for the attribute we would like to edit, an alternative to LatentSwap3D would be to directly optimize latent codes to maximize the presence of the desired attribute as measured by the respective classifiers. To compare against this alternative, we first trained binary image classifiers based on ResNet-50 [22] on the CelebA [40] dataset for each attribute. Then, we take the latent codes of the original image as the initial point and try to learn an offset in the latent space that, when summed to the initial latent code, applies the desired transformation. To optimize the offset, we feed the generator the original latent code modified by the offset, generate an edited image, and provide it to the attribute classifier. At this point, we can compute as a loss function the cross-entropy loss between the output of the classifier and the class of the desired attribute and minimize it to optimize the offset using back-propagation directly. For the optimization procedure, we perform 400 iterations with Adam [32]. As shown in Fig. 20, this method struggles to preserve the identity of the edited image (see all lines). Moreover, it learns edits that are not realistic but are classifier-biased, such as the smiling (+) attribute that brightens the teeth. In contrast, the smiling (-) attribute changes the color of the teeth to the skin color; see light-green arrows in Fig. 20.

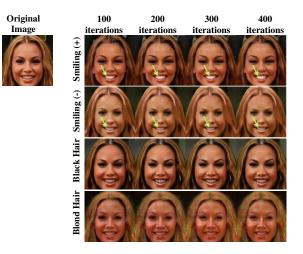


Figure 20. Directly optimize the latent codes using pre-trained image classifiers and back-propagation.

## 7.3. Other Feature Ranking Methods

In LatentSwap3D, we use Random Forests [5] based feature ranking; in this section, we experimentally motivate this choice by considering other methods for feature ranking. We consider three alternatives: (i) the SelectKBest [50] method from the popular SciKit-Learn library that sorts the feature based on a score function, such as  $\chi^2$  [49], and selects the k features with the highest scores, (ii) Support Vector Machine (SVM) [12] based method that takes the absolute values of the feature coefficients of a trained linear SVM, and (iii) SHapley Additive exPlanations (SHAP) [41] based method that explains the output of trained machine learning models by calculating the importance of the features. As can be seen in Fig. 21, SHAP- and RF-based methods show similar performance on the attributes *female* (-), smiling (+). However, for blondness (+) and makeup (+) attribute edits, the random forest-based ranking provides higher quality. On the other hand, SVM-based ranking has comparable results for *smiling* (+) and makeup (+), but for the other attributes fails to generate the corresponding edits. Finally, the SelectKBest method performs similarly to the SVM-based ranking method, but it has a small effect on the blondness attribute.




Figure 21. Comparison of various feature ranking methods on the latent space of  $\pi$ -GAN.

# 7.4. Off-the-shelf Inversion Method

Though the central objective of this paper does not revolve around proposing an inversion technique, we illustrate a use-case scenario using our proposed method for real image editing in the main paper. Figure 22 shows the combination of our work with a SoTA inversion method[82] for EG3D. Our method remains valid and applicable, combined with arbitrary GAN inversion methods (including the most recent ones).




Figure 22. Percentage (%) denotes the identity change from the input image.

#### 7.5. Consecutive and Complex Edits

We provide consecutive edits in Fig. 23. LatentSwap3D operates multiple edits, such as *blue eyes*, *smiling*, *blonde*, *gender*, and *age*.

#### 7.6. Details on Camera Pose Optimization

Using off-the-shelf face pose estimation can be an alternative to the proposed method for the specific case of faces. However, it will hinder the generalizability of the inversion procedure to only those datasets or object categories for which a pose estimator can be trained. Our alternating optimization schema, instead, only relies on the assumption of having a trained generator and, as such, we believe, provides a more general solution. To show the impact of optimizing the pose on the inversion process, we report a comparison in Fig. 24.




Figure 23. We report five sequential edits, where % denotes the identity change between consecutive edits.



Figure 24. Importance of Camera Optimization in Inversion Procedure. Off-the-shelf pose estimator [16].

#### 8. Limitations

**Under-represented Attributes on Training Datasets of GANs.** During the development of this work, we identified some attribute manipulations that cannot be applied in the latent space of pre-trained 3D-aware image generators. These usually cover under-represented classes in the original training set, such as faces with a hat or earrings. We hypothesize that these samples fall out of distribution for the generator, so they do not have specific dimensions in the latent space allocated to them. For this reason, reproducing them with our editing technique is difficult. We show some failed edits in Fig. 25.




Figure 25. Failure edits on the latent space of  $\pi$ -GAN for classes under-represented in the training set.

**Real Images Inverting Capabilities of GANs.** We showed promising initial results on editing real images via GAN inversion followed by LatentSwap3D. During the development of this work, we found that the inversion of an image in the latent space of 3D generators is quite challenging and sometimes fails to generate high-quality outputs or maintain the identity of the inverted face. This is particularly true for StyleSDF, where the inverted faces resemble the original but not perfectly. We show one example inversion in Fig. 26. However, this limitation is naturally solved using newer and more powerful generators with better inversion capabilities, *e.g.*, MVCGAN. As shown in the main manuscript, our model can produce consistent attribute editing on real images with a powerful generator.



Figure 26. Inversion on the latent space of StyleSDF. While the global appearance matches, the identity is not preserved. **9. Implementation Details** 

# 9.1. Datasets

We test our proposed model, LatentSwap3D, with 3D-aware generative models on images from six different datasets: CelebA (256x256) [40], FFHQ (1024x1024) [28], Cats (256x256) [87], AFHQ (512x512) [11], and Comp-Cars [81] (256x256) method to the 2D GAN model Style-GAN2 on FFHQ (1024x1024) [28], AFHQ (512x512) [11], and MetFaces (1024x1024) [29].

**CelebA** [40] is a large-scale dataset of  $\sim$ 200K face images of over 10K different celebrities and 40 annotated attributes for each image. Its resolution is (256x256).  $\pi$ -GAN and MVCGAN provide pre-trained weights for CelebA.

**FFHQ** dataset consists of over 70K highresolution (1024x1024) and high-fidelity images of human faces [28]. The dataset has diverse samples regarding age, ethnicity, and wearing accessories. It is used in this work to generate images from StyleNeRF, VolumeGAN, GIRAFFE, StyleSDF, MVCGAN, and EG3D.

**Cats** contains 6K images (128x128) of cat heads [87]. The dataset is used to generate cat images from  $\pi$ -GAN.

**AFHQ** is a dataset that contains over 15K high-resolution (512x512) and high-quality images of animal faces [11]. The dataset has three domains: dogs, cats, and wildlife animals, and each domain has 5K samples.

**MetFaces** consists of over 1K human faces (1024x1024) extracted from works of art. The images are automatically aligned and cropped [29]. This dataset is used only when evaluating LatentSwap3D on StyleGAN2.

**CompCars** contains  $\sim$ 137K images of 1716 unique car models [81]. Its resolution is 256x256. This dataset is used

only when evaluating LatentSwap3D on GIRAFFE.

#### 9.2. Runtime Analysis

LatentSwap3D consists of two main steps, as shown in Fig. 2a and 2b. We measure the runtime on an NVIDIA Tesla T4 GPU Machine with 12-cores.

	Identifying	Editing	Image
Method	Step	Step	Inversion
$\pi$ -GAN	180 min.	600 ms/im.	20 min./im.
MVCGAN	68 min.	600 ms/im.	8 min./im.
EG3D	72 min.	600 ms/im.	8 min./im.

Table 8. Overall runtime analysis of the proposed method. The values for the first column are calculated using a dataset of 10K generated images.

Identifying Relevant Latent Dimensions. For the step in Sec. 3.3, there are three main processes: (i) generating the training set from random sampling in the latent space of the generator, (ii) predicting the probabilities of the presence of the desired attribute in the generated images using pre-trained image classifiers, and (iii) training a random forest to predict the presence of the desired attribute from the latent codes. Considering  $\pi$ -GAN as a generator, the image generation step takes 2 hours for 10K images, while for MVCGAN and EG3D, it takes 8 and 12 minutes, respectively. Labeling the 10K images using the pre-trained image classifiers takes 45 seconds per attribute.

Attribute Editing on Latent Dimensions. The second step is described in Sec. 3.4, which takes around 600 milliseconds per image for all generators.

**3D Edits on Real Images.** The runtime analysis for each generator's inversion of real images is shown in Tab. 8. The inversion procedure can be sped up using encoder-based inversion approaches. However, we leave it to future development.

## 9.3. Details of Animal Attribute Classifiers

We trained ResNet-50 [22] classifiers to predict *Siamese* breed and brown color by using the dataset [53]. Since we do not have frontal and zoom-in views of the animals, we apply a haar detector<sup>1</sup> for cat faces for the dataset. Our model can successfully edit AFHQ and Cats datasets by leveraging these attribute classifiers.

<sup>&</sup>lt;sup>1</sup>https://github.com/kipr/opencv/blob/master/ data / haarcascades / haarcascade \_ frontalface \_ default.xml

#### 9.4. Details on the Quantitative Analysis

For *Distribution-level Image Quality* and *Identity preservation* metrics, we use 2000 generated images per attribute from five different attributes, 10K in total per method. For LatentSwap3D, InterFaceGAN [62], and StyleFlow [2], we select the attributes for the three generators as follows: for  $\pi$ -GAN we tested *gender*, *smile*, *age*, *hair color*, *and heavy makeup*, while for MVCGAN and EG3D, we picked *gender*, *smile*, *age*, *glasses*, *and adding beard*. SeFa [61] and LatentCLR [84] are unsupervised edits discovery methods. Therefore we cannot isolate specific attribute editing transformations. So instead, we take the top five *semantics* for SeFa and five *directional models* for LatentCLR.

#### 9.5. Details on the Comparison to Other Methods.

Since the other 3D editing methods apply to specific architectures or have their own generator part, we pick 2D attribute manipulators that have been proven to work well on 2D generators as baselines. They can also be applied to latent spaces of 3D GANs. InterFaceGAN [62] and Style-Flow [2] are the closest competitors to our method and were originally proposed for image generators. Similarly to LatentSwap3D, InterFaceGAN leverages pre-trained attribute classifiers to find the corresponding linear edit directions in the latent space of trained generators. However, as mentioned, linear edits are sub-optimal in the periodic space determined by the SIREN [67] activation functions used in  $\pi$ -GAN, MVCGAN, and others. On the other hand, StyleFlow uses the attribute information during the training of normalizing flows as conditions. When editing the desired attribute on a face sample, the user can give the desired attribute as a condition. In our comparison, we also consider methods for unsupervised discovery of editing directions: SeFa [61] and LatentCLR [84]. Both methods do not have assumptions about the characteristic of the generator to which they are applied. Therefore, they can be easily adapted to NeRFbased generators like  $\pi$ -GAN or MVCGAN.

#### **10. Future Work**

**Real Images Inverting Capabilities of GANs.** While a better 3D-aware GAN inversion was outside the scope of this work, we believe that in the future, some of the proposed techniques for style-based 2D generators like [56] could be adapted for the new category of 3D-aware generators and combined with LatentSwap3D to enable even more powerful edits on real images. For instance, if encoderbased inversion [56] is adapted, it will speed up the inversion process.

**Improvement on Disentanglement.** As an exciting direction to overcome the limitation of the improvement of disentanglement, we plan to explore a way of constraining the latent space of NeRF-based GAN models to exhibit such disentanglement properties. Similar paths have been recently proposed for style-based generators [21].

**Finding Semantic Edits by Unsupervised or Selfsupervised Manner.** This study is one of the pioneers for conducting semantic edits in 3D-aware generative models. Therefore, future studies can adapt the 2D unsupervised and self-supervised image manipulators like [48, 61, 84], to provide unsupervised methods for finding semantic edits.