All-optical quantum computing using cubic phase gates

N. Budinger,^{1, *} A. Furusawa,^{2,3} and P. van Loock^{1,†}

¹Johannes-Gutenberg University of Mainz, Institute of Physics, Staudingerweg 7, 55128 Mainz, Germany

The University of Tokyo, 7-3-1 Hongo, Bunkyo-ku, Tokyo 113-8656, Japan

³Optical Quantum Computing Research Team, RIKEN Center for

Quantum Computing, 2-1 Hirosawa, Wako, Saitama 351-0198, Japan

If suitable quantum optical interactions were available, transforming optical field mode operators in a nonlinear fashion, the all-photonics platform could be one of the strongest contenders for realizing a quantum computer. Unlike other, matter-based (solid-state or atomic) platforms, photonic qubits can be operated at room temperature and high clock rates (GHz or, in principle, even THz). In addition, recent continuous-variable time-domain approaches are extremely well scalable. Moreover, while single-photon qubits may be processed directly, "brighter" logical qubits may be embedded in individual oscillator modes, using so-called bosonic codes, for an in-principle fault-tolerant processing. In this work, we show how elements of all-optical, universal, and fault-tolerant quantum computation can be implemented using only beam splitters together with single-mode cubic phase gates in reasonable numbers, and possibly offline squeezed-state or single-photon resources. Our approach is based on a novel decomposition technique combining exact gate decompositions and approximate trotterization. This allows for efficient decompositions of certain nonlinear continuousvariable multi-mode gates into the elementary gates, where the few cubic gates needed may even be weak or all identical, thus facilitating potential experiments. The final gate operations include two-mode controlled phase rotation and three-mode Rabi-type Hamiltonian gates, which are shown to be employable for realizing high-fidelity single-photon two-qubit entangling gates or, as a bosoniccode example, creating high-quality Gottesman-Kitaev-Preskill states. We expect our method of general use with various applications, including those that rely on quartic Kerr-type interactions.

I. INTRODUCTION

The photonics platform offers some clear advantages to quantum computing in terms of scalability and general error robustness, depending on the encoding of the quantum information. However, there are also two main complications for the universal processing of photonic qubits or, more generally, quantum optical field modes: the presence of photon loss and the lack of sufficiently strong interactions that transform the mode operators in a nonlinear fashion. In some proposals, the lack of suitable optical nonlinearities on the level of the mode operator Hamiltonians is often circumvented by introducing measurement-induced nonlinearities, possibly supplemented by an appropriately chosen nonclassical optical ancilla state [1–3]. A similar, but particularly efficient approach avoiding large coupling losses is one that, though still relying upon a nonclassical ancilla state, shifts part of the nonlinearity into the classical feedforward operations [4-6].

Nonetheless, on the level of the Hamiltonian of the field modes interacting with a nonlinear medium, weak cubic mode interactions do occur, and it has been known for long that, in principle, so-called cubic single-mode gates in combination with two-mode beam splitters as well as single-mode quadratic rotations and linear shifts in phase space lead to a notion of universal continuousvariable (CV) multi-mode quantum information processing [7–10].

Still one problem remains that these naturally occurring cubic nonlinearities, such as three-wave mixing [11], generalized "trisqueezing" [12, 13], or certain cubic two-mode Hamiltonians [14], are not easy to exploit experimentally in a loss-tolerant and efficient way, exhibiting a sufficiently strong effective nonlinearity [15]. Another problem is that, even when assuming that robust, elementary cubic gates are experimentally available, the existing schemes require unrealistically many such cubic gates of sufficient and variable interaction strength, which even in a well-scalable time-domain approach would become impractical taking into account experimental errors and loss per physical gate. Here we address this latter problem and, assuming that cubic single-mode gates will be experimentally available [6], we propose gate decomposition techniques that lead to gate sequences of cubic single-mode gates and beam splitters of the order of ten gates, while demonstrating their use in various relevant quantum applications. Moreover, the difficult cubic gates may be chosen either relatively weak or all identical, thus facilitating potential experimental implementations.

From a practical point of view, this approach means that methods to optically realize the simplest, lowestorder non-Gaussian (single-mode CV) operation, which is the cubic phase gate [4], are sufficient to perform all kinds of advanced optical quantum information processing, including discrete-variable (DV), entangling gates on two standard photonic qubits which are otherwise unavailable via only linear mode transformations (gener-

²Department of Applied Physics, School of Engineering,

^{*} nbudinge@t-online.de

[†] loock@uni-mainz.de

ated by quadratic Hamiltonians). Note that it has been shown that naturally occurring "trisqueezed" states (experimentally already demonstrated in a non-optical, superconducting platform [16]) can be converted into cubic phase states, as typically used as a resource state to implement a cubic phase gate, via Gaussian operations [17].

More specifically, we show in this work how certain elements of all-optical, fault-tolerant and universal quantum computation can be implemented using primarily Gaussian resources together with cubic phase gates in reasonable numbers. Our approach is based on the efficient decomposition of two non-Gaussian CV multimode gates, namely the two-mode controlled phase rotation gate $e^{i\alpha \hat{x}_1 \hat{n}_2}$ and the three-mode Rabi-type Hamiltonian gate $e^{i\beta\hat{x}_1\hat{\sigma}_x}$ where the latter refers to spin operators as expressed by an optical Schwinger representation, i.e. one spin represented by two oscillator modes. As an intermediate set of multi-mode gates, we consider socalled two-mode cubic quantum non-demolition (QND) gates and three-mode CV Toffoli gates. These nonlinear multi-mode gates have the advantage that they do not mix the two phase-space variables x and p, thus allowing for an exact decomposition into single-mode cubic phase gates and beam splitters. In contrast, the finally obtained nonlinear multi-mode gates, as needed for our examples of important elements in photonic quantum information processing, do mix x and p, and so these require an additional approximation step.

Overall, our efficient decomposition method (see Fig. 1) then relies on a combination of exact decomposition techniques and approximate trotterization - a kind of hybrid decomposition technique which we show works remarkably well. We analyse the performance of these hybrid decompositions for a single-photon twoqubit controlled-Z gate and for two distinct variants of an optical generation of various manifestations of Gottesman-Kitaev-Preskill (GKP) states [2]. Generally, we expect our decomposition method to be of potential use in various other applications, including those based on Kerr-type interactions. One example is a Kerrinteraction-based photon-number QND measurement in a completely transparent photon detector [18, 19], which, however, can also be realized directly via a cubic, twomode controlled phase rotation gate, like that for which we derive efficient decompositions, $e^{i\alpha \hat{x}_1 \hat{n}_2}$.

As for the non-Gaussian continuous-variable GKP state examples, our approach is highly compatible with concepts of measurement-based quantum computing with continuous-variable cluster states for which the single-mode cubic phase gate is the canonical non-Gaussian gate [9, 20]. In this case, the cubic elements may either be introduced on the level of the measurements, allowing to measure observables that are no longer linear combinations of x and p (i.e. going beyond Gaussian homodyne measurements), or on the level of the "offline"-prepared cluster state by replacing some of the squeezed-vacuum-state nodes by cubic phase states (achieving universal continuous-variable "online" opera-

 $\mathbf{2}$

tions solely by means of Gaussian homodyne measurements). In the former case, the non-Gaussian measurements may be based on the detection of photon numbers, which is generally a common current approach to the engineering of non-Gaussian optical states (i.e. an approach similar to "Gaussian Boson Sampling" [21, 22] employing Gaussian squeezed-state resources, linear optics, and photon counting [23, 24]).

Similarly, non-Gaussian states may then be directly realized within a Gaussian cluster state through photon number measurements [25]. A potentially useful feature of our approach, based on the lowest-order non-Gaussian states and gates, could be that in order to engineer these simplest nonlinear elements, for instance, via non-Gaussian photon measurements, full photon-number resolution of the optical detectors up to a sufficiently high number (typically around ten photons) may not be needed [4], similar to the results of Ref. [26] which, however, are still based on a kind of Gaussian Boson Sampling approach.

With our approach, canonical cubic phase gates realized via a CV cluster state can be directly used to obtain standard GKP qubit states as well as GKP "magic states" within the cluster state, independent of photon measurements (beyond the level of, for instance, cubicphase-state generations). This would allow to obtain logical non-Clifford gates for GKP qubits via magic gate teleportation and nonlinear feedforward [5], despite recent no-go results for applying CV cubic gates upon physical GKP qubits as a near-unit fidelity non-Clifford gate operation [27]. Alternatively, nonlinear gates diagonal in the number operator (such as those based on a quartic Kerr interaction) may be employed in order to obtain an efficient and robust non-Clifford gate for GKP qubits [28], and also for this type of quartic gate our decomposition method into cubic and quadratic gates can be used.

The paper is structured as follows. In Sec. II, we review the most important elements of the different approaches to optical quantum computing with a particular focus on single-photon qubits and GKP qubits. However, the latter will be introduced in a little more detail in the later section on applications of our methods, Sec. IV. Our methodology itself will be described in Sec. III. Sections V and VI include a brief discussion of the effects of photon loss on our schemes and a conclusion, respectively. Two extra appendices present more details on the calculations and the parameter optimizations.

II. OPTICAL QUANTUM COMPUTATION

Photons are robust to decoherence, however, they get easily lost, being reflected into the wrong path or even absorbed by the environment. Moreover, for photonic two-qubit gates based on standard photonic qubits, such as a CNOT or CSIGN gate, the necessary nonlinear interaction ~ $\pi \hat{n} \otimes \hat{n}$ is hard to obtain. In this section, we briefly review notions of universality, fault tolerance, and quantum error correction in the context of optical encodings and codes, including sophisticated "hardwareefficient", highly nonclassical "bosonic codes". In the CV setting, for processing quantum oscillators or "qumodes", we briefly discuss known decomposition techniques as well as optical approaches to cubic-phase state and gate implementations as the lowest-order nonlinear resources to introduce a non-Gaussian element and complete the universal gate sets.

A. Universal quantum computation

Independent of a physical realization, there are various choices for encoding and processing quantum information. The most common one is that based on qubits (DV approach, which also includes qudits). Another one is that exploiting continuous quantum variables, as, for instance, given in a quantized harmonic oscillator, typically referred to as a "qumode". Such latter schemes, processing qumodes, are also known as CV quantum information processing or computing. In either approach, DV or CV, distinct models of universal quantum computing have been proposed, most notably the circuit model [7, 29] based on a reversible sequence of unitary gate operations and the measurement-based model [9, 30] based on an irreversible sequence of measurements performed on a universal, so-called cluster state.

Let us start with quantum computing for qubits. Though of DV nature, based on a finite, small, twodimensional Hilbert space, even a single-qubit pure state, in principle, contains infinite information encoded into the continuous coefficients of an arbitrary superposition specifying, for instance, a particular point on the qubit's Bloch sphere. More generally, the set of unitary operations applicable to a system of many qubits is uncountable. However, towards robust and fault-tolerant processing, a quantum computer is supposed to employ only a small and thus finite number of gates. This is not possible, hence one must settle for a compromise: a set of gates is called universal, if it can approximate any multi-qubit operation to arbitrary precision. The most common universal gate set is

$$\{\hat{H}, \hat{S}, \hat{T}, \text{CNOT}\},$$
 (1)

where \hat{H} is the Hadamard gate with $\hat{H}|0\rangle = (|0\rangle + |1\rangle)/\sqrt{2}$, $\hat{H}|1\rangle = (|0\rangle - |1\rangle)/\sqrt{2}$, and the other two single-qubit gates, $\hat{S} = \exp(-i\pi Z/4)$ and $\hat{T} = \exp(-i\pi Z/8)$, lead to rotations around the Z axis (in the Bloch representation) where Z is a Pauli operator. The two-qubit CNOT gate applies a bit flip on the second, target qubit only when the first, control qubit is in the state $|1\rangle$.

Note that the subset of single-qubit gates $\{\hat{H}, \hat{S}, \hat{T}\}$ contains a redundant gate, \hat{S} , since $\hat{T}^2 = \hat{S}$, and so even the smaller set $\{\hat{H}, \hat{T}, \text{CNOT}\}$ would be multi-qubit universal in the approximate sense, as described above. Nonetheless, it is convenient to keep the gate \hat{S} in the universal set, because it allows to complete the set of so-called Clifford gates, when acting on many qubits, $\{\hat{H}, \hat{S}, \text{CNOT}\}$. There is then no need to include the non-Clifford \hat{T} gate for such "Clifford quantum computations", which are known to be efficiently simulable by a classical computer [29]. Towards implementations and fault tolerance (and, for optics, especially loss tolerance), it is useful to reserve the \hat{T} gate only for the non-Clifford part of a quantum computation, which is the crucial part to accomplish universality and to circumvent classical simulability for a "quantum speed-up" (sometimes also called "quantum advantage" or "quantum supremacy", even when universality is not available). Not to waste non-Clifford gates for Clifford quantum computing becomes particularly striking in the CV case below.

Now turning to the CV case, the most common universal gate set to process a multi-qumode system and obtain a notion of universal CV quantum computing is

$$\left\{\hat{F}, e^{it\hat{x}}, e^{is\hat{x}^2}, e^{ir\hat{x}^3}, \text{CSUM}\right\}.$$
 (2)

Using the convention $\hbar = 1$, the Fourier gate \hat{F} is given by $\hat{F} = \exp\left(i\frac{\pi}{2}\frac{\hat{x}^2+\hat{p}^2}{2}\right)$, allowing to switch between the position and momentum variables \hat{x} and \hat{p} , similar to a qubit Hadamard gate (allowing to switch between the Pauli Z and X eigenstates, i.e. between the computational and the conjugate bases). The two-qumode gate CSUM = $e^{-i\hat{x}_1\hat{p}_2}$ plays the role of a CV entangling gate, analogous to the two-qubit CNOT, transforming the second, target qumode as $\hat{x}_2 \rightarrow \hat{x}_2 + \hat{x}_1$, the first, control qumode as $\hat{p}_1 \rightarrow \hat{p}_1 - \hat{p}_2$, while \hat{x}_1 and \hat{p}_2 remain invariant (thus, in the momentum-p basis, only the "control" would be affected by the gate and not the "target", which is similar to what happens for qubits when writing the CNOT in the conjugate basis).

Note that both \hat{F} and CSUM are not diagonal in the x variable, whereas all the other gates are. All gates, except \hat{F} , being diagonal in one variable is useful to construct a model for CV measurement-based quantum computing with CV cluster states [9]. This is why it is also common to replace CSUM by CZ = $e^{i\hat{x}_1\hat{x}_2}$. The Fourier gate occurs naturally in CV cluster-state quantum computing via the elementary teleportations in the cluster state.

Similar to the discussion above for qubits, there is a smaller universal gate set for qumodes, since the subset of single-qumode operations, $\{\hat{F}, e^{it\hat{x}}, e^{is\hat{x}^2}, e^{ir\hat{x}^3}\}$ contains the redundant quadratic phase gate $e^{is\hat{x}^2}$ which is actually obtainable from the cubic phase gate $e^{ir\hat{x}^3}$ [31], as pointed out in Refs. [32, 33]. Therefore, even the smaller CV gate set $\{\hat{F}, e^{it\hat{x}}, e^{ir\hat{x}^3}, \text{CSUM}\}$ is universal for multi-qumode processing. However, again, also in this CV case here, it is usually preferred to keep the quadratic gate in the universal set, because it allows to complete the "Clifford set" for continuous variables, $\{\hat{F}, e^{it\hat{x}}, e^{is\hat{x}^2}, \text{CSUM}\}$, when acting on many qumodes. This generally non-universal gate set allows to perform

any multi-qumode Gaussian operation, corresponding to all linear mode operator transformations generated by an arbitrary quadratic multi-mode Hamiltonian. Similar to the qubit case, there are efficient classical representations to simulate the Gaussian evolution of Gaussian multi-mode states (via CV stabilizers or 1st and 2nd statistical moments for the x and p variables [34]).

Especially in the optics context, it is better to employ the non-Gaussian cubic gates as little as possible, and hence the Gaussian processing should be done entirely independent of cubic or any higher nonlinear gates. This minimal use of only the simplest nonlinear gate operations in the context of optical implementations is one of the main motivations also for the models in the present work. Next we shall briefly discuss the notions of quantum error correction and fault tolerance, before looking at the most common ways to combine all these abstract, implementation-independent concepts in all-optical, universal, possibly even fault- (and loss-)tolerant quantum computing.

B. Quantum error correction and fault tolerance

One motivation for employing a finite set of discrete gates in universal quantum computation is fault tolerance. While this can be achieved with the DV gate set $\{\hat{H}, \hat{S}, \hat{T}, \text{CNOT}\}$ for qubits, the CV gate set for qumodes, $\{\hat{F}, e^{it\hat{x}}, e^{is\hat{x}^2}, e^{ir\hat{x}^3}, \text{CSUM}\}$, does contain continuous (interaction) time parameters t, s, r. This is indeed one complication of the CV framework. In a fully CV-based approach, generally the universal gates must be realizable with an arbitrary, and hence also arbitrarily small interaction strength. This includes the subset of Gaussian gates, $\{\hat{F}, e^{it\hat{x}}, e^{is\hat{x}^2}, \text{CSUM}\}$, i.e., small momentum shifts (displacements), $e^{it\hat{x}}$ with small t, or small (weak) quadratic phase gates, $e^{is\hat{x}^2}$ with small s. The quadratic gate involves a single-qumode phase rotation and "squeezing", and for universality, small phase rotations and small squeezing operations must be possible. Similarly, the CV error operations are continuous and the CV states can be subject to very small, diffusive errors. In fact, the most common and practically relevant gumode errors are Gaussian errors such as excitation loss or thermal noise (especially, in the optics context where excitation loss means photon loss). Such Gaussian errors generally cannot be suppressed by employing a form of quantum error correction codes that are solely based upon Gaussian states and operations [35, 36].

It is useful to understand that also in the DV approach using qubits the physical error channels are generally continuous. However, quantum error correction with qubits exploits the concept of discretization where an arbitrary, continuous error is mapped on a specific, discrete error (from a discrete set of errors which is typically the set of Pauli errors) through suitable measurements on the encoded states. In this case, typically, sufficiently many physical qubits form a logical qubit and the errorcorrection syndrome measurement allows to distinguish between the original code space and the error spaces corresponding to the different discrete (Pauli) errors. The Clifford gate set $\{\hat{H}, \hat{S}, \text{CNOT}\}$ is sufficient to construct the logical qubit states from initial physical qubit stabilizer states for the most common quantum error correction (stabilizer) codes, and also to perform the error correction on the logical qubits. The only remaining drawback here is the potentially large resource overhead (requiring many physical qubits for a single logical qubit) and the complication of being able to efficiently realize a deterministic two-qubit Clifford entangling gate, such as CNOT, in some platforms, in particular, in quantum optics with photonic qubits (requiring nonlinear optics, see below).

In the CV setting, nonlinear gates are also needed to complete the universal gate set, for instance, via the non-Gaussian cubic phase gate $e^{ir\hat{x}^3}$. However, in addition, fault tolerance and effective quantum error correction requires some form of discretization. A very powerful and prominent code to achieve this is the socalled Gottesman-Kitaev-Preskill (GKP) code, encoding a logical qubit in a physical qumode. This approach is not only "hardware-efficient", directly making use of the infinite-dimensional oscillator Hilbert space with no need for adding extra auxiliary states or modes (except for possibly concatenating the GKP qubit code with standard multi-qubit codes for an enhanced error robustness [28, 37–43]). It also circumvents the no-go results on Gaussian CV quantum error correction, enabling one to detect small diffusive errors and then correct them (possibly at the expense of a large logical error that, again, could be suppressed by means of a higher-level multi-GKP-qubit encoding which, again, can be entirely built via qubit Clifford gates – then acting upon GKP qubits). The syndrome measurement here is a non-Gaussian operation, projecting on the GKP code and error spaces, which usually is based on Gaussian operations together with non-Gaussian GKP qubit ancilla states.

Thus, to conclude this subsection, bosonic quantum error correction codes [44–49], and among them, in particular, the GKP code [2, 50], are an efficient means to protect quantum information embedded into a discretized code space against CV errors of the physical qumodes. The GKP code is resource-efficient (it is only a single gumode) and it only requires Gaussian operations for entangling and encoding qubits, which is of particular practical significance in optics for the photonic GKP code. It was shown recently that an extra non-Gaussian element, beyond that given by a supply of GKP qubits, is not even needed for full multi-qubit universality [51, 52]. Later, as one possible application of our CV gate decompositions in the context of all-optical implementations, we will see that the non-Gaussian cubic phase gate $e^{ir\hat{x}^3}$, together with some initial Gaussian states, Gaussian homodyne measurements, Fourier, and beam-splitting operations, allows to generate GKP qubits. For the nonlinear cubic gate to be experimentally available, it may have to be weak. For it to be robustly implementable, it should not depend on its continuous, fully tunable operation. Preferred is a fixed cubic gate with a fixed interaction strength, for reasons that we discussed in this subsection. We shall address these issues in our GKP generation scheme.

C. Photonic codes and gates

The DV approach to quantum information processing and computation uses qubits, and there are many ways to optically encode qubits. The simplest way is to only make use of a two-dimensional subspace of an optical mode's Hilbert space that is spanned by the vacuum and the 1-photon states. More common and convenient than qubit superposition states of $|0\rangle$ and $|1\rangle$ in a single optical mode ("single-rail" qubit) is to construct a qubit subspace $\{|1\rangle|0\rangle, |0\rangle|1\rangle$ on two optical modes. All qubit states that live in this space have a fixed photon number one and photon loss can be detected when the state $|0\rangle |0\rangle$ is measured (when there is no loss the qubit superposition remains fully intact - this "dual-rail" qubit is a quantum error detection code against photon loss). Typically, polarization or temporal modes are employed for such dual-rail photonic qubits. While all single-qubit gates on photonic dual-rail qubits can be realized via linear mode transformations (of the two modes), a two-qubit entangling gate cannot. Thus, from the universal gate set $\{\hat{H}, \hat{S}, \hat{T}, \text{CNOT}\}$, only CNOT is hard to obtain directly requiring a quartic, Kerr-type ~ $\pi \hat{n} \otimes \hat{n}$ interaction of sufficient strength ~ π . Applying the corresponding unitary gate, $e^{i\pi\hat{n}\otimes\hat{n}}$, upon two optical modes with states $|0\rangle |0\rangle, |1\rangle |0\rangle, |0\rangle |1\rangle$, or $|1\rangle |1\rangle$ only gives a sign flip for the input state $|1\rangle|1\rangle$ and otherwise acts as the identity – a so-called CSIGN gate. Together with 1-qubit Hadamard gates, on two-mode qubits simply implementable as a beam splitter (or as a rotation in polarization space for polarization-encoded qubits), one can construct a CNOT gate from this (the CSIGN then acts upon modes 2 and 4 of the two dual-rail input qubits encoded into modes 1, 2 and 3, 4, respectively).

Thus, efficient photonic quantum computation based on 1-photon qubits, each encoded into two modes, at room temperature and at high clock rates (provided a corresponding single-photon source is available), if directly implemented in a unitary circuit model, would depend on the availability of a robust, loss-tolerant, sufficiently strong, nonlinear two-mode gate. An alternative is a single-mode, nonlinear or Kerr-type gate ~ $\pi \hat{n}^2$ of similar strength ~ π in combination with beam splitters [1, 53], either providing a non- or even near-deterministic, heralded nonlinear single-mode gate or corresponding to an, in principle, deterministic, quartic CV single-mode interaction gate. We will see that our CV gate decompositions allow to obtain photonic two-qubit entangling gates from single-mode cubic phase gates.

Probabilistic nonlinear gates can be combined with gate teleportation techniques. In fact, to circumvent the "online" implementation of a photon-photon CNOT gate, measurement-based schemes have been proposed making use of multi-photon ancilla states [1], for instance, in the form of cluster states [30, 54, 55]. The entangling gates to build a sufficiently large cluster state "offline" may then be probabilistic. Similar approaches can be used in order to incorporate quantum error correction codes and a notion of loss and even fault tolerance into the schemes [56]. Nonetheless, for a large-scale quantum computer, besides the experimental complication of multiplexing and at least short-term storage of quantum information, a large resource overhead is expected. In a DV time-domain approach, high experimental source clock rates (e.g., using quantum dots) are a promising element to create this overhead in a practical fashion.

A more direct approach, however, exploiting a much larger Hilbert space (at least on the physical level) than just $\{|1\rangle|0\rangle, |0\rangle|1\rangle$, would be based on processing continuous variables, i.e., the mode's continuous degrees of freedom, directly. The Gaussian gates, $\{\hat{F}, e^{it\hat{x}}, e^{is\hat{x}^2}, \text{CSUM}\}$, can be efficiently realized in quantum optics. The quadratic phase gate can be replaced by an optical, single-mode squeezing operation, $e^{i\gamma(\hat{x}\hat{p}+\hat{p}\hat{x})}$, and CSUM may be substituted by an optical beam splitter, $e^{i\delta(\hat{p}_1\hat{x}_2-\hat{x}_1\hat{p}_2)}$ (as CSUM is decomposable into beam splitters and single-mode squeezers [57]). In contrast, the non-Gaussian, single-mode cubic phase gate to achieve CV universality, $e^{ir\hat{x}^3}$, is more difficult to obtain. We shall address this in Sec. IIE. Note that the Gaussian entangling gates, CSUM or a beam splitter, are easy to implement (with the passive, numberpreserving beam splitter being the most practical twomode processor) unlike the CNOT gate for single-photon qubits. However, as mentioned above, arbitrary singlequbit operations are easy with (even passive) linear optics, whereas arbitrary single-quinode operations require nonlinear optics (beyond active, linear optical transformations that include squeezers within the set of quadratic Hamiltonians).

Conceptually different from a direct processing of logical. CV quantum information is to encode logical DV states or especially qubits into physical, optical CV systems. This leads to new possibilities of photonic quantum information processing, in particular, in the context of quantum error correction, but also to new types of complications. Below, when discussing various applications of our approach, we will consider a particular example of such a photonic code, as a special instance of a shift-invariant bosonic code - the GKP code. Its optical manipulation is based on a translation of the CV quantum optical gate operations into logical gates acting on the GKP code space. Typically, making use of the physical Hilbert space of an optical qumode to a larger extent leads to a smaller level of loss tolerance (e.g. as compared with the $\{|1\rangle|0\rangle, |0\rangle|1\rangle$ qubit loss detection code). On the other hand, keeping a larger physical (optical) space for quantum information processing, relying on higher (average) photon numbers than one, results in a higher level of scalability, with the possibility of circumventing heralded, probabilistic state and space detection and discrimination schemes, especially when the modes to be processed are primarily defined in the time-domain [58, 59]. The GKP states and codes are a kind of compromise. They are still hard to obtain on demand, but nonetheless allow for a loss- and fault-tolerant processing that goes beyond quantum error detection and allows for a certain form of (photonic) quantum error correction. Particularly attractive is that the use of efficient Gaussian two-mode gates for entangling two qumodes from the CV setting directly translates to GKP qubits and their logical CNOT gates. However, single-qubit universality for GKP qubits is harder than that for singlephoton qubits, requiring nonlinear mode operator transformations. Next let us take a look at the most common methods for efficient gate decompositions.

D. Gate decomposition techniques

In the year 1999, Lloyd and Braunstein demonstrated that every multi-quinode operation could, in principle, be approximated to arbitrary precision using only gates from the universal gate set of Eq. (2) [7]. However, for the experimental feasibility of a given operation, the number of elementary gates required for its approximation is no less important. Consequently, various CV gate decomposition schemes have been developed enabling certain groups of quinode operations to be implemented more efficiently. We shall briefly discuss the Trotter-Suzuki decomposition [60, 61], the commutator-based approach proposed by Lloyd and Braunstein [7] and optimized in Ref. [33], as well as the exact gate decomposition scheme [62] as developed in Ref. [63]. An efficient (and exact) decomposition of Gaussian operations can be found in Ref. [64] adapted to CV cluster computation.

The Trotter-Suzuki decomposition can be used to obtain the operation $e^{it(A+B)}$ from the two gates e^{itA} and e^{itB} . It relies upon the Lie-Trotter product formula,

$$\left(e^{i\frac{t}{n}A}e^{i\frac{t}{n}B}\right)^n \xrightarrow{n \to \infty} e^{it(A+B)}.$$
(3)

By introducing and adapting individual gate strengths t_i of the *n* repetitions, the order of convergence can be chosen arbitrarily high as shown in Refs. [60, 61]. Similarly, in the commutator-based decomposition schemes [7, 33], the operator $e^{t[A,B]}$ is approximated using the relation

$$\left(e^{-i\sqrt{t/n}A}e^{-i\sqrt{t/n}B}e^{i\sqrt{t/n}A}e^{i\sqrt{t/n}B}\right)^n \xrightarrow{n \to \infty} e^{t[A,B]}, \quad (4)$$

given the operators e^{isA} and e^{isB} . Repeating this procedure then also enables the creation of operations with nested commutators. In combination with the Trotter-Suzuki decomposition and the universal gate set, this then allows for the implementation of any polynomial of

the bosonic mode (or quadrature) operators \hat{x}_i and \hat{p}_i and hence any multi-qumode operation [7]. Again, by adapting the gate strengths t_i of the different repetitions, the order of convergence can be increased which significantly enhances the efficiency of the decomposition. However, the number of approximate steps needed to arrive at the desired operation lets the amount of required elementary gates rise rapidly. Therefore, whenever possible the exact decomposition of gates is preferable.

The exact gate decomposition scheme by Kalajdzievski and Arrazola [63] enables the decomposition of operators of the general form

$$\exp\left(it\left(\prod_{j=1}^{N-1}\hat{x}_j\right)\hat{x}_N^n\right),\tag{5}$$

where N as well as $n \cdot N$ must be divisible by either two or three. As this is based on the relation [33, 63, 65]

$$e^{i\alpha\hat{x}_j^m\hat{p}_k}e^{it\hat{x}_k^n}e^{-i\alpha\hat{x}_j^m\hat{p}_k} = e^{it\left(\hat{x}_k + \alpha\hat{x}_j^m\right)^n} \tag{6}$$

and the eventual cancellation of unwanted polynomial terms of the right-hand-side, the optical position and momentum operators \hat{x}_i and \hat{p}_i must not be mixed. Hence, the subgroup of exactly decomposable gates is rather small. Nevertheless, if a given quantum operator is in the form of Eq. (5), its exact decomposition is generally superior to approximate approaches in gate count and accuracy.

E. Optical cubic phase states and gates

The hardest gate of the universal gate set of Eq. (2) to realize quantum-optically is the single-mode cubic phase gate [2], $e^{ir\hat{x}^3}$, which is the only non-Gaussian gate of the set. It acts trivially on the position operator, $e^{-ir\hat{x}^3}\hat{x}e^{ir\hat{x}^3} = \hat{x}$, while the momentum operator is transformed by it in a nonlinear fashion [32],

$$e^{-ir\hat{x}^3}\hat{p}\,e^{ir\hat{x}^3} = \hat{p} + 3r\hat{x}^2,\tag{7}$$

shifting the momentum by the squared position [66]. This gate was originally introduced as one option to add a non-Clifford element and complete the logical universal gate set for GKP qubits [2]. We will come back to this later. While the gate is also the canonical choice to achieve CV universality, it is particularly well suited to incorporate a non-Gaussian element into the concept of CV cluster computation [9, 20]. Earlier it was considered in another variant of measurement-based quantum computation, namely a version of CV optical gate teleportation [3].

The original idea to optically obtain a cubic phase gate was based on photon measurements on parts of Gaussian states [2, 20, 23] which conditionally prepares a cubic phase state, $\int dx e^{irx^3} |x\rangle$, that can be used as a resource for cubic-phase-gate teleportation. Alternatively, small-number photon (Fock) superposition states, being approximations of cubic phase states, may be directly used as single-mode ancilla states for weak cubic-phasegate teleportation [67]. Later, the concept of nonlinear squeezing was introduced which is related to the non-Gaussian and nonclassical properties of a nonlinear, cubic phase state [68]. The higher the nonlinear squeezing, corresponding to a higher (average) number of photons, the stronger the cubic phase gate becomes that can be obtained with the help of the approximated cubic phase state. Eventually, it was shown that nonlinear feedforward operations based on the results obtained from homodyne detectors allow to effectively measure nonlinear quadrature combinations. Combined with the nonclassical photon ancilla states, this offers an efficient way to optically realize a single-mode cubic phase gate [4]. The technique of nonlinear feedforward can also be employed to achieve magic gate teleportation using magic states for GKP qubits [5].

Most recently, the nonlinear feedforward operation for cubic-phase-gate teleportation was experimentally demonstrated [6]. The degree of nonlinear squeezing of the non-Gaussian ancilla state experimentally achieved is related to the cubic-phase-gate strength parameter r in Eq. (7) as $r \approx 0.17$. An ancilla state with a higher photon number would exhibit larger nonlinear squeezing, and this can be used to make the resulting cubic phase gate stronger. We will show that our decomposition method, when applied and optimized for GKP state generation of fairly high fidelity (above 90%) using single-mode cubic phase gates and beam splitters, yields parameter values all below r = 0.17. Thus, our decomposition-based scheme is fully compatible with the recent experimental nonlinear-feedforward demonstration. In order to achieve better fidelities, we would apply a larger sequence of gates where each gate is typically even weaker. The remaining complication in a practical application of these schemes would be loss and noise, so that a smaller sequence of imperfect gates is preferable. We leave a complete analysis of the experimental scheme of Ref. [6], including loss and imperfections, applied to our gate decompositions for, especially, GKP state generation to future work. The important conclusion here is that the methods of Refs. [4– 6, 67, 68] can be very well combined with our present approach.

III. HYBRID DECOMPOSITION SCHEME FOR OPTICAL NON-GAUSSIAN GATES

The basis of all subsequent considerations is the universal gate set given by

$$\left\{e^{i\alpha\left(\hat{x}^{2}+\hat{p}^{2}\right)}, e^{i\beta\hat{x}}, e^{i\gamma\left(\hat{x}\hat{p}+\hat{p}\hat{x}\right)}, e^{i\delta\left(\hat{p}_{1}\hat{x}_{2}-\hat{x}_{1}\hat{p}_{2}\right)}, e^{i\varepsilon\hat{x}^{3}}\right\}$$
(8)

with $\alpha, \beta, \gamma, \delta, \varepsilon \in \mathbb{R}$ and the quadrature operators $\hat{x}_k = \frac{1}{\sqrt{2}} (\hat{a}_k + \hat{a}_k^{\dagger})$ and $\hat{p}_k = \frac{1}{\sqrt{2}i} (\hat{a}_k - \hat{a}_k^{\dagger})$ (throughout the convention $\hbar = 1$ will be used). The Gaussian operations, namely phase rotation, displacement, squeezing

and beam splitting are all readily available in experimental quantum optics, as discussed in Sec. II. The cubic phase gate, on the other hand, is experimentally more challenging to implement, but also for this very recent demonstrations exist, as described in Sec. II E.

Using only gates from this set we want to approximate two multi-mode gates, the controlled phase rotation gate $e^{i\alpha \hat{x}_1 \hat{n}_2}$ and the Rabi-type-Hamiltonian gate $e^{i\alpha \hat{x}_1 \hat{\sigma}_x}$, where the latter refers to spin operators as expressed by an optical Schwinger representation, i.e. one spin represented by two oscillator modes. Both types of gates can be used to achieve universal quantum computing in an optical setting, as we will see later. As the given gate set is universal, it is possible to approximate any multi-qumode quantum gate using only a finite number of gates from the set. However, the experimental feasibility of any gate approximation depends heavily on the amount of concatenated gates. Hence the focus of this work lies on obtaining good approximations while also minimizing the number of basic operations needed.

To achieve this, we use a hybrid decomposition approach which is based on exact decomposition schemes followed by an approximation technique known as trotterization, as illustrated in Fig. 1. Let us discuss these individual techniques.

A. Exact decomposition of cubic multi-mode gates

The first step of the presented approximation scheme is the exact decomposition of two cubic multi-mode gates, namely the cubic QND gate $e^{i\alpha \hat{x}_1 \hat{x}_2^2}$ and the CV Toffoli gate $e^{i\beta \hat{x}_1 \hat{x}_2 \hat{x}_3}$. These gates will be the basic elements of the following trotterization. Using a lemma to the Baker-Campbell-Hausdorff formula,

$$e^{A}Be^{-A} = \sum_{n=0}^{\infty} \frac{1}{n!} [\underbrace{A, [A, ...[A, B]...]}_{n}],$$
 (9)

and the beam splitter $B_{kl}(s) = e^{is(\hat{p}_k \hat{x}_l - \hat{x}_k \hat{p}_l)}$, we easily obtain

$$B_{12}(s)\hat{x}_1B_{12}(-s) = \cos(s)\hat{x}_1 + \sin(s)\hat{x}_2, \qquad (10)$$

and thus

$$B_{12}(s)e^{ir\hat{x}_{1}^{3}}B_{12}(-2s)e^{ir\hat{x}_{1}^{3}}B_{12}(s) = e^{ir(\cos(s)\hat{x}_{1}+\sin(s)\hat{x}_{2})^{3}} \cdot e^{ir(\cos(s)\hat{x}_{1}-\sin(s)\hat{x}_{2})^{3}} = (11)$$

$$e^{2ir\cos^{3}(s)\hat{x}_{1}^{3}}e^{6ir\cos(s)\sin^{2}(s)\hat{x}_{1}\hat{x}_{2}^{2}}$$

This leads us to the exact decomposition of a cubic QND gate,

$$e^{i\alpha\hat{x}_{1}\hat{x}_{2}^{2}} = B_{12}(s)e^{ir\hat{x}_{1}^{3}}B_{12}(-2s)e^{ir\hat{x}_{1}^{3}}B_{12}(s)e^{-i\beta\hat{x}_{1}^{3}}, \quad (12)$$

with $\alpha = 6r \cos(s) \sin^2(s)$ and $\beta = 2r \cos^3(s)$ using a total of three single-mode cubic phase gates and three beam

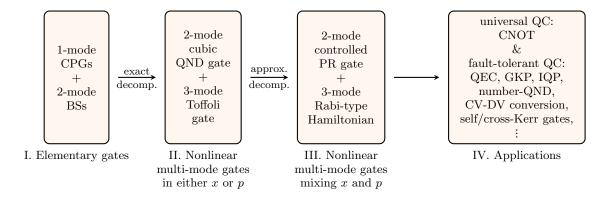


FIG. 1. Schematic illustration of the hybrid decomposition method for optical non-Gaussian gates. The acronyms are as follows. CPG: cubic phase gate, BS: beam splitter, QND: quantum non-demolition, PR: phase rotation, QC: quantum computation, QEC: quantum error correction, IQP: instantaneous quantum polynomial [69, 70]. Conversions between discrete and continuous variables (CV-DV conversion) can also be achieved with the help of Rabi-type Hamiltonian gates [71].

splitters. Continuing with the result of Eq. (12) we directly obtain

$$B_{23}(u)e^{it\hat{x}_{1}\hat{x}_{2}^{2}}B_{23}(-2u)e^{-it\hat{x}_{1}\hat{x}_{2}^{2}}B_{23}(u) = e^{it\hat{x}_{1}(\cos(u)\hat{x}_{2}+\sin(u)\hat{x}_{3})^{2}} \cdot e^{-it\hat{x}_{1}(\cos(u)\hat{x}_{2}-\sin(u)\hat{x}_{3})^{2}} = (13)$$
$$e^{4it\sin(u)\cos(u)\hat{x}_{1}\hat{x}_{2}\hat{x}_{3}} = e^{2it\sin(2u)\hat{x}_{1}\hat{x}_{2}\hat{x}_{3}}.$$

Note that the last term of Eq. (12) can be omitted in the above calculation. Hence we get a kind of CV Toffoli gate at the expense of four single-mode cubic phase gates and nine beam splitters. In comparison to existing exact decomposition schemes [63] this not only reduces the number of (especially single-mode cubic phase) gates, but it also works using only simple beam splitters instead of the experimentally more challenging quadratic QND gates that involve additional squeezing operations. A CV Toffoli gate $e^{i\beta\hat{x}_1\hat{x}_2\hat{p}_3}$, analogous to a DV three-qubit Toffoli gate that applies a bit flip to the third, target qubit only when the two first, control qubits are both in the logical state $|1\rangle$ (like a controlled controlled NOT gate), would shift the position of mode 3, \hat{x}_3 , by an amount proportional to the product of the positions of modes 1 and 2, $\hat{x}_1 \hat{x}_2$. At the same time, the momenta of modes 1 and 2 are subject to shifts related with the products $\hat{x}_2\hat{p}_3$ and $\hat{x}_1\hat{p}_3$, respectively (similar to the effects on the control qubits when the DV controlled gates are written in the conjugate, Hadamard-transformed, Pauli-X bases). Thus, up to a Fourier gate on mode 3, our decomposition of $e^{i\beta\hat{x}_1\hat{x}_2\hat{x}_3}$ gives a CV Toffoli gate.

B. Efficient Trotter-Suzuki decomposition of the controlled phase rotation gate

Concatenating several cubic QND gates, while Fourier transforming the second mode of every second gate, we obtain

$$S_{\lambda}(t) = \prod_{j=1}^{m} \exp\left(it\lambda_j \hat{x}_1 \frac{\hat{x}_2^2}{2}\right) \cdot \exp\left(it\mu_j \hat{x}_1 \frac{\hat{p}_2^2}{2}\right), \quad (14)$$

with the indexation of the product going from right to left and $\boldsymbol{\lambda} = (\lambda_m, \mu_m, ..., \lambda_1, \mu_1)^T$. The first-order Trotter-Suzuki decomposition is then given by the Lie-Trotter product formula

$$\exp\left(i\alpha\hat{x}_1\frac{\hat{x}_2^2+\hat{p}_2^2}{2}\right) = \left[S_{(1,1)^T}\left(\frac{\alpha}{r}\right)\right]^r + \mathcal{O}\left(\frac{1}{r}\right), \quad (15)$$

with $r \in \mathbb{N}$. Higher orders of convergence can be achieved by using specific sets of parameters λ as provided by Suzuki in Refs. [60, 61]. However, for small r the order of convergence should not surpass its role of guidance: as demonstrated in Ref. [72], finding the right set of parameters for a specific problem instead of using the common Trotter-Suzuki decompositions can significantly enhance the approximation. But before we can attempt such a parameter optimization, we need to determine the impact of different parameter sets λ on the different applications. In order to do this analytically, a change in representation will prove to be useful.

Instead of the operator itself we will regard its impact on the different quadratures of the two modes. Note that, up to a global phase, the latter defines an arbitrary operator unambiguously (see App. A). Starting with the second mode and using $e^{i\frac{t}{2}\hat{x}^2}\hat{p}e^{-i\frac{t}{2}\hat{x}^2} = \hat{p} - t\hat{x}$ and $e^{i\frac{t}{2}\hat{p}^2}\hat{x}e^{-i\frac{t}{2}\hat{p}^2} = \hat{x} + t\hat{p}$, it is easily seen that

$$S_{\lambda}^{r}(t)\hat{x}_{2}S_{\lambda}^{r}(-t) = P_{xx}[t\hat{x}_{1}]\hat{x}_{2} + P_{xp}[t\hat{x}_{1}]\hat{p}_{2}, S_{\lambda}^{r}(t)\hat{p}_{2}S_{\lambda}^{r}(-t) = P_{px}[t\hat{x}_{1}]\hat{x}_{2} + P_{pp}[t\hat{x}_{1}]\hat{p}_{2}.$$
(16)

The thereby defined polynomials P_{xx} , P_{xp} , P_{px} , and P_{pp} are all of the order $2m \cdot r \equiv L$ and can easily be calculated for a given λ . The corresponding recursive formulas are presented in App. A.

While the operator's impact on the first mode's quadratures is slightly more complex, it is also solely dependent on these four polynomials. Consequently, P_{xx} , P_{xp} , P_{px} , and P_{pp} define the approximated controlled phase rotation gate up to a global phase and provide an equal yet far more intuitive representation of S^r_{λ} than λ and r: the four polynomials are simply approximations of the four functions cosine, sine, -sine, and cosine, respectively, even satisfying the common as well as useful relation

$$P_{xx}[t]P_{pp}[t] - P_{xp}[t]P_{px}[t] = 1, \quad \forall t \in \mathbb{R}.$$

$$(17)$$

C. Decomposition of the Rabi-type Hamiltonians

The Trotter-Suzuki decomposition of the Rabi-type Hamiltonian gate $e^{i\alpha \hat{x}_1 \hat{\sigma}_x}$ works rather similar. When replacing the cubic QND gates with CV Toffoli gates we obtain the operator

$$T_{\lambda}(t) = \prod_{j=1}^{m} \exp\left(it\lambda_{j}\hat{x}_{1}\hat{x}_{2}\hat{x}_{3}\right) \cdot \exp\left(it\mu_{j}\hat{x}_{1}\hat{p}_{2}\hat{p}_{3}\right), \quad (18)$$

with the indexation of the product going from right to left and $\boldsymbol{\lambda} = (\lambda_m, \mu_m, ..., \lambda_1, \mu_1)^T$ as before. Using the Schwinger representation for the qubit state in modes 2 and 3,

$$\beta \left| 0 \right\rangle_{L} + \gamma \left| 1 \right\rangle_{L} = \beta \left| 1 \right\rangle_{2} \left| 0 \right\rangle_{3} + \gamma \left| 0 \right\rangle_{2} \left| 1 \right\rangle_{3} , \qquad (19)$$

the Rabi-type Hamiltonian gate can be written as

$$e^{i\alpha\hat{x}_{1}\hat{\sigma}_{x}} = e^{i\alpha\hat{x}_{1}\left(\hat{a}_{2}^{\dagger}\hat{a}_{3} + \hat{a}_{3}^{\dagger}\hat{a}_{2}\right)} = e^{i\alpha\hat{x}_{1}\left(\hat{x}_{2}\hat{x}_{3} + \hat{p}_{2}\hat{p}_{3}\right)}, \qquad (20)$$

and from the Lie-Trotter product formula it follows that

$$\left[T_{(1,1)^T}\left(\frac{\alpha}{r}\right)\right]^r \xrightarrow{r \to \infty} e^{i\alpha\hat{x}_1(\hat{x}_2\hat{x}_3 + \hat{p}_2\hat{p}_3)} = e^{i\alpha\hat{x}_1\hat{\sigma}_x}.$$
 (21)

Furthermore, with similar impact on the different quadratures,

$$T_{\lambda}^{r}(t)\hat{x}_{2}T_{\lambda}^{r}(-t) = P_{xx}[t\hat{x}_{1}]\hat{x}_{2} + P_{xp}[t\hat{x}_{1}]\hat{p}_{3},$$

$$T_{\lambda}^{r}(t)\hat{p}_{2}T_{\lambda}^{r}(-t) = P_{px}[t\hat{x}_{1}]\hat{x}_{3} + P_{pp}[t\hat{x}_{1}]\hat{p}_{2},$$

$$T_{\lambda}^{r}(t)\hat{x}_{3}T_{\lambda}^{r}(-t) = P_{xx}[t\hat{x}_{1}]\hat{x}_{3} + P_{xp}[t\hat{x}_{1}]\hat{p}_{2},$$

$$T_{\lambda}^{r}(t)\hat{p}_{3}T_{\lambda}^{r}(-t) = P_{px}[t\hat{x}_{1}]\hat{x}_{2} + P_{pp}[t\hat{x}_{1}]\hat{p}_{3},$$
(22)

the same polynomials as before, P_{xx} , P_{xp} , P_{px} , and P_{pp} can be used to define the approximated Rabi-type Hamiltonian gate up to a global phase (see App. A).

Note that with the Schwinger representation of the remaining Rabi-type Hamiltonian gates,

$$e^{i\alpha\hat{x}_{1}\hat{\sigma}_{y}} = e^{i\alpha\hat{x}_{1}\left(i\hat{a}_{1}^{\dagger}\hat{a}_{2}-i\hat{a}_{2}^{\dagger}\hat{a}_{3}\right)} = e^{i\alpha\hat{x}_{1}\left(\hat{x}_{2}\hat{p}_{3}-\hat{p}_{2}\hat{x}_{3}\right)}, \tag{23}$$

$$e^{i\alpha\hat{x}_1\hat{\sigma}_z} = e^{i\alpha\hat{x}_1(\hat{a}_2^{\dagger}\hat{a}_2 - \hat{a}_3^{\dagger}\hat{a}_3)} = e^{i\alpha\hat{x}_1\frac{\hat{x}_2^{\dagger}+\hat{p}_2^{\dagger}}{2} - i\alpha\hat{x}_1\frac{\hat{x}_3^{\dagger}+\hat{p}_3^{\dagger}}{2}}, \quad (24)$$

it is easily seen that the operators $S_{\lambda}(t)$ and $T_{\lambda}(t)$ are sufficient to approximate the full set of Rabi-type Hamiltonian gates. More precisely, we have

$$\hat{F}_3 \left[T_{(1,1)^T} \left(\frac{\alpha}{r} \right) \right]^r \hat{F}_3^{\dagger} \stackrel{r \to \infty}{\longrightarrow} e^{i\alpha \hat{x}_1 \left(\hat{x}_2 \hat{p}_3 - \hat{p}_2 \hat{x}_3 \right)}, \quad (25)$$

$$\left[S_{(1,1)^T}^{(1,2)}\left(\frac{\alpha}{r}\right)S_{(1,1)^T}^{(1,3)}\left(-\frac{\alpha}{r}\right)\right]^T \xrightarrow{r \to \infty} e^{i\alpha\hat{x}_1\frac{\hat{x}_2^2 + \hat{p}_2^2 - \hat{x}_3^2 - \hat{p}_3^2}{2}}, \quad (26)$$

with the Fourier transform $\hat{F}_3 = \exp(i\frac{\pi}{2}\frac{\hat{x}_3^2+\hat{p}_3^2}{2})$ and the superscripts of S_{λ} here and in the following denoting on which modes the gates act upon. As an overall result, we have effectively obtained an efficient decomposition of general Rabi-type Hamiltonian gates based on CV Toffoli gates and their exact decompositions into a set of elementary CV operations that solely contains single-mode cubic phase gates and beam splitters. Though an approximation, in principle, this allows to deterministically simulate a general Rabi-type Hamiltonian interaction by optical means [73].

D. Optimizing the Trotter-Suzuki decomposition for different applications

One advantage of focusing on the four polynomials, as introduced above, is the simplicity with which they allow us to check for the order of convergence of the approximations. As the Taylor expansions of sine and cosine are well known, a simple comparison of all terms of corresponding order is sufficient. Consequently, the order of convergence n of a parameter set λ is coupled to a system of equations

$$\sum_{\leq k_1 \leq l_1 < k_2 \leq l_2 < \dots \leq m} \underbrace{\prod_{k_1 \lambda_{l_1} \mu_{k_2} \lambda_{l_2} \cdots}_{0 \leq l_1 < k_2 \leq l_2 < k_3 \leq \dots \leq m}}^{n} \sum_{l_1 \mu_{k_2} \lambda_{l_2} \mu_{k_3} \cdots}^{n} = \frac{1}{n!}. \quad (27)$$

0

While the common Trotter-Suzuki decomposition relies exclusively on even orders, this allows us to also test *odd orders* of convergence. For example the third order, after choosing its one degree of freedom appropriately, has proven to be superior to comparable even orders in many of the applications. On the other hand, leaving the restrictions of Eq. (27) behind and conducting a free parameter search has shown to significantly improve results further. Therefore, unless stated otherwise, all presented approximations are optimized using the Basin-hopping algorithm as implemented by Python with starting points fulfilling Eq. (27). The explicit sets of parameters λ can be found in App. B.

The two separate steps of the hybrid decomposition scheme are illustrated in Fig. 2, where three exactly decomposed cubic QND gates are concatenated with optimized gate strengths in order to approximate a GKP state. Such GKP state generations are one of the possible applications of our method which we shall treat in more detail next.

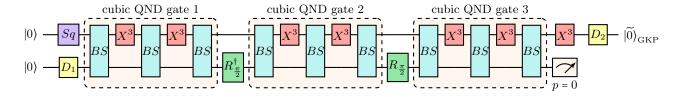


FIG. 2. Exemplary implementation of the presented hybrid decomposition scheme. Three exactly decomposed cubic QND gates are concatenated and their gate strengths are optimized based on the Trotter-Suzuki decomposition. Using an offline squeezing of 12.2 dB (violet), two displacements (yellow), two Fourier gates (green), nine beam splitters (blue), seven cubic phase gates (red) and a conditional homodyne measurement with a success probability of 0.2% gives a $|0\rangle_{\rm GKP}$ state with a fidelity of $\geq 90.5\%$. Explicit gate strengths can be found in App. B.

IV. APPLICATIONS

A. Approximating the qubit CZ gate

As a first application of our method we are going to look at a controlled-Z gate for photonic qubits, realizable via the two-mode gate $e^{i\pi\hat{n}_1\hat{n}_2}$. While single-qubit operations on (dual-rail) photonic qubits are easily implemented experimentally using the gates from the universal gate set, as discussed in Sec. II, an additional two-qubit entangling gate is needed to achieve universality. For this, there are various approaches [1, 53–55], and already several experimental demonstrations too [74–81], which typically, however, are either destructive (i.e., unheralded and postselected, thus relying upon destructive measurements of the signal qubits) or heralded and probabilistic.

On the other hand, the two-mode interaction for a controlled-Z gate can be decomposed as

$$e^{i\pi\hat{n}_1\hat{n}_2} = e^{i\sqrt{\pi}\hat{x}_a\hat{n}_1}e^{-i\sqrt{\pi}\hat{p}_a\hat{n}_2}e^{-i\sqrt{\pi}\hat{x}_a\hat{n}_1}e^{i\sqrt{\pi}\hat{p}_a\hat{n}_2},$$
 (28)

with the subscript *a* denoting an extra ancilla mode. Combining the approximated controlled phase rotation gate $S_{\lambda}(t)$ with a displacement gate,

$$\hat{M}^{(j)} \coloneqq e^{-i\sqrt{\pi}\hat{x}_a/2} S^{(a,j)}_{\lambda}(\sqrt{\pi}) \approx e^{i\sqrt{\pi}\hat{x}_a\hat{n}_j}, \qquad (29)$$

we can thus approximate the controlled-Z gate by simply applying the same gate four times,

$$e^{i\pi\hat{n}_{1}\hat{n}_{2}} \approx \hat{M}^{(1)}\hat{F}_{a}^{\dagger}\hat{M}^{(2)}\hat{F}_{a}^{\dagger}\hat{M}^{(1)}\hat{F}_{a}^{\dagger}\hat{M}^{(2)}\hat{F}_{a}^{\dagger}.$$
 (30)

Here the Fourier gate $\hat{F}_a = \exp(i\frac{\pi}{2}\frac{\hat{x}_a^2 + \hat{p}_a^2}{2})$ is performed on the ancilla and the superscripts indicate the different qubits (or modes) the operators act upon. In order to evaluate the quality of the approximated controlled-*Z* gate, we use the worst-case fidelity after tracing out the ancillary mode,

$$F_{wc} = \min_{|\psi\rangle, |\phi\rangle} F\left(\operatorname{tr}_{a}\left[\operatorname{CZ}_{\approx}|0\rangle_{a} |\psi\rangle_{1} |\phi\rangle_{2}\right], \operatorname{CZ}|\psi\rangle_{1} |\phi\rangle_{2}\right),$$
$$|\psi\rangle, |\phi\rangle \in \left\{\alpha |0\rangle + \beta |1\rangle \left||\alpha|^{2} + |\beta|^{2} = 1\right\},$$
(31)

with the fidelity of a density matrix and a pure state

$$F(\hat{\rho}, |\chi\rangle) = \langle \chi | \hat{\rho} | \chi \rangle.$$
(32)

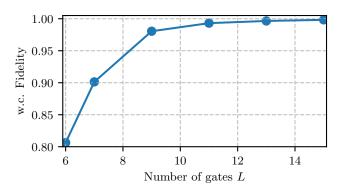


FIG. 3. Worst-case fidelity F_{wc} of the approximated controlled-Z gate for optimized parameter sets λ of different length L.

In Fig. 3 this worst-case fidelity is calculated for optimized parameter sets λ of different length L. The explicit parameter sets as well as the numerical calculations can be found in the appendix.

The results show that it is possible to achieve a highfidelity controlled-Z gate with close to ten cubic QND gates. Provided a source of deterministic single-mode cubic phase gates is available, this approximation could supersede the probabilistic controlled-NOT gates and allow for deterministic and universal quantum computing using photonic qubits. Moreover, Eq. (28) can, with little to no modification, be used to implement a CV self-Kerr as well as cross-Kerr gate (i.e., it can be applied and have the corresponding effect on CV states beyond just single-photon states like in the above scheme). While not further investigated in this work, both have a wide array of applications.

For instance, a unit-fidelity, non-Clifford gate on physical GKP qubits is possible with a self-Kerr-based interaction ~ \hat{n}^2 [28]. The CZ gate as discussed in this section could also be realized near-deterministically based on a (weak) cross-Kerr-interaction number-QND approach including feedforward [82], though the singlemode model for treating the naturally available nonlinear optical interactions in this case must be handled with care [83]. Compared with other schemes that aim at obtaining quartic Kerr-type interactions and either employ a very large number of elementary cubic or quartic gates [7, 33, 84] or a smaller number of then absolutely necessary quartic gates (such as single-mode quartic phase gates) [65], our scheme only requires elementary cubic single-mode gates of reasonable number. This is also distinct from the approach of Ref. [85] where a CV singlemode self-Kerr gate is obtained conditionally with Gaussian ancilla states and operations including homodyne measurements (even deterministically when feedforward operations are allowed), assuming a two-mode controlled phase rotation gate is available (e.g., based on Faraday interactions in atomic ensembles). Complementary to this, our work demonstrates how to optically get the controlled phase rotation gate in the first place and then how to combine four such gates (instead of just a single one [85]) to obtain CV Kerr gates in an unconditional and measurement-free fashion. Nonetheless, our decompositions for controlled phase rotation gates could also be applied to the scheme of Ref. [85].

Quantum error correction based on a system of sufficiently many physical, photonic qubits, for which the entangling gate discussed in this section works, would nevertheless come with a large experimental overhead. A more hardware-efficient, and hence potentially promising approach, makes use of bosonic quantum error correction codes with physical oscillator states clearly beyond (average) excitation (photon) numbers of one. An important candidate for this is the GKP code which we treat next.

B. GKP state generation

In general, quantum error correction on a system of qubits typically comes with a large computational and hence experimental overhead. In this context, an interesting approach towards an optical fault-tolerant quantum computer employs "brighter" optical oscillator states rather than optical dual-rail qubits to encode the logical qubits. The probably most prominent of these encodings is the GKP code presented by Gottesman, Kitaev and Preskill in 2001 [2], which already includes the possibility to correct errors that become manifest (and can be formally expanded) as small shifts in phase space. While experimental demonstrations of GKP-type states have been generally out of reach for many years and only happened very recently in the circuit-QED [86] and iontrap [87] platforms, an optical, photonics-based realization of these highly non-Gaussian, nonclassical states appears very challenging, though some theoretical proposals exist (see, e.g., Refs. [25, 26, 88-90]), some of which depending on Kerr-type "elementary" or other quartic gates [88, 91, 92]. Our schemes are solely based upon single-mode cubic gates (besides passive linear optics), unlike, for instance, the recent proposal of Ref. [14] that requires suitable quantum optical multi-mode Hamiltonians of cubic order.

In this section, we give a brief overview of GKP states,

codes, and gates, before we apply our optical gate decomposition method to a measurement-based [2] and a measurement-free [93] GKP state generation method. We shall also consider the creation of arbitrary logical GKP states including the so-called magic states.

1. GKP states, codes, and gates

The ideal GKP codewords are given by

$$|0_L\rangle = \sum_{s \in \mathbb{Z}} |x = ds\rangle, \quad |1_L\rangle = \sum_{s \in \mathbb{Z}} |x = d\left(s + \frac{1}{2}\right)\rangle, \quad (33)$$

where $\langle x|x = x_0 \rangle$ is the Dirac delta function $\delta(x-x_0)$ and $d \in \mathbb{R}$. They are unnormalizable and clearly unphysical states. However, they are orthogonal and can easily be distinguished by a homodyne measurement. Moreover, displacement errors in \hat{x} below a threshold of $\frac{d}{4}$ preserve the logical information. Using the Poisson summation formula we find that

$$|0_L\rangle = \sum_{s \in \mathbb{Z}} \left| p = \frac{2\pi}{d} s \right\rangle, \quad |1_L\rangle = \sum_{s \in \mathbb{Z}} (-1)^s \left| p = \frac{2\pi}{d} s \right\rangle, \quad (34)$$

with $\langle p|p = p_0 \rangle = \delta(p-p_0)$. Therefore the same holds true for displacement errors in \hat{p} below a threshold of $\frac{\pi}{d}$. This is remarkable, as an arbitrary error in a CV system can be expanded in terms of displacements,

$$\mathcal{E}(\hat{\rho}) = \int_{\mathbb{C}^2} \mathrm{d}\beta \,\mathrm{d}\beta' \,c(\beta,\beta') \cdot \hat{D}(\beta)\hat{\rho}\hat{D}^{\dagger}(\beta'), \qquad (35)$$

with the displacement operator $\hat{D}(\alpha) = \exp(\alpha \hat{a}^{\dagger} - \alpha^* \hat{a})$ [2]. The ideal GKP code can thus correct any error with sufficiently small support of $c(\beta, \beta')$. Choosing $d = 2\sqrt{\pi}$ so that $\frac{\pi}{d} = \frac{d}{4}$ is referred to as square GKP code. The logical gates of the DV universal gate set of Eq. (1) for the square code are given by

$$\hat{H}_L = e^{i\frac{\pi}{2}\frac{\hat{x}^2+\hat{p}^2}{2}}, \quad \hat{S}_L = e^{i\frac{\hat{x}^2}{2}}, \quad \text{CNOT}_L = e^{-i\hat{x}_1\hat{p}_2}.$$
 (36)

Moreover, the Pauli operators X_L , Y_L , and Z_L can be straightforwardly realized using displacements, especially $X_L = e^{-i\sqrt{\pi}\hat{p}}$ and $Z_L = e^{i\sqrt{\pi}\hat{x}}$. The stabilizers of the code can then be written as X_L^2 and Z_L^2 . The syndrome measurements for displacement errors in \hat{x} and \hat{p} can be done subsequently by (linearly) coupling the GKP-encoded signal qubit with a suitable GKP ancilla qubit followed by corresponding homodyne detections. Notably, provided GKP states are available, all these operations are Gaussian and thus comparably easy to realize experimentally. This is one of the main advantages of the GKP code.

One gate from the DV universal gate set that still has not been considered yet is the non-Clifford gate \hat{T} . In the original proposal, it was suggested to employ the relation

$$\hat{T}_L = \exp\left(\frac{i\pi}{4} \left(2\left(\frac{\hat{x}}{\sqrt{\pi}}\right)^3 + \left(\frac{\hat{x}}{\sqrt{\pi}}\right)^2 - 2\left(\frac{\hat{x}}{\sqrt{\pi}}\right)\right)\right), \quad (37)$$

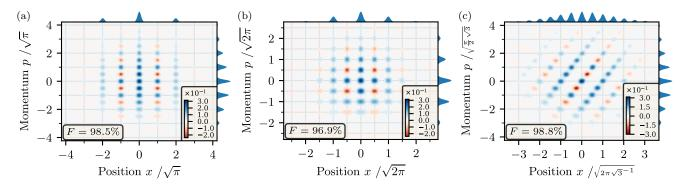


FIG. 4. Wigner functions of different approximated GKP states. (a) Approximated $|0\rangle_{\text{GKP}}$ state for $d = 2\sqrt{\pi}$, 12.2 dB squeezing (n = 5), and L = 7 cubic QND gates. (b) Approximated quanaught GKP state for $d = \sqrt{2\pi}$, 11.5 dB squeezing (n = 2), and L = 9 cubic QND gates. (c) Approximated hexagonal GKP state for $d = (2\pi\sqrt{3})^{1/2}$, 11.9 dB squeezing (n = 4), L = 9 cubic QND gates, $\delta = \frac{\pi}{2}$, and a -30° -phase rotation gate.

which holds true for the ideal GKP states. However, it was recently demonstrated that this operator is unsuitable for approximate finite-energy GKP states [27]. Instead, a "magic gate" can be obtained by "magic state injection", a technique similar to gate teleportation using a logical magic state $|T_L\rangle = \frac{|0_L\rangle + e^{i\frac{\pi}{4}}|1_L\rangle}{\sqrt{2}}$ as offline resource [94]. In general, it is possible to choose $d \neq 2\sqrt{\pi}$. For example, the so-called "qunaught state" $|q\rangle$ with $d = \sqrt{2\pi}$ fulfils $\hat{F} |q\rangle = |q\rangle$ and is useful when entangling two GKP states using a beam splitter to obtain a GKP Bell state [95]. Another common choice is the hexagonal GKP code with $d = 2(2\pi/\sqrt{3})^{\frac{1}{2}}$ and $\hat{H}_L = \hat{F}(\frac{\pi}{3})$ which can correct arbitrary displacements below the threshold $(\frac{\pi}{2\sqrt{3}})^{\frac{1}{2}}$, related to the closest packing of circles in two dimensions. The Wigner functions of different GKP states are shown in Fig. 4.

The most common and practical approach to obtain physical approximations of the ideal GKP states is to replace the Dirac delta functions by Gaussian curves of width k^{-1} and introduce an overall Gaussian envelope of width k. Therefore, the resulting states

$$\langle x|0\rangle_{\text{GKP}}(k,d) \propto \sum_{s\in\mathbb{Z}} \exp\left(-\frac{(ds)^2}{2k^2} - \frac{k^2(x-ds)^2}{2}\right)$$
 (38)

can be referred to as Gaussian GKP states, despite being highly non-Gaussian. In the case of high squeezing, where k is large, these Gaussian GKP states approach the ideal codewords and the probability to misidentify the two non-orthogonal states $|0\rangle_{\rm GKP}$ and $|1\rangle_{\rm GKP}$ becomes exponentially small,

$$P_{\rm Error} < \frac{2}{\pi k} e^{-\frac{\pi}{4}k^2}.$$
 (39)

Moreover, they fulfil the relation

$$|j\rangle_{\rm GKP} \propto \int_{\mathbb{C}} \mathrm{d}\alpha \, \exp\left(-|\alpha|^2 k^2\right) \hat{D}(\alpha) |j_L\rangle, \qquad (40)$$

with j = 0, 1 [96]. Hence, the Gaussian GKP states can be regarded as ideal GKP states that have undergone a coherent displacement error of Gaussian distribution. This implies that the presented operators do approach their corresponding logical gates for large k, as Gaussian gates act only linearly on the operators \hat{x} and \hat{p} . At the same time, this illustrates why the nonlinear operation defined in Eq. (37) does not converge to the gate \hat{T}_L even for high squeezing.

The process of error correction also stays unchanged for approximate GKP states, as the code was designed to correct small displacements. Although the intrinsic error of the approximation reduces the margin of external errors that can be successfully corrected, simulations show that even for relatively low squeezing, the GKP code outperforms other CV error correction codes when considering photon loss as source of error [97].

2. GKP state generation with conditional measurement

While basic operations on the GKP code space as well as error correction are easily implementable in an optical context, the creation of optical GKP codewords still has not been accomplished 20 years after the original GKP proposal. However, a creation scheme as old as the code itself can also be found in the original Ref. [2]: let a controlled phase rotation gate act upon a squeezed vacuum together with a "meter" and then measure the meter's phase (more recently, in Ref. [98], this idea was revisited with a focus on an implementation in the circuit-QED platform). We shall discuss this particular concept for GKP state generation in a little more detail.

Here, we intend to propose a slightly altered version, tailored to work in a purely optical setting, based on the presented decompositions. First, we start with a squeezed vacuum together with a displaced state as a meter. Second, we replace the controlled phase rotation

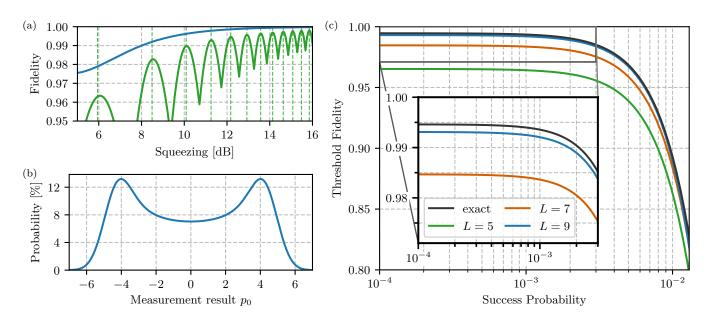


FIG. 5. Performance of the approximation for $d = 2\sqrt{\pi}$. (a) Fidelity to the target state $|0\rangle_{\text{GKP}}$ of the absolute value (blue) and after the phase correction (green) given $p_0 = 0$. The vertical green lines indicate the different *n*'s of Eq. (50). (b) Probability distribution of the homodyne measurement for a squeezing of 12.2 dB (n = 5). (c) Threshold fidelity against the success probability for different p_0 -conditionings $|p_0| \leq \text{const.}$ for a squeezing of 12.2 dB (n = 5) and different approximations to the controlled phase rotation gate. *L* represents the number of cubic QND gates used.

gate with our approximation to obtain

$$|\psi_{k,\alpha}(t)\rangle \coloneqq S_{\lambda}(t) \left(e^{-i\frac{\ln(k)}{2} \left(\hat{x}\hat{p} + \hat{p}\hat{x} \right)} |0\rangle \right)_1 \left(e^{-i\alpha\hat{p}} |0\rangle \right)_2.$$
(41)

Third, instead of phase estimation [98], we use a simple homodyne measurement in the quadrature p_2 whilst conditioning the measurement result to $p_0 \approx 0$. Solving the two differential equations

$$0 = S_{\lambda}(t) (\sqrt{2}\hat{a}_2 - \alpha) S_{\lambda}(-t) |\psi_{k,\alpha}(t)\rangle, \qquad (42)$$

$$0 = S_{\lambda}(t) \left(k^{-2} \hat{x}_1 + i \hat{p}_1 \right) S_{\lambda}(-t) \left| \psi_{k,\alpha}(t) \right\rangle, \qquad (43)$$

and normalizing the result, we obtain

$$\langle x_1, p_0 | \psi_{k,\alpha}(t) \rangle = \frac{N}{\sqrt{A}} \cdot \exp\left(\frac{-x_1^2}{2k^2} - \frac{B}{2A}p_0^2 - i\frac{\alpha}{A}p_0\right)$$

$$\times \exp\left(\frac{\alpha^2 P_{xx}[tx_1]}{2A}\right),$$

$$N = \frac{1}{\sqrt{\pi k}} \cdot \exp\left(i\varphi - \frac{\alpha_R^2}{2}\right),$$

$$(45)$$

with $A = P_{xx}[tx_1] + iP_{px}[tx_1]$, $B = P_{pp}[tx_1] - iP_{xp}[tx_1]$, the real part α_R and a global phase φ . Note that \sqrt{A} is meant as the solution to the differential equation

$$\frac{f'(x)}{f(x)} = \frac{1}{2} \frac{A'(x)}{A(x)}.$$
(46)

This means that its imaginary phase covers the full range of $(-\pi, \pi]$ instead of the common $(-\frac{\pi}{2}, \frac{\pi}{2}]$.

Before we look at the approximation's impact on the scheme, let us consider the case of an ideal controlled phase rotation gate. Replacing the polynomials with sine and cosine, respectively, we get

$$\langle x_1, p_0 | \psi_{k,\alpha}(t) \rangle \propto \exp\left(-\frac{x_1^2}{2k^2} - \frac{|\alpha|^2}{2}\sin^2(tx_1 + \delta)\right) \\ \times \exp\left(i\frac{tx_1}{2} + i\frac{|\alpha|^2}{4}\sin(2tx_1 + 2\delta)\right) \quad (47) \\ \times \exp\left(-ip_0 |\alpha|\exp(itx_1 + i\delta)\right),$$

with $\alpha = |\alpha| \cdot e^{i\delta}$. In order to obtain the correct spacing and squeezing of the GKP code, we must have $t = \pi/d$ and $|\alpha| = k/t$. The initial phase of the displaced state δ provides an elegant way of shifting the peaks, while keeping the Gaussian envelope centered. For the state $|0\rangle_{\text{GKP}}$, however, we will be setting it to $\delta = 0$.

With these parameters set, let us look at the terms of Eq. (47) line by line. The first line gives the absolute value of the waveform and approximates $\langle x|0\rangle_{\rm GKP}$ quite well for $k \gg 1$, since

$$\exp\left(-\frac{k^2d^2}{2\pi^2}\sin^2\left(\frac{\pi x}{d}\right)\right) \stackrel{k\gg1}{\approx} \sum_{s\in\mathbb{Z}} \exp\left(-\frac{k^2(x-ds)^2}{2}\right).$$
(48)

The second line gives the phase of the waveform. On the one hand, the first term is due to the negligence of the $-\frac{1}{2}$ term in $\hat{n} = \hat{x}^2 + \hat{p}^2 - \frac{1}{2}$ and easily corrected by introducing a corrective displacement of t/2. On the other hand, the

second term arises from the homodyne measurement and needs a bit more attention. As it takes the same form for every peak, it is sufficient to regard its impact on the fidelity of two single Gaussians,

$$\left| \int e^{-k^2 \varepsilon^2} \exp\left(i\frac{k^2 d^2}{4\pi^2}\sin\left(\frac{2\pi\varepsilon}{d}\right) - i\varepsilon \cdot c\right) d\varepsilon \right|$$

$$\approx \int e^{-\varepsilon^2} \cos\left(\frac{c'}{k}\varepsilon - \frac{\pi}{3kd}\varepsilon^3 + \mathcal{O}\left(\frac{1}{k^3}\right)\right) \frac{d\varepsilon}{k}$$

$$= \int e^{-\varepsilon^2} \left(-\frac{c'^2}{k^2}\frac{\varepsilon^2}{2} + \frac{c'}{k^2}\frac{\pi\varepsilon^4}{3d} + \mathcal{O}\left(\frac{1}{k^4}\right)\right) \frac{d\varepsilon}{k} + \text{const.}$$
(49)

$$= \frac{\sqrt{\pi}}{k^3} \left(-\frac{c'^2}{4} + c'\frac{\pi}{4d} + \mathcal{O}\left(\frac{1}{k^2}\right)\right) + \text{const.},$$

with an additional displacement c and $c' = -c + k^2/2t$. Consequently, given $k \gg 1$, the approximation is best for $c = k^2/2t - t/2$ and a total corrective displacement of $k^2/2t$. On the other hand, in order to take the same form for every peak, the additional displacement must fulfil $c = 2t \cdot n$ with $n \in \mathbb{Z}$. This leads us to the following condition for the optimal squeezing parameter:

$$k = 2t\sqrt{n+1/4}, \quad n \in \mathbb{Z}.$$
(50)

When states with different spacing t but identical squeezing k are needed, it is useful to choose a squeezing parameter for which both states show minimal deviation from the optima, for example $2\sqrt{n+1/4} + 1/20} = \sqrt{n'+1/4} - 1/20}$. The performance of this correction as well as the absolute value approximation can be seen in Fig. 5a. A change of the fixed peak spacing d whilst keeping n constant is found to have a negligible effect on the calculated fidelities.

The third line gives the error introduced by a measurement result of $p_0 \neq 0$. Although this term will later prove useful in the creation a GKP magic state, here it is nothing but an uncorrectable but preventable error. Accepting a larger interval of measurement results p_0 increases the maximum error, while a smaller acceptance interval lowers the success probability. The introduced errors and success probabilities for a squeezing of 12.2 dB (n = 5) can be found in Fig. 5c. Larger n, whilst leading to an increased maximum fidelity, are found to be accompanied by smaller success probabilities.

Up to now we have not considered the impact of an approximated controlled phase rotation gate yet. In order to do so, we optimize parameter sets λ of different length L to maximize the fidelity of the approximation and its target state for $p_0 = 0$. The results are plotted in Fig. 5c. They show that it is possible to achieve a practically perfect approximation to the controlled phase rotation gate with less than ten as well as fidelities over 96% with merely five cubic QND gates. As a general rule, the more peaks the target state has, the more gates are needed to approximate it properly. Hence, states such as +-, qunaught, and hexagonal GKP states tend to need a higher squeezing as well as a higher operator count to

achieve the same fidelities as the $|0\rangle_{\rm GKP}$ state. The resulting Wigner functions of the different GKP states considered here, given similar squeezing and operator counts, are shown in Fig. 4.

Note that all these GKP states can be created using 2L + 1 cubic phase gates of the same gate strength. This is demonstrated in the exemplary circuit of Fig. 2 and is likely to be significant for their experimental feasibility. In fact, a recent experimental demonstration [6] would correspond to a cubic-phase-gate strength parameter r in Eq. (7) as $r \approx 0.17$. In App. B we present optimized parameter sets where for the scheme of Fig. 2 we can choose all gate strengths identical and below a value of 0.17. Weaker gate strengths may allow to improve the final state fidelities for larger gate concatenations. When sticking to the scheme of Fig. 2 the optimized non-identical gate strengths include a maximal value of 0.13 (see App. B).

3. Creating a GKP magic state

Besides creating the logical GKP codewords, there is one more obstacle to overcome in order to achieve full universality with optical GKP qubits: a qubit non-Clifford gate such as \hat{T} that acts logically in the corresponding way when applied upon GKP states, like \hat{T}_L of Eq. (37) as originally proposed in Ref. [2] and discussed in Secs. II A and IV B1. The original approach though performs rather poorly on finitely squeezed states [27] and an optimized version was found to saturate at a logical fidelity of about 95% for high squeezing [5]. The more promising approach is therefore the gate teleportation of a magic state $|0\rangle + e^{i\frac{\pi}{4}}|1\rangle$ [2, 5], as was also mentioned before. Here we want to discuss how our optical GKP creation scheme can be used to approximate a GKP magic state. The underlying idea is to change the p_0 -conditioning and make use of the introduced error.

Let us take a look at the p_0 -dependence of Eq. (47),

$$\exp\left(-ip_0\frac{kd}{\pi}\exp(itx_1)\right).\tag{51}$$

Accepting the measurement result only when $p_0\approx \frac{\pi^2}{8kd}$ we obtain a phase of

$$\exp\left(i\frac{\pi}{4}\frac{1-\cos(tx_1)}{2}\right),\tag{52}$$

up to a global phase. This is a fairly good approximation of a logical \hat{T} gate in the sense that every second GKP peak obtains a phase of $e^{i\frac{\pi}{4}}$. This means, however, that in order to get a magic state, we need to start with a peak spacing of $d = \sqrt{\pi}$ provided with a $|+\rangle_{\text{GKP}}$ state. When using the same squeezing as for the $|0\rangle_{\text{GKP}}$ state, this implies that the fidelity of the magic state will be inherently worse. The resulting fidelity saturates at 94.8% for a comparable squeezing of 12.0 dB (n = 1) independent of the operator count L, but with a higher success

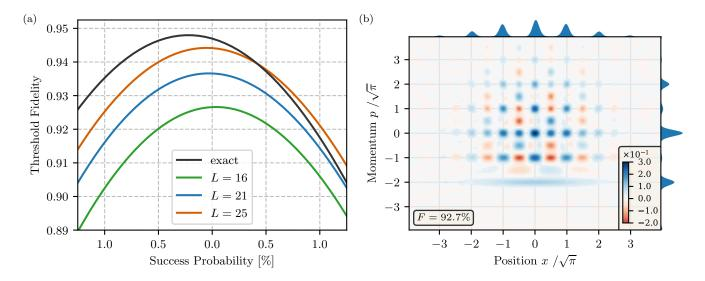


FIG. 6. Approximating a GKP magic state. (a) Fidelity to the target state $|T\rangle_{\text{GKP}}$ plotted against the success probability for a squeezing of 12.0 dB (n = 1) and different approximations to the controlled phase rotation gate. L represents the number of cubic QND gates employed. As the fidelity is not symmetric around $p_0 = \frac{\pi^2}{8kd}$, success is defined one-sided: const. $\leq p_0 \leq \frac{\pi^2}{8kd}$ to the left and $\frac{\pi^2}{8kd} \leq p_0 \leq \text{const.}$ to the right. (b) Approximated $|T\rangle_{\text{GKP}}$ state using $d = \sqrt{\pi}$, $p_0 = \frac{\pi^2}{8kd}$, 12.0 dB squeezing (n = 1) and L = 16.

Encoding	State	t	p_0	δ
Square	$ 0\rangle_{\rm GKP}$	$\sqrt{\pi}/2$	0	0
Square	$ 1\rangle_{\rm GKP}$	$\sqrt{\pi}/2$	0	$\frac{\pi}{2}$
Qunaught	$\left q\right\rangle_{\rm GKP}$	$\sqrt{\pi/2}$	0	0
Hexagonal		$(\pi/(2\sqrt{3}))^{1/2}$	0	$\frac{\pi}{2}$
Square	$ T\rangle_{\rm GKP}$	$\sqrt{\pi}$	$\frac{\pi}{8 \alpha }$	0

TABLE I. Parameters used to approximate GKP states of different encodings.

probability (see Fig. 6). In order to obtain higher fidelities, a higher squeezing must be chosen, for example, a squeezing of 14.5 dB (n = 2) allows for fidelities up to 97.7%. It might also be possible to use the more accurate logical GKP states in order to distil magic states of higher fidelity. On the other hand, the scheme presented in the next section can be used to create a magic state from a high-fidelity $|0\rangle_{\rm GKP}$ state. Let us finally mention that when using $|+\rangle_{\rm GKP}$ states to initiate the logical qubits, logical qubits and magic states could be generated in parallel given a two-part acceptance interval for the measurement outcomes.

4. Measurement-free GKP state generation

One of the main advantages of a purely optical quantum computer is the achievable clock rate. Therefore it would be desirable to have a deterministic, measurementfree scheme as opposed to the probabilistic GKP state creation of the preceding sections. In Ref. [93], the authors present a measurement-free GKP creation scheme using the Rabi-type Hamiltonian gates $e^{i\hat{p}\hat{\sigma}_x}$ and $e^{i\hat{x}\hat{\sigma}_y}$ which are readily available in trapped-ion and superconducting circuit platforms (with the spin operators acting upon a real or an "artificial" two-level atom, respectively). In fact, there are already experimental demonstrations in these platforms based on similar concepts [99, 100]. Here, however, we shall apply our decomposition results for purely optical Rabi-type Hamiltonians of Sec. III C to the GKP state generation scheme of Ref. [93].

Using the gates $U_k = e^{iu_k \hat{x}\hat{\sigma}_y}$, $V_k = e^{iv_k \hat{p}\hat{\sigma}_x}$, and $W_k = e^{iw_k \hat{x}\hat{\sigma}_y}$ and applying them on an infinitely squeezed state $|x_0\rangle$ and a qubit ancilla state $\alpha |+\rangle + \beta |-\rangle$ as an input, one obtains

$$W_{k}V_{k}U_{k}|x_{0}\rangle(\alpha|+\rangle+\beta|-\rangle)$$

$$=W_{k}V_{k}|x_{0}\rangle(A|+\rangle+B|-\rangle)$$

$$=W_{k}(A|x_{0}-v_{k}\rangle|+\rangle+B|x_{0}+v_{k}\rangle|-\rangle)$$

$$=\cos(w_{k}x_{0})(A|x_{0}-v_{k}\rangle\mp B|x_{0}+v_{k}\rangle)\left\{|_{0}^{11}\right\}$$

$$+\sin(w_{k}x_{0})(\pm A|x_{0}-v_{k}\rangle-B|x_{0}+v_{k}\rangle)\left\{|_{1}^{0}\right\}, \text{ if } v_{k}w_{k}=-\frac{\pi}{4}$$

$$(53)$$

with

$$A = \alpha \cdot \cos(u_k x_0) - \beta \cdot \sin(u_k x_0), \tag{54}$$

$$B = \beta \cdot \cos(u_k x_0) + \alpha \cdot \sin(u_k x_0). \tag{55}$$

As we can see, the displacement gate V_k displaces $|x_0\rangle$ depending on the state of the qubit, effectively splitting it in two. The disentangling gate W_k then disentangles qubit and qumode again if and only if $v_k w_k = \pm \frac{\pi}{4}$ and

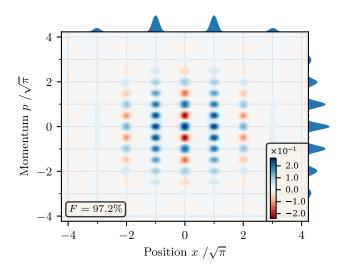


FIG. 7. Approximating a $|1\rangle_{\text{GKP}}$ state using the measurement-free protocol of Ref. [93] with N = 2, a squeezing of 11.5 dB, $u_2 = 0.093$, and L = 60 CV Toffoli gates for each of the four approximated Rabi-type Hamiltonians.

 $w_k x_0 = m \cdot \frac{\pi}{2}$ with $m \in \mathbb{Z}$. The preparation gate U_k , on the other hand, rotates the ancilla qubit depending on the position x_0 and together with the original qubit state determines the amplitudes of the two resulting squeezed states $|x_0 - v_k\rangle$ and $|x_0 + v_k\rangle$.

When repeating this procedure N times it is thus possible to split the original $|x_0\rangle$ state into a sum of 2^N distinct position states. Starting with $|x_0 = 0\rangle |0\rangle$ and choosing the v_k and w_k to be

$$v_k = \begin{cases} -\sqrt{\pi} 2^{N-1}, & \text{if } k = 1, \\ +\sqrt{\pi} 2^{N-k}, & \text{if } k > 1, \end{cases}$$
(56)

$$w_k = \begin{cases} -\frac{\sqrt{\pi}}{4} 2^{-(N-k)}, & \text{if } k < N, \\ +\frac{\sqrt{\pi}}{4}, & \text{if } k = N, \end{cases}$$
(57)

we obtain the state

$$\left(\sum_{k=1}^{2^{N}} c_{k} \left| (2k-1-2^{N})\sqrt{\pi} \right\rangle \right) |0\rangle \approx |1\rangle_{\text{GKP}} |0\rangle.$$
 (58)

The weights of the different peaks c_k are determined by the strengths of the preparation gates u_k . Different sets of the latter optimized for different figures of merit can be found in Ref. [93]. Note that generally setting $u_1 = 0$ and combining the operators W_k and U_{k+1} reduces the number of required Hamiltonians to 2N. When introducing finitely squeezed states as an input, the preparation and disentangling gates are no longer exact. After tracing out the qubit ancilla, this leads to a mixed final state. Measuring the ancilla qubit after each iteration could therefore provide pure final states together with overall higher fidelities. However, this is not necessary, as the measurement-free scheme on its own is already able to produce high-fidelity states for simply $N \ge 2$. Replacing the Rabi-type Hamiltonian gates with the presented approximations using the $T_{\lambda}(t)$ gate on an optical qumode together with an optical dual-rail (Schwinger spin- $\frac{1}{2}$) qubit, we are able to translate this protocol into a purely optical setting. The resulting $|1\rangle_{\rm GKP}$ state for N = 2, a squeezing of 11.5 dB, $u_2 = 0.093$, and L = 60 CV Toffoli gates for each of the four approximated Hamiltonians can be seen in Fig. 7. The results show that it is possible to deterministically create GKP states using only single-mode cubic phase gates, beam splitters, phase rotations, and offline squeezing together with an offline single-photon qubit ancilla state.

However, the number of gates needed to properly approximate this protocol is significantly higher than for the probabilistic one. This can be attributed to two factors. On the one hand, due to an already computationally expensive fidelity calculation, in this case we refrained from doing a parameter optimization and instead used the third-order set $\lambda = (0.397, -0.794, -0.0325, 1.54, 0.636, 0.254)^T$, which had proven effective in previous applications. On the other hand, the relatively high gate strength $v_1 = 2\sqrt{\pi}$ (corresponding to a $d = \frac{\sqrt{\pi}}{2}$ in the probabilistic scheme) is generally harder to approximate, as this increases the number of relevant sine/cosine periods.

5. Creating arbitrary logical GKP states

Another useful application of the above protocol is the creation of arbitrary logical states. While simple changes in the parameters u_k , v_k , and w_k are sufficient to obtain states of non-square encodings such as rectangular and hexagonal $|1\rangle_{\rm GKP}$ states [93], modifying the initial state of the ancilla qubit enables us to create arbitrary logical states. Choosing $u_1 = 0$, $v_1 = -\frac{\sqrt{\pi}}{2}$, and $w_1 = \frac{\sqrt{\pi}}{2}$ together with an additional displacement and a $|0\rangle_{\rm GKP}$ state as an input, we have

$$\exp\left(i\frac{\sqrt{\pi}}{2}\hat{p}\right)W_{1}V_{1}U_{1}\left(\sum_{k\in\mathbb{Z}}c_{k}\left|2k\sqrt{\pi}\right\rangle\right)(\alpha\left|+\right\rangle+\beta\left|-\right\rangle)$$
$$=\sum_{k\in\mathbb{Z}}c_{k}\cdot(-1)^{k}\left(\alpha\left|2k\sqrt{\pi}\right\rangle+\beta\left|(2k-1)\sqrt{\pi}\right\rangle\right)|0\rangle.$$
 (59)

Alternatively, the same result can be obtained for a $|1\rangle_{\rm GKP}$ state as an input by straightforward modifications to the parameters.

Two aspects of the final state still need to be addressed. First, the term $(-1)^k$ is clearly unwanted and in the original proposal of Ref. [93], it gets corrected by a displacement in p. This, however, introduces linear error terms. Another option is to run the protocol twice choosing $\alpha = 1$ and $\beta = 0$ on the first run. Moreover, both GKP creation schemes presented in this work can naturally compensate for this term: in the probabilistic scheme this is done by choosing $n = n_0 + \frac{1}{2}$ with $n_0 \in \mathbb{N}$, while in the deterministic protocol it is sufficient to invert the sign of w_N . Second, shaping the overall form of the peaks using U_1

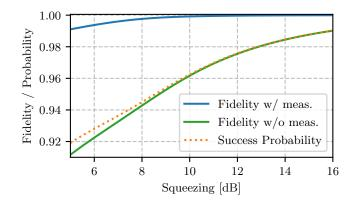


FIG. 8. Performance of the protocol of Eq. (59) applied on a Gaussian $|0\rangle_{\rm GKP}$ state as in Eq. (38) with alternately signed peaks and varying squeezing as an input. The green line gives the fidelity to the magic state $\frac{1}{\sqrt{2}}|0\rangle_{\rm GKP} + \frac{(1+i)}{2}e^{i\sqrt{\pi}\hat{p}}|0\rangle_{\rm GKP}$ after tracing over the ancilla qubit. The blue and orange dotted lines, respectively, show the fidelity and success probability when measuring the ancilla qubit.

mixes the coefficients α and β , and is thus problematic for some aspired states. Moreover, while using a $|0\rangle_{\rm GKP}$ state displaced by $\sqrt{\pi}$ as $|1\rangle_{\rm GKP}$ state has a negligible effect on the fault tolerance of the code, it heavily influences the calculated fidelities (as much as 10% for a squeezing of 11.5 dB). In order to not distort the results, the fidelities are therefore calculated towards the target state $\alpha |0\rangle_{\rm GKP} + \beta \exp(i\sqrt{\pi}\hat{p}) |0\rangle_{\rm GKP}$ instead of the usual $\alpha |0\rangle_{\rm GKP} + \beta |1\rangle_{\rm GKP}$.

In order to test the protocol we are again going to look at the creation of a GKP magic state. Not yet considering the gate approximations, its core performance for different squeezing levels when choosing $\alpha = 1/\sqrt{2}$ and $\beta = (1 + i)/2$ is plotted in Fig. 8. The results show that when tracing over the qubit ancilla the fidelity of the resulting mixed state is highly dependent on the squeezing level of the input. Measuring the qubit ancilla, on the other hand, gives a pure state with significantly increased fidelity.

Incorporating the gate approximations of the optical setting, the operators of Eq. (59) can be rewritten as

$$\exp\left(i\frac{\sqrt{\pi}}{2}\hat{p}\right)\hat{F}_3T_{\lambda}\left(\frac{\sqrt{\pi}}{2}\right)\hat{F}_3^{\dagger}\hat{F}_1^{\dagger}T_{\lambda}\left(\frac{\sqrt{\pi}}{2}\right)\hat{F}_1.$$
 (60)

Consequently, creating a GKP magic state from a given $|0\rangle_{\rm GKP}$ state enables the repeated use of the same approximated Rabi-type Hamiltonian gate $T_{\lambda}(t)$ and, as its gate strength is comparably low, allows to approximate the results of Fig. 8 well using no more than 10 CV Toffoli gates. This is in stark contrast to the creation of a $|1\rangle_{\rm GKP}$ state from scratch using the same protocol. It is therefore close at hand to combine the probabilistic creation of a high fidelity $|0\rangle_{\rm GKP}$ state with Eq. (60). The resulting magic state after measuring the ancilla qubit can be seen in Fig. 9. This shows that it is possible

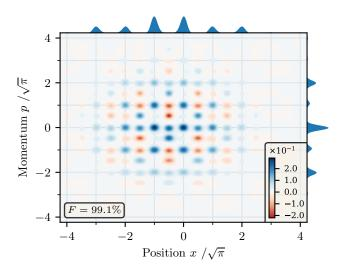


FIG. 9. Approximating a GKP magic state using a combination of the two presented creation methods. First, a $|0\rangle_{\text{GKP}}$ state with alternately signed peaks is created using the probabilistic scheme with $d = 2\sqrt{\pi}$, 11.7 dB squeezing (n = 4.5), and $L_1 = 9$ cubic QND gates. Then the protocol of Eq. (59) with $\alpha = 1/\sqrt{2}$ and $\beta = (1+i)/2$ is approximated using $L_2 = 11$ CV Toffoli gates for the two Rabi-type Hamiltonians. Finally, the dual-rail qubit is measured with a success probability of 93.7%. Without the measurement the same procedure gives a mixed state with a fidelity of 95.3%.

to obtain high-fidelity GKP magic states even for relatively low squeezing and a reasonable number of cubic QND as well as CV Toffoli gates. At the same time, it emphasizes the notion that, as opposed to the probabilistic schemes, the deterministic creation of arbitrary logical GKP states, whilst possible, still comes with high requirements on the amount of experimental resources.

V. EXPERIMENTAL IMPERFECTIONS: PHOTON LOSS

Let us now consider the effect of experimental errors on the presented approximations. In a purely optical setup, these are primarily comprised of photon loss as well as imperfect gates from the universal gate set. As an exhaustive analysis of these errors and their impact on the different schemes goes beyond the scope of this work, we are going to focus on one exemplary case: the effect of photon loss on the circuit of Fig. 2.

Photon loss can be modelled by introducing a beam splitter $B_{1a}(s)$ with the reflectivity $\eta \equiv \sin(s) \ll 1$ which reflects a part of the given light mode out into a second mode $|0\rangle_a$ representing the environment. Two of these loss beam splitters are then needed to cover the two modes of the circuit. Moreover, there are four places in the circuit where they can be positioned, namely after each of the three cubic QND gates as well as after the squeezed and displaced input states. This is shown in

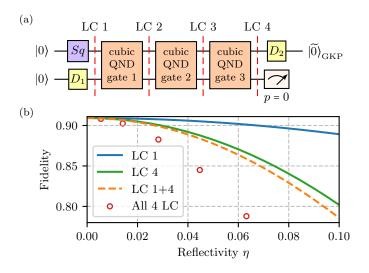


FIG. 10. Effects of photon loss on the circuit of Fig. 2. (a) Positioning of the different photon-loss channels. Each channel consists of two loss beam splitters with a reflectivity of η , one per mode. (b) Impact on the fidelity of the approximated GKP state for different sets of active photon-loss channels.

Fig. 10a. The impact of these eight loss beam splitters on the fidelity of the resulting GKP state in dependence of the reflectivity η can be seen in Fig. 10b. Besides including all these eight loss beam splitters, the effect of faulty input states and a single erroneous cubic QND gate on their own is also shown. On the one hand, we find that errors of the input states impact the resulting GKP state less than errors occurring later on in the circuit. On the other hand, even for photon loss taking place throughout the scheme the fidelity of the final state still converges to its no-loss value surpassing 90% for $\eta < 0.015$. Note that the reflectivity parameter that represents the effect of photon loss in our model describes the fraction of the signal mode operator's amplitude (and not the intensity or photon number) which is subtracted from the signal. The more standard photon loss probability would then be η^2 , corresponding to a photon transmission of $1 - \eta^2$.

Another observation is that the impact of multiple errors is less than the sum of their individual impacts. Thus several small errors are less harmful than one large one. To which degree these findings hold for other sources of error and the different applications remains untested. It is crucial that the circuits that we derived for various applications are sufficiently short, i.e., contain only a small number of CV cubic gates, unlike previous decomposition schemes that rely upon commutator approximations [7, 33] or also higher nonlinear, namely quartic elementary CV gates [65, 84]. In particular, the GKP state generations are not fault-tolerant, since the initial quantum optical resource states (Gaussian or single-photon states) are not protected against lossy or even faulty CV gates by a quantum error correction code – the encoded, protected GKP state will only be the result of the application of the CV gate sequences. Nonetheless, the tolerable loss rates that we obtained above are comparable with the values proposed in other schemes and error or loss rates of the order 10^{-3} or 10^{-4} (per gate) are not an uncommon requirement of fault-tolerant schemes that are already based on concatenated quantum error correction codes (these thresholds may be reduced, but the necessary codes may then be more complicated which again would have a negative impact on potential experiments).

Note that for some of the other applications that are possible with our decompositions, loss or fault tolerance can be provided. An example for this would be a non-Clifford gate on GKP qubits that approaches unit fidelity with high-quality GKP states based on a self-Kerr interaction ~ \hat{n}^2 [28]. In this case, the states are protected to some extent against the effect of physical CV error channels, also when sequences of CV gates are applied, provided the GKP states are of sufficient quality [42, 43, 101]. Nevertheless, also for this application, to combine fault tolerance with scalability (even when a time-domain approach is employed [58, 59]), it is useful to minimize the length of the CV circuits. In previous schemes, decompositions for Kerr-type gates would be typically based on long gate sequences involving commutator approximations [7, 33, 84] or at least quartic elementary CV gates [65]. Generally, the results give confidence that the approximations presented in this work can function even within the inherently noisy experimental setting, provided an appropriate threshold.

VI. CONCLUSION

In conclusion, we have demonstrated that a limited number of single-mode CV cubic phase gates - the canonical non-Gaussian gate of standard CV quantum computation - is a useful and sufficient resource for various elements in photonic quantum computation. This includes optical schemes for DV and CV quantum information processing. In particular, "gates" that rely on quartic Kerr Hamiltonians and their corresponding unitaries can be of use in processing single-photon qubits as well as more general, Gaussian or non-Gaussian CV states. Unlike existing schemes that typically rely on complicated commutator approximations and hence require long CV gate sequences, our decomposition method is "hybrid": it employs exact decompositions when possible (for those gates that do not mix the x and p variables) and efficient approximations, without commutators or even nested commutators, when needed (for those gates that do mix the x and p variables).

We have explicitly analyzed the performance of our method for three applications: (i) a two-qubit two-photon, entangling controlled-Z gate, (ii) a homodynemeasurement-based, conditional, optical GKP state generation scheme based on Gaussian resource states, and (iii) a measurement-free, optical GKP state generation scheme based on Gaussian and single-photon resource states. Our quantitative results imply that a small number of single-mode cubic phase gates together with CV Fourier gates and beam splitters is sufficient to create high-fidelity GKP states, in the form of standard logical Pauli eigenstates or even "magic states", and also to realize a deterministic, two-qubit two-photon controlled-Z gate in an optical setting. Consequently, single-mode cubic phase gates are a suitable resource for all-optical, fault-tolerant, universal quantum computing.

More specifically, it was shown that the hybrid gate decomposition scheme consisting of exact decomposition techniques and efficient trotterization is a powerful tool in creating non-Gaussian gates in an optical context. We were able to build a two-mode controlled phase rotation gate $e^{i\hat{x}_1\hat{n}_2}$ as well as the three Rabi-type Hamiltonians corresponding to the three-mode unitaries $e^{i\hat{x}_1\hat{\sigma}_x}$, $e^{i\hat{x}_1\hat{\sigma}_y}$, and $e^{i\hat{x}_1\hat{\sigma}_z}$ where the spin operators refer to the two-mode Schwinger representation. Testing their performance in different applications for photonic qubits, qumodes, as well as a mixture of both, it was shown that in most cases less than 30 single-mode cubic phase gates are already sufficient in providing a good approximation.

Regarding an optical creation of GKP states, this represents a significant improvement over previously known optical generation schemes based on the application of CV circuits that include nonlinear gates or possibly even based on schemes that employ a "Gaussian Boson Sampling" setup with optical Gaussian resource states, linear optics, and (to a certain extent) photon-number-resolving detectors. What the latter schemes have in common is a typically rather low success probability, while the state fidelities can be, in principle, very high (though practically, the state quality and, generally, the scalability strongly depend on the accuracy of the photon-numberresolving detectors). In order to synchronize the optical quantum states and make them available when needed quasi on demand, the effect of the small success probabilities could be circumvented by the use of all-optical, cavity-based quantum memories [102]. These would even allow to optically store complicated, phase-sensitive, CV states such as GKP states [103].

However, too low state generation efficiencies require very long quantum storage. The all-optical quantum memories experimentally demonstrated so far have "lifetimes" of the order of 100 ns. Thus, an event rate of 10^7 Hz would effectively lead to an on-demand source. Assuming a broadband source of especially Gaussian (squeezed) resource states, considering our conditional GKP state generation scheme, a 10 GHz repetition rate or equivalently 10^{10} pulses per second would be feasible. A success probability for the conditional state generation of the order of 10^{-3} would then result in a quasion-demand GKP qubit source. Our calculations suggest that GKP state fidelities around 0.995 are possible for such values of the success probability, though assuming an ideal, loss-free scheme (we also presented a short loss analysis which implies demanding loss thresholds, but confirms the in-principle functioning of our scheme).

In order to fully realize such a scheme, also the elemen-

tary single-mode cubic phase gates could be incorporated quasi-on-demand by combining cubic-phase-gate teleportation techniques with all-optical quantum memories of ~ 100 ns lifetime. Recall that the efficient methods of gate teleportation can be employed both for the elementary cubic gates [4] and for so-called magic gate teleportation on GKP qubits [5].

More specifically, for universal quantum computing on GKP qubits, a non-Clifford gate is needed, and the original idea [2] of using a single-mode cubic phase gate directly for this purpose never gives a unit-fidelity gate for physical GKP qubits – not even in the limit of large GKP squeezing and not even when assuming that all CV gates are ideal [27]. A possible alternative then is a teleportation-based scheme that employs GKP magic states [5]. We showed that our approach also can be used to obtain high-fidelity GKP magic states. Yet again another option would be to directly apply a quartic self-Kerr gate upon the GKP qubits which, in principle, would allow for a unit-fidelity gate operation [28]. Our decomposition method can be applied to this gate and this shows that a sufficiently long sequence of single-mode cubic phase gates, combined with CV Fourier gates and linear optics (and Gaussian ancilla states), does lead to a unit-fidelity non-Clifford GKP gate. The basic assumption here is that all single-mode cubic phase gates are ideal and so applying them many times does not accumulate any errors different from those that may originate from the finite GKP squeezing. This is the same basic assumption as in previous analyses [5, 27]. However, we do not need any complicated and inefficient commutator approximations or any higher-order elementary CV gates (such as quartic phase gates) to arrive at the conclusion of the in-principle availability of a physical, unit-fidelity, non-Clifford GKP gate based on elementary, nonlinear single-mode CV gates.

Considering the advances of experimental single-mode cubic phase gates [6], it is hoped that these results may lead the way towards an experimental realization of optical GKP states as well as other applications. One further example of the latter might be the possibility of optical quantum simulations of spin-spin and spinboson Hamiltonians in many-body physics beyond the quadratic bosonic approximations. Besides, as all four relevant Hamiltonians of our schemes are experimentally available in trapped-ion and superconducting circuit platforms, there is a multitude of existing applications which the presented approximations could help bring into the optical context. The scope of this hybrid gate decomposition scheme thus reaches far beyond the creation of optical GKP states or two-qubit two-photon entangling gates.

ACKNOWLEDGEMENT

We acknowledge funding from the BMBF in Germany (QR.X and PhotonQ), from the EU/BMBF via QuantERA (ShoQC), and from the Deutsche Forschungsgemeinschaft (DFG, German Research Foundation) – Project-ID 429529648 – TRR 306 QuCoLiMa ("Quantum Cooperativity of Light and Matter").

- E. Knill, R. Laflamme, and G. J. Milburn, A scheme for efficient quantum computation with linear optics, Nature 409, 46 (2001).
- [2] D. Gottesman, A. Kitaev, and J. Preskill, Encoding a qubit in an oscillator, Physical Review A 64, 10.1103/physreva.64.012310 (2001).
- [3] S. D. Bartlett and W. J. Munro, Quantum teleportation of optical quantum gates, Phys. Rev. Lett. 90, 117901 (2003).
- [4] K. Miyata, H. Ogawa, P. Marek, R. Filip, H. Yonezawa, J.-i. Yoshikawa, and A. Furusawa, Implementation of a quantum cubic gate by an adaptive non-gaussian measurement, Phys. Rev. A 93, 022301 (2016).
- [5] S. Konno, W. Asavanant, K. Fukui, A. Sakaguchi, F. Hanamura, P. Marek, R. Filip, J.-i. Yoshikawa, and A. Furusawa, Non-clifford gate on optical qubits by nonlinear feedforward, Phys. Rev. Research 3, 043026 (2021).
- [6] A. Sakaguchi, S. Konno, F. Hanamura, W. Asavanant, K. Takase, H. Ogawa, P. Marek, R. Filip, J. Yoshikawa, E. Huntington, H. Yonezawa, and A. Furusawa, Nonlinear feedforward enabling quantum computation (2022), arXiv:2210.17120 [quant-ph].
- [7] S. Lloyd and S. L. Braunstein, Quantum computation over continuous variables, Phys. Rev. Lett. 82, 1784 (1999).
- [8] S. L. Braunstein and P. van Loock, Quantum information with continuous variables, Rev. Mod. Phys. 77, 513 (2005).
- [9] N. C. Menicucci, P. van Loock, M. Gu, C. Weedbrook, T. C. Ralph, and M. A. Nielsen, Universal quantum computation with continuous-variable cluster states, Phys. Rev. Lett. 97, 110501 (2006).
- [10] C. Weedbrook, S. Pirandola, R. García-Patrón, N. J. Cerf, T. C. Ralph, J. H. Shapiro, and S. Lloyd, Gaussian quantum information, Rev. Mod. Phys. 84, 621 (2012).
- [11] N. K. Langford, S. Ramelow, R. Prevedel, W. J. Munro, G. J. Milburn, and A. Zeilinger, Efficient quantum computing using coherent photon conversion, Nature 478, 360 (2011).
- [12] S. L. Braunstein and R. I. McLachlan, Generalized squeezing, Phys. Rev. A 35, 1659 (1987).
- [13] K. Banaszek and P. L. Knight, Quantum interference in three-photon down-conversion, Phys. Rev. A 55, 2368 (1997).
- [14] R. Yanagimoto, R. Nehra, R. Hamerly, E. Ng, A. Marandi, and H. Mabuchi, Quantum nondemolition measurements with optical parametric amplifiers for ultrafast universal quantum information processing (2022), arXiv:2209.01114 [quant-ph].
- [15] Note that in the terminology of nonlinear optics, the cubic and the quadratic Hamiltonians are associated with $\chi^{(3)}$ and $\chi^{(2)}$ interactions, respectively. This is the terminology used in Ref. [14], while $\chi^{(3)}$ interactions are typically much weaker than $\chi^{(2)}$ interactions. In terms of the mode operators, however, the $\chi^{(3)}$ interaction would be of 4th order (a quartic, 4th-order polynomial

of the mode operators) like the well-known Kerr interactions and the "quadratic" $\chi^{(2)}$ interaction would correspond to a cubic Hamiltonian. The latter is the terminology of the present work. In a way, the "cubic gates" as used here thus belong to the class of quadratic nonlinear interactions when the above terminology is applied. Nonetheless, we shall stick to the usual terminology of CV quantum computation [7–10] where the cubic gates represent the lowest-order nonlinear, non-Gaussian operations. Quadratic gates then correspond to the Gaussian gates and quadratic Hamiltonians generate the Gaussian (unitary) transformations (which are those that lead to linear transformations of the mode operators).

- [16] C. W. S. Chang, C. Sabín, P. Forn-Díaz, F. Quijandría, A. M. Vadiraj, I. Nsanzineza, G. Johansson, and C. M. Wilson, Observation of three-photon spontaneous parametric down-conversion in a superconducting parametric cavity, Phys. Rev. X 10, 011011 (2020).
- [17] Y. Zheng, O. Hahn, P. Stadler, P. Holmvall, F. Quijandría, A. Ferraro, and G. Ferrini, Gaussian conversion protocols for cubic phase state generation, PRX Quantum 2, 010327 (2021).
- [18] N. Imoto, H. A. Haus, and Y. Yamamoto, Quantum nondemolition measurement of the photon number via the optical kerr effect, Phys. Rev. A 32, 2287 (1985).
- [19] P. D. Drummond, J. Breslin, and R. M. Shelby, Quantum-nondemolition measurements with coherent soliton probes, Phys. Rev. Lett. 73, 2837 (1994).
- [20] M. Gu, C. Weedbrook, N. C. Menicucci, T. C. Ralph, and P. van Loock, Quantum computing with continuous-variable clusters, Phys. Rev. A 79, 062318 (2009).
- [21] A. P. Lund, A. Laing, S. Rahimi-Keshari, T. Rudolph, J. L. O'Brien, and T. C. Ralph, Boson sampling from a gaussian state, Phys. Rev. Lett. **113**, 100502 (2014).
- [22] C. S. Hamilton, R. Kruse, L. Sansoni, S. Barkhofen, C. Silberhorn, and I. Jex, Gaussian boson sampling, Phys. Rev. Lett. **119**, 170501 (2017).
- [23] K. K. Sabapathy, H. Qi, J. Izaac, and C. Weedbrook, Production of photonic universal quantum gates enhanced by machine learning, Phys. Rev. A 100, 012326 (2019).
- [24] I. Tzitrin, J. E. Bourassa, N. C. Menicucci, and K. K. Sabapathy, Progress towards practical qubit computation using approximate gottesman-kitaev-preskill codes, Phys. Rev. A 101, 032315 (2020).
- [25] M. Eaton, C. González-Arciniegas, R. N. Alexander, N. C. Menicucci, and O. Pfister, Measurement-based generation and preservation of cat and grid states within a continuous-variable cluster state, Quantum 6, 769 (2022).
- [26] K. Fukui, S. Takeda, M. Endo, W. Asavanant, J.-i. Yoshikawa, P. van Loock, and A. Furusawa, Efficient backcasting search for optical quantum state synthesis, Phys. Rev. Lett. **128**, 240503 (2022).

- [27] J. Hastrup, M. V. Larsen, J. S. Neergaard-Nielsen, N. C. Menicucci, and U. L. Andersen, Unsuitability of cubic phase gates for non-clifford operations on gottesmankitaev-preskill states, Phys. Rev. A 103, 032409 (2021).
- [28] B. Royer, S. Singh, and S. Girvin, Encoding qubits in multimode grid states, PRX Quantum 3, 010335 (2022).
- [29] M. A. Nielsen and I. L. Chuang, Quantum Computation and Quantum Information: 10th Anniversary Edition (Cambridge University Press, 2010).
- [30] R. Raussendorf and H. J. Briegel, A one-way quantum computer, Phys. Rev. Lett. 86, 5188 (2001).
- [31] Explicitly, this can be seen as follows: $e^{it^2 \dot{x}^2} = e^{-i\frac{t^4}{27}}e^{i\frac{t}{3}\hat{p}}e^{it\hat{x}^3}e^{-i\frac{t}{3}\hat{p}}e^{-it\hat{x}^3}e^{-i\frac{t^2}{3}\hat{x}}$, using the momentumoperator Heisenberg transformation $e^{-it\hat{x}^3}\hat{p}e^{it\hat{x}^3} = \hat{p} + 3t\hat{x}^2$, as introduced in Sec. II E, and one of the wellknown Baker-Campbell-Hausdorff (BCH) formulas.
- [32] A. Furusawa and P. van Loock, Quantum Teleportation and Entanglement (John Wiley & Sons, Ltd, 2011).
- [33] S. Sefi and P. van Loock, How to decompose arbitrary continuous-variable quantum operations, Phys. Rev. Lett. 107, 170501 (2011).
- [34] S. D. Bartlett, B. C. Sanders, S. L. Braunstein, and K. Nemoto, Efficient classical simulation of continuous variable quantum information processes, Phys. Rev. Lett. 88, 097904 (2002).
- [35] J. Niset, J. Fiurášek, and N. J. Cerf, No-go theorem for gaussian quantum error correction, Phys. Rev. Lett. 102, 120501 (2009).
- [36] R. Namiki, O. Gittsovich, S. Guha, and N. Lütkenhaus, Gaussian-only regenerative stations cannot act as quantum repeaters, Phys. Rev. A 90, 062316 (2014).
- [37] F. Schmidt and P. van Loock, Quantum error correction with higher gottesman-kitaev-preskill codes: Minimal measurements and linear optics, Phys. Rev. A 105, 042427 (2022).
- [38] J. Conrad, J. Eisert, and F. Arzani, Gottesman-Kitaev-Preskill codes: A lattice perspective, Quantum 6, 648 (2022).
- [39] L. Hänggli, M. Heinze, and R. König, Enhanced noise resilience of the surface–gottesman-kitaev-preskill code via designed bias, Phys. Rev. A 102, 052408 (2020).
- [40] K. Noh and C. Chamberland, Fault-tolerant bosonic quantum error correction with the surface–gottesmankitaev-preskill code, Phys. Rev. A 101, 012316 (2020).
- [41] C. Vuillot, H. Asasi, Y. Wang, L. P. Pryadko, and B. M. Terhal, Quantum error correction with the toric gottesman-kitaev-preskill code, Phys. Rev. A 99, 032344 (2019).
- [42] K. Fukui, A. Tomita, A. Okamoto, and K. Fujii, Highthreshold fault-tolerant quantum computation with analog quantum error correction, Phys. Rev. X 8, 021054 (2018).
- [43] K. Fukui, A. Tomita, and A. Okamoto, Analog quantum error correction with encoding a qubit into an oscillator, Phys. Rev. Lett. **119**, 180507 (2017).
- [44] A. L. Grimsmo, J. Combes, and B. Q. Baragiola, Quantum computing with rotation-symmetric bosonic codes, Phys. Rev. X 10, 011058 (2020).
- [45] M. H. Michael, M. Silveri, R. T. Brierley, V. V. Albert, J. Salmilehto, L. Jiang, and S. M. Girvin, New class of quantum error-correcting codes for a bosonic mode, Phys. Rev. X 6, 031006 (2016).

- [46] M. Bergmann and P. van Loock, Quantum error correction against photon loss using multicomponent cat states, Phys. Rev. A 94, 042332 (2016).
- [47] M. Bergmann and P. van Loock, Quantum error correction against photon loss using noon states, Phys. Rev. A 94, 012311 (2016).
- [48] Z. Leghtas, G. Kirchmair, B. Vlastakis, R. J. Schoelkopf, M. H. Devoret, and M. Mirrahimi, Hardware-efficient autonomous quantum memory protection, Phys. Rev. Lett. **111**, 120501 (2013).
- [49] I. L. Chuang, D. W. Leung, and Y. Yamamoto, Bosonic quantum codes for amplitude damping, Phys. Rev. A 56, 1114 (1997).
- [50] A. L. Grimsmo and S. Puri, Quantum error correction with the gottesman-kitaev-preskill code, PRX Quantum 2, 020101 (2021).
- [51] H. Yamasaki, T. Matsuura, and M. Koashi, Costreduced all-gaussian universality with the gottesmankitaev-preskill code: Resource-theoretic approach to cost analysis, Phys. Rev. Research 2, 023270 (2020).
- [52] B. Q. Baragiola, G. Pantaleoni, R. N. Alexander, A. Karanjai, and N. C. Menicucci, All-gaussian universality and fault tolerance with the gottesman-kitaevpreskill code, Phys. Rev. Lett. **123**, 200502 (2019).
- [53] F. Ewert and P. van Loock, Teleportation-assisted optical controlled-sign gates, Phys. Rev. A 99, 032333 (2019).
- [54] M. A. Nielsen, Optical quantum computation using cluster states, Phys. Rev. Lett. 93, 040503 (2004).
- [55] D. E. Browne and T. Rudolph, Resource-efficient linear optical quantum computation, Phys. Rev. Lett. 95, 010501 (2005).
- [56] M. Varnava, D. E. Browne, and T. Rudolph, Loss tolerance in one-way quantum computation via counterfactual error correction, Phys. Rev. Lett. 97, 120501 (2006).
- [57] S. L. Braunstein, Squeezing as an irreducible resource, Phys. Rev. A 71, 055801 (2005).
- [58] W. Asavanant, Y. Shiozawa, S. Yokoyama, B. Charoensombutamon, H. Emura, R. N. Alexander, S. Takeda, J. ichi Yoshikawa, N. C. Menicucci, H. Yonezawa, and A. Furusawa, Generation of time-domain-multiplexed two-dimensional cluster state, Science **366**, 373 (2019).
- [59] M. V. Larsen, X. Guo, C. R. Breum, J. S. Neergaard-Nielsen, and U. L. Andersen, Deterministic generation of a two-dimensional cluster state, Science **366**, 369 (2019).
- [60] M. Suzuki, Fractal decomposition of exponential operators with applications to many-body theories and monte carlo simulations, Physics Letters A 146, 319 (1990).
- [61] M. Suzuki, General theory of fractal path integrals with applications to many-body theories and statistical physics, Journal of Mathematical Physics **32**, 400 (1991).
- [62] The possibility and usefulness of an exact decomposition for some given nonlinear gates were first pointed out in Refs. [33, 65]. A more systematic treatment, exploring more generally which gate classes may be exactly decomposed, was presented later in Ref. [63].
- [63] T. Kalajdzievski and J. M. Arrazola, Exact gate decompositions for photonic quantum computing, Physical Review A 99, 10.1103/physreva.99.022341 (2019).
- [64] R. Ukai, J.-i. Yoshikawa, N. Iwata, P. van Loock, and A. Furusawa, Universal linear bogoliubov transforma-

tions through one-way quantum computation, Phys. Rev. A **81**, 032315 (2010).

- [65] S. Sefi, V. Vaibhav, and P. van Loock, Measurementinduced optical kerr interaction, Phys. Rev. A 88, 012303 (2013).
- [66] Here we use the convention $\hbar = 1$ throughout. Generally, one has $e^{-ir\hat{x}^3}\hat{p}e^{ir\hat{x}^3} = \hat{p} + [\hat{p}, ir\hat{x}^3] = \hat{p} + 3\hbar r\hat{x}^2$ using the BCH formula $e^{-B}Ae^B = A + [A, B]$ (where the additional nested commutators of the sum have vanished) with $[\hat{x}^3, \hat{p}] = 3i\hbar\hat{x}^2$.
- [67] M. Yukawa, K. Miyata, H. Yonezawa, P. Marek, R. Filip, and A. Furusawa, Emulating quantum cubic nonlinearity, Phys. Rev. A 88, 053816 (2013).
- [68] S. Konno, A. Sakaguchi, W. Asavanant, H. Ogawa, M. Kobayashi, P. Marek, R. Filip, J.-i. Yoshikawa, and A. Furusawa, Nonlinear squeezing for measurementbased non-gaussian operations in time domain, Phys. Rev. Applied 15, 024024 (2021).
- [69] M. J. Bremner, A. Montanaro, and D. J. Shepherd, Average-case complexity versus approximate simulation of commuting quantum computations, Phys. Rev. Lett. 117, 080501 (2016).
- [70] T. Douce, D. Markham, E. Kashefi, E. Diamanti, T. Coudreau, P. Milman, P. van Loock, and G. Ferrini, Continuous-variable instantaneous quantum computing is hard to sample, Phys. Rev. Lett. **118**, 070503 (2017).
- [71] J. Hastrup, K. Park, J. B. Brask, R. Filip, and U. L. Andersen, Universal unitary transfer of continuous-variable quantum states into a few qubits, Phys. Rev. Lett. 128, 110503 (2022).
- [72] B. D. M. Jones, G. O. O'Brien, D. R. White, E. T. Campbell, and J. A. Clark, Optimising trotter-suzuki decompositions for quantum simulation using evolutionary strategies (2019), arXiv:1904.01336 [cs.NE].
- [73] This is unlike previous treatments that rely upon nonoptical platforms (e.g., based on circuitQED or trapped ions) with more natural Rabi-type interactions [104] or similarly on dispersive atom-light interactions in cavityQED [105], or, alternatively, in a certain instance of an optical two-mode Rabi-type interaction including an optical "single-mode qubit", on probabilistic conditional operations [106]. Our scheme, of course, would still fundamentally depend on the availability of optical singlemode cubic phase gates. In some of the other treatments, the initial setting is somewhat converse compared with ours: Rabi-type qumode-qubit interactions including a physical two-level qubit system (e.g., an "artificial" superconducting or a "real" ion qubit) are assumed to be available and then concatenated to obtain, for instance, a qumode (e.g., optical) single-mode cubic (or even higher) phase gate [107].
- [74] J. L. O'Brien, G. J. Pryde, A. G. White, T. C. Ralph, and D. Branning, Demonstration of an all-optical quantum controlled-not gate, Nature 426, 264 (2003).
- [75] N. Kiesel, C. Schmid, U. Weber, R. Ursin, and H. Weinfurter, Linear optics controlled-phase gate made simple, Phys. Rev. Lett. 95, 210505 (2005).
- [76] R. Okamoto, H. F. Hofmann, S. Takeuchi, and K. Sasaki, Demonstration of an optical quantum controlled-not gate without path interference, Phys. Rev. Lett. 95, 210506 (2005).
- [77] N. K. Langford, T. J. Weinhold, R. Prevedel, K. J. Resch, A. Gilchrist, J. L. O'Brien, G. J. Pryde, and

A. G. White, Demonstration of a simple entangling optical gate and its use in bell-state analysis, Phys. Rev. Lett. **95**, 210504 (2005).

- [78] S. Gasparoni, J.-W. Pan, P. Walther, T. Rudolph, and A. Zeilinger, Realization of a photonic controlled-not gate sufficient for quantum computation, Phys. Rev. Lett. 93, 020504 (2004).
- [79] Z. Zhao, A.-N. Zhang, Y.-A. Chen, H. Zhang, J.-F. Du, T. Yang, and J.-W. Pan, Experimental demonstration of a nondestructive controlled-not quantum gate for two independent photon qubits, Phys. Rev. Lett. 94, 030501 (2005).
- [80] Y.-F. Huang, X.-F. Ren, Y.-S. Zhang, L.-M. Duan, and G.-C. Guo, Experimental teleportation of a quantum controlled-not gate, Phys. Rev. Lett. 93, 240501 (2004).
- [81] J. Zeuner, A. N. Sharma, M. Tillmann, R. Heilmann, M. Gräfe, A. Moqanaki, A. Szameit, and P. Walther, Integrated-optics heralded controlled-not gate for polarization-encoded qubits, npj Quantum Information 4, 10.1038/s41534-018-0068-0 (2018).
- [82] K. Nemoto and W. J. Munro, Nearly deterministic linear optical controlled-not gate, Phys. Rev. Lett. 93, 250502 (2004).
- [83] J. H. Shapiro, Single-photon kerr nonlinearities do not help quantum computation, Phys. Rev. A 73, 062305 (2006).
- [84] T. Douce, D. Markham, E. Kashefi, P. van Loock, and G. Ferrini, Probabilistic fault-tolerant universal quantum computation and sampling problems in continuous variables, Phys. Rev. A 99, 012344 (2019).
- [85] M. T. Johnsson, P. M. Poggi, M. A. Rodriguez, R. N. Alexander, and J. Twamley, Generating nonlinearities from conditional linear operations, squeezing, and measurement for quantum computation and superheisenberg sensing, Phys. Rev. Research 3, 023222 (2021).
- [86] P. Campagne-Ibarcq, A. Eickbusch, S. Touzard, E. Zalys-Geller, N. Frattini, V. Sivak, P. Reinhold, S. Puri, S. Shankar, R. Schoelkopf, L. Frunzio, M. Mirrahimi, and M. Devoret, Quantum error correction of a qubit encoded in grid states of an oscillator, Nature 584, 368 (2020).
- [87] C. Flühmann, T. Nguyen, M. Marinelli, V. Negnevitsky, K. Mehta, and J. Home, Encoding a qubit in a trappedion mechanical oscillator, Nature 566, 513 (2019).
- [88] N. Quesada, L. G. Helt, J. Izaac, J. M. Arrazola, R. Shahrokhshahi, C. R. Myers, and K. K. Sabapathy, Simulating realistic non-gaussian state preparation, Phys. Rev. A **100**, 022341 (2019).
- [89] D. Su, C. R. Myers, and K. K. Sabapathy, Conversion of gaussian states to non-gaussian states using photonnumber-resolving detectors, Phys. Rev. A 100, 052301 (2019).
- [90] H. M. Vasconcelos, L. Sanz, and S. Glancy, All-optical generation of states for "encoding a qubit in an oscillator", Opt. Lett. 35, 3261 (2010).
- [91] S. Pirandola, S. Mancini, D. Vitali, and P. Tombesi, Constructing finite-dimensional codes with optical continuous variables, Europhysics Letters (EPL) 68, 323 (2004).
- [92] K. Fukui, M. Endo, W. Asavanant, A. Sakaguchi, J.-i. Yoshikawa, and A. Furusawa, Generating the gottesman-kitaev-preskill qubit using a cross-kerr interaction between squeezed light and fock states in optics,

Phys. Rev. A 105, 022436 (2022).

- [93] J. Hastrup, K. Park, J. B. Brask, R. Filip, and U. L. Andersen, Measurement-free preparation of grid states, npj Quantum Information 7, 10.1038/s41534-020-00353-3 (2021).
- [94] S. Konno, W. Asavanant, K. Fukui, A. Sakaguchi, F. Hanamura, P. Marek, R. Filip, J.-i. Yoshikawa, and A. Furusawa, Non-clifford gate on optical qubits by nonlinear feedforward, Phys. Rev. Research 3, 043026 (2021).
- [95] B. W. Walshe, B. Q. Baragiola, R. N. Alexander, and N. C. Menicucci, Continuous-variable gate teleportation and bosonic-code error correction, Phys. Rev. A 102, 062411 (2020).
- [96] T. Matsuura, H. Yamasaki, and M. Koashi, Equivalence of approximate gottesman-kitaev-preskill codes, Phys. Rev. A 102, 032408 (2020).
- [97] V. V. Albert, K. Noh, K. Duivenvoorden, D. J. Young, R. T. Brierley, P. Reinhold, C. Vuillot, L. Li, C. Shen, S. M. Girvin, B. M. Terhal, and L. Jiang, Performance and structure of single-mode bosonic codes, Phys. Rev. A 97, 032346 (2018).
- [98] D. J. Weigand and B. M. Terhal, Realizing modular quadrature measurements via a tunable photonpressure coupling in circuit qed, Phys. Rev. A 101, 053840 (2020).
- [99] B. de Neeve, T.-L. Nguyen, T. Behrle, and J. P. Home, Error correction of a logical grid state qubit by dissipative pumping, Nature Physics 18, 296 (2022).

- [100] A. Eickbusch, V. Sivak, A. Z. Ding, S. S. Elder, S. R. Jha, J. Venkatraman, B. Royer, S. M. Girvin, R. J. Schoelkopf, and M. H. Devoret, Fast universal control of an oscillator with weak dispersive coupling to a qubit, Nature Physics, 1745 (2022).
- [101] N. C. Menicucci, Fault-tolerant measurement-based quantum computing with continuous-variable cluster states, Phys. Rev. Lett. **112**, 120504 (2014).
- [102] J.-i. Yoshikawa, K. Makino, S. Kurata, P. van Loock, and A. Furusawa, Creation, storage, and on-demand release of optical quantum states with a negative wigner function, Phys. Rev. X 3, 041028 (2013).
- [103] Y. Hashimoto, T. Toyama, J.-i. Yoshikawa, K. Makino, F. Okamoto, R. Sakakibara, S. Takeda, P. van Loock, and A. Furusawa, All-optical storage of phase-sensitive quantum states of light, Phys. Rev. Lett. **123**, 113603 (2019).
- [104] K. Park, P. Marek, and R. Filip, Qubit-mediated deterministic nonlinear gates for quantum oscillators, Scientific Reports 7, 11536 (2017).
- [105] P. van Loock, W. J. Munro, K. Nemoto, T. P. Spiller, T. D. Ladd, S. L. Braunstein, and G. J. Milburn, Hybrid quantum computation in quantum optics, Phys. Rev. A 78, 022303 (2008).
- [106] K. Park, J. Laurat, and R. Filip, Hybrid rabi interactions with traveling states of light, New Journal of Physics 22, 013056 (2020).
- [107] K. Park, P. Marek, and R. Filip, Deterministic nonlinear phase gates induced by a single qubit, New Journal of Physics 20, 053022 (2018).

Appendix A: Calculations

1. Representing the operators $S_{\lambda}(t)$ and $T_{\lambda}(t)$ by the polynomials P_{xx} , P_{xp} , P_{px} , and P_{pp}

Given the unitary operator \hat{U} and the set of quadratures $\mathbb{Q} = \{\hat{x}_1, \hat{p}_1, ..., \hat{x}_n, \hat{p}_n\}$ the operator \hat{U} is well defined by its impact on the different quadratures $\hat{U}\hat{q}\hat{U}^{\dagger}$, $\hat{q} \in \mathbb{Q}$ up to a global phase. This can easily be seen by regarding the operator \hat{V} with $\hat{V}\hat{q}\hat{V}^{\dagger} = \hat{U}\hat{q}\hat{U}^{\dagger}$ for all $\hat{q} \in \mathbb{Q}$. Then $\hat{q} = \hat{U}^{\dagger}\hat{U}\hat{q}\hat{U}^{\dagger}\hat{U} = \hat{U}^{\dagger}\hat{V}\hat{q}\hat{V}^{\dagger}\hat{U}$ and it follows that $[\hat{q}, \hat{U}^{\dagger}\hat{V}] = 0$ for all $\hat{q} \in \mathbb{Q}$. Thus it must be $\hat{U}^{\dagger}\hat{V} = e^{i\phi} \cdot \mathbb{1}$. Calculating the impact of the operator $S_{\lambda}(t)$ on the four quadratures, we obtain

$$S_{\lambda}(t)\hat{x}_{1}S_{\lambda}(-t) = \hat{x}_{1},$$

$$S_{\lambda}(t)\hat{p}_{1}S_{\lambda}(-t) = \hat{p}_{1} - P_{1}[t\hat{x}_{1}]\hat{x}_{2}^{2}/2 - P_{2}[t\hat{x}_{1}]\hat{p}_{2}^{2}/2 - P_{3}[t\hat{x}_{1}](\hat{x}_{2}\hat{p}_{2} + \hat{p}_{2}\hat{x}_{2})/2,$$

$$S_{\lambda}(t)\hat{x}_{2}S_{\lambda}(-t) = P_{xx}[t\hat{x}_{1}]\hat{x}_{2} + P_{xp}[t\hat{x}_{1}]\hat{p}_{2},$$

$$S_{\lambda}(t)\hat{p}_{2}S_{\lambda}(-t) = P_{px}[t\hat{x}_{1}]\hat{x}_{2} + P_{pp}[t\hat{x}_{1}]\hat{p}_{2},$$
(A1)

with the polynomials P_{xx} , P_{xp} , P_{px} , P_{pp} , P_1 , P_2 , and P_3 . The former can be calculated recursively given the relations

$$P_{xx}^{(0)}[t] = 1, \quad P_{xp}^{(0)}[t] = 0, \qquad P_{px}^{(0)}[t] = 1, \quad P_{px}^{(0)}[t] = 0, \\ P_{xx}^{(n)}[t] = (1 - \lambda_n \mu_n t^2) \cdot P_{xx}^{(n-1)}[t] - \lambda_n t \cdot P_{xp}^{(n-1)}[t], \qquad P_{pp}^{(n)}[t] = P_{pp}^{(n-1)}[t] + \mu_n t \cdot P_{px}^{(n-1)}[t], \qquad (A2)$$

$$P_{xp}^{(n)}[t] = P_{xp}^{(n-1)}[t] + \mu_n t \cdot P_{xx}^{(n-1)}[t], \qquad P_{px}^{(n)}[t] = (1 - \lambda_n \mu_n t^2) \cdot P_{px}^{(n-1)}[t] - \lambda_n t \cdot P_{pp}^{(n-1)}[t].$$

On the other hand, the latter are given by

$$P_{1}[t] = \partial_{t}P_{xx}[t] \cdot P_{px}[t] - P_{xx}[t] \cdot \partial_{t}P_{px}[t],$$

$$P_{2}[t] = \partial_{t}P_{xp}[t] \cdot P_{pp}[t] - P_{xp}[t] \cdot \partial_{t}P_{pp}[t],$$

$$P_{3}[t] = \partial_{t}P_{xx}[t] \cdot P_{pp}[t] - P_{xp}[t] \cdot \partial_{t}P_{px}[t].$$
(A3)

This can be verified by comparing the recursion formulas of both sides of the equations while using the relation

$$P_{xx}[t]P_{pp}[t] - P_{xp}[t]P_{px}[t] = 1 \quad \forall t \in \mathbb{R}.$$
(A4)

The impact of the operator $T_{\lambda}(t)$ on the six quadratures is given by

$$T_{\lambda}(t)\hat{x}_{1}T_{\lambda}(-t) = \hat{x}_{1}, \qquad T_{\lambda}(t)\hat{p}_{1}T_{\lambda}(-t) = \hat{p}_{1} - P_{1}[t\hat{x}_{1}]\hat{x}_{2}\hat{x}_{3} - P_{2}[t\hat{x}_{1}]\hat{p}_{2}\hat{p}_{3} - P_{3}[t\hat{x}_{1}](\hat{x}_{2}\hat{p}_{2} + \hat{p}_{3}\hat{x}_{3}),
T_{\lambda}(t)\hat{x}_{2}T_{\lambda}(-t) = P_{xx}[t\hat{x}_{1}]\hat{x}_{2} + P_{xp}[t\hat{x}_{1}]\hat{p}_{3}, \qquad T_{\lambda}(t)\hat{p}_{2}T_{\lambda}(-t) = P_{px}[t\hat{x}_{1}]\hat{x}_{3} + P_{pp}[t\hat{x}_{1}]\hat{p}_{2}, \qquad (A5)$$

$$T_{\lambda}(t)\hat{x}_{3}T_{\lambda}(-t) = P_{xx}[t\hat{x}_{1}]\hat{x}_{3} + P_{xp}[t\hat{x}_{1}]\hat{p}_{2}, \qquad T_{\lambda}(t)\hat{p}_{3}T_{\lambda}(-t) = P_{px}[t\hat{x}_{1}]\hat{x}_{2} + P_{pp}[t\hat{x}_{1}]\hat{p}_{3}.$$

Therefore the operators $S_{\lambda}(t)$ as well as $T_{\lambda}(t)$ are both well defined by the four polynomials P_{xx} , P_{xp} , P_{px} , and P_{pp} . Using this alternative representation will simplify the following calculations.

2. Impact of $S_{\lambda}(t)$ on different input states

Here we calculate the impact of $S_{\lambda}(t)$ on the general two-mode input

$$|in\rangle = \left(\hat{S}(-\xi)|0\rangle\right)_1 \left(\hat{S}(-\zeta)\hat{D}\left(\alpha/\sqrt{2}\right)|0\rangle\right)_2,\tag{A6}$$

with the squeezing operator $\hat{S}(\xi) = \exp\left(\frac{1}{2}\left(\xi^*\hat{a}^2 - \xi\hat{a}^{\dagger 2}\right)\right)$ and the displacement operator $\hat{D}(\alpha) = \exp(\alpha\hat{a}^{\dagger} - \alpha^*\hat{a})$. Therefore we consider the two differential equations

$$0 = S_{\lambda}(t) \left(\frac{\hat{x}_1}{k_1} + ik_1\hat{p}_1\right) S_{\lambda}(-t) \cdot S_{\lambda}(t) |in\rangle, \qquad (A7)$$

$$0 = S_{\lambda}(t) \left(\frac{\hat{x}_2}{k_2} + ik_2\hat{p}_2 - \alpha\right) S_{\lambda}(-t) \cdot S_{\lambda}(t) |in\rangle.$$
(A8)

Here, k_1 and k_2 are given by $k_1(\xi) = \left(\frac{\cosh(|\xi|) + \sinh(|\xi|) \cdot \xi/|\xi|}{\cosh(|\xi|) - \sinh(|\xi|) \cdot \xi/|\xi|}\right)^{\frac{1}{2}}$ and $k_2(\zeta) = \left(\frac{\cosh(|\zeta|) + \sinh(|\zeta|) \cdot \zeta/|\zeta|}{\cosh(|\zeta|) - \sinh(|\zeta|) \cdot \zeta/|\zeta|}\right)^{\frac{1}{2}}$. Solving Eq. (A8) using the relations of Eq. (A1), then employing Eq. (A7) and finally normalizing the result, we find that

$$\langle x_1, x_2 | S_{\lambda}(t) | in \rangle = \frac{e^{-\frac{\alpha_I^2}{2}}}{\sqrt{k_1 \pi} \sqrt{B}} \exp\left(-\frac{x_1^2}{2k_1^2} - \frac{A}{2B}x_2^2 + \frac{\alpha}{B}x_2 - \frac{\alpha^2}{2}\frac{k_2 P_{pp}[tx_1]}{B}\right),\tag{A9}$$

with $A = P_{xx}[tx_1]/k_2 + ik_2P_{px}[tx_1]$ and $B = k_2P_{pp}[tx_1] - iP_{xp}[tx_1]/k_2$. Note that \sqrt{B} is meant as the solution to the differential equation

$$\frac{f'(x)}{f(x)} = \frac{1}{2} \frac{B'(x)}{B(x)}.$$
(A10)

Its imaginary phase thus covers the full range of $(-\pi,\pi]$ instead of the common $(-\frac{\pi}{2},\frac{\pi}{2}]$. Moreover, the results are only fixed up to a global phase.

When setting $\zeta = 0$ and applying a Fourier transform in x_2 we arrive at Eq. (44) of the main text. On the other hand, setting $\xi = \alpha = 0$ and using

$$S_{\lambda}(t)|0\rangle_{1}\left(\hat{S}(-\zeta)|1\rangle\right)_{2} = S_{\lambda}(t)\hat{S}_{2}(-\zeta)\hat{a}_{2}^{\dagger}\hat{S}_{2}(\zeta)S_{\lambda}(-t)\cdot S_{\lambda}(t)|in\rangle = S_{\lambda}(t)\frac{\sqrt{2}\hat{x}_{2}}{k_{2}}S_{\lambda}(-t)\cdot S_{\lambda}(t)|in\rangle = \sqrt{2}S_{\lambda}(t) \quad (A11)$$

$$\times \left(\frac{\hat{x}_2}{k_2} + \frac{iP_{xp}[tx_1]}{k_2B}\left(\frac{\hat{x}_2}{k_2} + ik_2\hat{p}_2\right)\right) S_{\lambda}(-t) \cdot S_{\lambda}(t) \left|in\right\rangle = \sqrt{2}\frac{\hat{x}_2}{k_2} \left(P_{xx}[tx_1] + iP_{xp}[tx_1]\frac{A}{B}\right) \cdot S_{\lambda}(t) \left|in\right\rangle = \frac{\sqrt{2}\hat{x}_2}{B} \cdot S_{\lambda}(t) \left|in\right\rangle$$

gives us

$$\langle x_a, y | S_{\lambda}(t) | 0 \rangle_1 \left(\hat{S}(-\zeta) | n_0 \rangle \right)_2 = \frac{\pi^{-\frac{1}{2}}}{\sqrt{B}} \cdot \left(\frac{\sqrt{2}y}{B} \right)^{n_0} \cdot \exp\left(-\frac{A}{B} \frac{y^2}{2} - \frac{x_a^2}{2} \right).$$
(A12)

with $n_0 = 0, 1$. Applying the operator $\hat{M}^{(j)} = e^{-i\hat{x}_a/2}S^{(a,j)}_{\lambda}(\sqrt{\pi})$ and a Fourier transform in x_a four times to two qumode states and an ancilla

$$|\psi_{n_y,n_z}\rangle = \hat{M}^{(1)} \hat{F}_a^{\dagger} \hat{M}^{(2)} \hat{F}_a^{\dagger} \hat{M}^{(1)} \hat{F}_a^{\dagger} \hat{M}^{(2)} \hat{F}_a^{\dagger} |0\rangle_a |n_y\rangle |n_z\rangle,$$
(A13)

we get

$$\psi_{n_y,n_z}(x_a, y, z) = e^{-ix_a/2} \int \frac{\mathrm{d}p_a}{\sqrt{2\pi}} e^{ip_a x_a + ip_a/2} \int \frac{\mathrm{d}x'_a}{\sqrt{2\pi}} e^{-ix'_a p_a + ix'_a/2} \int \frac{\mathrm{d}p'_a}{\sqrt{2\pi}} e^{ip'_a x'_a - ip'_a/2} \left(\frac{\sqrt{2}y}{B}\right)^{n_y} \left(\frac{\sqrt{2}z}{D}\right)^{n_z} \times \frac{\pi^{-\frac{3}{4}}}{\sqrt{B \cdot D}} \exp\left(-\frac{p'^2_a}{2} - \frac{A}{B}\frac{y^2}{2} - \frac{C}{D}\frac{z^2}{2}\right),$$
(A14)

with

$$A = P_{xx}[\sqrt{\pi}x_{a}](P_{xx}[\sqrt{\pi}x'_{a}] - iP_{px}[\sqrt{\pi}x'_{a}]) + iP_{px}[\sqrt{\pi}x_{a}](P_{pp}[\sqrt{\pi}x'_{a}] + iP_{xp}[\sqrt{\pi}x'_{a}]),$$

$$B = P_{pp}[\sqrt{\pi}x_{a}](P_{pp}[\sqrt{\pi}x'_{a}] + iP_{xp}[\sqrt{\pi}x'_{a}]) - iP_{xp}[\sqrt{\pi}x_{a}](P_{xx}[\sqrt{\pi}x'_{a}] - iP_{px}[\sqrt{\pi}x'_{a}]),$$

$$C = P_{xx}[\sqrt{\pi}p_{a}](P_{xx}[\sqrt{\pi}p'_{a}] + iP_{px}[\sqrt{\pi}p'_{a}]) - iP_{px}[\sqrt{\pi}p_{a}](P_{pp}[\sqrt{\pi}p'_{a}] - iP_{xp}[\sqrt{\pi}p'_{a}]),$$

$$D = P_{pp}[\sqrt{\pi}p_{a}](P_{pp}[\sqrt{\pi}p'_{a}] - iP_{xp}[\sqrt{\pi}p'_{a}]) + iP_{xp}[\sqrt{\pi}p_{a}](P_{xx}[\sqrt{\pi}p'_{a}] + iP_{px}[\sqrt{\pi}p'_{a}]).$$
(A15)

The three Fourier transforms of Eq. (A14) can then be done numerically to obtain the output state of the approximate CZ gate.

3. Impact of $T_{\lambda}(t)$ on different input states

Next we are going to calculate the impact of $T_{\lambda}(t)$ on the general three-mode input

$$|in\rangle = N \cdot \int dx \int dy \int dz \ \phi(x) \exp\left(-\lambda \frac{y^2}{2} - \mu \frac{z^2}{2} - i\rho yz\right) |x\rangle_1 |y\rangle_2 |z\rangle_3.$$
(A16)

As $T_{\lambda}(t)$ has no impact on $\phi(x)$, we can set $\phi(x) = \exp(-x^2/2)$ without loss of generality. This gives us the following three differential equations

$$0 = T_{\lambda}(t) \left(\hat{x} + i\hat{p} \right) T_{\lambda}(-t) \cdot T_{\lambda}(t) \left| in \right\rangle, \tag{A17}$$

$$0 = T_{\lambda}(t) \left(\lambda \hat{y} + i\hat{q} + i\rho\hat{z}\right) T_{\lambda}(-t) \cdot T_{\lambda}(t) |in\rangle, \qquad (A18)$$

$$0 = T_{\lambda}(t) \left(\mu \hat{z} + i\hat{r} + i\rho\hat{y}\right) T_{\lambda}(-t) \cdot T_{\lambda}(t) |in\rangle, \qquad (A19)$$

with the pairs of quadratures $(\hat{x}, \hat{p}), (\hat{y}, \hat{q})$ and (\hat{z}, \hat{r}) . The solution is given by

$$\langle x, y, z | in \rangle = \frac{N}{\sqrt{A}} \cdot \phi(x) \exp\left(-\lambda \frac{y^2}{2A} - \mu \frac{z^2}{2A} - i\frac{B}{A}yz\right),\tag{A20}$$

with $A = (P_{pp}[tx] + \rho P_{xp}[tx])^2 + \lambda \mu P_{xp}^2[tx]$ and $B = (P_{pp}[tx] + \rho P_{xp}[tx])(P_{px}[tx] + \rho P_{xx}[tx]) + \lambda \mu P_{xp}[tx]P_{xx}[tx]$. Similar to Eq. (A11) we also obtain

$$T_{\lambda}(t) \left(\alpha \hat{y} + \beta \hat{z}\right) |in\rangle = \left(\frac{\alpha \left(P_{pp}[tx] + \rho P_{xp}[tx]\right) + i\beta\lambda P_{xp}[tx]}{A} \hat{y} + \frac{\beta \left(P_{pp}[tx] + \rho P_{xp}[tx]\right) + i\alpha\mu P_{xp}[tx]}{A} \hat{z}\right) T_{\lambda}(t) |in\rangle.$$
(A21)

When setting $u_k = 0$, one step of the protocol of Eq. (53) is given by

$$|\psi_{v_k,w_k}\rangle = \hat{F}_3 T_{\lambda}(w_k) \hat{F}_3^{\dagger} \hat{F}_1 T_{\lambda}(v_k) \hat{F}_1^{\dagger} \left(\alpha \hat{y} + \beta \hat{z}\right) |in\rangle.$$
(A22)

Besides the two operators $T_{\lambda}(v_k)$ and $T_{\lambda}(w_k)$ the Fourier transforms in z can also be calculated analytically. Overall this leaves us with

$$\psi_{v_k,w_k}(x,y,z) = N' \cdot \int \frac{\mathrm{d}p}{\sqrt{2\pi}} e^{ipx} \int \frac{\mathrm{d}x'}{\sqrt{2\pi}} e^{-ix'p} \left(\alpha'\hat{y} + \beta'\hat{z}\right) \phi(x') \exp\left(-\lambda'\frac{y^2}{2} - \mu'\frac{z^2}{2} - i\rho'yz\right),\tag{A23}$$

where

$$\begin{split} \lambda' &= \frac{\mu}{A[v_{k}p]} \left[\left(P_{px}[w_{k}x] - i\frac{B[v_{k}p]}{\mu} P_{xx}[w_{k}x] \right)^{2} + \left(\frac{\lambda}{\mu} + \frac{B^{2}[v_{k}p]}{\mu^{2}} \right) P_{xx}^{2}[w_{k}x] \right], \\ \mu' &= \frac{\mu}{A[v_{k}p]} \left[\left(P_{pp}[w_{k}x] - i\frac{B[v_{k}p]}{\mu} P_{xp}[w_{k}x] \right)^{2} + \left(\frac{\lambda}{\mu} + \frac{B^{2}[v_{k}p]}{\mu^{2}} \right) P_{xp}^{2}[w_{k}x] \right], \\ \rho' &= i\frac{\mu}{A[v_{k}p]} \left[\left(P_{pp}[w_{k}x] - i\frac{B[v_{k}p]}{\mu} P_{xp}[w_{k}x] \right) \left(P_{px}[w_{k}x] - i\frac{B[v_{k}p]}{\mu^{2}} P_{xx}[w_{k}x] \right) + \left(\frac{\lambda}{\mu} + \frac{B^{2}[v_{k}p]}{\mu^{2}} \right) P_{xp}[w_{k}x] P_{xx}[w_{k}x] \right], \\ \alpha' &= P_{xx}[w_{k}x] \frac{\alpha(P_{pp}[v_{k}p] + \rho P_{xp}[v_{k}p]) + i\beta\lambda P_{xp}[v_{k}p]}{A[v_{k}p]} - P_{px}[w_{k}x] \frac{\beta(P_{pp}[v_{k}p] + \rho P_{xp}[v_{k}p]) + i\alpha\mu P_{xp}[v_{k}p]}{A[v_{k}p]}, \\ \beta' &= P_{pp}[w_{k}x] \frac{\beta(P_{pp}[v_{k}p] + \rho P_{xp}[v_{k}p]) + i\alpha\mu P_{xp}[v_{k}p]}{A[v_{k}p]} - P_{xp}[w_{k}x] \frac{\alpha(P_{pp}[v_{k}p] + \rho P_{xp}[v_{k}p]) + i\beta\lambda P_{xp}[v_{k}p]}{A[v_{k}p]}, \\ \beta' &= P_{pp}[w_{k}x] \frac{\beta(P_{pp}[v_{k}p] + \rho P_{xp}[v_{k}p]) + i\alpha\mu P_{xp}[v_{k}p]}{A[v_{k}p]} - P_{xp}[w_{k}x] \frac{\alpha(P_{pp}[v_{k}p] + \rho P_{xp}[v_{k}p]) + i\beta\lambda P_{xp}[v_{k}p]}{A[v_{k}p]}, \\ \beta' &= P_{pp}[w_{k}x] \frac{\beta(P_{pp}[v_{k}p] + \rho P_{xp}[v_{k}p]) + i\alpha\mu P_{xp}[v_{k}p]}{A[v_{k}p]} - P_{xp}[w_{k}x] \frac{\alpha(P_{pp}[v_{k}p] + \rho P_{xp}[v_{k}p]) + i\beta\lambda P_{xp}[v_{k}p]}{A[v_{k}p]}, \\ \beta' &= P_{pp}[w_{k}x] \frac{\beta(P_{pp}[v_{k}p] + \rho P_{xp}[v_{k}p]) + i\alpha\mu P_{xp}[v_{k}p]}{A[v_{k}p]} - P_{xp}[w_{k}x] \frac{\alpha(P_{pp}[v_{k}p] + \rho P_{xp}[v_{k}p]) + i\beta\lambda P_{xp}[v_{k}p]}{A[v_{k}p]}, \\ \beta' &= P_{pp}[w_{k}x] \frac{\beta(P_{pp}[v_{k}p] + \rho P_{xp}[v_{k}p]) + i\alpha\mu P_{xp}[v_{k}p]}{A[v_{k}p]} - P_{xp}[w_{k}x] \frac{\alpha(P_{pp}[v_{k}p] + \rho P_{xp}[v_{k}p]) + i\beta\lambda P_{xp}[v_{k}p]}{A[v_{k}p]}, \\ \beta' &= P_{pp}[w_{k}x] \frac{\beta(P_{pp}[v_{k}p] + \rho P_{xp}[v_{k}p]}{A[v_{k}p]} - P_{xp}[w_{k}x] \frac{\alpha(P_{pp}[v_{k}p] + \rho P_{xp}[v_{k}p])}{A[v_{k}p]}, \\ \beta' &= P_{pp}[w_{k}x] \frac{\beta(P_{pp}[v_{k}p] + \rho P_{xp}[v_{k}p]}{A[v_{k}p]} - P_{xp}[w_{k}p]}, \\ \beta' &= P_{pp}[w_{k}x] \frac{\beta(P_{pp}[v_{k}p] + \rho P_{xp}[v_{k}p]}{A[v_{k}p]} - P_{xp}[w_{k}p]}, \\ \beta' &= P_{pp}[w_{k}x] \frac{\beta(P_{pp}[v_{k}p] + \rho P_{xp}[v_{k}p]}{A[v_{k}p]} - P_{xp}[w_{k}p$$

This step can be repeated for each iteration of the protocol. Calculating the Fourier transforms numerically then leaves us with the output state of the approximated measurement-free protocol.

Appendix B: Optimized parameter sets

In order to improve upon the Trotter-Suzuki decomposition the parameter sets λ are separately optimized for each application. For this the Basin-hopping algorithm implemented in Python with starting points fulfilling Eq. (27) is used. For the approximated CZ gate the worst-case fidelity defined in the main text is maximized. For the GKP states the state's fidelity towards the corresponding Gaussian GKP state is used as a figure of merit. The optimized gate sets approximating the CZ gate are:

L = 6: [0.1917, 0.3068, 0.3478, 0.3615, 0.3199, 0.1972]

 $L = 7: \quad \begin{bmatrix} 0.1453, 0.2971, 0.3045, 0.3139, 0.3057, 0.2976, 0.1485, 0 \end{bmatrix}$

L = 9: [0.1163, 0.2294, 0.2462, 0.2440, 0.2304, 0.2442, 0.2464, 0.2302, 0.1168, 0]

 $L = 11: \quad \begin{bmatrix} 0.09535, 0.1918, 0.1981, 0.1946, 0.1926, 0.1985, 0.1926, 0.1946, 0.1980, 0.1920, 0.09504, 0 \end{bmatrix}$

L = 13: [0.08059, 0.1627, 0.1651, 0.1630, 0.1636, 0.1649, 0.1623, 0.1649, 0.1635, 0.1630, 0.1650, 0.1628, 0.08046, 0]

 $L = 15: \quad \begin{bmatrix} 0.06972, 0.1404, 0.1418, 0.1404, 0.1413, 0.1414, 0.1403, 0.1420, 0.1402, 0.1414, 0.1412, 0.1404, 0.1418, 0.1405, 0.06964, 0 \end{bmatrix}$

The optimized gate sets used for the probabilistic GKP creation scheme are:

Square encoding

L = 3: [0.6794, 0.4543, 0.3353, 0]

 $L = 5: \qquad \begin{bmatrix} 0.5217, 0.3469, 0.2937, 0.2536, 0.1937, 0 \end{bmatrix}$

L = 7: [0.3566, 0.2243, 0.2416, 0.2731, 0.2764, 0.2306, 0.1295, 0]

 $L = 9: \quad \begin{bmatrix} 0.02422, 0.7957, 0.4211, 0.2941, 0.2488, 0.2294, 0.2202, 0.1823, 0.08733, 0 \end{bmatrix}$

Qunaught encoding

L = 9: [0.3433, 0.1839, 0.1593, 0.1827, 0.2088, 0.2074, 0.2037, 0.1716, 0.09903, 0]

Hexagonal encoding

 $L = 9: \quad \begin{bmatrix} -0.05847, -0.2111, 0.5222, 0.3127, 0.2532, 0.2260, 0.2096, 0.1735, 0.08916, 0 \end{bmatrix}$

Magic state

- $$\label{eq:L} \begin{split} L = 16: & \begin{bmatrix} 0.1038, 0.07294, 0.1861, 0.1610, 0.08781, 0.09327, 0.1317, 0.1501, 0.1380, 0.1348, 0.1213, 0.1173, 0.1105, \\ & 0.1096, 0.09671, 0.05178 \end{bmatrix}$$
- $$\begin{split} L = 21: & \begin{bmatrix} 0.04155, 0.08769, 0.1025, 0.05514, 0.1391, 0.1291, 0.06734, 0.07781, 0.1304, 0.1295, 0.09831, 0.07139, 0.08922, \\ & 0.1150, 0.1115, 0.08428, 0.07268, 0.09360, 0.1119, 0.09423, 0.04103, 0 \end{bmatrix} \end{split}$$
- $$\begin{split} L = 25: & \begin{bmatrix} 0.02913, 0.09474, 0.1146, 0.05894, 0.09529, 0.09499, 0.06886, 0.07248, 0.09725, 0.09047, 0.07591, 0.07003, 0.08284, 0.08626, 0.08380, 0.07685, 0.07693, 0.07845, 0.08287, 0.08220, 0.07977, 0.07979, 0.08801, 0.07813, 0.03718, 0 \end{bmatrix} \end{split}$$

For the deterministic GKP creation scheme the optimized gate set is:

 $L=11: \quad \begin{bmatrix} 0.09506, 0.1881, 0.1951, 0.1963, 0.1907, 0.1945, 0.1919, 0.1943, 0.1972, 0.1870, 0.09451, 0 \end{bmatrix}$

The gates of the schematic circuit of Fig. 2 are given by

$$Sq = \hat{S}(-\ln(k)), \quad D_1 = \hat{D}\left(\frac{kd}{\sqrt{2}\pi}\right), \quad D_2 = \hat{D}\left(-i\frac{k^2d}{2\sqrt{2}\pi}\right), \quad X^3 = \exp\left(ir_j\hat{x}^3\right),$$
 (B1)

with $d = 2\sqrt{\pi}$ and $k = \sqrt{\frac{21}{4}\pi}$. The r_j 's are dependent on the beam splitters and can thus be adapted. Following Eq. (12) and choosing $s = \arccos\left(\frac{1}{\sqrt{3}}\right)$ leads to the weakest possible cubic phase gates with $r_1 = r_2 = 0.0643$, $r_3 = r_4 = 0.0872$, $r_5 = r_6 = 0.1304$, and $r_7 = -0.1085$. On the other hand, setting $s_1 \neq s_2 \neq s_3$ allows us to obtain $r_1 = r_2 = r_3 = r_4 = r_5 = r_6 = -r_7 = 0.1675$.