Mandelbrot set and Julia sets of fractional order

Marius-F. Danca

STAR-UBB Institute,

Babes-Bolyai University,

400084, Cluj-Napoca, Romania

and

Romanian Institute of Science and Technology,

400487, Cluj-Napoca, Romania

danca@rist.ro

and

Michal Fečkan Faculty of Mathematics, Physics and Informatics, Comenius University in Bratislava, 84215 Bratislava, Slovakia

and

Mathematical Institute, Slovak Academy of Sciences, 84104 Bratislava, Slovakia michal.feckan@gmail.com

October 6, 2022

Abstract

In this paper the fractional-order Mandelbrot and Julia sets in the sense of q-th Caputolike discrete fractional differences, for $q \in (0, 1)$, are introduced and several properties are analytically and numerically studied. Some intriguing properties of the fractional models are revealed. Thus, for $q \uparrow 1$, contrary to expectations, it is not obtained the known shape of the Mandelbrot of integer order, but for $q \downarrow 0$. Also, we conjecture that for $q \downarrow 0$, the fractionalorder Mandelbrot set is similar to the integer-order Mandelbrot set, while for $q \downarrow 0$ and c = 0, one of the underlying fractional-order Julia sets is similar to the integer-order Mandelbrot set. In support of our conjecture, several extensive numerical experiments were done. To draw the Mandelbrot and Julia sets of fractional order, the numerical integral of the underlying initial values problem of fractional-order case is used. The algorithm is presented as pseudocode.

keywords: Mandelbrot set of fractional order; Julia set of fractional order; Caputo-like discrete fractional difference

1 Introduction

The study of the dynamics of complex maps was initiated by P. Fatou and G. Julia in the early of twentieth century, before being revived by B. Mandelbrot. As know, in the complex plane \mathbb{C} , the Integer Order (IO) Mandelbrot set represents the set of complex numbers (parameters) c for which the quadratic map $f_c(z) = z^2 + c$ (Mandelbrot map) does not diverge to infinity when it is iterated with f_c from z = 0. This set, has been first defined and drawn by Robert W. Brooks and Peter Matelski in 1978 [1], and later made famous by Benoit Mandelbrot (see e.g. [2]). The dynamics generates by f_c represent a huge sources of fractal structures (see e.g. [3, 4, 5, 6]).

Julia sets are made of all points which under iterations do not go to an attractor which may be at infinity. Compared to Mandelbrot set, where c is variable in the parametric plane \mathbb{C} , Julia sets are obtained for fixed c and the origin of iterations variable in \mathbb{C} .

The Mandelbrot set is known as the set of all points c for which Julia sets are compact and connected.

Details and background on Mandelbrot set and Julia sets can be found in the following works [2, 7, 8, 9, 10, 3, 11], to cite only few of them.

Due the description of memory and hereditary properties, Fractional Order (FO) difference equations still receive increasing attention. However, as mentioned in [12], overall, fractional calculus, closely related to classical calculus, is not direct generalization of classical calculus in the sense of rigorous mathematics. One of the first definitions of a fractional difference operator has been proposed in 1974 [13]. While there are many works on fractional differential equations, there still are only few works in the theory of the fractional finite difference equations. In [14, 15, 16] problems related to Caputo fractional sums and differences can be found, while in [29] Initial Value Problems (IVPs) in fractional differences are studied. For stability of fractional difference equations, symmetrybreaking of fractional maps can be found in [19, 20, 21]. The nonexistence of periodic solutions in fractional difference equations is analyzed in [22].

Notations utilized in this paper:

- *IOM*: Mandelbrot of IO;
- IOK_c : Filled Julia set of IO;
- $IO\mathcal{J}_c$: Julia set of IO;
- FOM: Mandelbrot set of FO;
- FOK_c : Filled Julia set of FO;
- DEM: Distance Estimator Method;
- IIM: Inverse Iteration Method

2 Mandelbrot set and Julia sets of integer order

In this section, few of the most important characteristics of IOM set, and IOK_c sets, which will be revealed analytically or numerically in the cases of Mandelbrot and Julia sets of FO, are briefly presented.

The iteration of f_c is obtained by the relation

$$z_n = z_{n-1}^2 + c, z_0 = 0, n \in \mathbb{N}^* = \{1, 2, \dots\},$$
(1)

which generates the sequence

$$z_0 = 0, z_1 = f_c(0) = c, z_2 = f_c^2(0) = c^2 + c, z_3 = f_c^3(0) = (c^2 + c)^2 + c, \dots$$
(2)

where by $f_c^k(0)$ one understands $f_c(f_c^{k-1}(0))$.

A complex number $c \in IOM$ set if the absolute value of z_n in the sequence (2) remains bounded for all $n \in \mathbb{N}^*$, $|z_n| < 2$, for all $n \ge 0$.

As proposed by Mandelbrot, the boundary of the Mandelbrot set represents a fractal curve (Fig. 1 (a)). For the history related to the origin of the IOM set compare [23].

Consider the set of all points z_0 which tend to ∞ through the iteration (1)

$$A_c(\infty) = \{ z_0 \in \mathbb{C} : f_c^k(z_0) \to \infty, \text{ as } k \to \infty \}.$$

The set $A_c(\infty)$ depends on c, and his frontier represents the $IO\mathcal{J}_c$ set of f_c .

The filled Julia set for fixed c, of IO, related to f_c , $IO\mathcal{K}_c$ which, for computationally reasons is considered in this paper, is the set of all points $z_0 \in \mathbb{C}$ for which the orbit (2) is bounded

 $IO\mathcal{K}_c = \mathbb{C} \setminus A_c(\infty) = \{z_0 \in \mathbb{C} : f_c^k(z_0) \text{ remains bounded for all } k\}.$

The $IO\mathcal{J}_c$ set is contained in the $IO\mathcal{K}_c$ set and is the boundary of the $IO\mathcal{K}_c$ set

$$\partial IO\mathcal{K}_c = IO\mathcal{J}_c = \partial A_c(\infty).$$

In this paper, beside some new properties related to the Mandelbrot set of FO, the following known properties of Mandelbrot set and Julia sets of IO will be analytically or numerically studied on their FO counterparts.

- 1. The IOK_c sets for purely real c, and IOM set, are symmetric about the real axis (reflection symmetry). Julia sets of f_c are symmetric about the origin.
- 2. As known, it is conjectured that the Mandelbrot set is locally connected [7, 23], the full conjecture of this very technical and complicated property being still open. Mandelbrot had decided empirically that his isolated islands were actually connected to the mainland by very thin filaments [24]. In this paper we are interested in the connectivity property as a computationally property which by using, beside the *escape-time* algorithm (see Appendix A), a performing method (Distance Estimator Method), revel the filaments connecting the apparently isolated islands to the mainland of the Mandelbrot set or Julia sets, of IO or FO. Empirical small areas are considered.
- 3. The IOM set is the set of all parameters c for which IOK_c are connected sets;
- 4. The FOM set is bounded;
- 5. For c situated outside of IOM one obtains Cantor sets ("dust" sets composed of infinitely disjoint points);
- 6. The Julia sets can be connected, disconnected or totally disconnected (see e.g. [25, 26, 27]). To note that the IOM set represents the set of all points in the complex plane for which the alternated Julia sets [28] are disconnected (but not totally disconnected).

In this paper the filled Julia sets are considered.

Hereafter, by point in the complex plane, one understands the image in the complex plane of a complex number.

Drawing Mandelbrot set and Julia sets of IO and FO, bases on the theorem which states that iterating f_c , with starting value z_0 , only one of the following possibilities happens: either the obtained orbit remains bounded by 2, or diverges to ∞ [5].

In Fig. 1 (a) is presented the IOM set, while in Figs. 1 (c)-(j) there are presented several $IO\mathcal{K}_c$ sets for different c values. In Fig. 1 (c), there is presented an $IO\mathcal{J}_c$ set with no interior, with c = 0.359 + 10.599, while in Fig.1 (d) there are presented comparatively, both the $IO\mathcal{K}_c$ and $IO\mathcal{J}_c$ sets for the same value of parameter c = 0.276 + 10.536, obtained with the time-escape algorithm and IIM, [5], respectively.

3 Fractional Order Mandelbrot map

In this section the fractional discretization of the Mandelbrot and Julia sets of FO, in the sense of Caputo-like are introduced.

To obtain the fractional discretization of the FOM, consider the time scale $N_a = \{a, a + 1, a + 2, ...\}$. For q > 0 and $q \notin \mathbb{N}$ the q-th Caputo-like discrete fractional difference of a function $u : N_a \to \mathbb{R}$ is defined as is defined [29, 30] as

$$\Delta_a^q u(t) = \Delta_a^{-(n-q)} \Delta^n u(t) = \frac{1}{\Gamma(n-q)} \sum_{s=a}^{t-(n-q)} (t-s-1)^{(n-q-1)} \Delta^n u(s),$$
(3)

for $t \in N_{a+n-q}$ and n = [q] + 1.

 Δ^n is the *n*-th order forward difference operator,

$$\Delta^{n} u(s) = \sum_{k=0}^{n} \binom{n}{k} (-1)^{n-k} u(s+k).$$

while Δ_a^{-q} represents the fractional sum of order q of u, namely,

$$\Delta_a^{-q} u(t) = \frac{1}{\Gamma(q)} \sum_{s=a}^{t-q} (t-s-1)^{(q-1)} u(s), \ t \in \mathbb{N}_{a+q}$$

with the falling factorial $t^{(q)}$ in the following form:

$$t^{(q)} = \frac{\Gamma(t+1)}{\Gamma(t-q+1)}.$$

The fractional operator Δ_a^{-q} maps functions defined on \mathbb{N}_a to functions on N_{a+q} (for time scales see, e.g., [31]).

For the case considered in this paper, $q \in (0,1)$, when $\Delta u(s) = u(s+1) - u(s)$, n = 1, and starting point a = 0, q-th Caputo's fractional derivative, Δ^q , becomes

$$\Delta^{q} u(t) = \frac{1}{\Gamma(1-q)} \sum_{s=a}^{t-(1-q)} (t-s-1)^{(-q)} \Delta u(s).$$
(4)

Consider next, the FO autonomous IVP in the sense of Caputo's derivative

$$\Delta^{q} u(t) = f(u(t+q-1)), \quad t \in \mathbb{N}_{1-q}, \quad u(0) = u_0, \tag{5}$$

with f a continuous real valued map and $q \in (0, 1)$. The numerical solution is

$$u(t) = u_0 + \frac{1}{\Gamma(q)} \sum_{s=1-q}^{t-q} (t-s-1)^{(q-1)} f(u(s+q-1)),$$
(6)

or, in the convenient form for numerical simulation [21]

$$u(n) = u(0) + \frac{1}{\Gamma(q)} \sum_{i=1}^{n} \frac{\Gamma(n-i+q)}{\Gamma(n-i+1)} f(u(i-1)), \ n \in \mathbb{N}^{*}.$$
(7)

The recursive iteration implies that (7) is equivalent to the IVP (5) [29] and, therefore, the study of the IVP (5) can be realized, both analytically and numerically, on (7).

Consider next, the following FO variant of (5), in the sense of Caputo's fractional derivative (4)

$$\Delta^q z(t) = f(z(t+q-1), \ t \in N_{1-q}, \ z(0) = z_0,$$
(8)

with f a complex continuous function of variable $z = x + y \in \mathbb{C}$ and $z_0 \in \mathbb{C}$. Then, the numerical integral (7) of the IVP (8) becomes

$$z(n) = z(0) + \frac{1}{\Gamma(q)} \sum_{i=1}^{n} \frac{\Gamma(n-i+q)}{\Gamma(n-i+1)} f(z(i-1)), \ n \in \mathbb{N}^*.$$
(9)

If one consider the FO variant of the IVP (1), with scaled c within a parametric complex domain, z(0) = 0, one obtains the numerical integral defining the FOM map

$$FOM: \quad z(n) = \frac{1}{\Gamma(q)} \sum_{i=1}^{n} \frac{\Gamma(n-i+q)}{\Gamma(n-i+1)} f_c(z(i-1)), \ n \in \mathbb{N}^*,$$
(10)

To facilitate understanding the numerical implementation of (10), with $\Re(f_c(z)) = x^2 - y^2 + c_x$, $\Im(f_c(z)) = 2xy + c_y$, one gets the following scalar form

$$x(n) = \frac{1}{\Gamma(q)} \sum_{i=1}^{n} \frac{\Gamma(n-i+q)}{\Gamma(n-i+1)} (x(i-1)^2 - y(i-1)^2 + c_x),$$

$$y(n) = \frac{1}{\Gamma(q)} \sum_{i=1}^{n} \frac{\Gamma(n-i+q)}{\Gamma(n-i+1)} (2x(i-1)y(i-1) + c_y), \ n \in \mathbb{N}^*,$$
(11)

where
$$x(0) = y(0) = 0$$
.

If z(0) is variable within a complex domain and c is fixed, one obtains the integral defining the FOK_c sets

$$FO\mathcal{K}_c: \ \ z(n) = z(0) + \frac{1}{\Gamma(q)} \sum_{i=1}^n \frac{\Gamma(n-i+q)}{\Gamma(n-i+1)} f_c(z(i-1)), \ n \in \mathbb{N}^*.$$
(12)

The scalar form of (12) is

$$x(n) = x(0) + \frac{1}{\Gamma(q)} \sum_{i=1}^{n} \frac{\Gamma(n-i+q)}{\Gamma(n-i+1)} (x(i-1)^2 - y(i-1)^2 + c_x),$$

$$y(n) = y(0) + \frac{1}{\Gamma(q)} \sum_{i=1}^{n} \frac{\Gamma(n-i+q)}{\Gamma(n-i+1)} (2x(i-1)y(i-1) + c_y), \ n \in \mathbb{N}^*,$$
(13)

Note that for the FOK_c sets, z(0) (i.e. x(0), and y(0) in (12) and (13) are variable and scan a complex domain of the variable z(0) (see variables xx and yy in Algorithm 2, Appendix A).

4 Properties of the FOM map

If $c \in FOM$, the orbits generating by (10) are bounded¹. Then

$$\overline{z(n)} = \frac{1}{\Gamma(q)} \sum_{i=1}^{n} \frac{\Gamma(n-i+q)}{\Gamma(n-i+1)} (\overline{z(i-1)}^2 + \overline{c}),$$

with $|\overline{z(n)}| = |z(n)|$, so if $c \in FOM$ then also $\overline{c} \in FOM$. Thus, one finds the known property of the IOM set

Proposition 1 FOM set is symmetric about the real axis.

Also, for c purely real, following the same reasoning, because $\bar{c} = c$, like for $IO\mathcal{K}_c$ sets, one has the following property

Proposition 2 For $c \in \mathbb{R}$, the FOK_c sets are symmetric with respect the real axis.

Next, for $c \in \mathbb{R}$ one has

$$z(n) = \frac{1}{\Gamma(q)} \sum_{i=1}^{n} \frac{\Gamma(n-i+q)}{\Gamma(n-i+1)} (z(i-1)^2 + c) \ge \frac{c}{\Gamma(q)} \sum_{i=1}^{n} \frac{\Gamma(n-i+q)}{\Gamma(n-i+1)}$$

Using

$$\frac{n^q - 1}{q} \le \sum_{i=1}^n \frac{\Gamma(n - i + q)}{\Gamma(n - i + 1)} \le \frac{n^q + 1}{q}, \quad n = 1, 2, \dots$$
(14)

one obtains for c > 0

$$z(n) \ge \frac{c}{\Gamma(q)} \frac{n^q - 1}{q} \to +\infty \quad n \to +\infty.$$

Thus, we get

Proposition 3 For any $c \in \mathbb{R}$, c > 0, $c \notin FOM$ set.

Property 3 is verified numerically too as indicated by the light blue line AB where $c \in R$ and c > 0, and $c \notin FOM$ set in Fig. 3 (a) for q = 1 and also Fig. 5 (a) for q = 0.5.

Furthermore, for $c \in \mathbb{R}$ and c < 0, one obtains

$$z(0) = 0,$$

$$z(1) = \frac{1}{\Gamma(q)} \frac{\Gamma(1 - 1 + q)}{\Gamma(1 - 1 + 1)} (z(0)^2 + c) = c,$$

$$z(2) = \frac{1}{\Gamma(q)} \left(\frac{\Gamma(2 - 1 + q)}{\Gamma(2 - 1 + 1)} (z(0)^2 + c) + \frac{\Gamma(2 - 2 + q)}{\Gamma(2 - 2 + 1)} (z(1)^2 + c) \right)$$

$$= \frac{1}{\Gamma(q)} \left(\frac{\Gamma(1 + q)}{\Gamma(2)} c + \frac{\Gamma(q)}{\Gamma(1)} (c^2 + c) \right) = qc + c^2 + c = c^2 + (1 + q)c.$$

Assuming

$$c \le -(1+q),\tag{15}$$

¹Boundedness property of FOM for $c \in \mathbb{C}$ is not analyzed here (The proof, for $c \in \mathbb{R}$, is presented in Proposition 5).

one obtains $z(2) \ge 0$. Suppose

$$\begin{aligned} z(k) &\geq 0, \quad k = 2, \cdots, n-1, \\ f_c(z(k)) &\geq \delta, \quad k = 1, \cdots, n-1 \end{aligned}$$

for $\delta > 0$ specified latter, and an $n \ge 2$. Then

$$\delta \le f_c(z(1)) = z^2 + c. \tag{16}$$

Next

$$z(n) = \frac{1}{\Gamma(q)} \left(\frac{\Gamma(n-1+q)}{\Gamma(n-1+1)} f_c(z(0)) + \sum_{i=2}^{n-1} \frac{\Gamma(n-i+q)}{\Gamma(n-i+1)} f_c(z(i-1)) + \frac{\Gamma(n-n+q)}{\Gamma(n-n+1)} f_c(z(n-1)) \right) \ge \frac{1}{\Gamma(q)} \left(\frac{\Gamma(n-1+q)}{\Gamma(n)} c + \frac{\Gamma(q)}{\Gamma(1)} \delta \right) \ge \frac{c}{\Gamma(q)} + \delta.$$

$$\delta \ge -\frac{c}{\Gamma(q)}, \tag{17}$$

If

 $\delta \ge -\frac{1}{\Gamma(q)},$

one obtains $z(n) \ge \frac{c}{\Gamma(q)} + \delta \ge 0$. Finally, consider

$$f_c(z(n)) \ge f\left(\frac{c}{\Gamma(q)} + \delta\right) = \left(\frac{c}{\Gamma(q)} + \delta\right)^2 + c.$$

$$\left(\frac{c}{\Gamma(q)} + \delta\right)^2 + c \ge \delta,$$
(18)

Assuming

$$\left(\frac{c}{\Gamma(q)} + \delta\right)^2 + c \ge \delta,\tag{18}$$

one obtains $f_c(z(n)) \ge \delta$. If in (17) one takes

$$\delta = -\frac{2c}{\Gamma(q)},\tag{19}$$

inserting (19) into (16) and (18), one obtains

$$c^{2} + c \ge -\frac{2c}{\Gamma(q)} \wedge \left(\frac{c}{\Gamma(q)} - \frac{2c}{\Gamma(q)}\right)^{2} + c \ge -\frac{2c}{\Gamma(q)}$$

which is equivalent to

$$c \leq -\frac{\Gamma(q)+2}{\Gamma(q)} \quad \wedge \quad c \leq -(\Gamma(q)+2)\Gamma(q).$$

Using $\Gamma(q) \ge 1$, the following relations are obtained

$$-(\Gamma(q)+2)\Gamma(q) \le -(1+q) \quad \land \quad -(\Gamma(q)+2)\Gamma(q) \le -\frac{\Gamma(q)+2}{\Gamma(q)}.$$

Summarizing, if

$$c \le -(\Gamma(q) + 2)\Gamma(q),\tag{20}$$

then equalities (15), (17) and (18) hold with (19), and applying the mathematical induction principle, one obtain $(n) > 0 \quad \forall n > 2$

$$z(n) \ge 0, \quad \forall n \ge 2,$$

 $f_c(z(n)) \ge -\frac{2c}{\Gamma(q)}, \quad \forall n \in \mathbb{N}.$

For $n \geq 2$, these estimates along with (14) allow to derive

$$\begin{split} z(n) &= \frac{1}{\Gamma(q)} \Big(\frac{\Gamma(n-1+q)}{\Gamma(n-1+1)} f_c(z(0)) + \sum_{i=2}^n \frac{\Gamma(n-i+q)}{\Gamma(n-i+1)} f_c(z(i-1)) \Big) \\ &\geq \frac{1}{\Gamma(q)} \Big(\frac{\Gamma(n-1+q)}{\Gamma(n)} c - \frac{2c}{\Gamma(q)} \sum_{i=2}^n \frac{\Gamma(n-i+q)}{\Gamma(n-i+1)} \Big) \\ &= \frac{1}{\Gamma(q)} \Big(\frac{\Gamma(n-1+q)}{\Gamma(n)} \left(c + \frac{2c}{\Gamma(q)} \right) - \frac{2c}{\Gamma(q)} \sum_{i=1}^n \frac{\Gamma(n-i+q)}{\Gamma(n-i+1)} \Big) \\ &\geq \frac{1}{\Gamma(q)} \left(c + \frac{2c}{\Gamma(q)} \right) - \frac{2c}{\Gamma(q)} \frac{n^q - 1}{q} \to +\infty, \end{split}$$

as $n \to +\infty$. The above arguments lead to the next result.

Proposition 4 For any $c \in \mathbb{R}$ and c < 0, satisfying (20), $c \notin FOM$.

From Propositions 3 and 4 one can deduce the boundedness of the FOM for real c.

Proposition 5 FOM $\cap \mathbb{R} \subset [(-\Gamma(q) + 2)\Gamma(q), 0]$, *i.e.*, the real part of FOM set is a bounded subset of \mathbb{R} .

Remark 6 Considering the coefficients $\frac{1}{\Gamma(q)} \frac{\Gamma(n-i+q)}{\Gamma(n-i+1)}$, $n \in \mathbb{N}^*$, clearly one obtains

$$\lim_{q \to 1} \frac{1}{\Gamma(q)} \frac{\Gamma(n-i+q)}{\Gamma(n-i+1)} = 1$$

Thus letting $q \rightarrow 1$ in (9), we get

$$u(n) = u(0) + \sum_{i=1}^{n} f(u(i-1)), \quad n \in \mathbb{N},$$
(21)

which corresponds to iteration of a map $u \to u + f(u)$. Furthermore,

$$\frac{1}{\Gamma(q)}\frac{\Gamma(n-i+q)}{\Gamma(n-i+1)} = 1.$$

For i = n, while for i < n, we have

$$\lim_{q \to 0} \frac{1}{\Gamma(q)} \frac{\Gamma(n-i+q)}{\Gamma(n-i+1)} = \lim_{q \to 0} \frac{1}{\Gamma(q)} \lim_{q \to 0} \frac{\Gamma(n-i+q)}{\Gamma(n-i+1)} = 0 \frac{1}{n-i} = 0$$

Thus letting $q \to 0$ in (9), we get

$$u(n) = u(0) + f(u(n-1)), \quad n \in \mathbb{N},$$
(22)

which corresponds to iteration of a map $u \to f(u)$ only if u(0) = 0 and, in general, it gives different iterations. Of course this holds just for finite/bounded times of iterations. Indeed, if f(u) = 1 for any u, from (9) one obtains

$$u(n) = u(0) + \frac{1}{\Gamma(q)} \sum_{i=1}^{n} \frac{\Gamma(n-i+q)}{\Gamma(n-i+1)} \sim \frac{n^{q}}{q}, \quad n \to +\infty.$$

So the iterations do depend on q on \mathbb{N} .

If the IVP (8) is considered in the sense of FOM map (with scanning c and z(0) = 0), for $q \uparrow 1$, the numerical integral (21) becomes

$$z(n) = \sum_{i=1}^{n} f_c(z(i-1)), n \in \mathbb{N},$$
(23)

while for $q \downarrow 0$

$$z(n) = f_c(z(n-1)), \ n \in \mathbb{N}.$$
(24)

If the IVP (8) is considered in the sense of $FO\mathcal{K}_c$ sets (with scanning z(0) and fixed c), for $q \uparrow 1$, the numerical integral (21) becomes

$$z(n) = z(0) + \sum_{i=1}^{n} f_c(u(i-1)), \quad n \in \mathbb{N},$$
(25)

while for $q \downarrow 0$

$$z(n) = z(0) + f_c(z(n-1)), \quad n \in \mathbb{N}.$$
 (26)

Propositions 4 and 5 are verified numerically as well. Thus, for q = 0.5, from (20) one gets c < -6.6865, values for which FOM does not exists (see Fig. 5 (a), wherefrom one can see that the projection of the FOM on the real axis is included in the segment (-6.6868,0). These properties are verified also for the case $q \uparrow 1$, when one gets c < -3, and where the FOM set does not exists and the projection of the FOM on the real is contained in the segment (-3,0) (Fig. 3 (a)).

Remark 7 Studying the dynamics of the case q = 0 in general is challenging task. For instance, consider the general relation

$$z(n) = z(0) + az(n-1), \quad n \in \mathbb{N}.$$
 (27)

for $0 \neq a \in \mathbb{C}$ and $z \in \mathbb{C}$. Then

$$z(n) = z(0)(1 + a + \dots + a^n).$$

Thus if |a| > 1 then $\lim_{n\to\infty} u(n) = \infty$. If |a| < 1, then $\lim_{n\to\infty} z(n) = \frac{z(0)}{1-a}$. The relation (27) has the only equilibrium 0, so the limit point $\frac{z(0)}{1-a}$ is not an equilibrium of (27). Next, taking $\tilde{z}(0) = \frac{z(0)}{1-a}$, we get the new limit point $\frac{z(0)}{(1-a)^2}$, and repeating this procedure, we get a sequence of limit points $\{\frac{z(0)}{(1-a)^k}\}_{k=1}^{\infty}$. If |1-a| < 1 then this sequence tends to ∞ . If |1-a| = 1 then this sequence oscillates on the unit circle S^1 . If |1-a| > 1 then this sequence tends to 0.

One can see that the dynamics of (27) for $0 \neq |a| < 1$ is much more complicated then for the standard linear map $u \rightarrow au$.

5 Numerical approach of FOM set and FOK_c sets

FOM set and FOK_c sets are generated with the escape-time algorithm adapted to complex FO discrete equations and is presented in Appendix A.

In (10), numerically, q can take the limit value 1 (see Remark 6)). Therefore, hereafter, the limit case $q \uparrow 1$ will be considered q = 1.

Regarding the other limit case, $q \downarrow 0$, due to the fact $\Gamma(0)$ is not defined and the limit is considered on small intervals, in this paper for numerically reasons, the limit has been considered empirically, as q = 1e - 15, and will be denoted 0_+ .

Remark 8 Numerically, the relations (10) with (23) or (24) (for $q \uparrow 1$ and $q \downarrow$, respectively) are similar. Also, the relations (12) with (25) or (26) (for $q \uparrow 1$ and $q \downarrow$, respectively) are similar. For $q \downarrow 0$, linked to Remark 6, one get numerically the following important identity properties (congruent-like shapes) which, for now, are introduced as conjectures

Conjecture 1 For $q \downarrow 0$, FOM =IOM. (Fig. 4 (a)).

Conjecture 2 For $q \downarrow 0$, and c = 0, $FOK_c = IOM$. (Fig. 4 (i)).

 $FO\mathcal{K}_c$ sets are generated for $c \in FO\mathcal{M}$, $c \notin FO\mathcal{M}$ and, for some cases, for c close to $FO\mathcal{M}$ neighborhood. To verify the connectedness property, some empirical zoomed details are considered, where DEM [5] is used.

In Figs. 2 (a)-(d) four representative cases of FOM sets for $q = 0_+$, q = 0.25, q = 0.5 and q = 1, respectively, are comparatively presented.

- 1. Consider the FOM for q = 1 (Figs. 3). As can be seen, there are several differences compared to the IO case. Thus, contrary to expectations, according to which FOM should be similar with IOM while q approaches 1 (FO cases are considered, generally, that they are generalizations of IO cases), the FOM set for q = 1 is far from being similar to the IOM set. Also, the connectedness property of the IOM seems to be broken. For example, the zoom of the detail D in Fig. 3 (a), obtained with DEM method (Fig. 3 (b)), shows that the FOM seems to not have the connectedness property. On the other hand, again contrary to expectations, for q = 1, FOK_c sets look similar to IO Julia sets, but translated with -0.25 along the real axis. See for example, the FOK_0 and $IOK_{0.25}$ (Fig 3 (j) and Fig. 1 (j)), or $FOK_{-0.25}$ and IOK_0 (Fig. 3 (i) and Fig. 1 (i)). Also, the central symmetry encountered at IOK_c sets is verified, but not with respect the origin, but with respect to a horizontally translated center. Like for the IOM set, points c within FOM generate connected FOK_c (Figs. 3 (d), (f), (h-j)), while points outside FOM generate disconnected fractals (Fig. 3 (c)). Due to the inherent numerical errors, connectedness property cannot be precisely numerically stated for points close to FOM frontier (see e.g. Fig. 3 (e) or (g)).
- 2. Let the other extreme case, $q = 0_+$ (Figs. 4). Again, contrary to expectations, in this case, when q approaches 0, the FOM is similar to IOM (Conjecture 1). Empirically verified connectedness property seems to verify (see detail D and his zoom in Fig. 4 (a) and (b)). The FOK_c sets look like some parts of a \mathcal{M} set (probably parts of the $FO\mathcal{M}$) obtained with a magnifier-like. Another property is the fact that, for all values of c, within or outside the $FO\mathcal{M}$ set, the FOK_c sets still look connected sets. Also, except the points c on the real axis, the FOK_c sets have not central symmetry. However, probably the most important property is the fact that for c = 0, the FOK_c set is actually the $IO\mathcal{M}$ set (see the red rectangle in Fig. 4 (i) and Conjecture 2).
- 3. For the intermediate case q = 0.5, see Figs. 5. Now, excepting the values of c belonging to the real axis, where the $FO\mathcal{K}_c$ sets are symmetric with respect the real axis (see Figs. 5 (h), (g), (e), (d) and Proposition 2), the central symmetry and also connectedness of the $FO\mathcal{K}_c$ are lost (see the zoom of detail D in Fig. 5 (a), presented in Fig. 5 (b)). Also, the frontier of the $FO\mathcal{K}_c$ is not connected (see the zoomed detail of the region D_1 , Figs. 5 (e) and (f)).

Conclusion and open problems

In this paper the FO Mandelbrot map and set and FO Julia sets in the Caputo's sense are introduced. Some properties of the FOM map and FOK_c are analytically studied and some of them numerically verified. The FOM set and FOK_c sets are obtained with the escape-time algorithm adapted for FO discrete complex maps, while to verify computationally the connectedness properties for some cases, zoomed details are obtained with DEM adapted to FO discrete complex maps. Similarities, and especially differences, between the IO case and FO case are summarizing next.

- Probably the most interesting property is the one according to which, for $q \downarrow 0$, the FOK_c set corresponding to c = 0, looks similar to the Mandelbrot of IO set (Fig. 4, Conjecture 2);
- For all q values, The FOM set and the FOK_c sets have symmetry with respect the real axis (Proposition 1 and Proposition 2, respectively);
- Excepting the case q = 1, the FOK_c sets have not central symmetry;
- For $q = 0_+$, the underlying FOK_c corresponding to c = 0, is not the filled circled, like in the IO case, but the IOM set (see Fig. 1 (i) and Fig. 4 (i));
- For q > 0, the *FOM* set loose connectedness property (see Paragraphs 1 and Paragraph 3, Section 5), while for $q = 0_+$, this property seems verify (see detail D in Figs. 4 (a) and (b));
- For $q = 0_+$ and also for some q > 0, the $FO\mathcal{K}_c$ sets are imbedded within rectangular domains \mathcal{L} which, contrary to the $IO\mathcal{K}_c$ sets, are not centered at the origin, but translated along the real axis (see Paragraphs 1 and 3, Section 5);
- The FOM, with q = 1, is translated horizontally with -0.25 (see Figs. 1 and Figs. 3);
- For q = 1, FOK_c sets presents a central symmetry with respect a translated center (see Fig. 3);
- Contrary to the IO case, except the case q = 1, for $q \in (0, 1)$, the $FO\mathcal{K}_c$ sets have not central symmetry (see Paragraphs 2 and Paragraph 3, Section 5);
- The FO discretization for the Mandelbrot set, for q = 1, is not as expected, a generalization of the *IOM* set (Fig. 3).

Beside the results obtained in this paper with the aid of the analytical and numerical approach, several other open problems remain, such as:

- the proof of the translation of the FOK_c sets like in the case q = 1 (Figs. 3);
- the fact that for q → 1 the shape of the FOM set (Fig. 3 (a)) does not lead, as expected, to the shape of the IOM set, is typical only to this complex FO system, or apply to other discrete FO systems (real or complex) too? Similar question is open for the case q → 0;
- boundedness of the relations (10), i.e. boundedness of the FOM set, for the case $c \in \mathbb{C}$ (Proposition 5 treats only the case $c \in \mathbb{R}$);
- the proof that in the case of q = 1, the known filled disk for $IO\mathcal{M}$ corresponding to the $IO\mathcal{K}_c$ for c = 0, looks identical with the filled circled ($FO\mathcal{K}_c$ set) for c = -0.25 (Fig. 3 (i));
- the proof of the identity between the FOM set for $q = 0_+$ and the IOM set (Fig. 4 (a) and Fig. 1 (a), Conjecture 1);
- the proof of the identity between the FOK_c set for $q = 0_+$, c = 0 and the *IOM* set (Fig. 4 (i), Conjecture 2);
- is the translated center of the symmetry of FOK_c sets related with the critical point of the FOK_c sets which, for the IOK_c sets of a quadratic polynomial need not be 0?

Acknowledgement

The authors would like to thank Reviewers for taking the necessary time and effort to review the manuscript.

Conflict of Interest: The authors declare that they have no conflict of interest

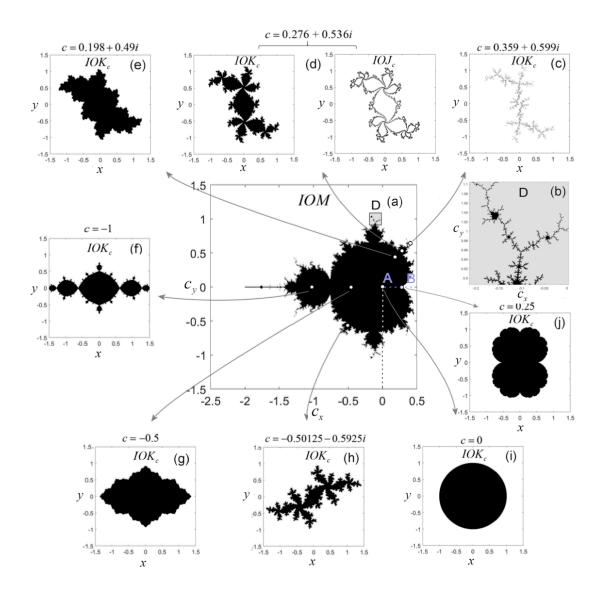


Figure 1: The $IO\mathcal{M}$ set with few filled Julia sets, $IO\mathcal{K}_c$. In Fig. 1 (c), the Julia set IOJ_c is presented, while in Fig. 1 (b) is presented the zoomed detail D, obtained with the DEM.

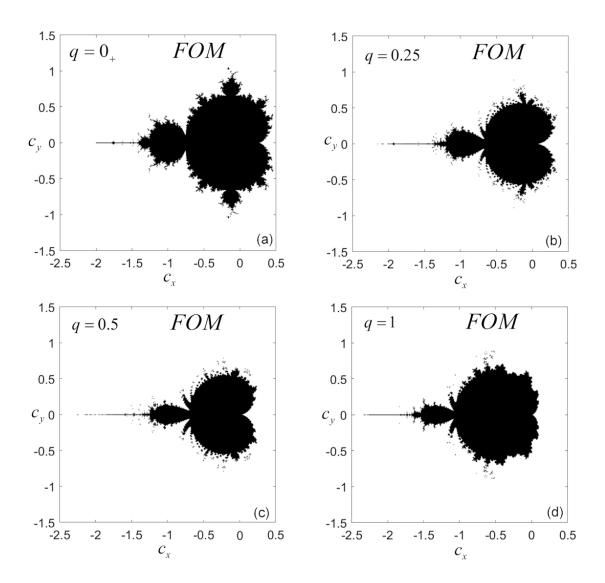


Figure 2: Mandelbrot sets: (a) IOM set; (b) FOM set for q = 0.25; (c) FOM set for q = 0.5; (d) FOM set for q = 1.

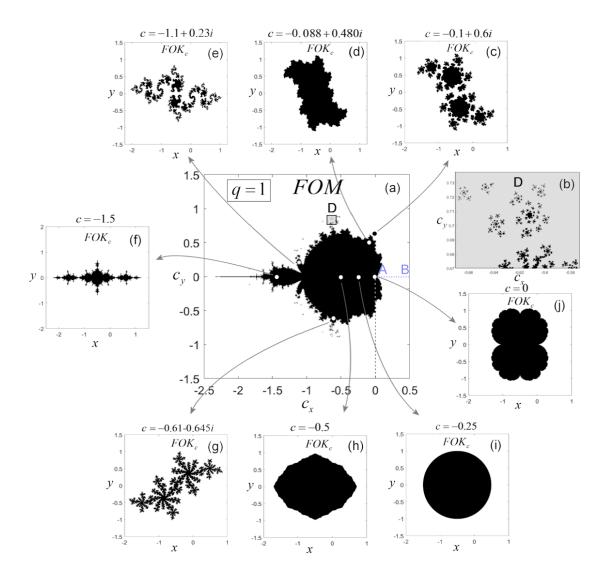


Figure 3: FOM set for q = 1 and some representative FOK_c sets for different values of c; Fig. 3 (b) represents the zoomed detail D obtained with DEM indicating disconnectedness of the FOM set for q = 1.

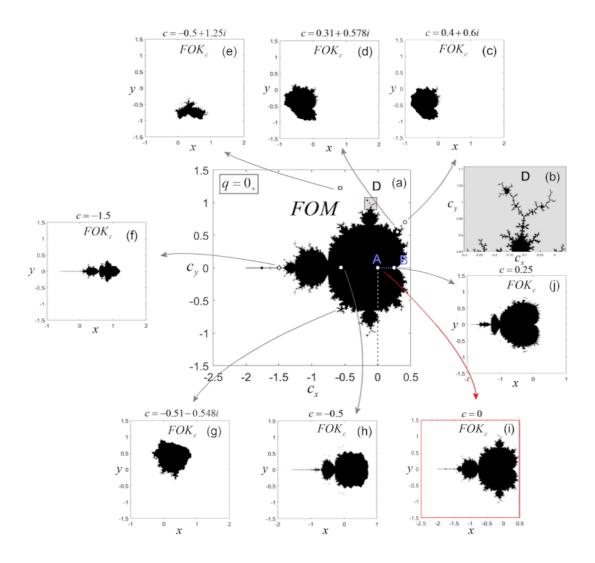


Figure 4: FOM set for $q = 0_+$ and some representative FOK_c sets for different values of c; Fig. 4 (b) represents the zoomed detail D obtained with DEM indicating connectivity property of the FOM for $q = 0_+$. For c = 0 (Fig. 4 (i)), the shape of the FOK_c looks similar to the shape of the IOM set (Fig. 1 (a)).

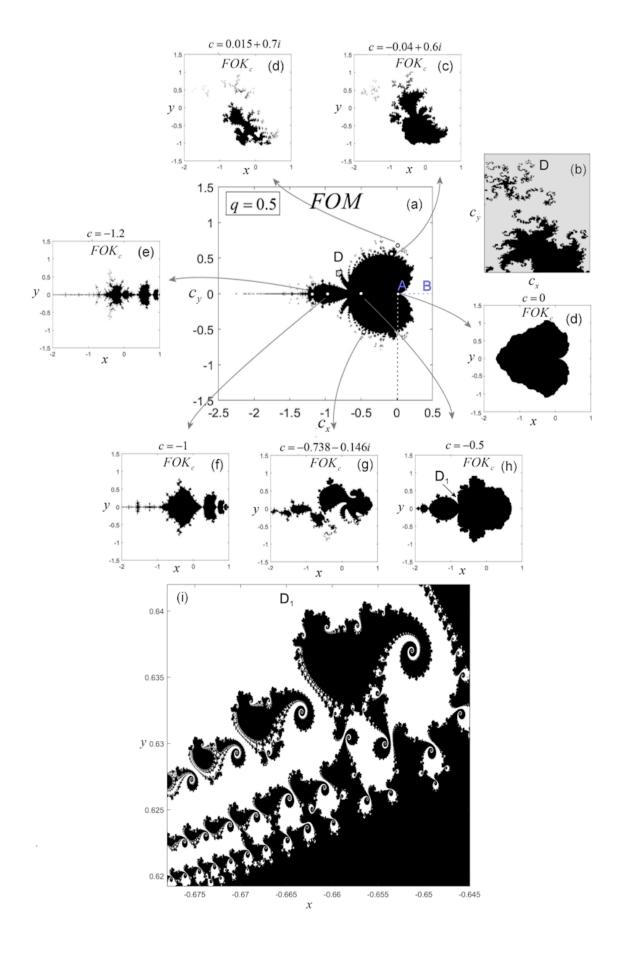


Figure 5: FOM set for q = 0.5 and some representative FOK_c sets for different values of c; Fig. 5 (b) represents the zoomed detail D obtained with DEM indicating disconnectedness of the FOM set for q = 0.5; Fig. 5 (f) represents a zoomed detail D_1 of the FOK_c set for c = -0.5, indicating the disconnectedness.

Appendices

A Escape-time algoritm for FOM set and FOK_c sets

There are several algorithms to plot the sets as the escape-time method, the boundary scanning method, the inverse iteration method. Also there are several optimizations to increase the speed and images accuracy (see e.g. [5]). For the exposition clarity, in this paper only black/white coloring scheme is used (for color schemes see e.g. [5]).

In this paper the Mandelbrot and Julia sets, of IO or FO, are obtained with the slow, but easy to understand escape-time algorithm based on the theorem which states that iterating f_c , with starting value z_0 , only one of the following possibilities happens: either the obtained orbit remains bounded by 2, or diverges to ∞ . For Mandelbrot set $z_0 = 0$, and c is varied within a complex parametric domain, usually rectangular, while for Julia sets z_0 is varied and c fixed. This well known algorithm is considered in order to facilitate the presentation of the algorithm for the *FOM* and *FOK*_c sets. For simplicity, in this paper the complex parametric plane of c and the plane of the complex variable z are considered similar.

1. To generate the FOM set with the escape-time algorithm, consider in the cartesian plane the image of a rectangular domain of complex numbers $c, \mathcal{L} = \{c_x, c_y | c_x \in [c_{x_{min}}, c_{x_{max}}], c_y \in [c_{y_{min}}, c_{y_{max}}], c_x, c_y \in \mathbb{R}\}$, with an equidistant grid of $m_x \times m_y$ points $(c_x, c_y), m_x, m_y \in \mathbb{N}^*$. The exploration of numbers c within the considered complex domain \mathcal{L} , can be realized with two nested loops, while a third, inner cycle (steps (9)-(13), Fig.A), the core of the algorithm, makes the escape-time verification. The inside cycle implements the integrals (11) and (13). As for IOM, for the $FOM \mathcal{L}$ is taken $\mathcal{L} = \{c_x, c_y | c_x \in [-2.5, 0.5], c_y \in [-1.5, 1.5]\}$. The domain \mathcal{L} is explored with the steps $step_{c_x} = (c_{x_{max}} - c_{x_{min}})/m_x$, and $step_{c_y} = (c_{y_{max}} - c_{y_{min}})/m_y$. To generate the FOM, to each c within \mathcal{L} , one applies the recurrence (11) until, either after a chosen finite number of iterations, N (in this paper N = 30), |z(n)|, $n = 1, 2, ..., z_0 = 0$, remains less than 2 and the underlying point c belongs to FOM being plotted black, or |z(n)| becomes greater or equal to 2 (escape radius), when $c \notin FOM$ and c is not plotted. Note that because of the symmetry of the FOM, if one intends to generate the entire FOM set, one might save about 50% of drawing time if the algorithm is run only on the superior half of the complex plane, with $y_{min} = 0$ and plotting $(c_x, \pm c_y)$.

The pseudocode is presented in Fig. A.

2. To generate $FO\mathcal{K}_c$ sets, one iterates the map f_c , but with c fixed and z_0 variable inside \mathcal{L} with the recurrence (13). The initial condition, variable, is denoted $z_0 := x + iy$. If after N iterations, |z(n)|, remains less than 2, the underlying point z_0 (of coordinates x and y) belongs to $FO\mathcal{K}_c$ and is plotted black. If |z(n)| becomes greater or equal to 2, $z_0 \notin FO\mathcal{K}_c$ and z_0 is not plotted. The input data are N and data defining \mathcal{L} ($x_{min}, x_{max}, y_{min}, y_{max}$ and m_x, m_y), and c. For most of $FO\mathcal{K}_c$ sets, $\mathcal{L} = \{x, y | x \in [-1.5, 1.5], y \in [-1.5, 1.5]\}$ as for $IO\mathcal{K}_c$ sets. The exploration of the domain \mathcal{L} is realized with $step_x = (x_{max} - x_{min})/m_x$, and $step_y = (y_{max} - y_{min})/m_y$.

The pseudocode is presented in Fig. B. variables xx and yy are designed for the inner loop.

Several speed improvements can be done, such as calculating $x(n) \cdot x(n) + y(n) \cdot y(n)$ instead $x^2(n) + y^2(n)$, or calculating only once the expressions $\frac{\Gamma(n-i+q)}{\Gamma(n-i+1)}$ and $\frac{1}{\Gamma(q)}$, or plotting after the domain \mathcal{L} is explored and so on. Also, the algorithm can be written y using e.g. the vectorial calculus, such as the performing matrix calculus of Matlab. Regarding the implementation in Matlab, a solution for the zero index can be found in [20].

Algorithm 1: Algorithm for <i>FOM</i> set	
Input: N	_
$c_{x_{min}}, c_{x_{max}}, c_{y_{min}}, c_{y_{min}}$	
m_x, m_y	
1 $step_{c_x} \leftarrow \frac{c_{xmax} - c_{xmin}}{m_x}$	
$2 step_{cy} \leftarrow \frac{c_{ymax} - c_{ymin}}{m_y}$	
3 $c_x \leftarrow c_{x_{min}}$	
4 while $c_x \leq c_{xmax}$ do	
5 $c_y \leftarrow c_{y_{min}}$	
6 while $c_y \leq c_{ymax}$ do	
$7 \qquad n \leftarrow 1$	
$\mathbf{s} \qquad x(0) \leftarrow 0, \ y(0) \leftarrow 0$	
9 while $n < N$ and $x^2(n) + y^2(n) < 4$ do	
10 $x(n) = \frac{1}{\Gamma(q)} \sum_{i=1}^{n} \frac{\Gamma(n-i+q)}{\Gamma(n-i+1)} (x^2(i-1) - y^2(i-1) + c_x)$	
11 12 $ \begin{pmatrix} (x) & \Gamma(q) & \sum_{i=1}^{n} \Gamma(n-i+1) & (x-i) & F(1-i) & F(1-i) \\ y(n) &= \frac{1}{\Gamma(q)} & \sum_{i=1}^{n} \frac{\Gamma(n-i+q)}{\Gamma(n-i+1)} (2x(i-1)y(i-1) + c_y) \\ n \leftarrow n+1 \end{cases} $	
12 $n \leftarrow n+1$	
13 end	
14 if $k = N$ then	
15 $ $ $ $ $plot(c_x, c_y, black)$	
16 end	
$17 \qquad c_y \leftarrow c_y + step_{c_y}$	
18 end	
$19 c_x \leftarrow c_x + step_{c_x} $	
20 end	

Figure A: Pseudocode of escape-time algorithm for FOM set.

```
Algorithm 2: Algorithm for FOK_c set
     Input: N
                   c_x, c_y
                  x_x, v_y
x_{min}, x_{max}, y_{min}, y_{min}
m_x, m_y
 1 step_x \leftarrow \frac{xmax - xmin}{m_x}
2 step_y \leftarrow \frac{ymax - ymin}{m_y}
     x \leftarrow x_{min}
while x \le x_{max} do
 з
 4
          y \leftarrow y_{min}
while y \le y_{max} do
\mid n \leftarrow 1
 5
6
 7
              xx(0) \leftarrow x, yy(0) \leftarrow y
while n < N and xx^2(n) + yy^2(n) < 4 do
  8
 9
                   xx(n) =
10
                    xx(0) + \frac{1}{\Gamma(q)} \sum_{i=1}^{n} \frac{\Gamma(n-i+q)}{\Gamma(n-i+1)} (xx^{2}(i-1) - yy^{2}(i-1) + c_{x})
                   yy(n) = yy(0) + \frac{1}{\Gamma(q)} \sum_{i=1}^{n} \frac{\Gamma(n-i+q)}{\Gamma(n-i+1)} (2xx(i-1)yy(i-1) + c_y)
11
                   n \leftarrow n+1
12
               end
13
               if k = N then
14
                |plot(x, y, black)
15
               end
16
             y \leftarrow y + step_y
17
18
          \mathbf{end}
19
        x \leftarrow x + step_x
20 end
```

Figure B: Pseudocode of escape-time algorithm for $FO\mathcal{K}_c$ sets.

References

- Brooks, R. Matelski, P.: The dynamics of 2-Generator Subgroups of PSL(2,C), in Irwin Kra ed.. Riemann Surfaces and Related Topics: Proceedings of the 1978 Stony Brook Conference. 1 May (1981)
- [2] Mandelbrot, B.: Fractal Aspects of the Iteration of $z \mapsto z(1-z)$ for Complex λ, z . Annals of the New York Academy of Sciences. **357**(1), 249–259 (1980)
- [3] Peitgen, H.-O., Peter, H.R.: The Beauty of Fractals Images of Complex Dynamical Systems. Springer, (1986)
- [4] Branner, B.: The Mandelbrot Set. In Chaos and Fractals: The mathematics behind the computer graphics. Proc. Sympos. Appl. Math., Vol. 39 (Ed. R. L. Devaney and L. Keen). Providence, RI: Amer. Math. Soc., 75-105, (1989)
- [5] Barnsley M.F. Devaney, R.L. Mandelbrot, B.B., Peitgen, H.O. Saupe, D. Voss, R.F.: With Contributions by Yuval Fisher Michael McGuire. The Science of Fractal Image, Springer-Verlag New York Inc (1988)
- [6] Mandelbrot, B.: The Fractal Geometry of Nature, W. H. Freeman, New York, (1983)
- [7] Douady, A. Hubbard, J.H.: Etude Dynamique des Polynômes Complexes. Prépublications mathémathiques d'Orsay 2/4 (1984/1985)
- [8] Kahn, J.: The Mandelbrot Set is Connected: A Topological Proof. August 2001 http://www.math.brown.edu/~kahn/mconn.pdf
- [9] Douady, A. Hubbard, J.H.: Exploring the Mandelbrot Set. The Orsay Notes. DOI:10.1.1.145.3570
- [10] Hubbard, J. H.: Local Connectivity of Julia Sets and Bifurcation Loci: Three Theorems of J.-C. Yoccoz. Topological methods in modern mathematics. Stony Brook, NY, 1991. Houston, TX: 467–511 (1993)
- [11] Devaney, R.: The Mandelbrot Set and the Farey Tree, and the Fibonacci Sequence. Amer. Math. Monthly 106, 289–302 (1999)
- [12] Li, C. Zeng, F.: Numerical Methods for Fractional Calculus. Chapman & Hall/CRC Numerical Analysis and Scientific Computing Series (2020)
- [13] Diaz J.B., Olser T.J.: Differences of Fractional Order. Math Comput 28(125),185-202 (1974)
- [14] Abdeljawad T. On Riemann and Caputo Fractional Differences. Computers & Mathematics with Applications, 62(3),1602-1611 (2011)
- [15] Fečkan, M. Pospisil, M., Danca, M.-F., Wang, J.: Caputo Delta Weakly Fractional Difference Equations. Fract. Calc. Appl. Anal., accepted (2022)
- [16] Fečkan, M. Pospíšil, M.: Note on Fractional Difference Gronwall Inequalities. Elec. J. Qual. Theor. Diff. Equations 44, 1-18 (2014)
- [17] Cermak, J. Gyori, I. Nechvatal, L. On Explicit Stability Conditions for a Linear Fractional Difference System. Fract Calc Appl Anal 18,651-672 (2015)

- [18] Chen, F.L.: A review of Existence and Stability Results for Discrete Fractional Equations. J Comput Complex Appl 1,22-53 (2015)
- [19] Danca, M.-F. Symmetry-Breaking and Bifurcation Diagrams of Fractional-order Maps. CN-SNS, 116, 106760 (2023)
- [20] Danca, M.-F. Fractional Order Logistic Map: Numerical Approach. Chaos, Solitons & Fractals, 157, 111851 (2022)
- [21] Danca, M.-F., Fečkan, M., Kuznetsov, N., Chen, G.: Coupled Discrete Fractional-Order Logistic Maps. Mathematics 9, 220 (2021)
- [22] Diblík, J., Fečkan, M., Pospíšil, M.: Nonexistence of Periodic Solutions and S-Asymptotically Periodic Solutions in Fractional Difference Equations. Applied Mathematics and Computation 257, 230-240 (2015)
- [23] https://en.wikipedia.org/wiki/Mandelbrot_set#cite_note-bf-4
- [24] Milnor, J.: Dynamics in One Complex Variable. Third Edition. (AM-160). Princeton University Press, (2006)
- [25] Blanchard, P.: Disconnected Julia Sets. Chaotic Dynamics and Fractals, eds. Barnsley M, Demko S. Academic Press. 181–201 (1986)
- [26] Branner, B. Hubbard, J.H.: Iteration of Cubic Polynomials, Part I: The Global Topology of Parameter Space. Acta Mathematica 160, 143–206 (1988)
- [27] Branner, B., Hubbard, J.H.: Iteration of Cubic Polynomials, Part II: Patterns and Parapatterns. Acta Mathematica 169, 229 (1992)
- [28] Danca, M.-F. Bourke, P. Romera, M.: Graphical Exploration of the Connectivity Sets of Alternated Julia Sets; M, the Set of Disconnected Alternated Julia Sets. Nonlinear Dynamics, 73(1), 1155–1163 (2013)
- [29] Atici, F.M. Eloe, P.W.: Initial Value Problems in Discrete Fractional Calculus. Proceedings of the American Mathematical 137(3), 981–989 (2009)
- [30] Anastassiou, G.: Principles of Delta Fractional Calculus on Time Scales and Inequalities. Mathematical and Computer Modelling 52(3-4), 556-566 (2010)
- [31] Agarwal, R.P., Bohner, M.: Basic Calculus on Time Scales and Some of its Applications. Results Math. 35(1-2), 3-22 (1999)
- [32] Feldman, D.P.: Chaos and Fractals: An Elementary Introduction. Oxfor University Press, (2012)