On optimal zero-padding of kernel truncation method

Xin Liu^a, Qinglin Tang^b, Shaobo Zhang^{a,*}, Yong Zhang^a

^a Center for Applied Mathematics, Tianjin University, Tianjin 300072, China ^b College of Mathematics, SiChuan University, No.24 South Section 1, Yihuan Road, ChengDu, China, 610065

Abstract

The kernel truncation method (KTM) is a commonly-used algorithm to compute the convolution-type nonlocal potential $\Phi(\mathbf{x}) = (U * \rho)(\mathbf{x}), \mathbf{x} \in \mathbb{R}^d$, where the convolution kernel $U(\mathbf{x})$ might be singular at the origin and/or far-field and the density $\rho(\mathbf{x})$ is smooth and fast-decaying. In KTM, in order to capture the Fourier integrand's oscillations that is brought by the kernel truncation, one needs to carry out a zeropadding of the density, which means a larger physical computation domain and a finer mesh in the Fourier space by duality. The empirical fourfold zero-padding [Vico et al J. Comput. Phys. (2016)] puts a heavy burden on memory requirement especially for higher dimension problems. In this paper, we derive the optimal zero-padding factor, that is, $\sqrt{d}+1$, for the first time together with a rigorous proof. The memory cost is greatly reduced to a small fraction, i.e., $(\frac{\sqrt{d}+1}{d})^d$, of what is needed in the original fourfold algorithm. For example, in the precomputation step, a double-precision computation on a 256³ grid requires a minimum 3.4 Gb memory with the optimal threefold zero-padding, while the fourfold algorithm requires around 8 Gb where the reduction factor is $\frac{37}{64} \approx \frac{3}{5}$. Then, we present the error estimates of the potential and density in d dimension. Next, we re-investigate the optimal zero-padding factor for the anisotropic density. Finally, extensive numerical results are provided to confirm the accuracy, efficiency, optimal zero-padding factor for the anisotropic density, together with some applications to different types of nonlocal potential, including the 1D/2D/3D Poisson, 2D Coulomb, quasi-2D/3D Dipole-Dipole Interaction and 3D quadrupolar potential.

Keywords: convolution-type nonlocal potential, kernel truncation method, optimal zero-padding, error estimates, anisotropic density

1. Introduction

In science and engineering community, nonlocal potentials, which are given by a convolution of a translational invariant Green's function with a fast-decaying smooth function, are quite universe and common, e.g., the Newtonian potential in cosmology, the Poisson potential in electrostatics, plasma physics and quantum physics, and are often used to account for long-range interaction. In this article, we consider the following convolution-type nonlocal potential

$$\Phi(\mathbf{x}) = [U * \rho](\mathbf{x}) = \int_{\mathbb{R}^d} U(\mathbf{x} - \mathbf{y})\rho(\mathbf{y})d\mathbf{y}, \quad \mathbf{x} \in \mathbb{R}^d,$$
(1.1)

where * is the convolution operator, $\mathbf{x} = (x_1, \dots, x_d) \in \mathbb{R}^d$, d = 1, 2, 3 is the spatial dimension. The potential can also be rewritten in Fourier integral

$$\Phi(\mathbf{x}) = \frac{1}{(2\pi)^d} \int_{\mathbb{R}^d} \widehat{U}(\mathbf{k}) \widehat{\rho}(\mathbf{k}) e^{i\mathbf{k}\cdot\mathbf{x}} d\mathbf{x}, \quad \mathbf{x} \in \mathbb{R}^d,$$
(1.2)

Email addresses: liuxin_921@tju.edu.cn (Xin Liu), qinglin_tang@scu.edu.cn (Qinglin Tang), shaobo_zhang@tju.edu.cn (Shaobo Zhang), Zhang_Yong@tju.edu.cn (Yong Zhang)

^{*}Corresponding author.

where $\hat{f}(\mathbf{k}) = \int_{\mathbb{R}^d} f(\mathbf{x}) e^{-i\mathbf{k}\cdot\mathbf{x}} d\mathbf{x}$ is the Fourier transform of function $f(\mathbf{x})$. The density $\rho(\mathbf{x})$ is a fast-decaying smooth function and the convolution kernel $U(\mathbf{x})$ is usually singular at the origin and/or at the far field. The Fourier transform of convolution kernel $\hat{U}(\mathbf{k})$ is singular too, and sometimes the singularity becomes even stronger, e.g., the 2D Poisson kernel $-\frac{1}{2\pi}\ln(|\mathbf{x}|)$.

Since the density decays fast enough, it is reasonable to assume that the density is numerically compactly supported in a bounded domain $\Omega \subset \mathbb{R}^d$, that is, $\sup\{\rho\} \subset \Omega$. In computational practice, we first truncate the whole space into a rectangular domain, i.e., $\prod_{j=1}^d [-L_j, L_j]$, and discretize it by $N_j \in 2\mathbb{Z}^+$ equally spaced points in the j-th direction, where the uniform mesh grid is

$$\mathcal{T} := \left\{ (x_1, x_2, \dots, x_d) \middle| \ x_j = \left(-\frac{N_j}{2}, \dots, \frac{N_j}{2} - 1 \right) \ \frac{2L_j}{N_j}, \ j = 1, \dots, d. \right\}$$
 (1.3)

The numerical problem is to compute the potential Φ on the mesh grid \mathcal{T} , with discrete density values given on the same mesh grid, that is,

$$\{\rho(\mathbf{x}_i)\}_{\mathbf{x}_i \in \mathcal{T}} \longmapsto \{\Phi(\mathbf{x}_i)\}_{\mathbf{x}_i \in \mathcal{T}}.$$
 (1.4)

As is well-known, the density function $\rho(\mathbf{x})$ is well approximated by Fourier spectral method with spectral accuracy, and it is implemented by discrete Fast Fourier Transform (FFT)[18, 19]. It is clear that direct discretization of either (1.1) or (1.2) shall encounter the singularity because the source and target grid coincides, therefore, it requires special care to deal with the singularity in order to guarantee accuracy. During the last ten years, there have been several fast spectral methods developed based on the Fourier spectral method, such as the NonUniform Fast Fourier Transform method (NUFFT) [12], Gaussian-Summation method (GauSum)[10], Kernel Truncation Method(KTM) [20], and Anisotropic Truncated Kernel Method (ATKM) [11], where the singularity is suitably treated with windowed function or kernel truncation technique in physical/Fourier space. All these methods are spectrally accurate and efficient with a $\mathcal{O}(N_{\rm tot}\log(N_{\rm tot}))$ complexity, where $N_{\rm tot} := \prod_{j=1}^d N_j$ is total number of grid points. Among them, KTM is the most simple one and has been widely adopted by the physics community to compute the nonlocal potentials[15, 16].

To compute the potential $\Phi(\mathbf{x})$ inside domain Ω , the very basic idea of KTM is to screen unnecessary interactions at the faraway distance, which leads to an effective truncated kernel $U_D(\mathbf{x}) = U(\mathbf{x})\chi_D(\mathbf{x})$ with $\chi_D(\mathbf{x})$ being the characteristic function of domain D, and then to compute the new convolution $(U_D * \rho)$ since it coincides with the original potential inside domain of interest, i.e.,

$$\Phi(\mathbf{x}) = [U_D * \rho](\mathbf{x}), \quad \forall \mathbf{x} \in \Omega.$$
(1.5)

In KTM, we choose to cut off interactions outside a large circular domain $D \subset \mathbb{R}^d$ by simply setting it to zero, i.e., $U(\mathbf{x}) = 0$ for $\mathbf{x} \notin D$, then we apply trapezoidal rule to the resulted Fourier integral

$$\Phi(\mathbf{x}) = \frac{1}{(2\pi)^d} \int_{\mathbb{R}^d} \widehat{U}_D(\mathbf{k}) \ \widehat{\rho}(\mathbf{k}) \ e^{i\mathbf{k}\mathbf{x}} \ d\mathbf{k}, \quad \mathbf{x} \in \Omega,$$
(1.6)

where the Fourier integrand is smooth but oscillatory due to the Paley-Wiener theorem [17]. To resolve the unpleasant oscillations caused by the kernel truncation, it requires a fine mesh in the Fourier space, or equivalently a larger physical domain.

The most natural way is to extend the density to a larger domain $S\Omega = \prod_{j=1}^d [-SL_j, SL_j]$ by zero padding, that is, setting $\rho(\mathbf{x}) = 0, \forall \mathbf{x} \in S\Omega \setminus \Omega$. The constant S > 1 is called the zero-padding factor hereafter. By duality, the Fourier mesh size is scaled down by a factor of 1/S, and it helps to provide a better approximation so to capture the integrand's oscillations. On the other hand, larger extension requires more storage and computational efforts and it inevitably results in a poorer performance. Therefore, the optimal zero-padding factor is of significant importance to achieve better accuracy with the most economic efforts, especially in high dimension.

The first result on the zero-padding factor was given by F. Vico et al in [20], where the authors claimed a fourfold zero-padding is sufficient for a machine-precision computation. With such fourfold padding, a

typical double-precision computation on 256³ grid requires a minimum 8 Gb just to store the padded density, not to mention the auxiliary variables whose size is usually even larger, therefore, potential evaluation of such size or any larger size seems to be an impossible task on personal computer. Fortunately, using a similar periodicity argument as in ATKM [11], we can prove that a **threefold**, instead of *fourfold*, zero-padding is **sufficient** to guarantee machine-precision accuracy in 3D, which immediately helps reduce memory cost by a factor around 60%, thus make the laptop computation possible.

Another important situation is the anisotropic density case where ρ is (numerically) compacted supported in an anisotropic domain. The KTM applies readily with ease, but the memory requirement and computational costs both scale linearly with the anisotropy strength, which makes it prohibitively expensive for strongly anisotropic density especially in high dimension. In simulation, the potentials are usually called multiple times with the same numerical setups, for example, in the computation of ground state and dynamics of the nonlocal Schrödinger equation[3, 5], then it is worth the efforts to precompute any possible quantities once for all for sake of efficiency.

Numerically, the Fourier integral (1.6) is discretized by applying trapezoidal rule on a uniform mesh grid, and the resulted summation is accelerated by FFT/iFFT. As point out in [20], the trapezoidal rule boils down to a discrete convolution with grid density of length N, regardless of the anisotropy strength and space dimension, and such discrete convolution can be accelerated by FFT on a doubly padded density. The convolution tensor T, an accurate approximation of the interaction kernel, is determined by taking inverse discrete Fourier transform on truncated kernel's Fourier transform, and its analytical expression is explicitly given by Eqn.(2.27) in Section (2.2). Once the convolution tensor T is available, the potential is computed with a pair of FFT/iFFT on a double-sized vector of length $2^d N_{\text{tot}}$. For isotropic density, the optimal zero-padding factor helps reduce the memory costs by a factor of $1 - (\frac{S}{4})^d$, which is quite substantial in high dimension, and alleviate the heavy burden on memory requirement and computational cost greatly.

The paper is organized as follows. In Section 2, firstly, we derive and prove the optimal zero-padding of the density in 1D/2D/3D. Then, we re-investigate the anisotropic density case. Thirdly, we present the discrete convolution structure for isotropic and anisotropic cases, together with an explicit formulation of the convolution tensor and a doubly FFT acceleration in subsection 2.2. Lastly, we give an rigorous error estimates for both the nonlocal potential in subsection 2.3 and the density in Appendix A. Extensive numerical results are shown in Section 3 to illustrate the performance of our method in terms of accuracy and efficiency. Finally, some conclusions are drawn in Section 4.

2. The optimal zero-padding

In this section, we first focus on computation of the nonlocal potential generated by isotropic density, and discuss the anisotropic case later. For sake of simplicity, we choose a square domain, i.e., $\mathbf{R}_L = \prod_{j=1}^d [-L, L]$, which is discretized with N equally spaced grid points in each spatial direction, and denote the mesh grid 1.3 as \mathcal{T}_N . The density $\rho(\mathbf{x})$ is well approximated by the Fourier spectral method within spectral accuracy inside \mathbf{R}_L [18, 19].

The nonlocal potential (1.1) can be reformulated as follows

$$\Phi(\mathbf{x}) = \int_{\mathbb{R}^d} U(\mathbf{x} - \mathbf{y}) \rho(\mathbf{y}) d\mathbf{y} = \int_{\mathbf{R}_L} U(\mathbf{x} - \mathbf{y}) \rho(\mathbf{y}) d\mathbf{y}, \qquad (2.1)$$

$$= \int_{\mathbf{x}+\mathbf{R}_L} U(\mathbf{y})\rho(\mathbf{x}-\mathbf{y})d\mathbf{y}. \tag{2.2}$$

As the density is compactly supported in \mathbf{R}_L , Eqn.(2.2) is equivalent to the following convolution

$$\Phi(\mathbf{x}) = \int_{\mathbf{B}_C} U(\mathbf{y}) \rho(\mathbf{x} - \mathbf{y}) d\mathbf{y}, \qquad \mathbf{x} \in \mathbf{R}_L,$$
(2.3)

where \mathbf{B}_G is a ball centered at the origin with radius $G := \max_{\mathbf{x}, \mathbf{y} \in \mathbf{R}_L} |\mathbf{x} - \mathbf{y}| = 2\sqrt{d}L$ being the diameter

of \mathbf{R}_L . The above equation holds because for any $\mathbf{x} \in \mathbf{R}_L, \mathbf{y} \in \mathbf{B}_G \setminus (\mathbf{x} + \mathbf{R}_L)$, we have

$$\mathbf{x} - \mathbf{y} \notin \mathbf{R}_L \longrightarrow \rho(\mathbf{x} - \mathbf{y}) = 0 \implies \int_{\mathbf{B}_G \setminus (\mathbf{x} + \mathbf{R}_L)} U(\mathbf{y}) \rho(\mathbf{x} - \mathbf{y}) d\mathbf{y} = 0.$$
 (2.4)

To integrate Eqn.(2.3), one needs to approximate the density $\rho(\mathbf{x})$ on a larger domain $\mathbf{R}_{(2\sqrt{d}+1)L}$, because for any $\mathbf{x} \in \mathbf{R}_L$ and $\mathbf{y} \in \mathbf{B}_G$ we have

$$\mathbf{x} - \mathbf{y} \in \mathbf{R}_{(2\sqrt{d}+1)L}.\tag{2.5}$$

A natural way is to extend the density to $\mathbf{R}_{(2\sqrt{d}+1)L}$ by zero-padding and apply the Fourier spectral method then. However, this is not the most economic way. As is known, the Fourier series can be simultaneously extended periodically to the whole space, therefore, the zero-padded domain does not necessarily need to cover the concerned domain directly.

For the density, the finite Fourier series approximation on \mathbf{R}_{SL} , implemented right after the S-fold zero-padding, together with its periodic extension, guarantees a spectral approximation within domain $\mathbf{R}_{(2S-1)L}$. To make it clear, we present a graphical illustration in Figure (1) to show that the twofold(left) and threefold(right) zero-padding of the density (blue-solid line) and the periodic extensions (green-dashed line), where we take the length L=1 for simplicity. Let us take the 1D case as an example. From Figure 1, it is clear that the periodic extension of a twofold zero-padding coincides with the density within $\mathbf{R}_{(2\times 2-1)L}=\mathbf{R}_{3L}$. While, without zero-padding, periodic extension of the Fourier series approximation, that is done over the original interval \mathbf{R}_L , mismatches the density $\rho(\mathbf{x})$ in [L,3L] with an non-negligible error. Then we conclude that a **twofold** zero-padding suffices to guarantee a spectral approximation in 1D. The same argument applies to other spatial direction, therefore, without difficulty, we can see that **threefold** zero-padding suffices spectral approximation in the 2D and 3D case.

In fact, once the following condition

$$2\sqrt{d} + 1 \le 2S - 1 \Longrightarrow \sqrt{d} + 1 \le S \tag{2.6}$$

is satisfied, the S-fold zero-padding is both **sufficient** and **necessary**, therefore, we derive the optimal zero-padding factor as

$$S = \sqrt{d} + 1. \tag{2.7}$$

In practice, it is convenient to choose

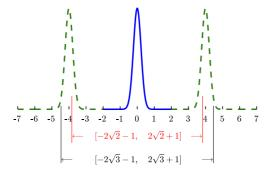
$$S = \lceil \sqrt{d} + 1 \rceil = \begin{cases} 2, & d = 1, \\ 3, & d = 2, 3, \end{cases}$$
 (2.8)

where [] is rounding up to the nearest integer.

Remark 2.1. The periodic extension observation holds in each spatial dimension, therefore, conclusions on optimal zero-padding factor holds true for the general rectangular domains and different grid point numbers, that is, the spatial extend $[-L_j, L_j]$ and grid number N_j along the j-th spatial direction are not necessarily the same.

Remark 2.2. In practice, for sake of a even better efficiency, we can also consider a fractional zero-padding, e.g., $S = \frac{5}{2}$, as long as $N_j S \in 2\mathbb{Z}^+$ with j = 1, 2, 3. Take the 2D case as an example, the analytical optimal zero-padding factor $\sqrt{2} + 1 \approx 2.4$ is close to 2.5 but smaller than $\lceil \sqrt{2} + 1 \rceil = 3$, we may choose a 2.5-fold zero-padding for a smaller memory cost and better efficiency.

Remark 2.3. In standard KTM [16, 20], one chooses to integrate the corresponding Fourier integral of (2.3) by applying the trapezoidal rule quadrature, but it was not clear about how to choose the optimal mesh size so as to capture the integrand's oscillations. For the first time, we derive the optimal zero-padding factor



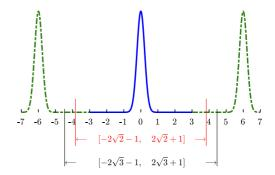


Figure 1: Periodic extensions of the twofold (left) and threefold (right) zero-padding for the density. Here L=1 for simplicity.

and point out that the typical **fourfold** zero-padding is only sufficient but not necessary. The optimal zero-padding factor (2.7) helps reduce the memory cost by a factor $1 - (\frac{S}{4})^d$, and the memory reduction is quite significant in higher space dimensions. For example, in the precomputation step of (2.14), a double-precision computation on a 256³ grid requires a minimum 3.4 Gb memory with the optimal threefold zero-padding while the fourfold original algorithm requires around 8 Gb, with the reduction factor being around 60%.

Remark 2.4. The isotropic kernel truncation facilitates the computation of the corresponding Fourier transform, which is exactly what the classical KTM adopted[16, 20]. It is worthy to point out that the isotropic kernel truncation is not optimal in terms of efficiency, simply because the geometry of the computation domain is not taken into account. Anisotropic kernel extension to a larger rectangular domain produces better efficiency, and we refer the readers to [11] for more details.

On domain \mathbf{R}_{SL} , the density ρ is well resolved by the following finite Fourier series

$$\rho(\mathbf{z}) \approx \sum_{\mathbf{k} \in \Lambda} \widehat{\rho}_{\mathbf{k}} e^{i\mathbf{k} \cdot \mathbf{z}}, \qquad \mathbf{z} \in \mathbf{R}_{SL},$$
(2.9)

where $\Lambda = \{\mathbf{k} := \frac{\pi}{SL}(k_1, \dots, k_d) \in \frac{\pi}{SL}\mathbb{Z}^d \mid k_j = -\frac{SN}{2}, \dots, \frac{SN}{2} - 1, j = 1, \dots, d\}$ is the mesh grid in Fourier space. The Fourier coefficients are given as follows

$$\widehat{\rho}_{\mathbf{k}} = \frac{1}{(2SL)^d} \int_{\mathbf{R}_{SL}} \rho(\mathbf{z}) e^{-i\mathbf{k} \cdot \mathbf{z}} d\mathbf{z}, \qquad \mathbf{k} \in \Lambda.$$
(2.10)

Such integral is well approximated by applying the trapezoidal rule, and the resulted summation, which is given explicitly as follows:

$$\widetilde{\rho}_{\mathbf{k}} = \frac{1}{(SN)^d} \sum_{\mathbf{z}_{\mathbf{p}} \in \mathcal{T}_{SN}} \rho(\mathbf{z}_{\mathbf{p}}) e^{-i\mathbf{z}_{\mathbf{p}} \cdot \mathbf{k}}, \quad \mathbf{k} \in \Lambda,$$
(2.11)

is accelerated by discrete Fast Fourier Transform(FFT) within $\mathcal{O}(d(SN)^d \log(SN))$ float operations[18, 19]. Then we obtain the following finite Fourier series

$$\rho_N(\mathbf{z}) := \sum_{\mathbf{k} \in \Lambda} \widetilde{\rho}_{\mathbf{k}} \ e^{i\mathbf{k} \cdot \mathbf{z}}, \quad \mathbf{z} \in \mathbf{R}_{SL}, \tag{2.12}$$

which is an interpolation on \mathcal{T}_{SN} and a spectral approximation of $\rho(\mathbf{x})$ over \mathbf{R}_{SL} . As is shown earlier, the

periodic extension of $\rho_N(\mathbf{z})$ is also a spectral approximation over $\mathbf{R}_{(2\sqrt{d}+1)L}$, therefore, after substituting ρ_N for ρ in (2.3), we obtain

$$\Phi(\mathbf{x}) \approx \int_{\mathbf{B}_{G}} U(\mathbf{y}) \rho_{N}(\mathbf{x} - \mathbf{y}) d\mathbf{y},$$

$$= \sum_{\mathbf{k} \in \Lambda} \left(\int_{\mathbf{B}_{G}} U(\mathbf{y}) e^{-i\mathbf{k} \cdot \mathbf{y}} d\mathbf{y} \right) \widetilde{\rho}_{\mathbf{k}} e^{i\mathbf{k} \cdot \mathbf{x}},$$

$$:= \sum_{\mathbf{k} \in \Lambda} \widehat{U}_{G}(\mathbf{k}) \widetilde{\rho}_{\mathbf{k}} e^{i\mathbf{k} \cdot \mathbf{x}} := \Phi_{N}(\mathbf{x}), \quad \mathbf{x} \in \mathbf{R}_{L}, \tag{2.13}$$

where $\widehat{U}_G(\mathbf{k})$, Fourier transform of the truncated kernel, is defined as

$$\widehat{U}_{G}(\mathbf{k}) := \int_{\mathbf{B}_{G}} U(\mathbf{y}) \ e^{-i\mathbf{k}\cdot\mathbf{y}} d\mathbf{y}. \tag{2.14}$$

The above approximation of Φ is spectrally accurate, and its evaluation on target grid \mathcal{T}_N are accelerated by FFT with great efficiency.

The truncated kernel's Fourier transform is computed once for all and can be treated as a precomputation. For symmetric kernels, i.e., $U(\mathbf{x}) = U(r)$ with $r = |\mathbf{x}|$, the Fourier transform will be reduced to one-dimensional integral as follows[20]

$$\widehat{U}_{G}(\mathbf{k}) = \begin{cases} 2\pi \int_{0}^{G} J_{0}(kr)U(r)r \, dr, & d = 2, \\ 4\pi \int_{0}^{G} \frac{\sin(kr)}{kr} U(r)r^{2} \, dr, & d = 3, \end{cases}$$
(2.15)

where J_0 is the Bessel function of first kind with index 0. For the most common classical kernels, e.g., the Poisson and Coulomb kernels, Eqn.(2.15) has analytical expressions and we refer to [3, 20] for more details. For general kernels, one may resort to numerical integration, e.g., the Gauss-Kronrod quadrature [3], or some high-precision library such as the Advanpix toolbox [1], to obtain accurate evaluation of $\widehat{U}_G(\mathbf{k})$.

Once $\widehat{U}_G(\mathbf{k})$ is available, the calculation of Φ consists of four steps and is summarized in the following algorithm.

Algorithm 1 Fast computation of Φ on \mathcal{T}_N in Eqn.(2.13) by Kernel Truncation Method.

Require: Precompute the Fourier transform of the truncated kernel $\widehat{U}_{G}(\mathbf{k})$.

- 1: Extend the density $\rho(\mathbf{x})$ to \mathbf{R}_{SL} by zero-padding.
- 2: Compute $\widetilde{\rho}_{\mathbf{k}}$ in Eqn.(2.11) via FFT.
- 3: Compute $\widetilde{\rho}_{\mathbf{k}}\widehat{U}_{G}(\mathbf{k})$ by pointwise multiplication.
- 4: Compute Φ in Eqn.(2.13) on mesh grid \mathcal{T}_N via iFFT.

2.1. Anisotropic density

In this subsection, we study the optimal zero-padding factor for the anisotropic density case, a situation that is frequently encountered in lower-dimensional confined quantum systems [5, 6]. We assume that the density is compactly supported in an anisotropic rectangle

$$\mathbf{R}_L^{\gamma} := \prod_{j=1}^d [-L\gamma_j, L\gamma_j],\tag{2.16}$$

which is also domain of interest, with the anisotropy vector $\gamma = (\gamma_1, \dots, \gamma_d) \in \mathbb{R}^d$. Without loss of generality, we take $\gamma_1 = 1$ and $0 < \gamma_j \le 1$ for $j = 2, \dots, d$ and define the anisotropy strength as

$$\gamma_f := \prod_{j=1}^d \gamma_j^{-1}.$$

A smaller γ_j implies a shorter extend of the density $\rho(\mathbf{x})$ in the *j*-th direction, and leads to a stronger anisotropy strength γ_f . The density is sampled on a uniform mesh grid with the same number of grid points in each spatial direction (denoted by N). Similar as (2.3), we have

$$\Phi(\mathbf{x}) = \int_{\mathbf{B}_G} U(\mathbf{y}) \rho(\mathbf{x} - \mathbf{y}) d\mathbf{y}, \qquad \mathbf{x} \in \mathbf{R}_L^{\gamma}, \tag{2.17}$$

where the radius $G = 2L\sqrt{1 + \gamma_2^2 + \cdots + \gamma_d^2}$ is also the diameter of \mathbf{R}_L^{γ} . To integrate (2.17), we need to approximate the density on a large domain, because for any $\mathbf{x} \in \mathbf{R}_L^{\gamma}$ and $\mathbf{y} \in \mathbf{B}_G$ we have

$$\mathbf{x} - \mathbf{y} \in \widetilde{\mathbf{R}} := \{ \mathbf{z} \in \mathbb{R}^d \mid |z_j| \le G + L\gamma_j, j = 1, \dots, d \}.$$
 (2.18)

We choose to apply the Fourier spectral method on $\mathbf{R}_{LS}^{\gamma} := \prod_{j=1}^{d} [-S_{j}L\gamma_{j}, S_{j}L\gamma_{j}]$, where $\mathbf{S} = (S_{1}, \dots, S_{d}) \in \mathbb{R}^{d}$ with $S_{j} \geq 1$ being the zero-padding factor in the j-th spatial direction, so to obtain a spectral approximation of the density on $\widetilde{\mathbf{R}}$. Similarly, once the following condition

$$G + L\gamma_j \le (2S_j - 1)L\gamma_j \implies 1 + \gamma_j^{-1}\sqrt{1 + \gamma_2^2 + \ldots + \gamma_d^2} \le S_j,$$
 (2.19)

is satisfied, we derive the optimal factor as follows

$$S_j = 1 + \gamma_j^{-1} \sqrt{1 + \gamma_2^2 + \ldots + \gamma_d^2}, \quad j = 1, \ldots, d.$$
 (2.20)

The above factor will be reduced to (2.7) if the anisotropic strength is one, i.e., $\gamma_f = 1$. It is clear that the optimal zero-padding factor may be different along each spatial direction for the anisotropic density case. In practice, the optimal factor along the j-th direction is $\lceil S_j \rceil$, and the minimum memory cost is $\prod_{j=1}^d \lceil S_j \rceil$ times that of the original density. Take the 2D case for example, when the anisotropy strength γ_f gets stronger, we have

$$S_1 = 1 + \sqrt{1 + \gamma_2^2} \approx 2 + \frac{\gamma_2^2}{2}, \quad S_2 = 1 + \gamma_2^{-1} \sqrt{1 + \gamma_2^2} \approx \frac{1}{\gamma_2} + 1 + \frac{\gamma_2}{2}, \quad \gamma_2 \to 0.$$
 (2.21)

Therefore, the minimum memory cost scales linearly with respect to the anisotropy strength as $2(1 + \gamma_f)$. The stronger anisotropy strength, the more memory storage it requires.

Similarly, after plugging in the density's Fourier series's approximation, we obtain

$$\Phi(\mathbf{x}) \approx \sum_{\mathbf{k}} \widehat{U}_G(\mathbf{k}) \widehat{\rho}_{\mathbf{k}} e^{i\mathbf{k}\cdot\mathbf{x}}, \qquad \mathbf{x} \in \mathbf{R}_L^{\gamma},$$
(2.22)

where $\mathbf{k} = \frac{\pi}{L} (\frac{k_1}{S_1}, \dots, \frac{k_d}{S_d}), k_j = -S_j N/2, \dots, S_j N/2 - 1$. The density's Fourier coefficients

$$\widehat{\rho}_{\mathbf{k}} = \frac{1}{|\mathbf{R}_{LS}^{\gamma}|} \int_{\mathbf{R}_{LS}^{\gamma}} \rho(\mathbf{z}) e^{-i\mathbf{k}\cdot\mathbf{z}} d\mathbf{z},$$

is well resolved by applying trapezoidal rule on uniform mesh grid, and the resulted summation can be

accelerated by FFT.

2.2. Tensor acceleration

As pointed out in [20], the above algorithm can be rewritten as a discrete convolution of a tensor and density's grid values. The tensor T is actually the inverse discrete Fourier transform of vector $\{\widehat{U}_G(\mathbf{k}), \mathbf{k} \in \Lambda\} \in \mathbb{C}^{(SN)^d}$. With a change of index, it is easy to check that the discrete convolution structure holds true for both symmetric and non-symmetric kernels.

To be exact, let us take the 2D case as an example. Define the index set

$$\mathcal{I}_N = \left\{ (n, m) \in \mathbb{Z}^2 \middle| -N/2 \le n \le N/2 - 1, -N/2 \le m \le N/2 - 1 \right\}. \tag{2.23}$$

The Fourier transform of the density is approximated as follows

$$\widetilde{\rho}(\mathbf{k}_{pq}) = \frac{1}{(SN)^2} \sum_{(n',m')\in \mathcal{I}_N} \rho(x_{n'}, y_{m'}) e^{-\frac{2\pi i}{SN}(pn' + qm')}, \quad \mathbf{k}_{pq} \in \Lambda.$$
(2.24)

Plugging (2.24) into Eqn.(2.13) and switching the summation order, we know that the discrete potential Φ on a uniform grid can be rewritten as the following discrete convolution

$$\Phi_{n,m} := \sum_{(n',m')\in\mathcal{I}_N} T_{n-n',m-m'} \rho_{n',m'}. \tag{2.25}$$

The tensor $T_{n,m}$ is given explicitly as

$$T_{n,m} = \frac{1}{(SN)^2} \sum_{(p,q) \in \mathcal{I}_{SN}} \widehat{U}_G \left(\frac{\pi p}{SL}, \frac{\pi q}{SL} \right) e^{\frac{2\pi i}{SN}(pn+qm)}, \quad (n,m) \in \mathcal{I}_{2N},$$
 (2.26)

and it can be computed by applying inverse discrete Fourier transform on vector $\{\widehat{U_G}(\mathbf{k}), \ \mathbf{k} \in \Lambda\}$.

Following the same procedure, we derive the very similar convolution structure for the anisotropic density case. The discrete convolution tensor $T_{n,m}$ reads as follows

$$T_{n,m} = \frac{1}{S_1 S_2 N^2} \sum_{p=-S_1 N/2}^{S_1 N/2 - 1} \sum_{q=-S_2 N/2}^{S_2 N/2 - 1} \widehat{U_G} \left(\frac{\pi p}{S_1 L \gamma_1}, \frac{\pi q}{S_2 L \gamma_2} \right) e^{\frac{2\pi i}{N} (\frac{pn}{S_1} + \frac{qm}{S_2})}, \tag{2.27}$$

and it can be computed by inverse FFT within $\mathcal{O}(S_1S_2N^2\log(S_1S_2N^2))$ float operations.

Next, we present details on how to accelerate the discrete convolution via FFT/iFFT by using the 1D example. Extension to 2D case is quite straightforward. The convolution is given below

$$\Phi_k = \sum_{j=-N/2}^{N/2-1} T_{k-j} f_j, \qquad k = -\frac{N}{2}, \dots, \frac{N}{2} - 1,$$
(2.28)

and with a simple index change $k \to k + (1 + N/2)$, $j \to j + (1 + N/2)$, it is reformulated as

$$\Phi_k = \sum_{j=1}^{N} T_{k-j} f_j, \qquad k = 1, \dots, N.$$
(2.29)

For convenience, we set $T_{-N} = 0$ and the summation (2.29) remains unchanged. Then we have

$$T_j = \frac{1}{2N} \sum_{k=1}^{2N} \widehat{T}_k e^{\frac{i2\pi j(k-1)}{2N}}, \qquad j = -N, \dots, N-1,$$
(2.30)

with

$$\widehat{T}_k = \sum_{j=-N}^{N-1} T_j \ e^{-\frac{i2\pi j(k-1)}{2N}} = \sum_{j=0}^{N-1} T_j \ e^{-\frac{i2\pi j(k-1)}{2N}} + \sum_{j=N}^{2N-1} T_{j-2N} \ e^{-\frac{i2\pi j(k-1)}{2N}}.$$

In fact, the Fourier transform vector $\widehat{T} := [\widehat{T}_1, \dots, \widehat{T}_{2N}]$ is just the discrete Fast Fourier transform of vector $\widetilde{T} = [T_0, T_1, \dots, T_{N-1}, T_{-N}, \dots, T_{-1}]$. Substituting (2.30) into (2.29) and switching the summation order, we have

$$\Phi_k = \sum_{j=1}^N \left[\frac{1}{2N} \sum_{p=1}^{2N} \widehat{T}_p \ e^{\frac{2\pi i(k-j)(p-1)}{2N}} \right] f_j = \frac{1}{2N} \sum_{p=1}^{2N} \widehat{T}_p \ e^{\frac{2\pi i(k-1)(p-1)}{2N}} \left[\sum_{j=1}^N f_j \ e^{-\frac{2\pi i(j-1)(p-1)}{2N}} \right] \\
:= \frac{1}{2N} \sum_{p=1}^{2N} \widehat{T}_p \ \widehat{F}_p \ e^{\frac{2\pi i(k-1)(p-1)}{2N}}, \qquad k = 1, \dots, N,$$

with

$$\widehat{F}_p := \sum_{j=1}^N f_j \ e^{-\frac{2\pi i(j-1)(p-1)}{2N}} = \sum_{j=1}^{2N} F_j \ e^{-\frac{2\pi i(j-1)(p-1)}{2N}}, \quad p = 1, \dots, 2N,$$

being the discrete Fourier transform of $F = [f_1, \dots, f_N, 0, \dots, 0] \in \mathbb{R}^{2N}$. Obviously, in the last step, Φ_k can be computed by applying iFFT on $\{\widehat{T}_p\widehat{F}_p\}_{p=1}^{2N}$ within $\mathcal{O}(2N\log(2N))$ flops.

To summarize, we present detailed step-by-step algorithm proposed in Algorithm 2 using the 1D case.

Algorithm 2 FFT-acceleration for discrete convolution $\Phi_k(2.29)$

Require: Set $T_{-N} = 0$ and compute $\widehat{T} := \text{FFT}(\widetilde{T})$ with $\widetilde{T} = [T_0, T_1, \dots, T_{N-1}, T_{-N}, \dots, T_{-1}]$.

- 1: Compute $\widehat{F} := \text{FFT}(F)$ with $F = [f_1, \dots, f_N, 0, \dots, 0] \in \mathbb{R}^{2N}$.
- 2: Compute $\widehat{\Phi} := \widehat{T}\widehat{F}$ by pointwise multiplication.
- 3: Compute $\widetilde{\Phi} = iFFT(\widehat{\Phi})$, and set $\Phi = \widetilde{\Phi}(1:N)$.

The discrete convolution can be implemented with a pair of FFT and inverse FFT for a zero-padded vector of length $(2N)^d$. Such acceleration is purely algebraic because the matrix associated with FFT/iFFT happens to be eigenvectors of the discrete tensor T, and we refer the reader to [11] for more details. Once the convolution tensor is available in the precomputation step, our algorithm involves only FFT/iFFT transform and pointwise multiplication on vectors of length $(2N)^d$, and it still holds true for the anisotropic density case no matter how strong is the anisotropy. Compared with the no-tensor-accelerated original algorithm, memory cost is reduced dramatically from $(\prod_{j=1}^d S_j)N^d$ to 2^dN^d , and the improvement becomes more substantial as the anisotropy strength gets stronger.

Remark 2.5. To give a vivid illustration of the improvement, let us take a 3D convolution as example. A typical double-precision computation on a 256^3 grid requires 3.4 Gb memory with the optimal threefold zero-padding, while the fourfold original algorithm requires around 8 Gb and the reduction factor is $\frac{37}{64} \approx 60\%$. With tensor acceleration, the effective memory, once the tensor is available, requires 1 Gb which is one eighth of that in the fourfold version. For anisotropic density with $\gamma = (1,1,\gamma)$, the maximum memory cost is around $\lceil 1 + \sqrt{2}/\gamma \rceil/3 \times 3.4$ Gb, which is about 15 Gb when $\gamma = 1/8$, and the computational costs are

reduced substantially with tensor acceleration.

2.3. Error estimates

In this subsection, we shall present the error analysis for the nonlocal potential whose error originally comes from the approximation of the density function. To quantify the error estimates, here we define the following norms

$$\begin{split} \|\Phi - \Phi_N\|_{\infty, \mathbf{R}_L} &:= \|\Phi - \Phi_N\|_{L^{\infty}(\mathbf{R}_L)} = \sup_{\mathbf{x} \in \mathbf{R}_L} |(\Phi - \Phi_N)(\mathbf{x})|, \\ \|\Phi - \Phi_N\|_{2, \mathbf{R}_L} &:= \|\Phi - \Phi_N\|_{L^2(\mathbf{R}_L)} = \left(\int_{\mathbf{R}_L} |(\Phi - \Phi_N)(\mathbf{x})|^2 d\mathbf{x}\right)^{1/2}, \end{split}$$

where $\Phi_N(\mathbf{x})$ is the Fourier spectral approximation of function $\Phi(\mathbf{x})$ and N is the number of grids in each spatial dimension. We define the semi-norm as follows

$$|\rho|_{m,\mathbf{R}_L} := \left(\sum_{|\alpha|=m} \|\partial^{\alpha}\rho\|_{2,\mathbf{R}_L}^2\right)^{1/2},$$

with $\boldsymbol{\alpha} = (\alpha_1, \dots, \alpha_d) \in \mathbb{Z}^d$, $|\boldsymbol{\alpha}| = \sum_{i=1}^d \alpha_i$ and $\partial^{\boldsymbol{\alpha}} = \partial^{\alpha_1}_{x_1} \cdots \partial^{\alpha_d}_{x_d}$. We use $A \lesssim B$ to denote $A \leq cB$ where the constant c > 0 is independent of the grid number N.

Theorem 1. For smooth and compactly supported function $\rho(\mathbf{x})$, assuming that supp $\{\rho\} \subsetneq \mathbf{R}_L$, then the following estimates

$$\|\partial^{\alpha}\Phi - (\partial^{\alpha}\Phi)_{N}\|_{\infty,\mathbf{R}_{L}} \lesssim N^{-(m-\frac{d}{2}-|\alpha|)} |\rho|_{m,\mathbf{R}_{L}},$$

$$\|\partial^{\alpha}\Phi - (\partial^{\alpha}\Phi)_{N}\|_{2,\mathbf{R}_{L}} \lesssim N^{-(m-|\alpha|)} |\rho|_{m,\mathbf{R}_{L}},$$

hold true for any positive integer $m > \frac{d}{2}$, where $(\partial^{\alpha}\Phi)_{N} = [U * (\partial^{\alpha}\rho_{N})]$ denotes the numerical approximation of $\partial^{\alpha}\Phi$. specially, when $\alpha = 0$, we have

$$\|\Phi - \Phi_N\|_{\infty, \mathbf{R}_L} \lesssim N^{-(m-\frac{d}{2})} |\rho|_{m, \mathbf{R}_L}, \qquad \|\Phi - \Phi_N\|_{2, \mathbf{R}_L} \lesssim N^{-m} |\rho|_{m, \mathbf{R}_L}.$$

Proof. First, we shall derive the error estimates for the density approximation. The interpolation density $\rho_N(\mathbf{x})$ is 2SL-periodic in each spatial direction, i.e.,

$$\rho_N(\mathbf{x}) = \rho_N(\mathbf{x} + 2SL\mathbf{p}), \quad \forall \ \mathbf{x} \in \mathbb{R}^d \text{ and } \mathbf{p} \in \mathbb{Z}^d.$$

where $S = \sqrt{d} + 1$ is the optimal zero-padding factor. Using periodicity, it is easy to obtain

$$\|\rho_N\|_{\infty,\mathbf{R}_{(2\sqrt{d}+1)L}\setminus\mathbf{R}_{SL}} = \|\rho_N\|_{\infty,\mathbf{R}_{SL}\setminus\mathbf{R}_L},$$
$$\|\rho_N\|_{2,\mathbf{R}_{(2\sqrt{d}+1)L}\setminus\mathbf{R}_{SL}} \lesssim \|\rho_N\|_{2,\mathbf{R}_{SL}\setminus\mathbf{R}_L}.$$

Since supp $\{\rho\} \subseteq \mathbf{R}_L$, we then derive the following estimates

$$\begin{split} \|\rho - \rho_N\|_{\infty, \mathbf{R}_{(2\sqrt{d}+1)L}} &= \max\{\|\rho - \rho_N\|_{\infty, \mathbf{R}_{SL}}, \ \|\rho - \rho_N\|_{\infty, \mathbf{R}_{SL} \setminus \mathbf{R}_L}\} = \|\rho - \rho_N\|_{\infty, \mathbf{R}_{SL}}.\\ \|\rho - \rho_N\|_{2, \mathbf{R}_{(2\sqrt{d}+1)L}} &\lesssim \|\rho - \rho_N\|_{2, \mathbf{R}_{SL}} + \|\rho - \rho_N\|_{2, \mathbf{R}_{SL} \setminus \mathbf{R}_L} \lesssim \|\rho - \rho_N\|_{2, \mathbf{R}_{SL}}. \end{split}$$

Next, we will investigate the potential case ($\alpha = 0$) and define the error function as

$$e_N(\mathbf{x}) := (\Phi - \Phi_N)(\mathbf{x}), \quad \mathbf{x} \in \mathbf{R}_L.$$

To estimate the errors, we have

$$|e_{N}(\mathbf{x})| = \left| \int_{\mathbf{B}_{G}} U(\mathbf{y}) (\rho - \rho_{N}) (\mathbf{x} - \mathbf{y}) d\mathbf{y} \right|,$$

$$\leq \max_{\substack{\mathbf{x} \in \mathbf{R}_{L} \\ \mathbf{y} \in \mathbf{B}_{G}}} |(\rho - \rho_{N}) (\mathbf{x} - \mathbf{y})| \int_{\mathbf{B}_{G}} U(\mathbf{y}) d\mathbf{y},$$

$$\leq \|\rho - \rho_{N}\|_{\infty, \mathbf{R}_{(2\sqrt{d}+1)L}} \int_{\mathbf{B}_{G}} U(\mathbf{y}) d\mathbf{y},$$

$$= \|\rho - \rho_{N}\|_{\infty, \mathbf{R}_{SL}} \int_{\mathbf{B}_{G}} U(\mathbf{y}) d\mathbf{y}, \qquad \mathbf{x} \in \mathbf{R}_{L}.$$

Using Lemma 1(see Appendix A), taking supremum with respect to \mathbf{x} , we obtain

$$||e_N||_{\infty,\mathbf{R}_L} \lesssim ||\rho - \rho_N||_{\infty,\mathbf{R}_{SL}} \lesssim N^{-(m-\frac{d}{2})} |\rho|_{m,\mathbf{R}_{SL}} = N^{-(m-\frac{d}{2})} |\rho|_{m,\mathbf{R}_L}, \forall m > d/2.$$

As for the L^2 norm, using Cauchy-Schwarz inequality, we obtain

$$|e_N(\mathbf{x})|^2 = \left| \int_{\mathbf{B}_G} U(\mathbf{y}) (\rho - \rho_N) (\mathbf{x} - \mathbf{y}) d\mathbf{y} \right|^2 \le \left(\int_{\mathbf{B}_G} U(\mathbf{y}) d\mathbf{y} \right) \left(\int_{\mathbf{B}_G} U(\mathbf{y}) (\rho - \rho_N)^2 (\mathbf{x} - \mathbf{y}) d\mathbf{y} \right),$$

Integrating the above equation on both sides with respect to \mathbf{x} over \mathbf{R}_L and utilizing Lemma 1, we have

$$||e_N||_{2,\mathbf{R}_L} \leq \left(\int_{\mathbf{B}_G} U(\mathbf{y}) d\mathbf{y}\right)^{1/2} \left(\int_{\mathbf{R}_L} \int_{\mathbf{B}_G} U(\mathbf{y}) \left(\rho - \rho_N\right)^2 (\mathbf{x} - \mathbf{y}) d\mathbf{y} d\mathbf{x}\right)^{1/2}$$

$$\leq ||\rho - \rho_N||_{2,\mathbf{R}_{(2\sqrt{d}+1)L}} \left(\int_{\mathbf{B}_G} U(\mathbf{y}) d\mathbf{y}\right)$$

$$\lesssim ||\rho - \rho_N||_{2,\mathbf{R}_{SL}} \lesssim N^{-m} |\rho|_{m,\mathbf{R}_{SL}} = N^{-m} |\rho|_{m,\mathbf{R}_L}.$$

Lastly, for the general case $\alpha \neq 0$, interchanging the order of convolution and differentiation, we know that

$$\partial^{\alpha} \Phi(\mathbf{x}) = \partial^{\alpha} (U * \rho)(\mathbf{x}) = (U * \partial^{\alpha} \rho)(\mathbf{x}).$$

Similarly, by applying results of the case $\alpha = 0$ by substituting $\partial^{\alpha} \rho$ for ρ , and combining Lemma 1, we can complete the proof.

Remark 2.6. For smooth and fast-decaying density, it is reasonable to truncate the whole space into bounded domain such that the truncation errors are negligible, therefore, we can treat such density as smooth and compactly supported function and apply Theorem 1. In this case, the Fourier approximation is of spectral accuracy.

Remark 2.7. For fast-decaying but non-smooth density, the convergence rates of the potential and its derivatives are limited by the density's regularity, and we refer readers to Appendix A for more details on the Fourier approximation of low-regularity function.

3. Numerical results

In this section, we shall investigate the effect of optimal zero-padding factor for the nonlocal potential evaluation with isotropic and anisotropic densities, on the accuracy and efficiency for different kernels and smooth/nonsmooth density. The computational domain \mathbf{R}_L^{γ} , where $\gamma = (\gamma_1, \ldots, \gamma_d)$ is the anisotropy vector, is discretized uniformly in each spatial direction with mesh size h_j , and we define mesh size vector as $\mathbf{h} = (h_1, \ldots, h_d)$. For simplicity, we shall use h and $\mathbf{S} = (S_1, \ldots, S_d)$ to denote the mesh size if all

the mesh sizes are equal, and the zero-padding vector respectively. The algorithms were implemented in Matlab (2016a) and run on a $3.00\mathrm{GH}$ Intel(R) Xeon(R) Gold 6248R CPU with a 36 MB cache in Ubuntu GNU/Linux.

All the numerical errors presented here are measured in relative maximum norm, i.e.,

$$\mathcal{E} := \frac{\|\Phi - \Phi_{\mathbf{h}}\|_{l^{\infty}}}{\|\Phi\|_{l^{\infty}}} = \frac{\max_{\mathbf{x} \in \mathcal{T}_{\mathbf{h}}} |\Phi(\mathbf{x}) - \Phi_{\mathbf{h}}(\mathbf{x})|}{\max_{\mathbf{x} \in \mathcal{T}_{\mathbf{h}}} |\Phi(\mathbf{x})|},$$
(3.1)

where Φ_h is the numerical solution on mesh grid \mathcal{T}_h and $\Phi(x)$ is the exact solution.

Example 1. The 3D Poisson potential with $U(\mathbf{x}) = \frac{1}{4\pi |\mathbf{x}|}$. For anisotropic source $\rho_0(\mathbf{x}) = e^{-(x^2+y^2+z^2/\gamma_3^2)/\sigma^2}$ with $\sigma > 0$ and $\gamma_3 \leq 1$, the nonlocal potential is given analytically as [10]

$$\Phi_{0}(\mathbf{x}) = \begin{cases}
\frac{\sigma^{3}\sqrt{\pi}}{4|\mathbf{x}|} Erf\left(\frac{|\mathbf{x}|}{\sigma}\right), & \gamma_{3} = 1, \\
\frac{\gamma_{3}\sigma^{2}}{4} \int_{0}^{\infty} \frac{e^{-\frac{x^{2}+y^{2}}{\sigma^{2}(t+1)}} e^{-\frac{z^{2}}{\sigma^{2}(t+\gamma_{3}^{2})}}}{(t+1)\sqrt{t+\gamma_{3}^{2}}} dt, & \gamma_{3} \neq 1,
\end{cases} (3.2)$$

where $Erf(x) = \frac{2}{\sqrt{\pi}} \int_0^x e^{-t^2} dt$ is the error function [2]. We consider the following cases

- Case I: The anisotropic source $\rho(\mathbf{x}) = \rho_0(\mathbf{x})$ with $\Phi(\mathbf{x}) = \Phi_0(\mathbf{x})$.
- Case II: Shifted source $\rho(\mathbf{x}) = \rho_0(\mathbf{x}) + \rho_0(\mathbf{x} \mathbf{x}_0)$ with $\Phi(\mathbf{x}) = \Phi_0(\mathbf{x}) + \Phi_0(\mathbf{x} \mathbf{x}_0)$.

Table 1 presents errors of the 3D Poisson potential for isotropic density of Case I, i.e., $\gamma_3 = 1$, in the upper part with L = 8, $\sigma = \sqrt{1.2}$. Errors of the potential generated by anisotropic densities are shown in the lower part: Case I is computed with L = 12, $\sigma = 2$, $\mathbf{h} = \frac{1}{2}\gamma$, and Case II is calculated with L = 16, $\sigma = 2$, $\mathbf{x}_0 = (2, 2, 0)$ and $\mathbf{h} = \frac{1}{4}\gamma$. The optimal zero-padding factor is chosen as the integer multiple of $\frac{1}{2}$, e.g., $S = 2.5 \approx \sqrt{2} + 1$. From Table 1, we can conclude that for the 3D nonlocal potential computation via KTM: (i) the twofold zero-padding is insufficient, the fourfold zero-padding is redundant and the threefold is optimal. (ii) the optimal factor for the anisotropic density grows linearly with the anisotropy strength γ_f .

To investigate the efficiency, we present the performance of KTM with/without tensor acceleration in terms of memory costs and CPU time in Table 2, where we choose isotropic density in **Case I** with L = 8, $\sigma = \sqrt{1.2}$ and h = 1/16. The computation is split into two parts: the precomputation part(**PreComp**): computation of the tensor $\widehat{T}_{\mathbf{k}}$ or \widehat{U}_{G} in the tensor/no-tensor version, and the execution part (**Execution**). In Figure 2, we plot the CPU time of **PreComp** and **Execution** with/without tensor acceleration version for different anisotropy strength γ_f .

From Table 2, we can see that, compared with the classical fourfold zero-padding version, KTM with optimal factor greatly reduces the memory and computational costs, therefore, computation of a larger size is now possible on the personal computers. Moreover, once the precomputation step is done, the effective computation consists of only a pair of FFT/iFFT on vectors of twice the length in each direction, no matter how strong anisotropy strength gets, and this facilitate multiple potential evaluations on the same setups. It is worth to note that the seemingly incorrect drop down at $\gamma_f = 2$ in the "Tensor-PreComp" curve is actually caused by the integer multiple of 0.5 selection in S_i . The total zero-padding factor $\prod_{i=1}^3 S_i$ is 25 for $\gamma_f = 2$ and 27 when $\gamma_f = 1$ (the isotropic case).

Example 2. The 1D and 2D Poisson potential with convolution kernel

$$U(\mathbf{x}) = \begin{cases} -\frac{1}{2}|x|, & 1D \ Poisson, \\ -\frac{1}{2\pi}\ln(|\mathbf{x}|), & 2D \ Poisson. \end{cases}$$

First, we consider an isotropic Gaussian source density $\rho(\mathbf{x}) = e^{-|\mathbf{x}|^2/\sigma^2}$. The 1D and 2D Poisson potential

Table 1: Errors of the 3D Poisson potential for isotropic (upper part) and anisotropic (lower part) density in Example 1.

h	2	1	1/2	1/4
S = 2 $S = 3$ $S = 4$	4.2908E-01	1.0283E-01	1.0276E-01	1.0276E-01
	4.2117E-01	2.9848E-03	1.8552E-08	3.7007E-16
	4.2046E-01	2.9596E-03	2.0106E-08	3.7007E-16
γ_3	1	1/2	1/4	1/8
Case I	3.3307E-16	5.4171E-15	4.8932E-15	3.8102E-15
Case II	5.1902E-16	5.6243E-15	5.3014E-15	4.1688E-15
S	(3, 3, 3)	(2.5, 2.5, 4)	(2.5, 2.5, 7)	(2.5, 2.5, 12.5)

Table 2: The performance of KTM for 3D Poisson potential with isotropic density in Case I of Example 1.

Tensor	S	$\operatorname{PreComp}$		Execution	
1611501	IJ	Mem(Gb)	Time(s)	Mem(Gb)	Time(s)
Yes	3 4	4.4 9.0	59.80 158.58	2.3 2.3	19.31 19.32
No	3 4	3.4 8.0	12.53 32.96	7.0 16.3	61.18 167.00

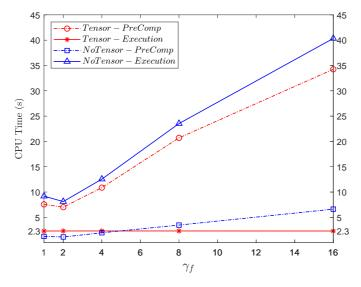


Figure 2: Timing results of KTM versus increasing anisotropy strength $\gamma_f.$

reads as [11]

$$\Phi(\mathbf{x}) = \begin{cases} -\frac{\sigma^2}{2}e^{-\mathbf{x}^2/\sigma^2} - \frac{\sqrt{\pi}\sigma}{2}xErf\left(\frac{\mathbf{x}}{\sigma}\right), & 1D \ Poisson, \\ = -\frac{\sigma^2}{4}\left[E_1\left(\frac{|\mathbf{x}|^2}{\sigma^2}\right) + 2\ln(|\mathbf{x}|)\right], & 2D \ Poisson, \end{cases}$$

where $E_1(r) := \int_r^\infty t^{-1} e^{-t} dt$ for r > 0 is the exponential integral function [2].

Next, we consider an anisotropic density $\rho(\mathbf{x})$, which is the Laplacian of $\Phi(\mathbf{x}) = e^{-\frac{x^2}{\sigma^2} - \frac{y^2}{\alpha^2}}$, i.e.,

$$\rho(\mathbf{x}) = -\Delta\Phi(\mathbf{x}) = \Phi(\mathbf{x}) \left(-\frac{4x^2}{\sigma^4} - \frac{4y^2}{\alpha^4} + \frac{2}{\alpha^2} + \frac{2}{\sigma^2} \right).$$

Table 3 presents errors of the 1D (upper) and 2D (lower) Poisson potentials that are computed with $L=8,\,\sigma=\sqrt{1.2}$, from which we can see clearly that twofold/threefold zero-padding is optimal for the 1D and 2D problem respectively. Moreover, if a fractional zero-padding is considered, **2.5**-fold padding is the most efficient for 2D problem in terms of memory cost and computation time. Table 4 presents errors of Poisson potential with anisotropic density with $L=10,\,\sigma=1.2,\,\alpha=\gamma_2\sigma,\,\gamma=(1,\gamma_2)$ and $\mathbf{h}=\frac{1}{4}\gamma$.

Table 3: Errors of the 1D (upper) and 2D (lower) Poisson potentials for isotropic density in Example2.

h	2	1	1/2	1/4
S=1	2.1299	1.9228	1.9227	1.9227
S=2	1.0356E-01	1.3938E-04	6.3941E-10	4.5744E-16
S=3	1.1294E-01	2.2359E-03	1.3244E-07	6.4328E-16
S=2	3.0583E-01	4.5718E- 02	4.7154E-02	4.7154E-02
S = 2.5	2.0928E-01	1.4561E-03	4.8882E-08	1.6780E- 15
S = 3	2.2027E-01	1.0051E-03	2.0456E-08	1.6780E-15
S=4	2.2778E-01	1.3082E-03	7.9905E-08	1.1441E-15

Table 4: Errors of the 2D Poisson potential for anisotropic density in Example 2.

γ_2	1	1/2	1/4	1/8	1/16
\mathcal{E}	5.1070E-15	5.3429E-15	1.0596E-14	3.5612E-14	3.1667E-14
S	(2.5, 2.5)	(2.5, 3.5)	(2.5, 5.5)	(2, 9.5)	(2, 17.5)

Example 3. The 2D Coulomb potential with $U(\mathbf{x}) = \frac{1}{2\pi |\mathbf{x}|}$. For anisotropic source $\rho(\mathbf{x}) = e^{-\frac{1}{\sigma^2}(x^2 + \frac{y^2}{\gamma_2^2})}$ with $\gamma_2 \leq 1$, the 2D Coulomb potential is given analytically as [10]

$$\Phi(\mathbf{x}) = \begin{cases}
\frac{\sqrt{\pi}\sigma}{2} I_0(\frac{|\mathbf{x}|^2}{2\sigma^2}) e^{-\frac{|\mathbf{x}|^2}{2\sigma^2}}, & \gamma_2 = 1, \\
\frac{\gamma_2\sigma}{\sqrt{\pi}} \int_0^\infty \frac{e^{-\frac{x^2}{\sigma^2(t^2+1)}} e^{-\frac{y^2}{\sigma^2(t^2+\gamma_2^2)}}}{\sqrt{t^2+1}\sqrt{t^2+\gamma_2^2}} dt, & \gamma_2 \neq 1,
\end{cases} (3.3)$$

where $I_0(x)$ is the modified Bessel function of the first kind [2].

Table 5 shows errors of the 2D Coulomb potential Φ and its derivative $\partial_x \Phi$ for isotropic density, i.e., $\gamma_2 = 1, L = 8, \sigma = \sqrt{1.2}$, from which we can see clearly that the potential and its derivative can both be computed with spectral accuracy. Table 6 shows errors of the potential with anisotropic density with $L = 12, \sigma = 1.5$ and $\mathbf{h} = \frac{1}{4}(1, \gamma_2)$.

Table 5: Errors of the 2D Coulomb potential Φ and $\partial_x \Phi$ for isotropic density in **Example** 3.

Φ	h=2	h = 1	h = 1/2	h = 1/4
S=2	2.0661E-01	2.3210E-03	1.0203E-03	1.0203E-03
S = 2.5 $S = 3$	2.0771E-01 2.0822E-01	2.3577E-03 2.2739E-03	2.6029E-08 2.7514E-08	4.5744E-16 5.7180E-16
S = 4	2.0869E-01	2.3884E-03	2.8837E-08	3.4308E-16
$\partial_x \Phi$	h=2	h = 1	h = 1/2	h = 1/4
$\frac{\partial_x \Phi}{S = 2}$	h = 2 1.0794	h = 1 $2.8659E-02$	h = 1/2 6.3223E-03	h = 1/4 6.3224E-03
- 20				,
S=2	1.0794	2.8659E-02	6.3223E-03	6.3224E-03

Table 6: Errors of the 2D Coulomb potential for anisotropic densities in Example 3.

γ_2	1	1/2	1/4	1/8	1/16
\mathcal{E}	5.8462E-16	2.3117E-15	1.4986E-15	1.6609E-15	2.0713E-15
$oldsymbol{S}$	(2.5, 2.5)	(2.5, 3.5)	(2.5, 5.5)	(2, 9.5)	(2, 17.5)

Example 4. The dipole-dipole interaction(DDI).

The 3D DDI. The kernel is given as

$$U(\boldsymbol{x}) = \frac{3}{4\pi} \frac{\boldsymbol{m} \cdot \boldsymbol{n} - 3(\boldsymbol{x} \cdot \boldsymbol{m})(\boldsymbol{x} \cdot \boldsymbol{n})/|\boldsymbol{x}|^2}{|\boldsymbol{x}|^3}, \quad \boldsymbol{x} \in \mathbb{R}^3,$$

where n, $m \in \mathbb{R}^3$ are unit vectors representing the dipole orientations, and the 3D potential is reformulated as [4, 5, 7, 12, 22, 23]:

$$\Phi(\mathbf{x}) = -(\mathbf{m} \cdot \mathbf{n})\rho(\mathbf{x}) - 3\frac{1}{4\pi|\mathbf{x}|} * (\partial_{\mathbf{n}\mathbf{m}}\rho), \tag{3.4}$$

where $\partial_m = m \cdot \nabla$ and $\partial_{nm} = \partial_n(\partial_m)$. In fact, the potential can be calculated via the 3D Poisson potential with source term $\partial_{nm}\rho$, which can be easily computed numerically via Fourier spectral method [19]. **The quasi-2D DDI.** The kernel is given as [9, 4]

$$U(\boldsymbol{x}) = -\frac{3}{2}(\partial_{n_{\perp}n_{\perp}} - n_3^2 \nabla^2) \frac{1}{(2\pi)^{3/2}} \int_{\mathbb{R}} \frac{e^{-s^2/2}}{\sqrt{|\boldsymbol{x}|^2 + \varepsilon^2 s^2}} ds$$
$$:= -\frac{3}{2}(\partial_{n_{\perp}n_{\perp}} - n_3^2 \nabla^2) \widetilde{U}(\boldsymbol{x}), \quad \boldsymbol{x} \in \mathbb{R}^2,$$

where $\varepsilon > 0, \nabla_{\perp}^2 = \Delta$, $\mathbf{n}_{\perp} = (n_1, n_2)^T$, $\partial_{\mathbf{n}_{\perp}} = \mathbf{n}_{\perp} \cdot \nabla_{\perp}$ and $\partial_{\mathbf{n}_{\perp} \mathbf{n}_{\perp}} = \partial_{\mathbf{n}_{\perp}} (\partial_{\mathbf{n}_{\perp}})$, and the 2D potential can be reformulated similarly as a convolution of \widetilde{U} and an effective density $\widetilde{\rho}$ as follows

$$\Phi(\mathbf{x}) = \widetilde{U} * \left[-\frac{3}{2} (\partial_{n_{\perp} n_{\perp}} - n_3^2 \nabla^2) \right] \rho = \widetilde{U} * \widetilde{\rho}.$$
(3.5)

For a Gaussian density $\rho(\mathbf{x}) = e^{-|\mathbf{x}|^2/\sigma^2}$, the DDI potentials are given explicitly as

$$\Phi(\mathbf{x}) = \begin{cases}
-(\mathbf{m} \cdot \mathbf{n})\rho(\mathbf{x}) - 3\partial_{\mathbf{n}\mathbf{m}} \left(\frac{\sigma^2 \sqrt{\pi}}{4} \frac{Erf(r/\sigma)}{r/\sigma} \right), & d = 3, \\
-\frac{8}{\sigma^4} e^{-\frac{r^2}{\sigma^2}} \pi \int_0^\infty \widetilde{U}(t) t e^{-\frac{t^2}{\sigma^2}} \left[(-\sigma^2 + r^2 + t^2) I_0(\frac{2rt}{\sigma^2}) - 2rt I_1(\frac{2rt}{\sigma^2}) \right] dt, & d = 2, \mathbf{n} = (0, 0, 1)^T,
\end{cases} (3.6)$$

Table 7: Errors of the 3D DDI (upper part) and the quasi-2d DDI (lower part) in Example 4.

h	2	1	1/2	1/4
S=2	1.5254E+00	8.3971E-02	7.4273E-02	7.3380E-02
S = 3	1.5763E+00	2.9150E-02	8.4761E-07	7.0062E-15
S=4	1.5862E+00	2.9422E-02	8.7784E-07	7.2865E-15
S=2	1.9970 E-02	3.0216E-03	3.0222E-03	3.0222E-03
S = 2.5	1.9866E-02	4.5791E-06	6.4182E- 15	5.2386E- 15
S = 3	1.5975 E-02	3.7262 E-06	6.4768E- 15	5.2042E- 15
S=4	1.5525E-02	3.6151E-06	6.4828E-15	5.2386E-15

where I_0 and I_1 are the modified Bessel functions of order 0 and 1 respectively.

Table 7 shows errors of the 3D DDI (the upper part), computed with $L=8, \sigma=\sqrt{1.2}$ with different dipole orientations $\mathbf{n}=(0.82778,0.41505,-0.37751)^T$, $\mathbf{m}=(0.3118,0.9378,-0.15214)^T$, and the quasi-2D DDI (the lower part), computed with $L=12, \sigma=2, \varepsilon=\frac{1}{\sqrt{32}}$ and $\mathbf{n}=(0,0,1)^T$.

Example 5. The 3D quadrupolar potential.

The quadrupole-quadrupole interaction was first proposed in [21], which reads as

$$U(\mathbf{x}) = \frac{1}{r^5} Y_4^0(\theta) = \frac{3}{16\sqrt{\pi}} \frac{1}{r^5} \left(3 - 30\cos^2\theta + 35\cos^4\theta \right), \quad \mathbf{x} \in \mathbb{R}^3, \tag{3.7}$$

where θ is the polar coordinate, Y_4^0 is the spherical harmonic function [2], and the Fourier transform is

$$\widehat{U}(\mathbf{k}) = \frac{4\pi}{105} k^2 Y_4^0(\theta_k), \quad \mathbf{k} \in \mathbb{R}^3.$$
(3.8)

Since $\widehat{U}(\mathbf{k})$ is not smooth, standard Fourier method results in saturated convergence order[13]. Using partial wave expansion, we obtain the Fourier transform of the truncated kernel as follows

$$\widehat{U}_{G}(\mathbf{k}) = \int_{\mathbf{B}_{G}} \frac{Y_{4}^{0}(\theta)}{r^{5}} e^{-i\mathbf{k}\cdot\mathbf{x}} d\mathbf{x} = 4\pi Y_{4}^{0}(\theta_{k}) \int_{0}^{G} \frac{1}{r^{3}} j_{4}(kr) dr$$

$$= 4\pi Y_{4}^{0}(\theta_{k}) \left[\frac{k^{2}}{105} - \frac{(-15 + G^{2}k^{2})\cos(Gk)}{G^{6}k^{4}} + \frac{3(-5 + 2G^{2}k^{2})\sin(Gk)}{G^{7}k^{5}} \right].$$
(3.9)

For a Gaussian density $\rho(\mathbf{x}) = e^{-|\mathbf{x}|^2/\sigma^2}$, the quadrupolar potential is given explicitly as

$$\Phi(\mathbf{x}) = \frac{1}{(2\pi)^3} \int_{\mathbb{R}^3} \widehat{U}(\mathbf{k}) \widehat{\rho}(\mathbf{k}) e^{i\mathbf{k}\cdot\mathbf{x}} d\mathbf{k} = \frac{2}{105\pi^3} Y_4^0(\theta) \int_0^\infty k^4 \widehat{\rho}(k) j_4(kr) dk
= \frac{2\pi\sigma^3}{105} Y_4^0(\theta) \left[-e^{-\frac{r^2}{\sigma^2}} \left(\frac{8r^6 + 28r^4\sigma^2 + 70r^2\sigma^4 + 105\sigma^6}{r^4\sigma^7} \right) + \text{Erf}\left(\frac{r}{\sigma}\right) \frac{105\sqrt{\pi}}{2r^5} \right].$$
(3.10)

Table 8 presents errors of the quadrupolar potential computed with $L=12,\,\sigma=1.5,$ zero-padding factor S and mesh size h.

Example 6. Nonsmooth density. We consider the 1D/2D/3D Poisson potential and 2D Coulomb potential generated by a nonsmooth density, i.e.,

$$\rho(\mathbf{x}) = \begin{cases} (1 - |\mathbf{x} - \boldsymbol{\delta}|^2)^m, & |\mathbf{x} - \boldsymbol{\delta}| \le 1, \\ 0, & |\mathbf{x} - \boldsymbol{\delta}| > 1, \end{cases}$$
(3.11)

Table 8: Errors of the 3D quadrupolar potential in Example 5.

	h=2	h = 1	h = 1/2	h = 1/4
$\tilde{S} = 3$	5.4149E-01	1.3009E-02 1.3170E-02 1.3227E-02	4.3450E-10	3.1796E-14

with $m \in \mathbb{Z}^+$ and $\boldsymbol{\delta} \in \mathbb{R}^d$ being the shift vector. It is clear that $\rho \in C^{m-1}(\mathbb{R}^d)$, and the corresponding nonlocal potentials are detailed explicitly in Appendix B.

Figure 3 shows the errors and convergence order of $\partial_x \rho$ and $\partial_x \Phi$ of the Poisson potentials, where N is the grid number in each direction and $\delta = 0$, L = 2. Figure 4 shows the errors and convergence order of $\partial_x \Phi$ generated by the 2D Coulomb kernel with L = 2.

From Figure 3- 4, we can see that the convergence order for $\partial_x \rho$ is m-1, while it is m+1 for $\partial_x \Phi$ in 1D/2D/3D Poisson problem, and is m for the 2D Coulomb case. The convergence order of the potential is usually higher than that of the density, and it is compatible with Theorem 1 but performs better.

4. Conclusions

In this article, we investigated the optimal zero-padding factor of the Kernel Truncation Method in the convolution-type nonlocal potential evaluation, and derived the optimal zero-padding factor is $\sqrt{d}+1$ where d is space dimension. The memory cost is greatly decreased to a small fraction, i.e., $(\frac{\sqrt{d}+1}{4})^d$, of that in the empirical fourfold algorithm. We conclude that **twofold** padding is optimal for the 1D problem, and **threefold**, instead of fourfold, padding suffices to achieve spectral accuracy the 2D and 3D problems. While for the anisotropic density, the total optimal zero-padding factor grows linearly with the anisotropy strength γ_f . The KTM is realized with Fourier spectral method and it can be rewritten as a discrete convolution regardless of the anisotropy strength. As long as the discrete tensor is available via a precomputation step, the effective computation is merely a pair of FFT and iFFT on a double-sized density, and this is of significant importance in practical simulation, especially when the potential evaluation is called multiple times with the same setups. Rigorous error estimates were provided for both the nonlocal potential and the density in d dimension. Extensive numerical results were presented to confirm the improvement in both memory and computational costs.

Acknowledgements

Q. Tang was partially supported by the National Natural Science Foundation of China (No. 11971335) and the Institutional Research Fund from Sichuan University (No. 2020SCUNL110). X. Liu, S. Zhang and Y. Zhang was partially supported by the National Natural Science Foundation of China (No.12271400). This work was done while Y. Zhang and S. Zhang were visiting Sichuan University in 2022.

Appendix A. Error estimates of Fourier spectral methods

For simplicity, we will consider 2π -periodic functions that are defined on torus $\Omega = \mathbb{T}^d := [0, 2\pi]^d$, the extension to general domain is quite straightforward with only minor modifications. Here we use $H_p^m(\Omega)$ to denote the 2π -periodic function space with semi-norm given below

$$|u|_{m,\Omega} = \left(\sum_{|\boldsymbol{\alpha}|=m} \|\partial^{\boldsymbol{\alpha}} u\|_{2,\Omega}^{2}\right)^{1/2} \sim \left(\sum_{\mathbf{k}\in\mathbb{Z}^{d}} |\mathbf{k}|^{2m} |\widehat{u}_{\mathbf{k}}|^{2}\right)^{1/2}.$$

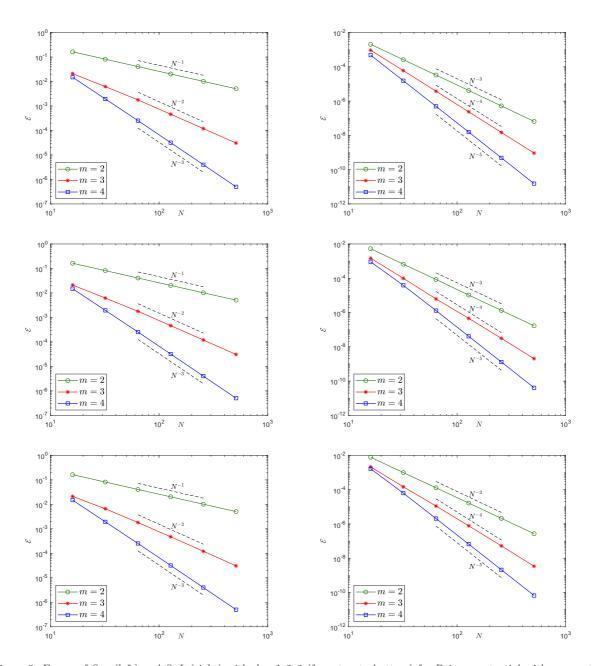
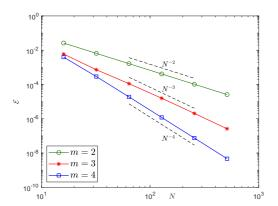


Figure 3: Errors of $\partial_x \rho$ (left) and $\partial_x \Phi$ (right) with d=1,2,3 (from top to bottom) for Poisson potential with compact but non-smooth density in **Example** 6.



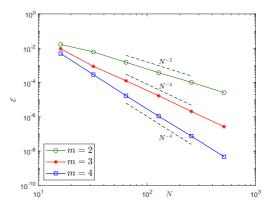


Figure 4: Errors of $\partial_x \Phi$ for the 2D Coulomb potential with non-smooth density with $\delta = (0,0)(\text{left})$ and $\delta = (0.11,0.22)$ (right) in **Example** 6.

Define the Fourier and physical index set respectively

$$\mathcal{I}_{N} := \left\{ \mathbf{k} = (k_{1}, \dots, k_{d}) \in \mathbb{Z}^{d} \mid |k_{p}| \leq N, p = 1, \dots, d \right\},$$

$$\mathcal{T}_{N} := \left\{ \mathbf{x}_{\mathbf{j}} = (x_{j_{1}}, \dots, x_{j_{d}}) \mid x_{j_{p}} = j_{p} \pi / N, j_{p} = 0, \dots, 2N - 1 \right\}.$$

The Fourier interpolation series at mesh grid \mathcal{T}_N reads explicitly as

$$u_N(\mathbf{x}) := \sum_{\mathbf{k} \in \mathcal{I}_N} \widetilde{u}_{\mathbf{k}} \ e^{i\mathbf{k} \cdot \mathbf{x}} \text{ with } \widetilde{u}_{\mathbf{k}} = \frac{1}{(2N)^d c_{\mathbf{k}}} \sum_{\mathbf{x_i} \in \mathcal{T}_N} u(\mathbf{x_j}) e^{-i\mathbf{k} \cdot \mathbf{x_j}},$$

where $c_{\mathbf{k}} := \prod_{p=1}^{d} c_p$ with $c_p = 1$ for |p| < N, and $c_p = 2$ for |p| = N. The error function $u - u_N$ is characterized by the following lemma, which is an extension of the 1D results in [18],

Lemma 1. For any $u(\mathbf{x}) \in H_p^m(\Omega)$ with m > d/2, we have

$$\|\partial^{\boldsymbol{\alpha}}(u-u_N)\|_{\infty,\Omega} \lesssim N^{-(m-\frac{d}{2}-|\boldsymbol{\alpha}|)}|u|_{m,\Omega}, \quad 0 \leq |\boldsymbol{\alpha}| \leq m,$$

$$\|\partial^{\boldsymbol{\alpha}}(u-u_N)\|_{2,\Omega} \lesssim N^{-(m-|\boldsymbol{\alpha}|)}|u|_{m,\Omega}, \quad 0 \leq |\boldsymbol{\alpha}| \leq m.$$

Proof. Let $P_N u$ be the orthogonal projection of u, which is also named as the truncated Fourier series, i.e.,

$$(P_N u)(\mathbf{x}) = \sum_{\mathbf{k} \in \mathcal{I}_N} \widehat{u}_{\mathbf{k}} e^{i\mathbf{k} \cdot \mathbf{x}} \text{ with } \widehat{u}_{\mathbf{k}} = \frac{1}{(2\pi)^d} \int_{\Omega} u(\mathbf{x}) e^{-i\mathbf{k} \cdot \mathbf{x}} d\mathbf{x}.$$

Using Cauchy-Schwarz inequality, we obtain

$$|(P_N u - u)(\mathbf{x})| \leq \sum_{\mathbf{k} \notin \mathcal{I}_N} |\hat{u}_{\mathbf{k}}| \leq \sum_{|\mathbf{k}| > N} |\hat{u}_{\mathbf{k}}| \leq \left(\sum_{|\mathbf{k}| > N} |\mathbf{k}|^{-2m}\right)^{1/2} \left(\sum_{|\mathbf{k}| > N} |\mathbf{k}|^{2m} |\hat{u}_{\mathbf{k}}|^2\right)^{1/2}$$

$$\lesssim \left(\int_{|\mathbf{x}| \geq N} |\mathbf{x}|^{-2m} d\mathbf{x}\right)^{1/2} |u|_{m,\Omega} \lesssim N^{-(m - \frac{d}{2})} |u|_{m,\Omega}. \tag{A.1}$$

Define the interior of \mathcal{I}_N as $\mathring{\mathcal{I}}_N := \left\{ \mathbf{k} = (k_1, \dots, k_d) \in \mathbb{Z}^d \mid |k_p| < N, \ p = 1, \dots, d \right\}$ and the boundary set

 $\partial \mathcal{I}_N := \mathcal{I}_N \setminus \mathring{\mathcal{I}}_N$. It is clear that

$$|(P_N u - u_N)(\mathbf{x})| \leq \sum_{\mathbf{k} \in \mathcal{I}_N} |\hat{u}_{\mathbf{k}} - \tilde{u}_{\mathbf{k}}| = \sum_{\mathbf{k} \in \hat{\mathcal{I}}_N} |\hat{u}_{\mathbf{k}} - \tilde{u}_{\mathbf{k}}| + \frac{1}{c_{\mathbf{k}}} \sum_{\mathbf{k} \in \partial \mathcal{I}_N} |c_{\mathbf{k}} \hat{u}_{\mathbf{k}} - c_{\mathbf{k}} \tilde{u}_{\mathbf{k}}|$$

$$\leq \sum_{\mathbf{k} \in \mathcal{I}_N} |\hat{u}_{\mathbf{k}} - c_{\mathbf{k}} \tilde{u}_{\mathbf{k}}| + \sum_{\mathbf{k} \in \partial \mathcal{I}_N} (c_{\mathbf{k}} - 1) |\hat{u}_{\mathbf{k}}|. \tag{A.2}$$

The last summation is bounded and estimated as follows

$$\sum_{\mathbf{k}\in\partial\mathcal{I}_N}(c_{\mathbf{k}}-1)|\hat{u}_{\mathbf{k}}|\lesssim \sum_{\mathbf{k}\in\partial\mathcal{I}_N}|\hat{u}_{\mathbf{k}}|\leq \left(\sum_{\mathbf{k}\in\partial\mathcal{I}_N}|\mathbf{k}|^{-2m}\right)^{1/2} \left(\sum_{\mathbf{k}\in\partial\mathcal{I}_N}|\mathbf{k}|^{2m}|\hat{u}_{\mathbf{k}}|^2\right)^{1/2}\lesssim N^{-(m-\frac{d-1}{2})}|u|_{m,\Omega}.$$

The following identity, connecting interpolation and projection function, holds for any function $u(\mathbf{x}) \in H_n^m(\Omega)$

$$c_{\mathbf{k}}\tilde{u}_{\mathbf{k}} = \sum_{\mathbf{s} \in \mathbb{Z}^d} \hat{u}_{\mathbf{k}+2\mathbf{s}N}.$$

The first summation (A.2) is estimated as

$$\sum_{\mathbf{k}\in\mathcal{I}_{N}} |\hat{u}_{\mathbf{k}} - c_{\mathbf{k}}\tilde{u}_{\mathbf{k}}| = \sum_{\mathbf{k}\in\mathcal{I}_{N}} |\sum_{|\mathbf{s}|>0} \hat{u}_{\mathbf{k}+2\mathbf{s}N}|$$

$$\leq \left(\sum_{\mathbf{k}\in\mathcal{I}_{N}} \sum_{|\mathbf{s}|>0} |\mathbf{k} + 2\mathbf{s}N|^{-2m}\right)^{1/2} \left(\sum_{\mathbf{k}\in\mathcal{I}_{N}} \sum_{|\mathbf{s}|>0} |\mathbf{k} + 2\mathbf{s}N|^{2m} |\hat{u}_{\mathbf{k}+2\mathbf{s}N}|^{2}\right)^{1/2}$$

$$\lesssim \left(\sum_{\mathbf{k}\in\mathcal{I}_{N}} \sum_{|\mathbf{s}|>0} |\mathbf{k} + 2\mathbf{s}N|^{-2m}\right)^{1/2} |u|_{m,\Omega}, \tag{A.3}$$

where the double-summation is bounded from above

$$\sum_{\mathbf{k}\in\mathcal{I}_N}\sum_{|\mathbf{s}|>0}|\mathbf{k}+2\mathbf{s}N|^{-2m}\lesssim \sum_{\mathbf{q}\in\mathbb{Z}^d,|\mathbf{q}|\geq N}|\mathbf{q}|^{-2m}\lesssim \int_{|\mathbf{x}|\geq N-1}|\mathbf{x}|^{-2m}\mathrm{d}\mathbf{x}\lesssim N^{-(2m-d)}.$$

Then, we obtain

$$\sum_{\mathbf{k}\in\mathcal{I}_N} |\hat{u}_{\mathbf{k}} - c_{\mathbf{k}}\tilde{u}_{\mathbf{k}}| \lesssim N^{-(m-\frac{d}{2})} |u|_{m,\Omega}. \tag{A.4}$$

Combine the above estimates and apply triangle inequality, we have

$$|(u-u_N)(\mathbf{x})| \le |(u-P_N u)(\mathbf{x})| + |(P_N u - u_N)(\mathbf{x})| \le N^{-(m-\frac{d}{2})} |u|_{m,\Omega},$$

which, by taking maximum norm on both sides with respect to $\mathbf{x} \in \Omega$, immediately leads to

$$||u-u_N||_{\infty,\Omega} = \sup_{\mathbf{x}\in\Omega} |(u-u_N)(\mathbf{x})| \lesssim N^{-(m-\frac{d}{2})} |u|_{m,\Omega}.$$

To estimate the L^2 norm, first we have

$$||P_N u - u||_{2,\Omega}^2 = \sum_{\mathbf{k} \notin \mathcal{I}_N} |\hat{u}_{\mathbf{k}}|^2 \le \sum_{|\mathbf{k}| > N} |\hat{u}_{\mathbf{k}}|^2 |\mathbf{k}|^{2m} |\mathbf{k}|^{-2m} \le N^{-2m} |u|_{m,\Omega}^2, \tag{A.5}$$

$$||P_N u - u_N||_{2,\Omega}^2 = \sum_{\mathbf{k} \in \mathcal{I}_N} |\hat{u}_{\mathbf{k}} - \tilde{u}_{\mathbf{k}}|^2 = \sum_{\mathbf{k} \in \mathring{\mathcal{I}}_N} |\hat{u}_{\mathbf{k}} - \tilde{u}_{\mathbf{k}}|^2 + \frac{1}{c_{\mathbf{k}}^2} \sum_{\mathbf{k} \in \partial \mathcal{I}_N} |c_{\mathbf{k}} \hat{u}_{\mathbf{k}} - c_{\mathbf{k}} \tilde{u}_{\mathbf{k}}|^2$$

$$\leq \sum_{\mathbf{k} \in \mathcal{I}_N} |\hat{u}_{\mathbf{k}} - c_{\mathbf{k}} \tilde{u}_{\mathbf{k}}|^2 + \sum_{\mathbf{k} \in \partial \mathcal{I}_N} (c_{\mathbf{k}} - 1)^2 |\hat{u}_{\mathbf{k}}|^2$$

$$\lesssim \sum_{\mathbf{k} \in \mathcal{I}_N} |\hat{u}_{\mathbf{k}} - c_{\mathbf{k}} \tilde{u}_{\mathbf{k}}|^2 + N^{-2m} |u|_{m,\Omega}^2. \tag{A.6}$$

The summation in Eq.(A.6) can be estimated by the Cauchy-Schwarz inequality as follows

$$\sum_{\mathbf{k}\in\mathcal{I}_{N}} |\hat{u}_{\mathbf{k}} - c_{\mathbf{k}}\tilde{u}_{\mathbf{k}}|^{2} = \sum_{\mathbf{k}\in\mathcal{I}_{N}} |\sum_{|\mathbf{s}|>0} \hat{u}_{\mathbf{k}+2\mathbf{s}N}|^{2} \leq \sum_{\mathbf{k}\in\mathcal{I}_{N}} \left(\sum_{|\mathbf{s}|>0} |\mathbf{k} + 2\mathbf{s}N|^{-2m} \right) \left(\sum_{|\mathbf{s}|>0} |\mathbf{k} + 2\mathbf{s}N|^{2m} |\hat{u}_{\mathbf{k}+2\mathbf{s}N}|^{2} \right) \\
\leq \max_{\mathbf{k}\in\mathcal{I}_{N}} \left\{ \sum_{|\mathbf{s}|>0} |\mathbf{k} + 2\mathbf{s}N|^{-2m} \right\} \sum_{\mathbf{k}\in\mathcal{I}_{N}} \left(\sum_{|\mathbf{s}|>0} |\mathbf{k} + 2\mathbf{s}N|^{2m} |\hat{u}_{\mathbf{k}+2\mathbf{s}N}|^{2} \right) \\
\lesssim \max_{\mathbf{k}\in\mathcal{I}_{N}} \left\{ \sum_{|\mathbf{s}|>0} |\mathbf{k} + 2\mathbf{s}N|^{-2m} \right\} |u|_{m,\Omega}^{2}. \tag{A.7}$$

Since $|\mathbf{k}|/N \leq \sqrt{d}$ holds for any $\mathbf{k} \in \mathcal{I}_N$, we have

$$\sum_{|\mathbf{s}|>0} |\mathbf{k} + 2\mathbf{s}N|^{-2m} = (2N)^{-2m} \sum_{|\mathbf{s}|>0} |\mathbf{k}/2N + \mathbf{s}|^{-2m} \le CN^{-2m}, \tag{A.8}$$

where the constant C is independent of N, and it can be proved using the monotonicity argument via a d-dimensional integral. It immediately suggests $||P_N u - u_N||_{2,\Omega}^2 \lesssim N^{-2m} |u|_{m,\Omega}^2$. Therefore, we have

$$||u - u_N||_{2,\Omega} < ||u - P_N u||_{2,\Omega} + ||P_N u - u_N||_{2,\Omega} \lesssim N^{-m} |u|_{m,\Omega}.$$

To estimate the spectral approximation error of its derivatives, following similar argument as shown above, we have

$$\|\partial^{\alpha}(u-u_{N})\|_{\infty,\Omega} \lesssim \|\partial^{\alpha}u - P_{N}(\partial^{\alpha}u)\|_{\infty,\Omega} + \|P_{N}(\partial^{\alpha}u) - \partial^{\alpha}u_{N})\|_{\infty,\Omega}$$

$$\lesssim N^{-(m-\frac{d}{2}-|\alpha|)}|u|_{m,\Omega},$$

and

$$\|\partial^{\alpha}(u - u_N)\|_{2,\Omega} \lesssim \|\partial^{\alpha}u - P_N(\partial^{\alpha}u)\|_{2,\Omega} + \|P_N(\partial^{\alpha}u) - \partial^{\alpha}u_N)\|_{2,\Omega}$$
$$\lesssim N^{-(m-|\alpha|)}|u|_{m,\Omega}.$$

Appendix B. Exact nonlocal potentials

In this appendix, we present analytical results for the Poisson/Coulomb potential generated by the following radially symmetric non-smooth densities

$$\rho(\mathbf{x}) = \begin{cases} (1 - |\mathbf{x}|^2)^m, & |\mathbf{x}| \le 1, \\ 0, & |\mathbf{x}| > 1, \end{cases}$$
(B.1)

where $\mathbf{x} \in \mathbb{R}^d$ and $m \in \mathbb{Z}^+$. We denote $r = |\mathbf{x}|$ and the total mass of the density by $M(\rho) := \int_{\mathbb{R}^d} \rho(\mathbf{x}) d\mathbf{x}$. It is clear that the corresponding potential is also radially symmetric.

The d-dimensional Poisson potential. The Poisson potential Φ satisfies the following equation

$$-\Delta\Phi=\rho,\quad \mathbf{x}\in\mathbb{R}^d.$$

The potential can be derived by solving an exterior and interior Poisson problem respectively [14]. The 3D Poisson potential reads as

$$\Phi(\mathbf{x}) = \begin{cases}
c + \sum_{j=1}^{m+1} \frac{(-1)^j}{(2j)(2j+1)} {m \choose j-1} r^{2j}, & r \le 1, \\
M(\rho) \frac{1}{4\pi r}, & r > 1,
\end{cases}$$
(B.2)

with $c = \frac{M(\rho)}{4\pi} + \sum_{j=1}^{m+1} \frac{(-1)^{j-1}}{(2j)(2j+1)} {m \choose j-1}$. While the 2D Poisson potential satisfies the following far-field boundary condition [14]

$$\lim_{|\mathbf{x}| \to \infty} \left[\Phi(\mathbf{x}) + M(\rho) \frac{1}{2\pi} \ln(|\mathbf{x}|) \right] = 0.$$
 (B.3)

and we can derive the exact solution as follows

$$\Phi(\mathbf{x}) = \begin{cases}
c + \sum_{j=1}^{m+1} \frac{(-1)^j}{(2j)^2} {m \choose j-1} r^{2j}, & r \le 1, \\
-M(\rho) \frac{1}{2r} \ln(r), & r > 1,
\end{cases}$$
(B.4)

where $c = \sum_{j=1}^{m+1} \frac{(-1)^{j-1}}{(2j)^2} {m \choose j-1}$ is determined to ensure the continuity condition at r=1. The 1D Poisson potential is given explicitly as

$$\Phi(\mathbf{x}) = \begin{cases}
c_1 + c_2 r + \sum_{j=1}^{m+1} \frac{(-1)^j}{(2j-1)(2j)} {m \choose j-1} r^{2j}, & r \le 1, \\
-M(\rho) \frac{r}{2}, & r > 1,
\end{cases}$$
(B.5)

where $c_1 = \int_{\mathbb{R}} -\rho(x) \frac{1}{2} |x| dx$ and $c_2 = -M(\rho)/2 - c_1 - \sum_{j=1}^{m+1} \frac{(-1)^j}{(2j-1)(2j)} {m \choose j-1} = 0$.

The 2D Coulomb potential corresponds to $U(\mathbf{x}) = \frac{1}{2\pi |\mathbf{x}|}$. For the 2D Coulomb potential, computing its Fourier integral, we obtain

$$\Phi(\mathbf{x}) = \frac{1}{2\pi} \int_0^\infty \widehat{U}(k)\widehat{\rho}(k)kJ_0(kr) \, dk, \quad r = |\mathbf{x}|,$$

and it can be integrated exactly. Here below we just present analytic results for some fixed $m \in \mathbb{Z}^+$ and the rest can be derived using mathematical software, like Mathematica.

For m = 2, the 2D Coulomb potential reads as

$$\Phi(\mathbf{x}) = \begin{cases}
\frac{16}{225\pi r} \left[r^2 p_0(r) E(\frac{1}{r^2}) + p_1(r) K(\frac{1}{r^2}) \right], & r \le 1, \\
\frac{16}{225\pi} \left[p_0(r) E(r^2) + p_2(r) K(r^2) \right], & r > 1,
\end{cases}$$
(B.6)

where $p_0(r) = 23 - 23r^2 + 8r^4$, $p_1(r) = 15 - 34r^2 + 27r^4 - 8r^6$, $p_2(r) = -4(2 - 3r^2 + r^4)$, and K(r), E(r) are the complete elliptic integrals of first and second kind respectively[2]. For m = 3, it is given explicitly as

$$\Phi(\mathbf{x}) = \begin{cases}
-\frac{32}{3675\pi r} \left[r^2 l_0(r) E(\frac{1}{r^2}) + l_1(r) K(\frac{1}{r^2}) \right], & r \le 1, \\
-\frac{32}{525\pi} \left[l_0(r) E(r^2) + l_2(r) K(r^2) \right], & r > 1,
\end{cases}$$
(B.7)

with $l_0(r) = 8(-22 + 33r^2 - 23r^4 + 6r^6)$, $l_1(r) = 71 - 142r^2 + 95r^4 - 24r^6$ and $l_2(r) = -105 + 298r^2 - 353r^4 + 208r^6 - 48r^8$.

References

- [1] Advanpix multiprecision computing toolbox, https://www.advanpix.com
- [2] M. Abramowitz and I. A. Stegun, Handbook of Mathematical Functions, Dover, 1965.
- [3] X. ANTOINE, Q. TANG AND Y. ZHANG, A Preconditioned Conjugated Gradient Method for computing ground sates of rotating dipolar Bose-Einstein condensates via Kernel Truncation Method for Dipole-Dipole Interaction evaluation, Commun. Comput. Phys., 24 (4) (2018), 966-988.
- [4] W. BAO AND Y. CAI, Mathematical theory and numerical methods for Bose-Einstein condensations, Kinet. Relat. Mod., 6 (2013), 1-135.
- [5] W. BAO, Y. CAI AND H. WANG, Efficient numerical methods for computing ground states and dynamics of dipolar Bose-Einstein condensates, J. Comput. Phys., 229 (2010), 7874-7892.
- [6] W. BAO, H. JIAN, N. J. MAUSER AND Y. ZHANG, Dimension reduction of the Schrödinger equation with Coulomb and anisotropic confining potentials, SIAM J. Appl. Math., 73 (2013), 2100-2123.
- [7] W. BAO, Q. TANG AND Y. ZHANG, Accurate and efficient numerical methods for computing ground states and dynamics of dipolar Bose-Einstein condensates via the nonuniform FFT, Commun. Comput. Phys., 19 (5) (2016), 1141-1166.
- [8] W. BAO, S. JIANG, Q. TANG AND Y. ZHANG, Computing the ground state and dynamics of the nonlinear Schrödinger equation with nonlocal interactions via the nonuniform FFT, J. Comput. Phys., 296 (2015), 72-89.
- [9] Y. Cai, M. Rosenkranz, Z. Lei and W. Bao, Mean-field regime of trapped dipolar Bose-Einstein condensates in one and two dimensions, Phys. Rev. A, 82 (4) (2010), artical 043623.
- [10] L. EXL, N. J. MAUSER AND Y. ZHANG, Accurate and efficient computation of nonlocal potentials based on Gaussian-sum approximation, J. Comput. Phys., 327 (2016), 629-642.
- [11] L. Greengard, S. Jiang and Y. Zhang, The anisotropic truncated kernel method for convolution with free-space Green's functions, SIAM J. Sci. Comput., 38 (2018), A3733-A3754.
- [12] S. JIANG, L. GREENGARD AND W. BAO, Fast and accurate evaluation of nonlocal Coulomb and dipole-dipole interactions via the nonuniform FFT, SIAM J. Sci. Comput., 36 (2014), 777-794.
- [13] X. Liu, Q. Tang and Y. Zhang, Numerical study of the quasi2d dipolar Bose-Einstein condensates, preprint.
- [14] N. J. MAUSER AND Y. ZHANG, Exact artificial boundary condition for the Poisson equation in the simulation of the 2D Schrödinger-Poisson system, Commun. Comput. Phys. 16 (3) (2014), 764-780.
- [15] S. RONEN, D. C. BORTOLOTTI AND J. BOHN, Bogoliubov modes of a dipolar condensate in a cylindrical trap, Phys. Rev. A, 74 (2006), article 012623.
- [16] C. A. ROZZI, D. VARSANO, A. MARINI, E. K. U. GROSS AND A. RUBIO, Exact Coulomb cutoff technique for supercell calculations, Phys. Rev. B, 73 (2006), article 205119.
- [17] W. Rudin, Functional Analysis, McGraw-Hill, New York, second ed., 1991.
- [18] J. SHEN, T. TANG AND L. WANG, Spectral Methods: Algorithms, Analysis and Applications, Springer, 2011.
- [19] L. Trefethen, Spectral Methods in MATLAB, Society for Industrial and Applied Mathematics, 2000.
- [20] F. Vico, L. Greengard and M. Ferrando, Fast convolution with free-space Green's functions, J. Comput. Phys., 323 (2016), 191-203.
- [21] A. B. WANG AND S. YI, Trapped Bose-Einstein condensates with quadrupole-quadrupole interaction, Chin. Phys. B, 27 (12) (2018), article 120307.
- [22] S. Yi and L. You, Trapped atomic condensates with anisotropic interactions, Phys. Rev. A, 61 (2000), article 041604.
- [23] S. YI AND L. YOU, Trapped condensates of atoms with dipole interactions, Phys. Rev. A, 63 (2001), article 053607.