Determination of Chain Strength induced by Embedding in D-Wave Quantum Annealer

Hunpyo Lee¹

¹Department of Liberal Studies, Kangwon National University, Samcheok, 25913, Republic of Korea^{*} (Dated: September 27, 2022)

The D-wave quantum annealer requires embedding with ferromagnetic (FM) chains connected by several qubits, because it cannot capture exact long-range coupling between qubits, and retains the specific architecture that depends on the hardware type. Therefore, determination of the chain strength J_c required to sustain FM order of qubits in the chains is crucial for the accuracy of quantum annealing. In this study, we devise combinatorial optimization problems with ordered and disordered qubits for various embeddings to predict appropriate J_c values. We analyze the energy interval Δ_s and Δ_c between ground and first excited states in the combinatorial optimization problems without and with chains respectively, using the exact approach. We also measure the probability p that the exact ground energy per site E_g is observed in many simulated annealing shots. We demonstrate that the determination of J_c is increasingly sensitive with growing disorder of qubits in the combinatorial optimization problems. In addition, the values of appropriate J_c , where the values of p are at a maximum, increase with decreasing Δ_s . Finally, the appropriate value of J_c is shown to be observed at approximately $\Delta_c/\Delta_s = 0.25$ and $2.1E_g$ in the ordered and disordered qubits, respectively.

PACS numbers: 71.10.Fd,71.27.+a,71.30.+h

I. INTRODUCTION

The recent progress in quantum technology has brought about the dawn of quantum machines. Machines based on qubits rather than classical binary digits are being developed and built more frequently than ever [1]. One such machine is the D-wave quantum annealer (DQA) [2]. Unlike gate-type quantum machines using circuits, the DQA implements a quantum annealing (QA) process in the parameterized Hamiltonian of a transverse-field Ising model, composed of binary superconducting qubits [2, 3]. The primary advantage of this architecture is that it is much easier to add qubits than that in the case of gate-type quantum computers while maintaining the accuracy of results [4]. Thus, the emerging DQA, which has seen rapid increments in qubit capacity, is catching up to the computational speed of the classical digit machine in an annealing process. Consequently, it has been extensively employed in combinatorial optimization problems requiring an annealing process as well as in the research of the Ising model, which shows unconventional phases at zero temperature [5–15].

However, the DQA cannot technically describe exact couplings between long distance qubits. It also retains specific architectures such as Pegasus and Kimera graphs dependent on DQA hardware types. These situations demand a physical embedding of the problem into the DQA, such that the architecture of the original problem topologically matches with one on the DQA [16, 17]. Additionally, the chain with ferromagnetic (FM) coupling J_c between several qubits necessitates that one variable in the architecture of the original problem be introduced

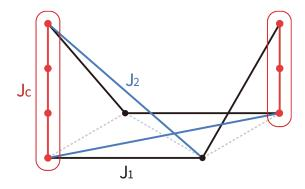


FIG. 1. (Color online) Schematic unit cell of 2×2 qubits on two-dimensional (2D) square structure with the nearestneighbor interaction of J_1 and diagonal-neighbor interaction of J_2 , as combination optimization problem. The chains with coupling of J_c are made on three-dimensional z-direction of 2D architecture.

in the embedding. Therefore, J_c energetically competes with the coupling given in the original combinatorial optimization problem. The weak or strong J_c induce the brokenness or the clustering of chains, respectively, which lower the accuracy of results measured by the DQA. This can be improved by appropriate selection of J_c .

In this study, we devise artificial ordered and disordered systems to estimate the appropriate J_c between qubits in the chains appearing in various embeddings. The qubits for the combinatorial optimization problem are put on two-dimensional (2D) $L \times L$ square architecture. The chains are made on the three-dimensional (3D) z-direction of the initially 2D architecture. The qubits in

^{*} Email: hplee@kangwon.ac.kr

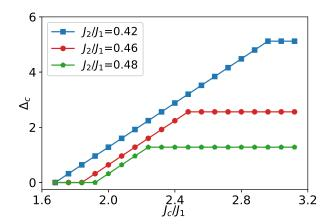


FIG. 2. (Color online) Δ_c between ground and first excited energies in pure $H_{\rm cop}$ without the chains in Eq. (1) for $J_2/J_1 =$ 0.42, 0.46 and 0.48. Δ_c are computed by exact method with nine qubits in the chains on the 2D 4 × 4 qubits.

the original problem of 2D architecture are connected on edge qubits of the chains in the z-direction. The devised systems cover all embeddings of 2D by adjustment of the composition of qubits in the chains. We consider the 2D $L \times L$ frustrated and disordered Ising model as the combinatorial optimization problem, where the intervals Δ_s between ground and first excited energies are systematically tuned by strength of frustration. Fig. 1 shows the schematic unit cell of 2×2 qubits on two-dimensional (2D) square structure with the nearest-neighbor interaction of J_1 and diagonal-neighbor interaction of J_2 . The chains are marked as circles. We control various parameters such as the distance, position, and number of the chains to provide information of approximate J_c in many cases. We analyze the energetic model without the constraint of the penalty function, through the exact and simulated annealing (SA) approaches [18, 19].

We calculate the full energy spectrum in 2D 4×4 ordered qubits with nine qubits in the chains using the exact method. We also analyze the probability p happened exact ground energy per site ${\cal E}_g$ in many SA shots in 2D ordered and disordered $L \times L$ qubits with several chain strengths of various embeddings. We find that the energy gap Δ_c between ground and first excited states in the combinatorial optimization problem with chains of DQA are systematically controlled by J_c in the ordered qubits. We confirm that J_c is less sensitive in the ordered combinatorial optimization problem with large Δ_s , while it is highly sensitive in the disordered one with $\Delta_s \approx 0$. We confirm that the most appropriate J_c , with the maximum values of p for stable QA, increases with decreasing Δ_s . Finally, we find that it occurs at $J_c = \Delta_c / \Delta_s = 0.25$ and $2E_g$ in the ordered phase and disordered phase, respectively, with $\Delta_s \approx 0.0$.

The paper is organized as follows: Section II gives a detailed description of the combinatorial optimization problem with ordered and disordered qubits for various

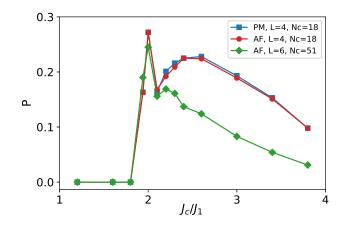


FIG. 3. (Color online) Probability p that the exact ground energy per site is observed for L = 4 and 6 with paramagnetic (PM) and antiferromagnetic orders of qubits. This is done in many simulated annealing shots, where the positions and distances of the qubits in the chains are randomly selected in *i*-site on the ordered qubits and on *z*-direction of *i*-site, respectively. The critical chain strength J_c^*/J_1 and J_c^{**}/J_1 occurred the brokenness and clustering of the chains are 1.84 and 2.48, respectively.

embeddings. In Section III, we predict J_c for various parameters of the chains via exact and SA tools, and discuss results. Finally, we present the conclusions in Section IV.

II. ARTIFICIAL COMBINATORIAL OPTIMIZATION MODEL FOR EMBEDDING

The Hamiltonian of the DQA is given as

$$H = H_{\rm cop} + H_{\rm chain},\tag{1}$$

where $H_{\rm cop}$ and $H_{\rm chain}$ are the parts of the combinatorial optimization problem and the chain, respectively. Here, $H_{\rm chain}$ is expressed as

$$H_{\text{chain}} = -J_c \sum_{i} \sum_{\langle k,k' \rangle}^{n_i} \sigma_{i,k}^z \sigma_{i,k'}^z, \qquad (2)$$

where J_c means the chain coupling of FM order between k and k' qubits and n_i is the number of qubits at the chain of *i*-site. The total number of qubits N_c in all chains is given as $N_c = \sum_i n_i$. Unlike the realistic DQA with a specific architecture of qubits such as the Pegasus graph, we put the qubits of the combinatorial optimization problem and of the chains in $H_{\rm cop}$ on a 2D $L \times L$ square lattice and in $H_{\rm chain}$ in the 3D z-direction, respectively. These architectures cover all embeddings of 2D by control of the composition and number of qubits in the chains. To account for various embeddings, i and n_i are randomly selected in the $L \times L$ and in the size of L, respectively.

To estimate appropriate J_c , as a simple example we consider the combinatorial optimization problem with the frustrated and disordered qubits tuned by diagonal couplings. The Hamiltonian $H_{\rm cop}$ of the combination optimization problem is defined as

$$H_{\rm cop} = -J_1 \sum_{\langle i,j \rangle} \sigma_i^z \sigma_j^z - J_2 \sum_{\langle \langle i,j' \rangle \rangle} \sigma_i^z \sigma_{j'}^z, \quad (3)$$

where nearest- and diagonal-neighbors are denoted by $\langle i, j \rangle$ and $\langle \langle i, j' \rangle \rangle$, respectively. The qubits of Eq. (3) without chains display the antiferromagnetic (or PM) and stripe orders for $J_2/J_1 < 0.5$ and $J_2/J_1 > 0.5$ at zero temperature, respectively [20, 21]. The value of J_2 systematically tunes Δ_s . Note that another gap Δ_c appears in the full DQA Hamiltonian in Eq. (1), where J_c controls Δ_c . The total number of qubits used in the DQA computation is $L^2 + N_c$. The total ground energy of Eq. (1) is given as $L^2 E_q + N_c J_c$.

III. RESULT

We first search for the critical chain strength J_c^*/J_1 occurred the chain brokenness in the 2D 4×4 optimization problem with increasing the distance and number of the chains through exact approach. Surprisingly, we confirm that J_c^*/J_1 is not dependent on those of the chains in the regions of $-J_2/J_1 < 0.5$ (or $J_2/J_1 < 0.5$) with antiferromagnetic (or PM) order of qubits. Fig. 2 shows Δ_c as a function of J_c/J_1 for $J_2/J_1 = 0.42$, 0.46 and 0.48. Two kinks are evident in Fig. 2. J_c^*/J_1 with the first kink at $\Delta_c = 0$ are 1.68, 1.84 and 1.92 for 4.2, 4.6 and 4.8, respectively. J_c^*/J_1 increases with increasing J_2/J_1 . The second kink when J_c^{**}/J_1 are 2.96, 2.48 and 2.24, appears 0.42, 0.46 and 0.48, respectively. Δ_c of these J_c^{**}/J_1 are exactly equal to Δ_s calculated by Eq. (3) without the chains. We propose that the brokenness and clustering of the chains would appear below J_c^*/J_1 and above J_c^{**}/J_1 , respectively. The regime between J_c^*/J_1 and J_c^{**}/J_1 expected the stable QA computations is shrinking with increasing J_2/J_1 . This relationship breaks down at the combinatorial optimization problem of fully frustrated qubits with $J_2/J_1 = 0.5$.

Next, we analyze the probability p that E_g is observed. This is done in many SA shots to confirm the validity of the exact results calculated above. Fig. 3 displays p as a function of J_c/J_1 for L = 4 and 6 with PM and antiferromagnetic orders of qubits. PM and antiferromagnetic orders are observed at $J_2/J_1 = 0.46$ and -0.46, respectively. The positions and distances of the qubits in the chains are randomly selected in *i*-site on the 2D $L \times L$ qubits and on *z*-direction of *i*-site, respectively. N_c used in Fig. 3 is 18 and 51 for L = 4 and 6, respectively. As expected, in all cases, p is zero at the brokenness state of the chains below the value of $J_c^*/J_1 = 1.84$ predicted by the exact results. Note that we do not insert p of small values with the chain brokenness, which observe E_g in the first or second excited states of the SA computations, in

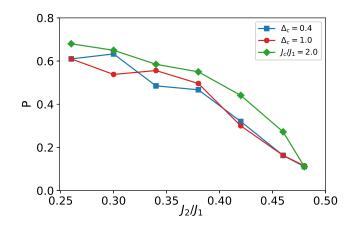


FIG. 4. (Color online) p as a function of J_2/J_1 for $\Delta_c = 0.4$, 1.0 and $J_c/J_1 = 2.0$ for L = 4. Here, in terms of energy gaps, $J_c/J_1 = 2.0$ is exactly equal to $\Delta_c/\Delta_s = 0.25$ in the ordered antiferromagnetic (or PM) regions.

Fig. 3. p gradually decreases in the clustering state of the chains above $J_c^{**}/J_1 = 2.48$. The values of p at PM order with L = 4 are equal to those at antiferromagnetic order within numerical deviations. Overall, p decreases with increasing L and N_c . The highest values of p are observed at $J_c/J_1 = 2.0$ in all cases.

In the following section, we investigate why the highest peaks of p are observed at $J_c/J_1 = 2.0$ in the stable QA region between the brokenness and clustering regions. We plot p as a function of J_2/J_1 for $\Delta_c = 0.4$, 1.0 and $J_c/J_1 = 2.0$ in Fig. 4. Here, in terms of energy gaps, $J_c/J_1 = 2.0$ is equal to $\Delta_c/\Delta_s = 0.25$ in the antiferromagnetic (or PM) regions. The values of p in all cases are decreasing with increasing J_2/J_1 . They at $J_c/J_1 = 2.0$ are always higher than those at $\Delta_c = 0.4$ and 1.0, even though they converge at $J_2/J_1 = 0.48$ with a tiny Δ_s . We surmise that $\Delta_c/\Delta_s = 0.25$ is the optimized point without any bias between energy of the combinatorial optimization problem and the chain in Eq. (2) and Eq. (3), respectively.

Finally, we would like to search for appropriate J_c in the realistic DQA, because most combinatorial optimization problems would be described using disordered qubits, while the above results use ordered qubits. For disordered systems, we consider the combinatorial optimization problem with competition between antiferromagnetic and stripe orders of the qubits. For those, we introduce an x ratio to select $J_2 = 0.25$ and $1 - J_2$ in the diagonal bond of Eq. (3). For instance, J_2 and $1 - J_2$ are selected according to the same ratio of x = 0.5 in the maximally disordered states of the qubits. We count the number of cases N where E_g is observed in 2000 times SA shots. Fig 5 shows $N^{1/3}$ as a function of J_c/J_1 at L = 8 for x = 0.2, 0.4 and 0.5. The ordered and disordered qubits first appear at x = 0.2 and 0.4, respectively. The maximally disordered gubits are seen at 0.5. The

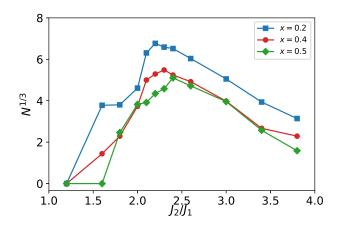


FIG. 5. (Color online) Number of cases N, where E_g is observed in 2000 times SA shots, at L = 8 for x = 0.2, 0.4 and 0.5. Here, x is a ratio to select $J_2 = 0.25$ and $1 - J_2$ in the diagonal bond of Eq. (3) to compose the disordered qubits.

averaged energy $\langle E_g \rangle$ of ensembles is -1.305, -1.149and -1.117 for x = 0.2, 0.4 and 0.5, respectively. As expected, the number of cases where E_g is observed as a function of J_c/J_1 is much larger in the ordered qubits with x = 0.2 than in the disordered ones with x = 0.4 and 0.5. J_c appeared the highest number of cases are 2.1, 2.3 and 2.4 for 0.2, 0.4 and 0.5, respectively. This means that the determination of appropriate J_c is increasingly sensitive with growing disorder and that the appropriate value of J_c increases with increasing disorder. We guess that the appropriate J_c is observed at approximately $2.1E_g$ in the disordered qubits.

IV. CONCLUSION

The DQA, with its recent rapid increase in qubit capacity, displays much potential and has been extensively applied in the solution of various combinatorial optimization problems. However, as a limitation, the physical embedding with FM chains of several qubits is required to consider exact long-range coupling between qubits ignored in the DQA. Brokenness and clustering of qubits in the chains lowers the accuracy of results measured by the DQA. To minimize this, appropriate determination of J_c to keep the FM ordered qubits in the chains is crucial.

We designed the ordered and disordered qubits on the 2D $L \times L$ square structure as the combinatorial optimization problem. The chains with FM ordered qubits were composed on the 3D z-direction of the 2D architecture for examination of various embeddings. We used the exact method to compute the J_c^* and J_c^{**} , at which chain brokenness and clustering happened, respectively. We analyzed the probability p that E_q occurred in the combinatorial optimization problems with ordered and disordered qubits to estimate appropriate J_c in various embeddings through the SA approach. We found that J_c is less sensitive in the ordered qubits with large Δ_s , while it is highly sensitive in the disordered ones with $\Delta_s \approx 0$. In addition, we found that the most appropriate J_c , with the maximum values of p, increases with decreasing Δ_c . Finally, we confirm that the appropriate J_c is found at approximately $\Delta_c/\Delta_s = 0.25$ and $2.1E_g$ in the ordered and disordered qubits with $\Delta_s \approx 0.0$, respectively.

We would like to note that before this work, we measured the qubit configurations of Eq. (3) using the DQA with 5000+ qubits composed on the Pegasus graph [12]. In our experience the QA on hardware shows stronger chain brokenness than SA on classical machine. Therefore, E_g occasionally occurred within the chain brokenness phase, which is smaller than J_c^* . Nevertheless, the overall tendency of p measured by DQA is qualitatively consistent with that of p computed by the SA approach.

V. ACKNOWLEDGEMENTS

We would like to thank Hayun Park and Myeonghun Park for useful discussions. This work was supported by Ministry of Science through NRF-2021R1111A2057259. We acknowledge the hospitality at APCTP where part of this work was done.

- J. Preskill, Quantum Computing in the NISQ era and beyond, Quantum 2, 79 (2018).
- [2] M. W. Johnson, M. H. S. Amin, S. Gildert, T. Lanting, F. Hamze, N. Dickson, R. Harris, A. J. Berkley, J. Johansson, P. Bunyk, et al., Quantum annealing with manufactured spins, Nature 473, 194 (2011).
- [3] Tadashi Kadowaki and Hidetoshi Nishimori, Quantum annealing in the transverse Ising model, Phys. Rev. E 58, 5355 (1998).
- [4] A.D. King, S. Suzuki, J. Raymond et al., Coherent quantum annealing in a programmable 2000 qubit Ising chain, Nature Phys. 102, 1745 (2022).
- [5] M.H. Amin, E. Andriyash, J. Rolfe, B. Kulchytskyy, and Roger Melko, Quantum Boltzmann Machine, Phys. Rev. X 8, 021050 (2018).
- [6] Sergei V. Isakov, Guglielmo Mazzola, Vadim N. Smelyanskiy, Zhang Jiang, Sergio Boixo, Hartmut Neven, and Matthias Troyer, Understanding Quantum Tunneling through Quantum Monte Carlo Simulations, Phys. Rev. Lett. 117, 180402 (2016).
- [7] Guglielmo Mazzola, Vadim N. Smelyanskiy, and Matthias Troyer, Quantum Monte Carlo tunneling from quantum chemistry to quantum annealing, Phys. Rev. B 96, 134305, (2017).

- [8] Inoue, D., Okada, A., Matsumori, T. et al., Traffic signal optimization on a square lattice with quantum annealing, Sci Rep 11, 3303 (2021).
- [9] Paul Kairys, Andrew D. King, Isil Ozfidan, Kelly Boothby, Jack Raymond, Arnab Banerjee, and Travis S. Humble, Simulating the Shastry-Sutherland Ising Model Using Quantum Annealing, PRX Quantum 1, 020320 (2020).
- [10] King, A.D., Raymond, J., Lanting, T. et al., Scaling advantage over path-integral Monte Carlo in quantum simulation of geometrically frustrated magnets, Nat. Commun. 12, 1113 (2021).
- [11] Irie, H., Liang, H., Doi, T. et al. Hybrid quantum annealing via molecular dynamics. Sci Rep 11, 8426 (2021).
- [12] H. Park, and H. Lee, Frustrated Ising Model on Dwave Quantum Annealing Machine J. Phys. Soc. Jpn. 91, 074001 (2022).
- [13] Troels F. Ronnow, Zhihui Wang, Joshua Job, Sergio Boixo, Sergei V. Isakov, David Wecker, John M. Martinis, Daniel A. Lidar and Matthias Troyer, Defining and detecting quantum speedup, Science **345**, 420 (2014).
- [14] Tameem Albash and Daniel A. Lidar, Demonstration of a Scaling Advantage for a Quantum Annealer over Sim-

ulated Annealing, Phys. Rev. X 8, 031016 (2018).

- [15] Boixo, S., Ronnow, T., Isakov, S. et al., Evidence for quantum annealing with more than one hundred qubits, Nature Phys 10, 218 (2014).
- [16] M. Lanthaler and W. Lechner, Minimal constraints in the parity formulation of optimization problems, New J. Phys. 23 083039 (2021).
- [17] M. S. Konz, W. Lechner, H. G. Katzgraber, and M. Troyer, Embedding Overhead Scaling of Optimization Problems in Quantum Annealing, PRX Quantum 2, 040322 (2021).
- [18] S. Kirkpatrick, C. D. Gelatt, and M. P. Vecchi, Optimization by simulated annealing, Science 220, 671 (1983).
- [19] Giuseppe E. Santoro, Roman Martonak, Erio Tosatti and Roberto Car, Theory of Quantum Annealing of an Ising Spin Glass, Science 295, No. 5564, 2427 (2002).
- [20] Songbo Jin, Arnab Sen, and Anders W. Sandvik, Ashkin-Teller Criticality and Pseudo-First- Order Behavior in a Frustrated Ising Model on the Square Lattice, Phys. Rev. Lett. 108, 045702 (2012).
- [21] Songbo Jin, Arnab Sen, Wenan Guo, and Anders W. Sandvik, Phase transitions in the frustrated Ising model on the square lattice, Phys. Rev. B 87, 144406 (2013).