



Article Origin of Plutonium-244 in the Early Solar System

Maria Lugaro ^{1,2,3,4,*}, Andrés Yagüe López ^{5,†}, Benjámin Soós ^{1,2,3}, Benoit Côté ^{1,2,6,7,†}, Mária Pető ^{1,2}, Nicole Vassh⁸, Benjamin Wehmeyer^{1,2,9} and Marco Pignatari^{1,2,6,10,†}

- 1 Konkoly Observatory, Research Centre for Astronomy and Earth Sciences (CSFK), Eötvös Loránd Research Network (ELKH), Konkoly Thege Miklós út 15-17, H-1121 Budapest, Hungary; soos.benjamin@csfk.org (B.S.); benoit.cote@csfk.org (B.C.); maria.k.peto@gmail.com (M.P.); benjamin.wehmeyer@csfk.org (B.W.); marco.pignatari@csfk.org (M.P.)
- 2 CSFK, MTA Centre of Excellence, Konkoly Thege Miklós út 15-17, 1121, Budapest, Hungary
- 3 Institute of Physics, ELTE Eötvös Loránd University, Pázmány Péter sétány 1/A, 1117, Budapest, Hungary
 - 4 School of Physics and Astronomy, Monash University, Clayton, VIC 3800, Australia
 - 5 Computer, Computational and Statistical Sciences (CCS) Division, Center for Theoretical Astrophysics, Los Alamos National Laboratory, Los Alamos, NM 87545, USA; ayaguelopez@lanl.gov
 - 6 Joint Institute for Nuclear Astrophysics-Center for the Evolution of the Elements (JINA-CEE), USA
 - 7 Department of Physics and Astronomy, University of Victoria, Victoria, BC V8P 5C2, Canada
 - 8 TRIUMF, 4004 Wesbrook Mall, Vancouver, BC V6T 2A3, Canada; nvassh@gmail.com
 - Centre for Astrophysics Research, University of Hertfordshire, College Lane, Hatfield AL10 9AB, UK
- 10 Milne Centre for Astrophysics, University of Hull, HU6 7RX, UK
- Correspondence: maria.lugaro@csfk.org
- NuGrid Collaboration, http://nugridstars.org. +

Abstract: We investigate the origin in the early Solar System of the short-lived radionuclide ²⁴⁴Pu (with a half life of 80 Myr) produced by the rapid (r) neutron-capture process. We consider two large sets of r-process nucleosynthesis models and analyse if the origin of ²⁴⁴Pu in the ESS is consistent with that of the other r and *slow* (s) neutron-capture process radioactive nuclei. Uncertainties on the r-process models come from both the nuclear physics input and the astrophysical site. The former strongly affects the ratios of isotopes of close mass ($^{129}I/^{127}I$, $^{244}Pu/^{238}U$, and $^{247}Pu/^{235}U$). The $^{129}I/^{247}Cm$ ratio, instead, which involves isotopes of a very different mass, is much more variable than those listed above and is more affected by the physics of the astrophysical site. We consider possible scenarios for the evolution of the abundances of these radioactive nuclei in the galactic interstellar medium and verify under which scenarios and conditions solutions can be found for the origin of ²⁴⁴Pu that are consistent with the origin of the other isotopes. Solutions are generally found for all the possible different regimes controlled by the interval (δ) between additions from the source to the parcel of interstellar medium gas that ended up in the Solar System, relative to decay timescales. If *r*-process ejecta in interstellar medium are mixed within a relatively small area (leading to a long δ), we derive that the last event that explains the ¹²⁹I and ²⁴⁷Cm abundances in the early Solar System can also account for the abundance of ²⁴⁴Pu. Due to its longer half life, however, ²⁴⁴Pu may have originated from a few events instead of one only. If r-process ejecta in interstellar medium are mixed within a relatively large area (leading to a short δ), we derive that the time elapsed from the formation of the molecular cloud to the formation of the Sun was 9-16 Myr.

Keywords: short-lived radioactivity; early Solar System; rapid neutron captures; galactic chemical evolution

1. Introduction

There are 17 short-lived radioactive (SLR, with half lives of the order of 0.1 to 100 Myr) nuclei known to have been (or potentially have been) present in the early Solar System

A.; Soós, B.; Côté, B.; Pető, M.; Vassh, Origin of Plutonium-244 in the Early

Academic Editor: Marcello Abbrescia

Publisher's Note: MDPI stays neutral with regard to jurisdictional claims in published maps and institutional affiliations



Copyright: © 2022 by the authors. Licensee MDPI, Basel, Switzerland. This article is an open access article distributed under the terms and conditions of the Creative Commons Attribution (CC BY) license (https:// creativecommons.org/licenses/by/ 4.0/).

(ESS) [1]. Three of them, ¹²⁹I, ²⁴⁴Pu, and ²⁴⁷Cm, have the specific property to be produced in the Galaxy almost exclusively by the process of *rapid* neutron captures (the *r* process). Among those three, live ²⁴⁴Pu from the present-time interstellar medium has also been detected in young sediments of the ocean floor [2,3]. Furthermore, ²⁴⁴Pu and ²⁴⁷Cm are actinides located beyond Pb and Bi at mass numbers around 208-210, the end point of the *slow* neutron-capture (s) process [4]. Therefore, they are exclusively of r-process origin. Being located beyond the classical third *r*-process peak at Pt and Au, actinides are typically produced if the number of neutrons per seed is relatively large. Instead, ¹²⁹I belongs to the classical second *r*-process peak. It has only a very minor (a few percent) contribution from the *s* process because the unstable isotope that precedes it on the *s*-process path, ¹²⁸I, has a half life of 25 min only and decays faster than the typical time required for capturing a neutron. These three *r*-process isotopes have most likely the same *r*-process origin (as indicated by elemental abundance observed in halo stars, [5]). They can be studied individually or together to provide evidence on the history of the material that made up the Solar System [6] and to set constraints on the *r*-process astrophysical site and its nuclear input, which are both extremely uncertain [7–10]. In particular, Côté et al. [8] (hereafter Paper I) constrained the last r-process source to have contributed to the solar material by comparing the ¹²⁹I/²⁴⁷Cm ratio observed in primitive meteorites to nucleosynthesis calculations based on neutron star (NS-NS) merger, black hole-neutron star (NS-BH) merger, and magneto-rotational supernova simulations. Here, we extend that study to ²⁴⁴Pu, to investigate if it is possible to find an explanation for the presence of this SLR isotope in the ESS compatible with the explanation for the presence of the other SLR isotopes heavier than iron, also well known to have been present in the ESS.

Table 1 summarises the main properties and information available on the four isotopic ratios under consideration here: ¹²⁹I/¹²⁷I, ²⁴⁴Pu/²³⁸U, ²⁴⁷Cm/²³⁵U, and ¹²⁹I/²⁴⁷Cm. We only analyse isotopic ratios because the most direct evidence that comes from the analysis of meteoritic material on ESS values is not absolute abundances, but abundance values relative to each other. Absolute abundances suffer from many uncertainties, e.g., chemical separation in the nebula, in the meteorite parent body, and/or during chemical analysis, as well as dilution from the original stellar source. The ratios of interest are those of each estimated SLR abundance relative to a long-lived or a stable isotope. These ratios are directly measured in primitive meteorites and their components (the first three rows of Table 1), or derived from the ratios directly measured (last row), as in the case of the ¹²⁹I/²⁴⁷Cm ratio. This last ratio provides us with a further observational constraint because ¹²⁹I and ²⁴⁷Cm have very similar half lives [11]¹. This allowed to remove several theoretical uncertainties in Paper I, providing a direct window into the astrophysical conditions of the r-process site that produced the ¹²⁹I and ²⁴⁷Cm in the ESS. Note that, instead, it is not possible to extract any further meaningful constraints from the ¹²⁹I/²⁴⁴Pu and ²⁴⁷Cm/²⁴⁴Pu ratios because their half lives are very different from each other [11].

Table 1. Properties of the three ratios that involve SLR nuclei of *r*-process origin that were present in the ESS: the mean lives of the isotopes at numerator, at denominator, and of their ratio (τ_{num} , τ_{den} , and $\tau_{ratio} = \tau_{num} \times \tau_{den}/(\tau_{num} - \tau_{den})$, respectively, all in Myr), and the ESS values (at 2σ , from [1]). We also show, in the last column, the three values of the *K* factor that affect each of the ratios when predicted by the GCE model. This factor accounts for the star formation history and efficiency, the star-to-gas mass ratio, and the galactic outflows (Section 3). The uncertainties on these quantities result in a minimum (K_{min}), a best-fit (K_{best}), and a maximum (K_{max}) value of each ratio.

Ratio	$ au_{ m num}$	$ au_{ m den}$	$ au_{ m ratio}$	ESS Ratio	K _{min} , K _{best} , K _{max}
$^{129}\mathrm{I}/^{127}\mathrm{I}$	22.6	stable	22.6	$(1.28\pm 0.03) imes 10^{-4}$	1.6, 2.3, 5.7
²⁴⁴ Pu/ ²³⁸ U	115	6447	117	$(7\pm2) imes10^{-3}$	1.5, 1.9, 4.1
²⁴⁷ Cm/ ²³⁵ U	22.5	1016	23.0	$(5.6 \pm 0.3) imes 10^{-5}$	1.1, 1.2, 1.8 ^b
¹²⁹ I/ ²⁴⁷ Cm	22.6	22.5	270 ^a (100–3000)	438 ± 184	1, 1, 1

^{*a*} Values taken from the asymmetric τ_{ratio} distribution shown in Figure S4 of Paper I. The first value is roughly the peak of the distribution, and the values in parenthesis represent most of its total range. ^{*b*} Values corrected relative to those reported in Paper I.

Out of the four ratios reported in Table 1, 244 Pu/ 238 U has not been considered yet within a global analysis of origin of the SLR nuclei heavier than iron in the ESS. This is for two main reasons: first, its half life of 80 Myr is very different from that of the other two isotopes of roughly 15 Myr, therefore, the modelling of its abundance in the interstellar medium (ISM) is likely to present a different behaviour (see discussion in Section 3). Second, its ESS abundance is less certain than those of the other two isotopes. The ESS $^{129}I/^{127}I$ ratio has an uncertainty of roughly 2% at 2σ and many studies agree on its value, suggesting that systematic uncertainties are not significant [12]. The 247 Cm/ 235 U was established with an uncertainty of roughly 6% at 2σ thanks to the discovery of the special meteoritic inclusion, named Curious Marie, rich in U [13]. More data on different samples is still needed to completely establish this value.

In the case of the ESS 244 Pu abundance (i.e., the 244 Pu/ 238 U ratio), instead, not only is the uncertainty for the value reported in Table 1 roughly 30%, but also there are potential systematic uncertainties in the determination of the ESS value. The ESS ²⁴⁴Pu abundance can be estimated by xenon isotope studies of meteorites, since ¹²⁹Xe and the heavy ^{131–136}Xe are stable isotopes produced by the spontaneous fission of ²⁴⁴Pu. Moreover, solids are extremely poor in noble gases and the radiogenic and fissiogenic xenon signatures may become significant over time and, hence, can be quantified at high precision. Studies have been focusing on gas-poor meteoritic materials: mineral separates [14]; CAIs [15,16]; differentiated meteorites with simple cooling histories, such as angrites [17]) and eucrites [18]; and high-metamorphicgrade ordinary chondrites [19]. Currently, there are two "best estimates" of ESS using different approaches. Lugmair and Marti [17] normalized ²⁴⁴Pu to ¹⁵⁰Nd, an *r*-process-only isotope of Nd, because they found an achondrite (Angra dos Reis) where they could prove that the geochemical analogue of Pu is Nd, and potential modification of the Pu/Nd ratio with respect to the Solar System abundances can be ruled out. They reported 244 Pu/ 238 U ratios $\simeq 0.0043$ at the adjusted time of Solar-System formation [20]. The value reported in Table 1 (0.007) is a different estimate by [19], who used a different approach. As the fissiogenic signature is dominated by ²⁴⁴Pu-derived xenon in meteorites, they irradiated an exceptionally gas-poor ordinary chondrite (St Severin) with thermal neutrons to induce the fission of ²³⁵U and derived the 244 Pu/ 238 U ratio from the component analysis of xenon isotope measurements alone. This value is almost twice as high as the value provided by the Angra dos Reis study, and it is in better agreement with the more recent analysis of Xe in ancient terrestrial zircons from Western Australia [21]. In summary, the major challenge is to find a meteorite sample that is

representative of the Solar System, and for which geochemical processes that could potentially modify the relative abundances of Pu to U or rare earth elements with respect to the chondritic composition is well-understood, and the effect can be corrected for. Here, we will consider for the ESS ²⁴⁴Pu/²³⁸U ratio the value reported in Table 1. If the "true" value was eventually found to be lower, for example, by a factor of two, all the times calculated and reported in our analysis below would have to be increased by 80 Myr.

The aim of this paper is to investigate possible self-consistent solutions for the origin of the abundances of all the SLR nuclei heavier than iron observed to have been present in the ESS, including ²⁴⁴Pu. These observed abundances are represented by the four *r*-process ratios reported in Table 1, as well as the SLR isotopes produced by *slow* neutron captures (the *s* process, specifically ¹⁰⁷Pd, ¹³⁵Cs, and ¹⁸²Hf, as discussed in [22]). We start by discussing predictions from state-of-the-art models of the *r* process for the three SLR nuclei of interest and their reference isotopes (Section 2). Then, in Section 3, we consider the temporal evolution of the ²⁴⁴Pu/²³⁸U ratio in the ISM and discuss if there are solutions for its ESS value that are consistent with the abundances of the other SLR nuclei heavier than iron. Finally, in Section 4, we present our summary, conclusions, and suggestions for future work.

2. Nucleosynthesis Calculations

We consider the large set of *r*-process abundances published with Paper I and calculated with the nuclear network code WINNET² [23,24] and the nucleosynthesis network **PRISM**³ [25,26]. All the abundances reported and used in this work, are taken at 1 Myr after the nucleosynthetic event, i.e., they are not decayed completely, given that we are interested in SLR nuclei.

Table 2 lists all the WINNET models considered here and the relationship between the labels used in Paper I and the shorter labels used here. The sites and the nuclear physics sets, with all their relevant references, are described in detail in Paper I and Ref. [27]. Here, we remind briefly that the nomenclature of the nuclear input is as follows: [D,J,Jm] denotes the mass model (D for Duflo Zuker, J for JINA reaclib, Jm for JINA with Marketin theoretical β decays). The "h" indicates that the nuclear heating subroutine was turned on [28]), modifying the temperature evolution of the trajectory. Finally, [f1,f2,f4] represent three different fission fragment models. There are, in total, 3 (top)×3 (bottom) nuclear labels, i.e., nine sets of nuclear inputs (right side of the table), and seven astrophysical sites (left side of the table), therefore, a total of 63 WINNET models. The tabulated abundances of the six isotopes of interest here (together with the Eu isotopes and ²³²Th for future reference) can be found in Supplementary Table S1.

Site Label	Site Label (Paper I)	Mass Ejected (M_{\odot})	Nuclear Label	Nuclear Label (Paper I)
R1010	NS-NS merger dyn. ejecta (R)	$7.64 imes 10^{-3}$	Dhf	DZ10
R1450	NS-BH merger dyn. ejecta (R)	$2.38 imes 10^{-2}$	Jhf	FRDM
Bs125	NS-NS merger dyn. ejecta (B)	$5.50 imes 10^{-4}$	Jmhf	FRDM(D3C*)
FMdef	NS-NS merger disk ejecta 1	$1.70 imes 10^{-3}$	1	Panov
FMs6	NS-NS merger disk ejecta 2	$1.27 imes 10^{-3}$	2	K & T
FMv0.10	NS-NS merger disk ejecta 3	$4.06 imes 10^{-3}$	4	ABLA07
Wmhd	MR SN	$6.72 imes 10^{-3}$		

Table 2. The correspondence of the astrophysical site and nuclear input labels are used here to indicate the WINNET models and those used in Paper I, where a full description of each site and nuclear model and relevant references can also be found. The total mass ejected by each site is also indicated.

In the case of the PRISM models, the nomenclature is identical to that used in Paper I (Table S3), and references therein. In this case, four sites are considered (the dynamical ejecta of two NS–NS mergers and two NS–BH models), and combined with ten different mass models, of which four are also investigated using alternative β decays (the "Mkt" label, here, corresponding to the "D3C*" label in Paper I). The total is, therefore, $4 \times 14 = 56$ PRISM models. The tabulated ratios of interest here can be found in Supplementary Table S2.

The four ratios of interest from all the models are plotted in Figure 1 and 2. As expected, ratios of isotopes of similar mass (Figure 2) are much less dependent on the model than the ¹²⁹I/²⁴⁷Cm ratio (Figure 1). Variations in those three ratios are typically of factors ~2.5 to 3 in the WINNET models. Additionally found by some of these models is the ¹²⁹I/¹²⁷I ratio of 1.35 derived from the *r*-process abundance of the stable ¹²⁹Xe in the Solar System⁴. When considering the PRISM models, which explored a larger set of nuclear inputs, variations are somewhat larger, especially in the case of ²⁴⁷Cm/²³⁵U (up to a factor of 10).

All the models show variations in the ¹²⁹I/²⁴⁷Cm ratio of up to three orders of magnitudes (Figure 1, corresponding to Figure S2 of Paper I, but with the PRISM models also included). Of the WINNET models, 13 of them (the nine FMdef models, the three FMs6 Jmhf models, and the FMs6 Jhf4 model) could match the observed ¹²⁹I/²⁴⁷Cm in the ESS. The PRISM models all represent dynamical ejecta and, therefore, provide similar results to the corresponding WINNET models (Bs125, R1010, R1450). As noted above, the PRISM models explore a larger set of nuclear inputs and only one out of those 14 choices (TF_Mkt) provides a solution for the ¹²⁹I/²⁴⁷Cm ratio in all the four sites.

A quick estimate indicates that self-consistent values of the time elapsed from the last *r*-process event (Section 3.1) would result from models with similar values of the ¹²⁹I/¹²⁷I and ²⁴⁷Cm/²³⁵U ratios. This is because both the ESS value and the *K* values for ¹²⁹I/¹²⁷I are roughly twice those of ²⁴⁷Cm/²³⁵U. Therefore, the two differences cancel each other out in the calculation of the ISM ratio needed to derive the time interval of the decay by comparison to the ESS ratio⁵. While there are no models with the same values of the ¹²⁹I/¹²⁷I and ²⁴⁷Cm/²³⁵U ratio, when we consider the uncertainties of the τ and ESS values, many solutions can be found for a much larger range of relative ratios, as shown in Section 3.1. This is because the time interval of the decay is a function of the natural logarithm of the abundance ratio; therefore, variations in the relative ratios up to a factor of 5 (or even 10) result in a difference, by subtraction, between the time intervals of 1.6 (2.3), which correspond to a percent variation

by 30% (50%) only, i.e., well within the uncertainties. For 244 Pu/ 238 U, instead, it is more difficult to make a quick estimate because of the very different τ . In the next section, we evaluate quantitatively, using the WINNET set, the values of the time elapsed between production and incorporation into the first solids in the ESS to verify which models can match the three constraints simultaneously.

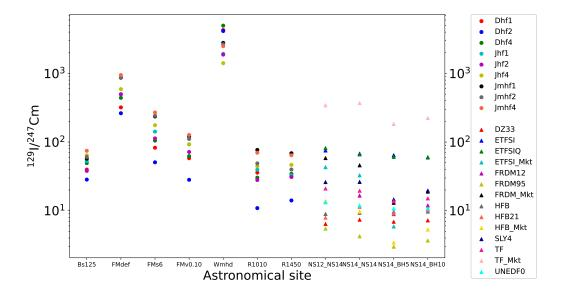


Figure 1. Ratios of the 129 I/ 247 Cm isotopic ratio from all the WINNET (circles) and PRISM (triangles) models, with color as indicated in the box on the right side. The detailed label description can be found in Table 2 and in Paper I. Note that the scale is logarithmic.

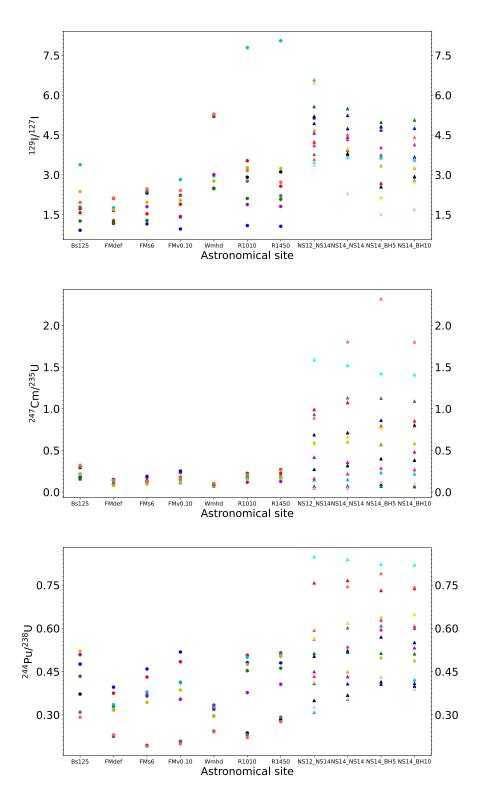


Figure 2. Ratios of the abundances of the three SLR of interest to their stable or long-lived isotopes from all the WINNET (circles) and PRISM (triangles) models, with colors as in Figure 1. Note that, differently to Figure 1, all the scales here are linear.

3. Galactic Evolution and Origin of the SLRs in the ESS

When considering the ESS data, we need to process the stellar abundances for their recycling within the ISM material from which the Sun formed. Such recycling implies a certain time delay, which is crucial to consider when analysing radioactive isotopes that decay within a given timescale. Côté et al. [29,30] and Yagüe López et al. [11] provided a methodology and tools to address the evolution in SLR nuclei in the ISM of the Galaxy, and we base our analysis on such works.

First, we need to take into account the uncertainties related to galactic chemical evolution (GCE) itself over the whole lifetime of the Galaxy. These result in a factor K, by which any ratio predicted by nucleosynthesis calculations involving a stable or long-lived reference isotope needs to be multiplied. This factor takes into account the history of the Galaxy and how it influences the evolution, and therefore the abundance, at the galactic time of the formation of the Sun, of the stable or long-lived isotope that is used as reference for the ESS ratio. The values of K we calculated from the full GCE models [29] are reported in Table 1 for the three isotopic ratios considered here. Three values are provided: the middle value is the best-fit case and the other two reflect the GCE uncertainties, which provide a minimum and maximum value of the SLR to stable or long-lived isotope ratios. Summarizing Table 1 of [29], the GCE parameters that mostly affect the value of K are those related to the first and second infall episodes (A_1 and A_2) and the star formation efficiency (f_{star}). The observational constraints whose uncertainties affect K the most are the current inflow rate and mass of gas. Due to the feedback between all these quantities, there is not a simple relation with the value of K. For example, the K_{max} values are found for the highest values of A_2 , f_{star} , and inflow rate, together with the lowest values of A_1 and mass of gas. The reasons for this behaviour are explained in detail in [29].

We found that, if the reference isotope is stable, as in the case of 127 I, the best-fit value of *K* is 2.3. When the reference isotope is unstable and long-lived (such as 235,238 U), the value of *K* decreases with the half life of the nucleus because the abundance is affected by a shorter time scale within the full history of the Galaxy. For example, in the case of 235 U, with a half life of ~ 1 Gyr, i.e., roughly ten times shorter than the age of the Galaxy, the *K* factor decreases by roughly a factor of two. In the case of 129 I/²⁴⁷Cm, there are no values of *K* to be applied (in other words, *K* is always equal to 1) because these two isotopes are both short-lived and insensitive to the past history of our Galaxy. This is one the several advantages of using such a ratio, as discussed in detail in Paper I.

The other potential problem is that injection of SLR nuclei into the ISM by the stellar objects that produce them is not continuous, because stellar ejection events happen in correspondence to very specific discrete events, e.g., supernova explosions or neutron-star mergers. For stable nuclei, this effect is not significant because their ESS abundances are primarily defined by the total number of events that enriched the pre-solar nebula, rather than by the exact times at which the events occurred. However, for SLR nuclei, this effect can completely control their abundances in the ISM since they freely decay between events. One way to account for this is to consider the average of the interval δ between additions to a given parcel of ISM gas from events of a given type, and compare it to the mean-life τ of the SLR nuclei produced by this type of events. Therefore, the τ/δ ratio is the crucial parameter to consider, or equivalently τ/γ , where γ is the time interval between the births of the event progenitors⁶. We do not know a priori the value of τ/γ for any SLRs and their sources because it depends on uncertain effects such as diffusive transport in the ISM, supernova energetic in carrying material in the ISM, spatial distribution of the events, and distance of the events from the pre-solar ISM parcel of gas (see, e.g., [31] and Wehmeyer et al., in prep). Our approach has therefore been to first develop a general framework and then test its implications and derive its predictions for different values of τ/γ .

Côté et al. [30] found that, if $\tau/\gamma > 2$ where γ is the time interval between the births of the event progenitors, then we can treat the injection of SLR from such an event as continuous (hereafter Regime I). We just need to add an uncertainty resulting from the statistical spread of the SLR abundance. If, instead, $\tau/\gamma < 0.3$, the most likely scenario is that the ESS abundance of the given SLR came from one last event only, without any memory of the previous events (hereafter Regime III). For values of τ/γ in-between 0.3 and 2, the SLR abundance carries the memory of a few events (hereafter Regime II). Finally, we note that considering SLR ratios such as the ¹²⁹I/²⁴⁷Cm ratio in the last row of Table 1 significantly reduces the uncertainties resulting from the discrete nature of stellar ejections, especially for cases when the half lives are comparable, as discussed in general in Ref. [11], and in detail for the *r*-process SLR in Paper I.

In the following, we use the WINNET abundances to derive more information on the early Solar System and the history of presolar matter from the three *r*-process isotopes considered here in different possible scenarios. We remind that the main difference between ¹²⁹I and ²⁴⁷Cm, on the one hand, and ²⁴⁴Pu, on the other hand, is that the half life of the latter is roughly five times longer than those of the former two. Therefore, the τ/γ criterion needs to be applied differently, even if all the three isotopes are exclusively produced by *r*-process events.

3.1. One (Regime III) or Few (Regime II) Events and Time Elapsed from Last Event

In the case of the two *r*-process SLR ¹²⁹I and ²⁴⁷Cm, as discussed and presented in detail in Paper I, we can justify statistically the assumption that their abundances in the ESS originated from one last event only, (Regime III), which occurred roughly 100-200 Myr before the formation of the first solids in the Solar System. The criterion $\tau/\gamma < 0.3$ under which Regime III is valid also for ²⁴⁴Pu is that γ , or equivalently δ in the equation, is greater than 345 Myr. Therefore, possible solutions for this scenario are those for which δ is around or larger than this value. To evaluate the ISM ²⁴⁴Pu/²³⁸U ratio under the assumption that ¹²⁹I, ²⁴⁷Cm, and ²⁴⁴Pu in the ESS originated from one event, we then use Eq. S2 of Paper I, as performed in that paper for ¹²⁹I/¹²⁷I and ²⁴⁷Cm/²³⁵U, and the values of *K* reported in Table 1. Some examples of the calculation of the time from the last event are shown in Figure 3. There, self-consistent solutions are represented by the overlapping areas of the three different colored bands, each representing one of the three SLR isotopes and their uncertainties. The trend with the δ of the time elapsed calculated using ²⁴⁴Pu is steeper than those calculated using the other two isotopes. This is due to its much longer τ value and the fact that the time elapsed is a linear function of τ .

Figure 3 also shows some examples of possible solutions for Regime II, which corresponds to $0.3 < \tau/\delta < 2$, i.e., $\delta = 68^7$ - 345 Myr. In this case, ²⁴⁴Pu originated from a few discrete events and the lower the value of δ , the larger the number of events. The last event would have contributed only a fraction, $1 - e^{(-\delta/\tau)}$ (assuming a constant production factor), of the ESS abundance of ²⁴⁴Pu. Therefore, at the lower limit of Regime II, $\delta = 68$ Myr, the last event contributed 45% of the ESS abundance of ²⁴⁴Pu.

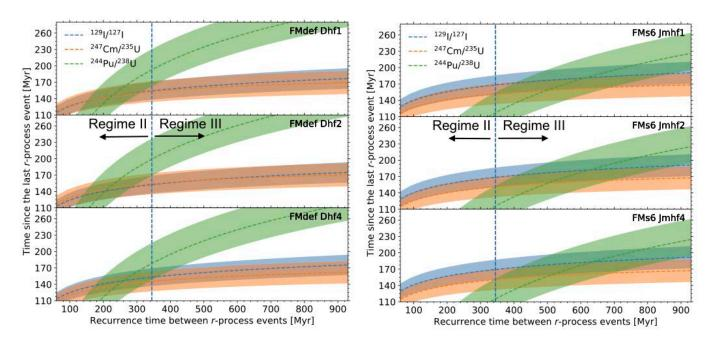


Figure 3. Examples of solutions obtained using the WINNET set of yields and K_{best} for the time elapsed from the last *r*-process event to the formation of the first solids in the ESS that are consistent for all the isotopic ratios of Table 1, except for the right top and middle panels, which correspond to ¹²⁹I/²⁴⁷Cm ratios just outside the required range. The colored dashed lines show the time elapsed as function of the free parameter δ derived from each ratio (labels in the top left corner). The dashed blue vertical line represent the δ value 345 Myr for which $\tau_{244}/\delta = 0.3$, which marks the border between Regimes II and III. Uncertainty bands are a composition of the error distributions around the τ and the ESS ratio for each isotope. They are calculated using a Monte-Carlo sampling of such error distributions (using the 1 σ values and normal distributions, as required). The plotted uncertainty bands are the 2 σ uncertainty of the Monte-Carlo runs. (Note that these areas are smaller than those shown in Figure S2 of Paper I because there all the different values of *K* where included in the bands.)

Overall, the WINNET set comprises 63 sets of models, and the GCE model provides three values of *K* for a total of 189 possibilities. For the first three ratios of Table 1, we found that 92% of the models can provide overlapping solutions: 62 of those with K_{\min} , 60 of those with K_{best} , and 52 of those with K_{max} . Therefore, solutions are common, partly thanks to the degree of freedom provided by the relatively free parameter δ . Times of the last event are in the range 100-200 Myr as derived in Paper I, this is expected given that the analysis presented here is just an extension of that presented there, to check if the ²⁴⁴Pu/²³⁸U ratio could also be explained. A new result is that these elapsed times are lower in Regime II than in Regime III, due to the steeper trend with δ of those calculated using ²⁴⁴Pu.

If we include the requirement that the ¹²⁹I/²⁴⁷Cm ratio should be between 254 and 622⁸, the number of solutions becomes much more restricted. In fact, the ¹²⁹I/²⁴⁷Cm ratio is a much more stringent constraint because the two isotopes are very far apart in mass and therefore located in very different regions of the nuclide chart. Such relative abundances are more sensitive to the general features of the process and its astrophysical site (such as the amount of free neutrons) as well as the uncertainties in the nuclear model, than the ratios of isotopes that are closer to each other in mass (see Figure 2). As shown in Figure S2 of Paper I, the simulations that produce the best matches to the observations are those dominated by moderately neutron-rich ejecta (in the specific case of the WINNET models, these correspond to the nine FMdef and the three FMs6 Jmhf models).

Out of these models, we find that six out of the nine FMdef models (the three Dhf plus the three Jhf cases) and one of the FMs6 model (Jmhf4) can also account for ²⁴⁴Pu/²³⁸U when using either of the three values of *K*, for 21 solutions in total. The main difference between using K_{min} and K_{best} versus using K_{max} is that the former two values provide solutions for δ values typical of Regime III, while the latter corresponds to solutions within Regime II. (The FMs6 Jmhf1 and Jmhf2 cases produce ¹²⁹I/²⁴⁷Cm ratios of 236 and 242, respectively, just outside the required range). In summary, more than half (21) of all the 36 possible models that match the ¹²⁹I/²⁴⁷Cm (12 models × 3 values of *K* = 36) provide a global solution for all the four isotopic ratios.

Finally, we note that, if the ESS 244 Pu/ 238 U ratio was lower than the value used here, the green shaded area in Figure 3 would shift upwards, for example, by 80 Myr if the ESS ratio was twice as low, due to a longer decay time needed to match the lower ESS value. This would remove most of the Regime III solutions and shift the Regime II solutions to lower values of δ .

3.2. Steady-State Equilibrium (Regime I) and Isolation Time

In Regime I, τ/δ is > 2, corresponding to $\delta < 57.5$ Myr, and ²⁴⁴Pu evolves in steadystate equilibrium. In this case, ¹²⁹I and ²⁴⁷Cm would be in Regime II; the time elapsed from the last event would decrease with δ (as discussed in Section 3.1), and reach roughly 80-130 Myr. The steady-state regime for ¹²⁹I and ²⁴⁷Cm would require, instead, roughly $\delta < 11$ Myr (for this value of δ , at the limit of Regime II, the last event contributed roughly 40% of their ESS abundances). This can be excluded with reasonable confidence because it is the typical value obtained for core-collapse supernovae, which are much more frequent than the currently accepted *r*-process sources.

If ²⁴⁴Pu was in steady-state equilibrium, then we can use Equation (11) of [1] (where K = k + 1) and consider the productions ratios from the *r*-process models as a continuous wave of enrichment. In this case, the time interval needed to decay the ISM ratio to its corresponding ESS ratio is an isolation time rather than a time from the last event. This time interval can then be compared to the isolation time obtained from the *s*-process isotopes, ¹⁰⁷Pd, ¹³⁵Cs, and ¹⁸²Hf, under the assumption of same regime, i.e., $\delta < 5 - 6$ Myr for the *s*-process events in the Galaxy, which correspond to asymptotic giant branch (AGB) stars of initial mass $\simeq 2 - 4$ M_{\odot} [22]. For the three values of *K* to be used when studying SLR/stable isotope ratios (i.e., 1.6, 2.3, 5.7, as reported in Table 1 for ¹²⁹I/¹²⁷I), the isolation times reported by [22] for the *s*-process SLR isotopes are 9-12, 10-16, and 18-26 Myr, respectively. We also need to consider the statistical uncertainty due to stochasticity and discussed in [30]. We can use here the uncertainties reported in Table 3 of [30], for the specific case $\tau/\gamma = 3.16$ and $\gamma=31.6$ Myr, which are close to the maximum uncertainty that would correspond to the case of ²⁴Pu in this regime. The error is almost symmetric and corresponds to variations in the ISM ratio of +1.16 and -0.84. These translates into error bars to be applied to each isolation time of +17 and -19 Myr.

In the case of K_{max} , no solutions are present because all the isolation times derived from ²⁴⁴Pu are in the range 61-213 Myr, much higher than the range derived for the *s*-process SLR nuclei of 18-26 Myr. This is controlled by the large value of K_{max} combined with the long half life of ²⁴⁴Pu. In the case of K_{min} and K_{best} , instead, there are 18 and 14 solutions possible, respectively, which have an overlap with the ranges of isolation time derived from the *s*-process SLR nuclei. These solutions are all obtained from the models that produce ²⁴⁴Pu/²³⁸U abundance ratios in the range 0.19–0.34. As shown in Figure 2, these correspond mostly to the WINNET models run with the Jmhf nuclear inputs (out of the total 32 solutions, 23, , i.e., 72%, are Jmhf solutions) and the six NS–NS merger PRISM models with SLY4, TF_Mkt, and UNEDF0. For the other nuclear input choices, instead, only specific astrophysical sites results in ²⁴⁴Pu/²³⁸U abundance ratios in the ratios in the required range.

Out of the 12 models that match the three ratios that involve ¹²⁹I and ²⁴⁷Cm, seven of them also provide solutions for the isolation time from ²⁴⁴Pu/²³⁸U compatible with the *s*-process

SLR isotopes. However, as mentioned above for the value of δ considered here, these two SLR isotopes may have more than one event contributing to their ESS abundances; therefore, such constraints become less strong (see also [31]).

We should also consider the case where ²⁴⁴Pu is in steady-state, but the *s*-process SLRs came from one last event, which requires roughly $\delta > 30$ Myr for *s*-process event in the Galaxy. In this case, the last *s*-process event was identified to have occurred at 25 Myr before the formation of the first solids [22], therefore, the isolation time from ²⁴⁴Pu/²³⁸U is simply constrained to be smaller than this value. Also in this case solutions do not exist with K_{max} , while there are 13 and 7 more solutions for K_{min} and K_{best} , respectively. Most of these solutions overlap as they correspond to the same *r*-process models but the different value of *K*, therefore, they correspond to the same range of ²⁴⁴Pu/²³⁸U abundance ratios and nuclear models as reported above. The isolation time from ²⁴⁴Pu in this case can vary more more freely and there are a few models that given the uncertainties provide values down to zero, which is not a useful constraint. Finally, we note that if the *s*-process SLRs originated from a few events (i.e., $5 - 6 < \delta < 30$ Myr), then the time from the last event would increase and a few more models could produce an isolation time lower than this value. A more detailed statistical analysis would be needed in this case.

Finally, we note that if the ESS value of the 244 Pu/ 238 U ratio was twice as high as the value considered here, we would need to add +80 Myr to every isolation time, which would make it impossible to find a solution consistent with the origin of the *s*-process SLR isotopes.

4. Summary and Conclusions

We presented and analysed the relative production of the short-lived and long-lived *r*-process isotopes ¹²⁹I, ²³⁵U, ²³⁸U, ²⁴⁴Pu, and ²⁴⁷Cm and the stable ¹²⁷I in a large set of 119 *r*-process models from two different sets calculated with the WINNET and PRISM frameworks. We then investigated if it is possible to find solutions for the origin of the ESS abundance of ²⁴⁴Pu that provide production at the source and time intervals (either from the last event or from the time of the isolation, depending on the τ/δ regime) compatible to those of the other *r*-process and *s*-process SLR isotopes. A summary of the different possibilities, solutions, and derived time intervals are shown in Table 3. In brief:

Table 3. Summary of the different regimes combinations for the different SLRs, their corresponding δ values in Myr (δ_r and δ_s , for the *r*- and *s*-process events, respectively), *r*-process model solutions, and elapsed time ($t_{e,r}$ and $t_{e,s}$, for the last *r*- and *s*-process event, respectively) or isolation time (t_i) in Myr. Notes: ^{*a*}For all the four ratios in Table 1: 6 = FMdef(3xDhf,3xJhf) + FMs6Jmhf4, all valid for each of the three values of *K*. We did not check the PRISM models for these regimes. ^{*b*} Of which 23 have Jmhf nuclear input. ^{*c*}The two NS–NS merger models with the three nuclear inputs: SLY4, TF_Mkt, and UNEDF0.

Regime	δ (Myr)	Solutions	Times (Myr)
III for ¹²⁹ I, ²⁴⁷ Cm, and ²⁴⁴ Pu III for ¹²⁹ I and ²⁴⁷ Cm and II for ²⁴⁴ Pu	$\delta_r > 345$ $68 < \delta_r < 345$	7 WINNET ^a	$t_{\mathrm{e},r}\simeq 100200$
II for ¹²⁹ I and ²⁴⁷ Cm and I for ²⁴⁴ Pu, ¹⁰⁷ Pd, and ¹⁸² Hf OR III for ¹⁰⁷ Pd and ¹⁸² Hf	$11 < \delta_r < 68, \delta_s < 5$ $11 < \delta_r < 68, \delta_s > 30$	32 WINNET ^b , 6 PRISM ^c , 0 for K _{max} 20 more than above	$t_{e,r} \simeq 80-130, t_i \simeq 9-16$ $t_{e,s} \simeq 25, t_i > 0$

1. In Section 3.1 (top section of Table 3), we considered Regimes II and III for ²⁴⁴Pu, corresponding to $\delta > 68$ Myr and Regime III for ¹²⁹I and ²⁴⁷Cm. More than half of the WINNET models that were already shown to reproduce the three ratios that involve ¹²⁹I and ²⁴⁷Cm in Paper I, also provide a self-consistent solution for ²⁴⁴Pu. These models all correspond to the NS–NS merger disk cases dominated by moderately neutron-rich ejecta.

2. In Section 3.2 (bottom section of Table 3), we considered Regime I for ²⁴⁴Pu, i.e., $\delta < 68$ Myr, where this SLR reaches a steady-state value in the ISM. It is also possible to find a significant number of *r*-process models (mostly corresponding to the Jmhf nuclear input) that provide solutions for the ESS ²⁴⁴Pu abundance compatible to those of the SLR isotopes produced also by the *s* process: ¹⁰⁷Pd and ¹⁸²Hf (and the current ESS upper limit of ¹³⁵Cs). However, no solutions exist in Regime I for ²⁴⁴Pu if the ESS value of ²⁴⁴Pu was twice as high as the value used here or if the Milky Way model was represented by K_{max} .

We cannot determine if the solution to the origin of ²⁴⁴Pu in the ESS is 1. or 2. above, and which implications on the timescales are valid, since we still do not know how far material from *r*-process sources can travel, and, therefore, how many parcels of the ISM are affected by each of these events and the value of δ . Although we note that recent hydrodynamical models aimed at calculating how far material travels after being ejected by a hypernova predict relatively short distances [32], which would support large δ values for the r-process events. In any case, we have established that within Point 1., WINNET solutions within the NS–NS disk ejecta favour the Dhf and Jhf nuclear models. Within Point 2., all solutions exclude the case of a Milky Way Galaxy with K_{max} , therefore restricting the isolation time to 9-16 Myr (if ¹⁰⁷Pd and ¹⁸²Hf are also in Regime I), still supporting the hypothesis that the Sun was born in a massive, long-living molecular cloud. We can also conclude that a much lower value of the ²⁴⁴Pu/²³⁸U ratio in the ESS than that reported in Table 1 would be impossible to reconcile within Regime I, and would therefore support Regimes II and III. New, future experiments and analysis are needed to confirm the ESS ²⁴⁴Pu/²³⁸U ratio.

Supplementary Materials: The following supporting information can be downloaded at: https://www.mdpi.com/article/10.3390/universe1010000/s1, Table S1: WINNET-abundances.txt; Table S1: PRISM-ratios.txt

Author Contributions: All mentioned in this part, please add the authors have contributed to the conceptualization, methodology, software, validation, formal analysis, and investigation. The original draft was prepared by M.L. and Marco Pignatari are the same, please indicate them with Figure 1 contributed by B.S., and Figure 2 by A.Y.L., A.Y.L., B.S., B.C., M. Pető, N.V., B.W., and M. Pignatari contributed to the methodology, as well as the review and editing of the paper. M.L. contributed to the supervision, project administration, and funding acquisition for the project. All authors have read and agreed to the published version of the manuscript.

Funding: This research was funded by ERC via CoG-2016 RADIOSTAR (Grant Agreement 724560). The work of AYL was supported by the US Department of Energy through the Los Alamos National Laboratory. Los Alamos National Laboratory is operated by Triad National Security, LLC, for the National Nuclear Security Administration of U.S. Department of Energy (Contract No. 89233218CNA000001). BC acknowledges support of the National Science Foundation (USA) under grant No. PHY-1430152 (JINA Center for the Evolution of the Elements).

Institutional Review Board Statement: Not applicable Statement and approval number, if relevant to your study. You might choose to exclude this statement if the study did not require ethical approval. Please note that the Editorial Office might ask you for further information. Please add "The study was conducted in accordance with the Declaration of Helsinki, and approved by the Institutional Review Board (or Ethics Committee) of NAME OF INSTITUTE (protocol code XXX and date of approval)." for studies involving humans. OR "The animal study protocol was approved by the Institutional Review Board (or Ethics Committee) of NAME OF INSTITUTE (protocol code XXX and date of approval)." for studies involving animals. OR "Ethical review and approval were waived for this study due to REASON (please provide a detailed justification)." OR "Not applicable" for studies not involving humans or animals... j

Informed Consent Statement: Not applicable this statement. Please add "Informed consent was obtained from all subjects involved in the study." OR "Patient consent was waived due to REASON (please provide

a detailed justification)." OR "Not applicable" for studies not involving humans. You might also choose to exclude this statement if the study did not involve humans.Written informed consent for publication must be obtained from participating patients who can be identified (including by the patients themselves). Please state "Written informed consent has been obtained from the patient(s) to publish this paper" if applicable..

Data Availability Statement: Not applicable reported results can be found, including links to publicly archived datasets analyzed or generated during the study. Please refer to suggested Data Availability Statements in section "MDPI Research Data Policies" at https://www.mdpi.com/ethics. If the study did not report any data, you might add "Not applicable" here..

Acknowledgments: We thank Marius Eichler, Almudena Arcones, and Thomas Raucher for providing us with the WINNET models and their results of *r*-process nucleosynthesis. We thank Matthew Mumpower, Trevor Spouse, and Rebecca Surman for their contributions to the PRISM models. We also thank Jamie Gilmour for discussion on the ESS data. MP acknowledges support of NuGrid from NSF grant PHY-1430152 (JINA Center for the Evolution of the Elements) and STFC (through the University of Hull's Consolidated Grant ST/R000840/1), and access to VIPER, the University of Hull High Performance Computing Facility. MP acknowledges the support from the "Lendület-2014" Programme of the Hungarian Academy of Sciences (Hungary). We thank the ChETEC COST Action (CA16117), supported by COST (European Cooperation in Science and Technology), and the ChETEC-INFRA project funded from the European Union's Horizon 2020 research and innovation programme (grant agreement No 101008324), and the IReNA network supported by NSF AccelNet.

Conflicts of Interest: The authors declare no conflict of interest. The funders had no role in the design of the study; in the collection, analyses, or interpretation of data; in the writing of the manuscript, or in the decision to publish the results.

Abbreviations

The following abbreviations are used in this manuscript:

ESS	early Solar System
GCE	galactic chemical evolution
ISM	interstellar medium
NSM	neutron star merger
<i>r</i> process	rapid neutron-capture process
s process	<i>slow</i> neutron-capture process
SLR	short-lived radioactive

Notes

- ¹ The mean-life τ_{ratio} of the ¹²⁹I/²⁴⁷Cm ratio given in the table was obtained by Monte Carlo sampling of the uncertainties on the mean lives of the two isotopes, τ_{129} and τ_{247} , which are 5% and 6%, respectively, at 2σ (for comparison, the uncertainty for ²⁴⁴Pu is 2%) within the usual formula: $\tau_{129} \times \tau_{247}/(\tau_{129} \tau_{247})$. Using the recommended values, τ_{ratio} would be equal to 2449 Myr, however, sampling of the uncertainties produces a lower value most of the time because the uncertainties make τ_{129} and τ_{247} move away from each other, and therefore their difference, at denominator in the formula above, increases. In general, it would be extremely useful if the half lives of ¹²⁹I and ²⁴⁷Cm could be measured with higher precision than currently available. A more detailed statistical analysis should also be carried out considering that the peak value reported in the table is probably not the best statistical choice due to the exponential behaviour of the decay. In fact, although $\tau \sim 270$ Myr is the most common value, when $\tau \gtrsim 1000$ Myr abundances do not vary much anymore within the time scales, roughly < 200 Myr are of interest for the ESS (discussed in Section 3). Therefore, a more statistically significant value may be higher than the peak value reported in the table, probably around 900 Myr. For the other ratios, the values of the mean lives at numerator and denominator in the equation above are so different that τ_{ratio} is always within 2% of the τ of the short-lived isotope. A statistical analysis of the uncertainties would not affect those values, although we will analyse statistically the impact of the uncertainties on all the mean lives when we derive timescales in Section 3.
- ² https://zenodo.org/record/4446099#.YgKVxWAo-mk (accessed on 15 June 2022)
- ³ https://zenodo.org/record/4456126#.YgKV0GAo-mk (accessed on 15 June 2022)
- ⁴ This is calculated using the residual method, where the *r*-process abundance is the total solar abundance of ¹²⁹Xe minus the predicted *s*-process abundance. This method cannot be applied to ²⁴⁷Cm and ²⁴⁴Pu as these isotopes do not have one daughter stable nucleus produced exclusively by their decay.
- ⁵ When we also consider the difference due to fact that while ¹²⁷I is stable, ²³⁵U will also decay. For time intervals of the order of 100-200 Myr, this corresponds to a small effect on the ²⁴⁷Cm/²³⁵U ratio of roughly 10-20%.
- ⁶ Since $\gamma \simeq < \delta >$ (see detailed discussion in [30]) for our purposes here γ will be considered equivalent to δ .
- ⁷ This lower limit is defined such that $\tau/\delta < 0.3$ for ¹²⁹I and ²⁴⁷Cm, but it is close to the 57.5 Myr value defined by $\tau/\delta > 2$ for ²⁴⁴Pu.
- ⁸ Note that the evaluation of the ESS ratio of ¹²⁹I/²⁴⁷Cm depends on the time from the last event itself, given that its τ_{ratio} is variable due to the uncertainties in τ_{129} and τ_{247} , as discussed in Section 1. The ESS values reported in Table 1 and used here were calculated assuming a time from last event in the range 100-200 Myr and composing all the uncertainties, as discussed in detail in the supplementary material of Paper I. A more precise analysis would instead use the range of times from the last event for each model solution to derive the range of corresponding ESS ¹²⁹I/²⁴⁷Cm ratios, and find if the model matches such a specific range. However, given that, as noted above, most solutions provide times in the 100-200 Myr range, this more accurate treatment would not change our results.

References

- Lugaro, M.; Ott, U.; Kereszturi, Á. Radioactive nuclei from cosmochronology to habitability. *Progr. Part. Nucl. Phys.* 2018, 102, 1–47. https://doi.org/10.1016/j.ppnp.2018.05.002.
- Wallner, A.; Faestermann, T.; Feige, J.; Feldstein, C.; Knie, K.; Korschinek, G.; Kutschera, W.; Ofan, A.; Paul, M.; Quinto, F.; et al. Abundance of live ²⁴⁴Pu in deep-sea reservoirs on Earth points to rarity of actinide nucleosynthesis. *Nat. Commun.* 2015, 6, id.5956. https://doi.org/10.1038/ncomms6956.
- Wallner, A.; Froehlich, M.B.; Hotchkis, M.A.C.; Kinoshita, N.; Paul, M.; Martschini, M.; Pavetich, S.; Tims, S.G.; Kivel, N.; Schumann, D.; et al. ⁶⁰Fe and ²⁴⁴Pu deposited on Earth constrain the r-process yields of recent nearby supernovae. *Science* 2021, 372, 742–745. https://doi.org/10.1126/science.aax3972.
- 4. Ratzel, U.; Arlandini, C.; Käppeler, F.; Couture, A.; Wiescher, M.; Reifarth, R.; Gallino, R.; Mengoni, A.; Travaglio, C. Nucleosynthesis at the termination point of the s process. *Phys. Rev. C* **2004**, *70*, 065803. https://doi.org/10.1103/PhysRevC.70.065803.

- Cowan, J.J.; Sneden, C.; Lawler, J.E.; Aprahamian, A.; Wiescher, M.; Langanke, K.; Martínez-Pinedo, G.; Thielemann, F.K. Origin of the heaviest elements: The rapid neutron-capture process. *Rev. Mod. Phys.* 2021, 93, 015002.
- Lugaro, M.; Heger, A.; Osrin, D.; Goriely, S.; Zuber, K.; Karakas, A.I.; Gibson, B.K.; Doherty, C.L.; Lattanzio, J.C.; Ott, U. Stellar origin of the ¹⁸²Hf cosmochronometer and the presolar history of solar system matter. *Sci.* 2014, 345, 650–653. https://doi.org/10.1126/science.1253338.
- Hotokezaka, K.; Piran, T.; Paul, M. Short-lived ²⁴⁴Pu points to compact binary mergers as sites for heavy r-process nucleosynthesis. *Nat. Phys.* 2015, 11, 1042–1044. https://doi.org/10.1038/nphys3574.
- Côté, B.; Eichler, M.; Yagüe López, A.; Vassh, N.; Mumpower, M.R.; Világos, B.; Soós, B.; Arcones, A.; Sprouse, T.M.; Surman, R.; et al. ¹²⁹I and ²⁴⁷Cm in meteorites constrain the last astrophysical source of solar r-process elements. *Sci.* 2021, 371, 945–948. https://doi.org/10.1126/science.aba1111.
- 9. Wang, X.; Clark, A.M.; Ellis, J.; Ertel, A.F.; Fields, B.D.; Fry, B.J.; Liu, Z.; Miller, J.A.; Surman, R. r-Process Radioisotopes from Near-Earth Supernovae and Kilonovae. *ApJ* 2021, *923*, 219. https://doi.org/10.3847/1538-4357/ac2d90.
- Wang, X.; Clark, A.M.; Ellis, J.; Ertel, A.F.; Fields, B.D.; Fry, B.J.; Liu, Z.; Miller, J.A.; Surman, R. Future radioisotope measurements to clarify the origin of deep-ocean 244Pu. arXiv 2021, arXiv:astro-ph.HE/2112.09607.
- Yagüe López, A.; Côté, B.; Lugaro, M. Monte Carlo Investigation of the Ratios of Short-lived Radioactive Isotopes in the Interstellar Medium. *ApJ* 2021, 915, 128. https://doi.org/10.3847/1538-4357/ac02bf.
- 12. Gilmour, J.D.; Pravdivtseva, O.V.; Busfield, A.; Hohenberg, C.M. The I-Xe chronometer and the early solar system. *Meteorit. Planet. Sci.* **2006**, *41*, 19–31. https://doi.org/10.1111/j.1945-5100.2006.tb00190.x.
- 13. Tissot, F.L.H.; Dauphas, N.; Grossman, L. Origin of uranium isotope variations in early solar nebula condensates. *Sci. Adv.* **2016**, 2, e1501400.
- 14. Wasserburg, G.J.; Huneke, J.C.; Burnett, D.S. Correlation Between Fission Tracks and Fission-Type Xenon from an Extinct Radioactivity. *Phys. Rev. Letters* **1969**, *22*, 1198–1201. https://doi.org/10.1103/PhysRevLett.22.1198.
- Marti, K.; Lugmair, G.W.; Scheinin, N.B. Sm-Nd-Pu Systematics in the Early Solar System . Lunar and Planetary Science Conference, 1977, Volume 8, *Lunar and Planetary Science Conference*, p. 619. Available online: https://articles.adsabs.harvard.edu/full/1977LPI.....8..619M (accessed on 21 June 2022)
- 16. Podosek, F.A.; Lewis, R.S. ¹²⁹129I and ²⁴⁴244Pu abundances in white inclusions of the Allende meteorite. *Earth Planet. Sci. Lett.* **1972**, 15, 101–109. https://doi.org/10.1016/0012-821X(72)90048-9.
- 17. Lugmair, G.W.; Marti, K. Sm sbnd Nd sbnd Pu timepieces in the Angra dos Reis meteorite. *Earth Planet. Sci. Lett.* **1977**, *35*, 273–284. https://doi.org/10.1016/0012-821X(77)90131-5.
- 18. Shukolyukov, A.; Begemann, F. Pu-Xe dating of eucrites. Geochim. Cosmochim. Acta 1996, 60, 2453–2471.
- 19. Hudson, G.B.; Kennedy, B.M.; Podosek, F.A.; Hohenberg, C.M. The early solar system abundance of Pu-244 as inferred from the St. Severin chondrite. In *Lunar and Planetary Science Conference Proceedings*; Ryder, G., Sharpton, V.L., Eds.; publisher: Houston, Texas, USA, 1989; Volume 19, pp. 547–557.
- 20. Connelly, J.N.; Bizzarro, M.; Krot, A.N.; Nordlund, A.; Wielandt, D.; Ivanova, M.A. The Absolute Chronology and Thermal Processing of Solids in the Solar Protoplanetary Disk. *Scince* 2012, *338*, 651–655. https://doi.org/10.1126/science.1226919.
- 21. Turner, G.; Busfield, A.; Crowther, S.A.; Harrison, M.; Mojzsis, S.J.; Gilmour, J. Pu Xe, U Xe, U Pb chronology and isotope systematics of ancient zircons from Western Australia. *Earth Planet. Sci. Lett.* **2007**, *261*, 491–499. https://doi.org/10.1016/j.epsl.2007.07.014.
- 22. Trueman, T.C.L.; Côté, B.; Yagüe López, A.; den Hartogh, J.; Pignatari, M.; Soós, B.; Karakas, A.I.; Lugaro, M. Galactic Chemical Evolution of Radioactive Isotopes with an s-process Contribution. *ApJ* **2022**, *924*, 10.
- 23. Eichler, M.; Arcones, A. Detailed Abundances Based on Different Nuclear Physics for Theoretical R-Process Scenarios. 2021. Available online: https://doi.org/10.5281/zenodo.4446099. (accessed on 15 June 2022)
- 24. Winteler, C.; Käppeli, R.; Perego, A.; Arcones, A.; Vasset, N.; Nishimura, N.; Liebendörfer, M.; Thielemann, F.K. Magnetorotationally Driven Supernovae as the Origin of Early Galaxy r-process Elements? *ApJL* **2012**, *750*, L22.
- 25. Vassh, N.; Mumpower, M.R.; Sprouse, T.M.; Surman, R. r-Process Abundances in Neutron-Rich Merger Ejecta Given Different Theoretical Nuclear Physics Inputs. 2021. Available online: https://doi.org/10.5281/zenodo.4456126. (accessed on 15 June 2022)
- Mumpower, M.R.; Kawano, T.; Sprouse, T.M.; Vassh, N.; Holmbeck, E.M.; Surman, R.; Möller, P. β-delayed Fission in r-process Nucleosynthesis. *ApJ* 2018, *869*, 14.
- 27. Eichler, M.; Sayar, W.; Arcones, A.; Rauscher, T. Probing the Production of Actinides under Different r-process Conditions. *ApJ* **2019**, *879*, 47.
- 28. Freiburghaus, C.; Rosswog, S.; Thielemann, F.K. R-Process in Neutron Star Mergers. ApJL 1999, 525, L121–L124. https://doi.org/10.1086/312343
- 29. Côté, B.; Lugaro, M.; Reifarth, R.; Pignatari, M.; Világos, B.; Yagüe, A.; Gibson, B.K. Galactic Chemical Evolution of Radioactive Isotopes. *ApJ* **2019**, *878*, 156. https://doi.org/10.3847/1538-4357/ab21d1.
- Côté, B.; Yagüe, A.; Világos, B.; Lugaro, M. Stochastic Chemical Evolution of Radioactive Isotopes with a Monte Carlo Approach. *ApJ* 2019, *887*, 213. https://doi.org/10.3847/1538-4357/ab5a88.

32. Amend, B.; Zrake, J.; Hartmann, D.H. R-process Rain from Binary Neutron Star Mergers in the Galactic Halo. *arXiv* 2022, arXiv:2205.03913.