The Effect of Charge Discretization on the Electrical Field inside a Conductor

Nam H. Nguyen,¹ Quy C. Tran,² Thach A. Nguyen,³ and Trung V. Phan^{4, *}

¹Duke University, Durham, NC 27708, USA

²High School for Gifted Students, Vietnam National University, Hanoi 100000, Vietnam

³Le Hong Phong High School for the Gifted, Ho Chi Minh 700000, Vietnam

⁴Department of Molecular, Cellular, and Developmental Biology,

Yale University, New Haven, CT 06520, USA

(Dated: August 2, 2022)

Abstract

We show how the electrical field inside the conductor changes as a function of the number of charged-particles. We show that the non-vanishing electrical field is concentrated near the surface of the conductor, at a shallow depth on the same order of magnitude as the separation between charges. Our study has illustrated the effect of charge discretization on a fundamental emergent law of electrostatics.

I. INTRODUCTION

It is often stated in introductory physics textbooks that the electrical field inside a conductor should be $zero^{1-5}$, but that can only be true if the charge is a continuous distribution. Consider a simple classical model (which is used in the famous Thomson problem^6), in which the charge is made of identical point-particles and the conductor is a confined volume in space that the charged-particles can freely move around. If there is only a single charged-particle, no matter where it is, there will always be a non-vanishing electrical field inside the conductor. As the number of charged-particles increases, we approach the continuum limit, thus it can be expected that the electrical field inside the conductor will eventually disappear at electrostatic equilibrium (the state of minimum electrostatic potential energy, in which the charge-particles are concentrated on the surface⁷).

It is curious to ask how the electrical field \vec{E} gets suppressed by the number of charged-particles \mathcal{N} . This is the main question that we are going to explore in this note. For convenience and simplicity, we will only work with an even number $\mathcal{N} \equiv 2N$ and a symmetric-shaped conductor. Since how exactly charged-particles distribute on the surface of a three-dimensional spherical conductor is still an unsolved problem⁸, we will first look at the situation in two-dimensional space (2D) instead, in which the conductor is a circular area. Then we will argue about what might happen in three-dimensional space (3D).

II. TWO-DIMENSIONAL SPACE

From the Gauss's law⁹, we can calculate that the electrical field created by a charged-particle of quantized charge q at distance r is given by $|\vec{E}| = q/2\pi\epsilon_0 r$ in 2D. The lowest-energy configuration for charge distribution in a circular area has all charged-particles concentrated on the boundary and evenly separated¹⁰. We can choose a Cartesian coordinate Oxy in which the origin O is located at the center of the conductor and the x-axis is a symmetry axis, as described in Fig. 1. The angular position (with respect to the x-axis) of the charged-particles are given by $\theta_n = \pi (n - 1/2)/N$. For the total charge is Q, the individual charge should be q = Q/2N. We have the freedom to define the conductor's radius R = 1 to be the unit-length, the total charge Q = 1 to be the unit-charge and $1/2\pi\epsilon_0 = 1$ to be the unit-value of electrical field.

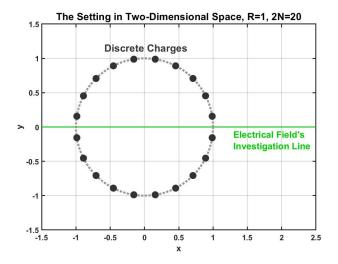


FIG. 1. The physical setting of interests in two-dimensional space, in which the electrostatic energy is minimum.

To understand what is going on inside the conductor, we can probe by investigating the electrical field along the x-axis. The electrical field created at position $x \ge 0$ can be calculated from the series summation:

$$E(x) = \frac{1}{N} \sum_{n=1}^{N} \frac{x - \cos \theta_n}{\left(x - \cos \theta_n\right)^2 + \sin^2 \theta_n} , \qquad (1)$$

where $\vec{E} = E\hat{x}$ and \hat{x} is a unit-vector pointing in the positive x-direction. This function E(x) can be numerically investigated, as shown in Fig. 2.

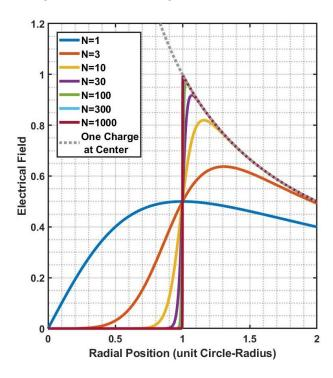


FIG. 2. The measurements of electrical field depending on how far it is from the center of the conducting circle. As Ngoes up, the electrical field inside the conductor getting more and more suppressed.

We can now make some observations. For any value N > 0, at far away $x \gg 1$ the electrical field asymptotically approach $E(x) \rightarrow 1/x$. For large value $N \gg 1$, the electrical field effectively vanish inside the conductor and only exists near the boundary. The shallow region of non-zero electrical field has a characterisitic depth λ , which can be estimated from the electrical field \vec{E} and its gradient $\nabla \vec{E}$ at the boundary:

$$\lambda \sim \frac{E(x)}{\partial_x E(x)} \Big|_{x=1} .$$
 (2)

Let's do a series expansion of Eq. (1) at around the boundary x = 1 + z:

$$E(1+z) = \frac{1}{N} \sum_{n=1}^{N} \frac{(1+z) - \cos \theta_n}{\left[(1+z) - \cos \theta_n\right]^2 + \sin^2 \theta_n}$$

$$\approx \frac{1}{N} \sum_{n=1}^{N} \left[\frac{1}{2} - \frac{1}{2} \left(1 - \frac{1}{1 - \cos \theta_n}\right) z + \mathcal{O}(z^2)\right] \quad (3)$$

$$= \frac{1}{2} - \left(\frac{1}{2} - \frac{1}{2N} \sum_{n=1}^{N} \frac{1}{1 - \cos \theta_n}\right) z + \mathcal{O}(z^2) .$$

This analytical result means that at the boundary the electrical field is always E(1) = 1/2 for any value N > 0

and the electrical field's gradient there depends on the series summation:

$$S_N \equiv \sum_{n=1}^N \frac{1}{1 - \cos \theta_n} \ . \tag{4}$$

It is known that the N-th Chebyshev polynomials of the first kind $^{11}\colon$

$$T_N(\zeta) = 2^{N-1} \prod_{n=1}^N \left(\zeta - \cos\theta_n\right) \tag{5}$$

has the property $T_N(\cos \xi) = \cos(N\xi)$. Our summation of interests S_N can then be calculated exactly from taking the limit:

$$S_N = \lim_{\zeta \to 1} \partial_{\zeta} \ln \left[T_N(\zeta) \right] = -\lim_{\xi \to 0} \frac{\frac{1}{\sin\xi} \partial_{\xi} T_N(\cos\xi)}{T_N(\cos\xi)}$$

= $-\lim_{\xi \to 0} \frac{1}{\sin\xi} \frac{\partial_{\xi} \cos(N\xi)}{\cos(N\xi)} = N^2$. (6)

We can apply this results into Eq. (3) and Eq. (2) to arrive at the estimation:

$$\lambda \sim \frac{E(1)}{\partial_z E(1+z)} = \frac{1/2}{(N-1)/2} = \frac{1}{N-1} .$$
 (7)

At large value $N \to \infty$ we obtain the inverse relationship $\lambda \sim 1/N$. This depth is about the same order of magnitude with the spacing $a \approx \pi/N$ between chargedparticles on the boundary. The physical interpretation can be explained as followed: the continuum limit breaks down when one observes the electrical field close enough to boundary of the conductor such that the discretization of charge becomes visible.

III. THREE-DIMENSIONAL SPACE

In 3D, the electrical field $|\vec{E}| = q/4\pi\epsilon_0 r^2$ is created by a charged-particle of quantized charge q at distance r, which is a consequence of the Gauss's law⁹. While the configuration with minimum electrostatic potential energy is not known in general, we can still try to estimate the depth λ by assume the charged-particles are located at the vertices of an equilateral triangular lattice, locally, as $\mathcal{N} \to \infty^{12}$. Under that assumption, the lattice spacing a is roughly $a \approx \sqrt{16\pi/\sqrt{3}\mathcal{N}}$ and the electrical field at around the boundary for displacement z in the radial direction from e.g. the midpoint of two neighbor vertices (see Fig. 3) can be approximated by:

$$E(1+z) \approx \frac{1}{2} + \frac{1}{Na^3} \left[\sum_{n=1}^{\infty} \frac{1}{(r_n/a)^3} \right] z + \mathcal{O}(z^2) , \quad (8)$$

in which r_n is the distance to the vertices of an infiniteflat equilateral triangular lattice. Note that now the unitvalue of electrical field is $1/4\pi\epsilon_0 = 1$.

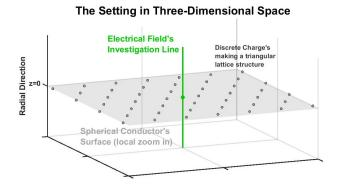


FIG. 3. The physical setting of interests in three-dimensional space, in which (locally zooming in) the discrete charges are located at vertices of a equilateral triangular lattice.

For further analysis, we need to evaluate the infiniteseries summation:

$$S = \sum_{n}^{\infty} \frac{1}{\left(r_n/a\right)^3} \,. \tag{9}$$

We can estimate the lower and upper bound of S, which is done in Appendix . Numerical calculation¹³ using the vertices inside a square flat-area of size $10^4 a \times 10^4 a$ gives $S \approx 25.7$ in Eq. (8). We notice that this value is close to 8π , off by about 2%. The depth λ can therefore be estimated:

$$\lambda \sim \frac{E(1)}{\partial_z E(1+z)\Big|_{z=0}} \approx \frac{a}{\sqrt{3}} . \tag{10}$$

This is the same with the situation in 2D: the continuum limit breaks down when the discretization of charge becomes visible.

IV. CONCLUSION

In summary, in this note we have shown evidences for the suppression of the electrical field inside a conductor as the number of charge-particles \mathcal{N} goes up. There is a shallow region beneath the surface of the conductor in which the electrical field can still be viewed as non-zero, which depth λ decreases monotonically with \mathcal{N} (and in the same order of magnitude with the spacing between charged-particles). In usual experiment setting in introductory physics lab, a conducting spherical ball of radius $\sim 2 \text{cm}$ (the size of a ping-pong ball) with charge $\sim 1 \mu \text{C}$ (corresponds to $\sim 10^{13}$ electrons¹⁴) will have the depth $\lambda \sim 10$ nm, which is much larger than the typical interatomic spacing of metal and the Compton wavelength of an electron (which can be view as the quantum-smeared size of an electron)¹⁵!

V. ACKNOWLEDGEMENT

We thank Tuan N. Truong and Minh D. Hoang for useful discussions. We also thank Duy V. Nguyen and the xPhO journal club for their support to share this finding to a wider audience.

Appendix: Estimation of Eq. (9)

Surrounding the point of interests on the surface of the spherical conductor, we can divide the charge-particles into layers k = 0, 1, 2, ... as shown in Fig. 4. The number of charge-particles in the k-th layers is C[k] = 2(1 + 2k). For $k \ge 2$ the maximum and minimum distances between the point of interests and the k-th layer are $L_{max}[k] = k(\sqrt{3}a/2)$ and $L_{min}[k] = (k+1)(a/2)$.

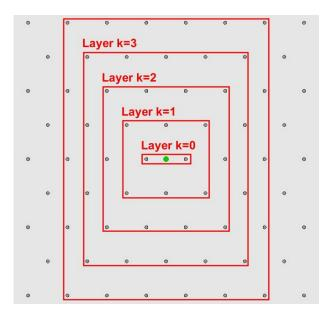


FIG. 4. The view (locally zooming in) near the surface from outside of the spherical conductor. We divide the charge-particles into layers as shown k = 0, 1, 2, ...

The contribution to \mathcal{S} from the 0-th and 1-st layers is

given by:

$$S_o = 2 \times \frac{1}{(1/2)^3} + 2 \times \frac{1}{(\sqrt{3}/2)^3} + 4 \times \frac{1}{(\sqrt{7}/2)^3}$$

$$= \frac{16}{441} \left(441 + 49\sqrt{3} + 18\sqrt{7} \right) \approx 20.8 .$$
(A.1)

We can thus obtain:

$$\sum_{k=2}^{\infty} \frac{C[k]}{\left(L_{max}[k]/a\right)^3} < S - S_o < \sum_{k=2}^{\infty} \frac{C[k]}{\left(L_{min}[k]/a\right)^3} .$$
(A.2)

- * trung.phan@yale.edu
- ¹ D. J. Griffiths, Introduction to electrodynamics (American Association of Physics Teachers, 2005) p. 98.
- ² E. M. Purcell and D. J. Morin, *Electricity and magnetism* (Cambridge University Press, 2013) p. 129.
- ³ J. D. Jackson, Classical electrodynamics (American Association of Physics Teachers, 1999).
- ⁴ L. D. Landau, J. Bell, M. Kearsley, L. Pitaevskii, E. Lifshitz, and J. Sykes, *Electrodynamics of continuous media*, Vol. 8 (elsevier, 2013).
- ⁵ J. C. Maxwell, A treatise on electricity and magnetism, Vol. 1 (Clarendon press, 1873).
- ⁶ J. J. Thomson, The London, Edinburgh, and Dublin Philosophical Magazine and Journal of Science 7, 237 (1904).
- ⁷ Y. Levin and J. J. Arenzon, EPL (Europhysics Letters)
 63, 415 (2003).
- ⁸ S. Smale, The mathematical intelligencer **20**, 7 (1998), problem 7.

From the exact evaluations:

$$\sum_{k=2}^{\infty} \frac{C[k]}{\left(L_{max}[k]/a\right)^3} = \frac{16\left[\pi^2 - 9 + 3\zeta(3)\right]}{9\sqrt{3}} \approx 4.6 , \quad (A.3)$$

$$\sum_{k=2}^{\infty} \frac{C[k]}{\left(L_{min}[k]/a\right)^3} = \frac{16\pi^2}{3} - 22 - 16\zeta(3) \approx 11.4 , \quad (A.4)$$

in which $\zeta(s) = \sum_{k=1}^{\infty} 1/k^s$ is the Euler-Riemann ζ -function¹⁶, we have the lower and upper estimation:

$$25.4 < S < 32.2$$
 (A.5)

- ⁹ C. F. Gauss, in *Werke* (Springer, 1877) pp. 3–22.
- ¹⁰ P. Amore and M. Jacobo, Physica A: Statistical Mechanics and its Applications **519**, 256 (2019).
- ¹¹ G. Arfken, Chebyshev (Tschebyscheff) Polynomials and Chebyshev Polynomials-Numerical Applications (The 3rd Ed., Orlando, FL, Academic Press, 1985) pp. 731-748.
- ¹² M. Bowick, A. Cacciuto, D. R. Nelson, and A. Travesset, Physical Review Letters 89, 185502 (2002).
- ¹³ R. MATLAB and S. T. Release, The mathworks, inc., natick, massachusetts, united states (2021).
- ¹⁴ P. D. Group, P. Zyla, R. Barnett, J. Beringer, O. Dahl, D. Dwyer, D. Groom, C.-J. Lin, K. Lugovsky, E. Pianori, *et al.*, Progress of Theoretical and Experimental Physics **2020**, 083C01 (2020).
- ¹⁵ E. R. Cohen and B. N. Taylor, Journal of physical and chemical reference data 17, 1795 (1988).
- ¹⁶ M. Abramowitz and I. A. Stegun, Handbook of mathematical functions with formulas, graphs, and mathematical tables (US Government printing office, 1964) pp. 807–808.