arXiv:2207.00183v2 [hep-lat] 14 Sep 2023

Exploring Hidden-charm and hidden-strange Hexaquarks states from Lattice QCD

Hang Liu,¹ Jinchen He,¹ Liuming Liu,^{2,3} Peng Sun,^{2,4} Wei Wang,¹ Yi-Bo Yang,^{5,6,7,8} and Qi-An Zhang⁹

¹INPAC, Key Laboratory for Particle Astrophysics and Cosmology (MOE),

Shanghai Key Laboratory for Particle Physics and Cosmology,

School of Physics and Astronomy, Shanghai Jiao Tong University, Shanghai 200240, China

²Institute of Modern Physics, Chinese Academy of Sciences, Lanzhou, Gansu Province 730000, China

³University of Chinese Academy of Sciences, Beijing 100049, China

⁴Department of Physics and Institute of Theoretical Physics,

Nanjing Normal University, Nanjing, Jiangsu 210023, China

⁵CAS Key Laboratory of Theoretical Physics, Institute of Theoretical Physics,

Chinese Academy of Sciences, Beijing 100190, China

⁶School of Fundamental Physics and Mathematical Sciences,

Hangzhou Institute for Advanced Study, UCAS, Hangzhou 310024, China

⁷International Centre for Theoretical Physics Asia-Pacific, Beijing/Hangzhou, China

⁸School of Physical Sciences, University of Chinese Academy of Sciences, Beijing 100049, China

⁹School of Physics, Beihang University, Beijing 102206, China

Based on five different ensembles of newly-generated (2+1)-flavor configurations with the pion mass around $m_{\pi} \simeq (140-310)$ MeV, we present a lattice analysis of hidden-charm and hidden strange hexaquarks with the quark content $uscd\bar{s}\bar{c}$. The correlation matrix of two types of operators with $J^{PC} = 0^{++}, 0^{-+}, 1^{++}$ and 1^{--} are simulated to extract the masses of hexaquark candidates which are then extrapolated to the physical pion mass and the continuum limit. Results indicate that masses of the ground states are below the $\Xi_c \bar{\Xi}_c$ threshold and provide a characteristic signal for the experimental discovery of hexaquark candidates. This may enrich the versatile structures of multiquarks and is an indispensable step to decipher the nonperturbative nature of fundamental interactions of quarks and gluons.

Introduction: The spectrum of hadron excitations discovered at experimental facilities around the world manifests the fundamental interactions of elementary quarks and gluons, governed by the quantum gauge field theory of QCD. Understanding the complex emergent phenomena of this field theory has captivated the attention of theoretical physicists in the last decades. To date one of the perennial problems in hadron physics is to establish the existence of exotic hadrons that defy the quarkantiquark interpretation for mesons and three-quark assignment for baryons [1–5]. Candidates of such exotic hadrons, including tetraquark and pentaquark states, have been recently discovered and confirmed in various experimental measurements [6, 8–25, 53, 55, 56]. These experimental progress give us strong confidence for the existence of hexaguark states.

The proposition of six quarks as a single hadron structure was first presented in 1964 [26], and a renowned realization is deuteron. In addition, the $d^*(2380)$ resonance, reported by CELSIUS/WASA and WASA-at-COSY collaborations [27–31], is widely believed to be a dibaryon. Until now, a lot of explorations of hexaquarks with different quark constituents have been conducted in theory, such as heavy dibaryons (qqqqQ) [32, 33], doubly-heavy dibaryons (qqqqQQ) [34, 35], fully light dibaryons [36– 39], and full heavy dibaryons [40]. In view of the *abinitio* framework–lattice QCD, the major challenges include not only the accurate extraction of the bounding energy (E.g.,[7]), but also the complicated contraction involving many quarks with the same flavor.

On the other hand, hadrons composed of three quarks and three anti-quarks belong to another category of hexaquarks. Other than light ones, hidden-charm and hidden-bottom hexaquarks are of special interest since heavy quarks have much larger masses and thus are more easily distinguished from ordinary mesons. Investigating this type of hexaquarks through lattice QCD is even harder than the dibaryons, due to the mixing with the three meson states.

In this work, we show a lattice QCD investigation of the hadronic structures containing three quarks and three antiquarks, both using the bayron-anti-bayron type and three-meson type interpolation fields with $I(J^{PC}) =$ $1(0^{++}), 1(0^{-+}), 1(1^{++}), 1(1^{--})$. To minimize the impact of disconnected diagrams, we have opted for a quark composition of $usc d\bar{s}\bar{c}$ in the case of isospin I = 1. In this case, the annihilation diagrams of charm and strange guarks may contribute, but their contribution is expected to be suppressed by the OZI rule and therefore are ignored in the first-step study. After making the chiral and continuum extrapolation, we find that the spectrum of hexaquarks which are below the $\Xi_c \overline{\Xi}_c$ threshold, and two ground states are close to the three-meson thresholds. This feature is consistent with the result from the chromo-magnetic interaction model which also finds a large binding energy for the hexaquark states with certain quantum numbers [50], but quite different from the model predictions which focus on the near-threshold structure of $\Xi_c \bar{\Xi}_c$ only. This interesting observation can be further examined by more theoretical analyses and validated by future experimental measurements.

Theoretical Framework: A most powerful method to systematically tackle the nonperturbative strong interaction is Lattice QCD [41], in which the quark and gluon fields are discretized on a space-time grid of finite size, allowing numerical computation by averaging over large numbers of possible field configurations generated by Monte-Carlo. In particular, from the time dependence of correlation functions calculated in this way, one can determine a discrete spectrum of various hadrons. Thus Lattice QCD provides a first-principles technique for explorations of quantities of interest, such as spectrum, scattering phase, and radiative transitions [42–44].

To determine the mass spectrum, one firstly needs to construct appropriate interpolating operators with definite symmetries. We use the baryon-anti-baryon type (denoted by superscript A) and three-meson type (denoted by superscript B) interpolation fields to construct our correlation function matrix. Therefore, for the hexaquarks, one can construct the interpolating operators with quantum numbers $0^{++}, 0^{-+}, 1^{++}, 1^{--}$ as

Here $C = i\gamma_2\gamma_4$ is the charge conjugation matrix and a, ..., f are color indices. The operators at the source on the Coulomb gauge fixed configuration would be the following two kinds:

$$O_{(s)}^{A}(t) = \sum_{\vec{y}_{i}, i=1,6} \epsilon^{abc} \epsilon^{def} [u_{a}^{T}(\vec{y}_{1}) C \gamma_{5} s_{b}(\vec{y}_{2})] [\bar{d}_{d}(\vec{y}_{3}) C \gamma_{5} \bar{s}_{e}(\vec{y}_{4})^{T}] \times [\bar{c}_{f}(\vec{y}_{5}) \gamma_{x} c_{c}(\vec{y}_{6})],$$
(2)

$$O^{B}_{(s)}(t) = \sum_{\vec{y}_{i}, i=1,6} \bar{s}(\vec{y}_{1})\gamma_{5}u(\vec{y}_{2}) \times \bar{d}(\vec{y}_{3})\gamma_{5}s(\vec{y}_{4}) \\ \times \bar{c}(\vec{y}_{5})\gamma_{x}c(\vec{y}_{6}),$$
(3)

where γ_x can be $1, \gamma_5, \gamma_i \gamma_5, \gamma_i$ corresponding to quantum numbers $0^{++}, 0^{-+}, 1^{++}, 1^{--}$ and all six positions are integrated separately, as we are using the Coulomb wall source. The operators at the sink are using only one position integration. It should be noticed that there are various potential operators that can be used, and a comprehensive treatment should take into account all these operators, and simulate the corresponding correlation functions. In this work, we have opted for baryon-anti-baryon interpolating operators in the form of $\Xi_c^+ \overline{\Xi}_c^0$,

and include the corresponding three-meson interpolating operators represented by $K\bar{K}\eta_c$ of quantum numbers 0^{-+} ($K\bar{K}J/\psi$ of quantum numbers 1^{--} and so on) which might give large contributions to the correlation functions.

Then the determination of the mass spectrum proceeds from the calculation of correlation functions matrices between this operator and its hermitian conjugate at Euclidean times t and 0 of the form

$$C_i^{\alpha\beta}(t) = \langle 0|\mathcal{O}_i^{\alpha}(t)\mathcal{O}_{i(s)}^{\beta\dagger}(0)|0\rangle, \qquad (4)$$

where *i* labels operators with the four different quantum numbers, and α , β can be either *A* or *B*. For each quantum number, we evaluate a 2 × 2 correlation matrix and then we solve the equation for the generalized eigenvalue problem(GEVP) [51, 52]:

$$C(t)v_n(t,t_0) = \lambda(t,t_0)C(t_0)v_n(t,t_0)$$
(5)

where t_0 is a reference time slice, λ is the eigenvalue of the matrix $C(t_0)^{-1}C(t)$ and v_n being the eigenvectors correspondingly. Normally one chooses t_0 large enough and the signal is good and stable. The parameter t_0 is tunable and one could optimize the calculation by choosing t_0 such that the correlation matrix is dominated by the desired eigenvalues at that particular t_0 (preferring a larger t_0) with an acceptable signal-to-noise ratio (preferring a smaller t_0). The energy eigenvalues for the system are then obtained by diagonalizing the matrix $C(t_0)^{-1}C(t)$ (or $C(t)C(t_0)^{-1}$). The eigenvalues of the matrix have the usual exponential decay behavior as described by Eq. (6) and therefore the exact energy E_n can be extracted from the effective mass plateau of the eigenvalue λ_n .

$$\lambda_n(t, t_0) = e^{-E_n(t-t_0)} (1 + \mathcal{O}(e^{-|\delta E|(t-t_0)}))$$
(6)

where δE is the energy gap between E_{n+1} and E_n . Including only correlation functions projected to zero momentum, we have $E_n = M_n$, which yields the ground state. The effective masses can be obtained from two-state fits of the eigenvalues or the plateau fit of the effective masses.

Lattice Simulation: We employ (2+1)-flavor Wilson clover fermion gauge configurations generated with the lattice spacings a = 0.054 fm, 0.080 fm, 0.108 fm. A first analysis of $\Xi_c \rightarrow \Xi$ form factors using two ensembles (C08P30S and C11P29S) has been conducted in Ref. [45], and predictions on partial widths for semileptonic Ξ_c decays were used in the experimental background simulation by Belle collaboration [46]. Tab. I shows the parameters of these configurations. The pion masses and the lattice spacings are given in units of MeV and fm, respectively. The bare strange quark mass is determined such that the mass of η_s is around 700 MeV [57, 58], and the bare charm quark mass is tuned to accommodate the spin-average value of the J/ψ and η_c masses

	β	$L^3 \times T$	a	κ_l	m_{π}	κ_s	κ_c
C11P29S	6.2	$24^3 \times 72$	0.108	0.1343	284(2)	0.1327	0.1117
C11P22M	6.2	$32^3 \times 64$	0.108	0.1344	221.8(7)	0.1326	0.1116
C11P14L	6.2	$48^3 \times 96$	0.108	0.1345	135.1(6)	0.1327	0.1116
C08P30S	6.41	$32^3 \times 96$	0.080	0.1326	296.8(9)	0.1316	0.1181
C06P30S	6.72	$48^3 \times 144$	0.054	0.1311	312(1)	0.1305	0.1227

TABLE I. Parameters of the 2+1 flavor Wilson clover fermion ensembles used in this calculation. The pion masses and the lattice spacings are given in units of MeV, and fm, respectively.

 $(\frac{1}{4}m_{\eta_c} + \frac{3}{4}m_{J/\psi} = 3.069 \text{GeV})$. The quark propagators are computed using the Coulomb gauge fixed wall source.

We first analyze the ordinary mesons and baryons including the π , K, D, D_s , Λ , Ξ , Ω , Λ_c , Ξ_c , η_c and J/ψ . Using the wall sources with Coulomb gauge fixing, we calculate the two-point correlation functions with the pertinent interpolating operator. The mass for the hadrons can be obtained from two-state fits of the correlations. To explore the effects of the finite lattice spacing and nonphysical pion mass, we perform a joint extrapolation to the continuum and physical pion limit. We extrapolate all of the ground state masses to the physical pion mass and continuum limit using the following parametrization for all the hadrons except kaon [54],

$$m_H(m_\pi, a) = m_{H,\text{phys}} + g_1^H(m_\pi^2 - m_{\pi,\text{phys}}^2) + g_2^H a^2,$$
(7)

and the parameterization inspired by the chiral symmetry is used in the kaon case:

$$m_K^2(m_\pi, a) = m_{K, \text{phys}}^2 + g_1^K(m_\pi^2 - m_{\pi, \text{phys}}^2) + g_2^K a^2,$$
(8)

where $m_{\pi,\text{phys}} = 135 \text{ MeV}$ is the physical pion mass without iso-spin symmetry breaking and QED effect. In the extrapolation, the statistical errors in each ensemble are taken as independent, and the final errors are obtained after making the extrapolation. Systematic uncertainties and those uncertainties from the lattice spacing of the configurations are not included. As shown in TA-BLE.II, all our predictions after the continuum extrapolation and chiral extrapolation (to physical pion-mass) agree with experimental values within 2σ deviation, except the Ξ_c and η_c masses which require better control on the pion-mass extrapolation, charm quark mass determination and systematic error allowance

Results for these states are collected in Tab. II, in which we also collect the experimental measurements from Particle Data Group [47]. From this table, one can notice that the newly-generated configurations can give a reasonable description of all these hadrons. More details about the calculation will be given in the following.

In addition, we explore the mass-energy dispersion relations for the ordinary mesons to ensure that all the lattice discretization errors are under control. We have generated the two-point correlation functions for the π , η_s , and J/ψ mesons at different momenta, and obtained the energy from two-state fits of the correlations. Some of the results are shown in Fig. 1. The upper panel of Fig. 1 shows the dispersion relation for π on the ensemble C06P30S where six momenta are chosen. Then the dispersion relation is parametrized as

$$E^2 = m^2 + c_2 p^2 + c_3 p^4 a^2, (9)$$

where c_2 and c_3 are parameters to be obtained through a fit. Deviations of c_2 from unity and c_3 from zero characterize the discretization errors. As one can see from Fig. 1, all lattice results can be well described by Eq. (9) with a reasonable $\chi^2/d.o.f$. The results $c_{2,\pi} = 1.123(69)$, $c_{2,\eta_s} = 1.064(47), c_{2,J/\psi} = 0.954(45)$ are consistent with the square of the speed of light, while the c_3 parameters are all close to 0. From the results, one can notice that the dispersion relations for the ordinary mesons with u/d, s, c quarks are well-respected on these lattice configurations after the continuum extrapolation.

Numerical Results for Hexaquarks: The focus of this work is the states with $I = 1, J^{PC} = 0^{-+}, 0^{++}, 1^{--}, 1^{++}$. In the calculation of the two-point correlation functions matrix in Eq. (4), we have used $399 \times 20, 451 \times 48, 203 \times 48,653 \times 40$ and 136×80 "configurations×loop-t" for C11P29S, C11P22M, C11P14L, C08P30S and C06P30S ensembles, respectively. To extract the mass for hexaquark states, we adopt the two-state parametrization for the eigenvalues obtained through diagonalizing the 2×2 matrix element:

$$\lambda(t, t_0) = e^{-M_H(t - t_0)} [1 + \Delta c \times e^{-\Delta E(t - t_0)}].$$
(10)

where Δc , M_H and ΔE are parameters to be determined through a correlated fit of the lattice data. M_H is the lowest-lying hexaquark state and ΔE corresponds to the relative mass gap of the excited state. It is necessary to stress that the ΔE is an effective energy reflecting the contributions from all possible higher states

Hadron	K	D	D_s	Λ
Lattice	0.4869(41)	1.8675(76)	1.9766(65)	1.074(48)
Exp.	0.4937/0.4976	1.864/1.870	1.968	1.115
Hadron	Ξ	Ω	Λ_c	Ξ_c
Lattice	1.354(22)	1.699(42)	2.348(59)	2.4380(68)
Exp.	1.314	1.672	2.286	2.468
Hadron	η_c	J/ψ		
Lattice	3.0041(20)	3.0972(24)		
Exp.	2.9839	3.0969		

TABLE II. Mass (in the unit of GeV) for the ordinary hadrons. With the five ensembles of configurations, we have extracted the mass from the analysis of two-point correlation functions and extrapolated to the continuum and physical pion mass limit, and the errors are statistical. The experimental data are taken from Particle Data Group [47].

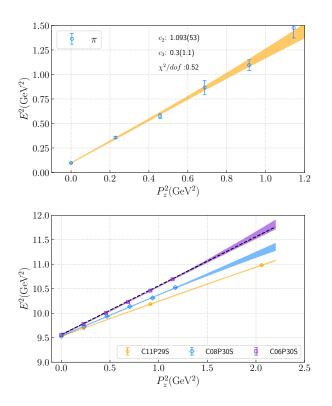


FIG. 1. The dispersion relation for π on the ensemble C06P30S (upper panel) and for J/ψ on the three ensembles C11P29S, C08P30S, and C06P30S (lower panel).

Results with the five ensembles for the masses are collected in Fig. 3. To accommodate the effects caused by the nonphysical pion mass and discretization, we also perform a simultaneous extrapolation of the masses for m_{π} and lattice spacing *a* using the parametrization as Eq.(7). The fit plots are shown in Fig. 4, with a reasonable χ^2 and the final results of the hexaquark states at the physical pion mass are shown in Tab. III.

$I(J^{PC})$	$1(0^{-+})$	$1(1^{})$	$1(0^{++})$	$1(1^{++})$
mass(GeV)	3.865(44)	3.960(49)	4.12(13)	4.273(95)

TABLE III. The obtained hexaquark masses (in units of GeV) for the ground states at the physical pion mass after the chiral and continuum extrapolation

Discussions: Our final results of the hexaquarks states with quantum numbers $0^{-+}, 1^{--}, 0^{++}, 1^{++}$ at the physical m_{π} and at continuum limit are shown in the following Tab. III. It is interesting to notice that the threshold of $\Xi_c^+ - \overline{\Xi}_c^0$ is about 4.938GeV [47], while the results for the hexaquark states are below this threshold by around 700 to 1000 MeV. This feature is consistent with the result from the chromo-magnetic interaction model which also finds a large binding energy for the hexaquark states with certain quantum numbers [50]. But it should be noticed in the spectrum. Δc reflects the excited state contamination. We perform two independent fits by fitting the correlation functions and the effective masses $M_{\rm eff}(t) = \ln(\lambda(t-1)/\lambda(t))$ and find consistent results for the M_H within 1σ . As an illustration, the effective masses and the fitted energy plateaus for the ensemble C06P30S are plotted in Fig. 2. From the figures, we find that all the lattice data can be well described with $\chi^2/d.o.f.$ smaller than 1.

that a more conclusive statement requests more studies by including more channel effects. In addition the experimental mass summation of three mesons K^+ , K^- and η_c is 3.971 GeV [47], and according to Tab. III the mass for the $1(0^{-+})$ state is slightly below this threshold. We note that the threshold of three mesons π^+ , η and η_c is 3.667 GeV and the one of three mesons π^+ , η' and η_c is 4.077 GeV. The mass for the $1(0^{-+})$ state is above the threshold of three mesons π^+ , η and η_c , it is also likely that the lowest state of hexaquark shows signals of a three-meson state $\pi\eta\eta_c$ with relative nonzero angular momenta. Since in this analysis the disconnected diagrams are not considered, the constituent $\bar{u}u/dd$ of $\eta(\eta')$ states within the spectrum is likely to be suppressed. As a result, the particle combination of the lowest state with $J^{PC} = 0^{-+}$ might be $\pi \eta_s \eta_c$, since the unphysical η_s dominates the contribution to the connected strange quark diagram in the pseudoscalar channel. An experimental search in this energy would be very helpful to clarify this finding. Theoretically more extensive studies on the hexaguark spectra by including more interpolating operators are required to further clarify the properties of the hexaguarks. We defer these studies to the future.

Conclusions: Based on the newly generated (2+1)-flavor configurations with the pion mass around $m_{\pi} \simeq 140-310$ MeV, we have presented a first lattice sim-

ulation of hidden-charm and hidden-strange hexaquark states with the quark content $uscd\bar{s}\bar{c}$. Four different quantum numbers are assigned for the hexaquarks and the corresponding mass spectrum is derived. We have also extrapolated the results both to the physical pion mass and continuum limit.

These results are helpful towards the search for such types of exotic states in the future experiments.

Acknowledgments: We thank Zhan-Wei Liu, Zhen-Xing Zhao, Min-Huan Chu, Jun Hua, and Chun-Jiang Shi for useful discussions. This work is supported in part by Natural Science Foundation of China under grant No. 11735010, 11975127, 11911530088, U2032102, 12005130. HL, JCH, and WW are also supported by Natural Science Foundation of Shanghai under grant No. 15DZ2272100. PS is also supported by Jiangsu Specially Appointed Professor Program. YBY is also supported by the Strategic Priority Research Program of Chinese Academy of Sciences, Grant No. XDB34030303, XDPB15. AS. PS, WW, and YBY are also supported by the NSFC-DFG joint grant under grant No. 12061131006 and SCHA 458/22. The calculation was supported by the Siyuan Mark 1 cluster at Center for High Performance Computing, Shanghai Jiao Tong University, and National Super computing Center in Zhengzhou.

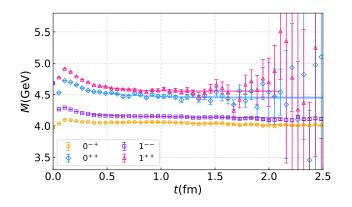


FIG. 2. Effective mass of the ground states for hexaquarks on the four different quantum numbers on C06P30S ensembles. The yellow markers and the corresponding fit line represent the effective mass of the ground state, derived from a 2×2 correlation matrix for the quantum number 0^{-+} . The effective mass corresponds to the mass of the lower state, which is obtained through diagonalizing the 2×2 matrix element. Conversely, the purple markers denote the effective mass of the ground state from the 2×2 correlation matrix for the quantum number 1^{--} . In a similar manner, the blue ones for the quantum number 0^{++} and the pink ones for the quantum number 1^{++} .

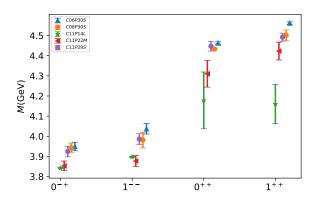


FIG. 3. The obtained masses of different quantum numbers on the five ensembles. The horizontal axis $0^{-+}, 1^{--}, 0^{++}, 1^{++}$ are correspond to the corresponding ground states.

Appendix A: extrapolation of hadrons

In this appendix, we have collected the masses for the $K, D, D_s, \Lambda, \Xi, \Omega, \Lambda_c, \Xi_c, \eta_c$ and J/ψ on the five ensembles. After the continuum and physical pion extrapolation, shown in Fig.5, the results for these hadrons are collected in Tab. II.

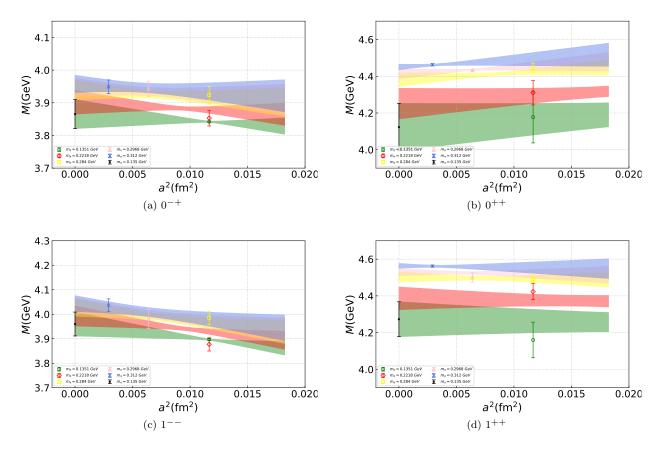


FIG. 4. The continuum and physical pion mass extrapolation for the mass of hexaquark states.

Appendix B: Effective mass on other ensembles

Effective masses for hexaquarks on the four different quantum numbers on C08P30S, C11P14L, C11P22M, and C11P29S are shown in Fig 6-9.

- [1] M. Gell-Mann, doi:10.1142/9789814618113_0001
- [2] G. Zweig, CERN-TH-412.
- [3] R. L. Jaffe, Phys. Rev. D 15, 267 (1977) doi:10.1103/PhysRevD.15.267
- [4] R. L. Jaffe, Phys. Rev. D 17, 1444 (1978) doi:10.1103/PhysRevD.17.1444
- [5] H. J. Lipkin, Phys. Lett. B 195, 484-488 (1987) doi:10.1016/0370-2693(87)90055-4
- [6] S. K. Choi *et al.* [Belle], Phys. Rev. Lett. **91**, 262001 (2003) doi:10.1103/PhysRevLett.91.262001 [arXiv:hep-ex/0309032 [hep-ex]].
- S. R. Beane *et al.* [NPLQCD], Phys. Rev. D 87, no.3, 034506 (2013) doi:10.1103/PhysRevD.87.034506
 [arXiv:1206.5219 [hep-lat]].
- [8] D. Acosta *et al.* [CDF], Phys. Rev. Lett. **93**, 072001 (2004) doi:10.1103/PhysRevLett.93.072001 [arXiv:hep-ex/0312021 [hep-ex]].

- [9] V. M. Abazov *et al.* [D0], Phys. Rev. Lett. **93**, 162002 (2004) doi:10.1103/PhysRevLett.93.162002 [arXiv:hep-ex/0405004 [hep-ex]].
- [10] R. Aaij *et al.* [LHCb], Phys. Rev. Lett. **112**, no.22, 222002 (2014) doi:10.1103/PhysRevLett.112.222002
 [arXiv:1404.1903 [hep-ex]].
- M. Ablikim *et al.* [BESIII], Phys. Rev. Lett. **118**, no.9, 092002 (2017) doi:10.1103/PhysRevLett.118.092002
 [arXiv:1610.07044 [hep-ex]].
- M. Ablikim *et al.* [BESIII], Phys. Rev. Lett. **118**, no.9, 092001 (2017) doi:10.1103/PhysRevLett.118.092001
 [arXiv:1611.01317 [hep-ex]].
- M. Ablikim *et al.* [BESIII], Phys. Rev. D 96, no.3, 032004 (2017) [erratum: Phys. Rev. D 99, no.1, 019903 (2019)] doi:10.1103/PhysRevD.96.032004 [arXiv:1703.08787 [hep-ex]].
- [14] B. Aubert et al. [BaBar], Phys. Rev. Lett. 95, 142001

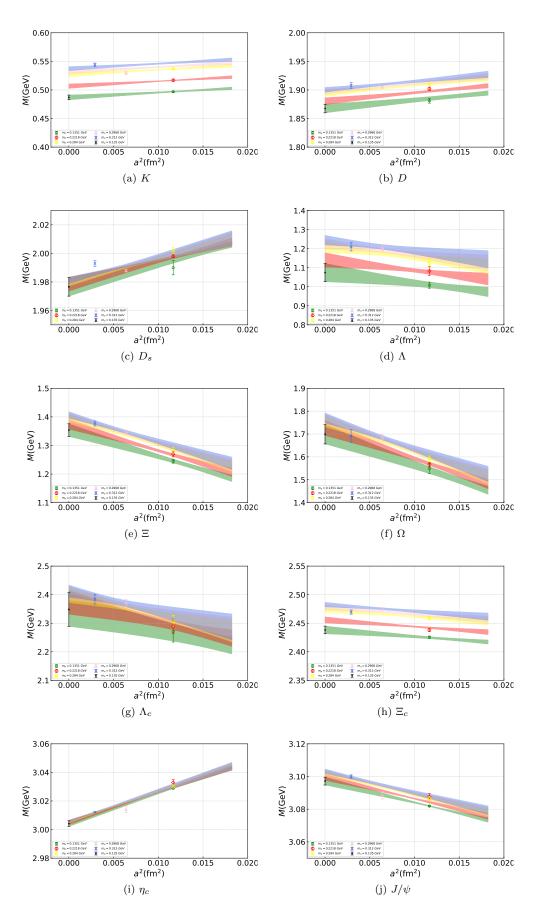


FIG. 5. Extrapolation for the mass for the ordinary hadrons: $K, D, D_s, \Lambda, \Xi, \Omega, \Lambda_c, \Xi_c, \eta_c$ and J/ψ .

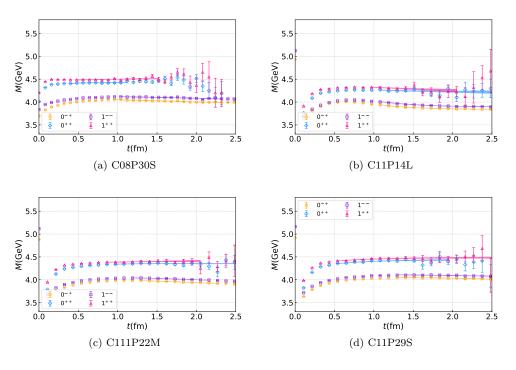


FIG. 6. Effective mass of the ground states for hexaquarks on the four different quantum numbers on different ensembles.

(2005) doi:10.1103/PhysRevLett.95.142001 [arXiv:hep-ex/0506081 [hep-ex]].

- [15] Q. He *et al.* [CLEO], Phys. Rev. D **74**, 091104
 (2006) doi:10.1103/PhysRevD.74.091104 [arXiv:hep-ex/0611021 [hep-ex]].
- [16] C. Z. Yuan *et al.* [Belle], Phys. Rev. Lett. **99**, 182004 (2007) doi:10.1103/PhysRevLett.99.182004
 [arXiv:0707.2541 [hep-ex]].
- [17] Z. Q. Liu *et al.* [Belle], Phys. Rev. Lett. **110**, 252002 (2013) [erratum: Phys. Rev. Lett. **111**, 019901 (2013)] doi:10.1103/PhysRevLett.110.252002 [arXiv:1304.0121 [hep-ex]].
- [18] B. Aubert *et al.* [BaBar], Phys. Rev. Lett. **98**, 212001 (2007) doi:10.1103/PhysRevLett.98.212001 [arXiv:hep-ex/0610057 [hep-ex]].
- [19] J. P. Lees *et al.* [BaBar], Phys. Rev. D 89, no.11, 111103 (2014) doi:10.1103/PhysRevD.89.111103
 [arXiv:1211.6271 [hep-ex]].
- [20] X. L. Wang *et al.* [Belle], Phys. Rev. Lett. **99**, 142002 (2007) doi:10.1103/PhysRevLett.99.142002
 [arXiv:0707.3699 [hep-ex]].
- [21] X. L. Wang *et al.* [Belle], Phys. Rev. D **91**, 112007 (2015) doi:10.1103/PhysRevD.91.112007 [arXiv:1410.7641 [hepex]].
- [22] M. Ablikim *et al.* [BESIII], Phys. Rev. Lett. **126**, no.10, 102001 (2021) doi:10.1103/PhysRevLett.126.102001 [arXiv:2011.07855 [hep-ex]].
- [23] R. Aaij *et al.* [LHCb], Phys. Rev. Lett. **115**, 072001 (2015) doi:10.1103/PhysRevLett.115.072001 [arXiv:1507.03414 [hep-ex]].
- [24] R. Aaij *et al.* [LHCb], Phys. Rev. Lett. **117**, no.8, 082002 (2016) doi:10.1103/PhysRevLett.117.082002
 [arXiv:1604.05708 [hep-ex]].
- [25] R. Aaij et al. [LHCb], Phys. Rev. Lett. 122, no.22,

222001 (2019) doi:10.1103/PhysRevLett.122.222001 [arXiv:1904.03947 [hep-ex]].

- [26] F. Dyson and N. H. Xuong, Phys. Rev. Lett. 13, no.26, 815-817 (1964) doi:10.1103/PhysRevLett.13.815
- [27] G. Faldt and C. Wilkin, Phys. Lett. B 701, 619-622 (2011) doi:10.1016/j.physletb.2011.06.054 [arXiv:1105.4142 [nucl-th]].
- [28] P. Adlarson *et al.* [WASA-at-COSY], Phys. Rev. Lett. **106**, 242302 (2011) doi:10.1103/PhysRevLett.106.242302 [arXiv:1104.0123 [nucl-ex]].
- [29] P. Adlarson *et al.* [WASA-at-COSY], Phys. Lett. B
 721, 229-236 (2013) doi:10.1016/j.physletb.2013.03.019
 [arXiv:1212.2881 [nucl-ex]].
- [30] H. Kim, K. S. Kim and M. Oka, Phys. Rev. D 102, no.7, 074023 (2020) doi:10.1103/PhysRevD.102.074023 [arXiv:2009.11983 [hep-ph]].
- [31] Y. Dong, P. Shen and Z. Zhang, Phys. Rev. D 97, no.11, 114002 (2018) doi:10.1103/PhysRevD.97.114002 [arXiv:1801.04700 [hep-ph]].
- [32] M. Oka, S. Maeda and Y. R. Liu, Int. J. Mod. Phys. Conf. Ser. 49, 1960004 (2019) doi:10.1142/S2010194519600048
 [arXiv:1904.00586 [hep-ph]].
- [33] S. Pepin and F. Stancu, Phys. Rev. D 57, 4475-4478 (1998) doi:10.1103/PhysRevD.57.4475 [arXiv:hepph/9710528 [hep-ph]].
- [34] J. Vijande, A. Valcarce, J. M. Richard and P. Sorba, Phys. Rev. D 94, no.3, 034038 (2016) doi:10.1103/PhysRevD.94.034038 [arXiv:1608.03982 [hep-ph]].
- [35] L. Meng, N. Li and S. L. Zhu, Phys. Rev. D 95, no.11, 114019 (2017) doi:10.1103/PhysRevD.95.114019 [arXiv:1704.01009 [hep-ph]].
- [36] Z. Y. Zhang, Y. W. Yu, P. N. Shen, L. R. Dai, A. Faessler and U. Straub, Nucl. Phys. A 625, 59-70

(1997) doi:10.1016/S0375-9474(97)00033-X

- [37] S. M. Gerasyuta and E. E. Matskevich, Phys. Rev. D 82, 056002 (2010) doi:10.1103/PhysRevD.82.056002 [arXiv:1003.0257 [hep-ph]].
- [38] W. Park, A. Park and S. H. Lee, Phys. Rev. D 92, no.1, 014037 (2015) doi:10.1103/PhysRevD.92.014037 [arXiv:1506.01123 [nucl-th]].
- [39] X. H. Chen, Q. N. Wang, W. Chen and H. X. Chen, Chin. Phys. C 45, no.4, 041002 (2021) doi:10.1088/1674-1137/abdfbe [arXiv:1906.11089 [hep-ph]].
- [40] H. Huang, J. Ping, X. Zhu and F. Wang, [arXiv:2011.00513 [hep-ph]].
- [41] K. G. Wilson, Phys. Rev. D 10, 2445-2459 (1974) doi:10.1103/PhysRevD.10.2445
- [42] J. J. Dudek, R. G. Edwards, N. Mathur and D. G. Richards, Phys. Rev. D 77, 034501 (2008) doi:10.1103/PhysRevD.77.034501 [arXiv:0707.4162 [heplat]].
- [43] J. J. Dudek, R. G. Edwards and D. G. Richards, Phys. Rev. D 73, 074507 (2006) doi:10.1103/PhysRevD.73.074507 [arXiv:hepph/0601137 [hep-ph]].
- [44] J. J. Dudek, R. Edwards and C. E. Thomas, Phys. Rev. D 79, 094504 (2009) doi:10.1103/PhysRevD.79.094504
 [arXiv:0902.2241 [hep-ph]].
- [45] Q. A. Zhang, J. Hua, F. Huang, R. Li, Y. Li, C. D. Lu, P. Sun, W. Sun, W. Wang and Y. B. Yang, Chin. Phys. C 46, no.7, 011002 (2022) doi:10.1088/1674-1137/ac2b12 [arXiv:2103.07064 [hep-lat]].
- [46] Y. B. Li *et al.* [Belle], Phys. Rev. Lett. **127**, no.12, 121803 (2021) doi:10.1103/PhysRevLett.127.121803
 [arXiv:2103.06496 [hep-ex]].

- [47] P. A. Zyla *et al.* [Particle Data Group], PTEP **2020**, no.8, 083C01 (2020) doi:10.1093/ptep/ptaa104
- [48] D. Giusti, V. Lubicz, C. Tarantino, G. Martinelli, F. Sanfilippo, S. Simula and N. Tantalo, Phys. Rev. D 95, no.11, 114504 (2017) doi:10.1103/PhysRevD.95.114504 [arXiv:1704.06561 [hep-lat]].
- [49] N. Lee, Z. G. Luo, X. L. Chen and S. L. Zhu, Phys. Rev. D 84, 014031 (2011) doi:10.1103/PhysRevD.84.014031
 [arXiv:1104.4257 [hep-ph]].
- [50] Z. Liu, H. T. An, Z. W. Liu and X. Liu, Phys. Rev. D 105, no.3, 034006 (2022) doi:10.1103/PhysRevD.105.034006 [arXiv:2112.02510 [hep-ph]].
- [51] J. J. Dudek, R. G. Edwards, M. J. Peardon, D. G. Richards and C. E. Thomas, Phys. Rev. D 82 (2010), 034508 doi:10.1103/PhysRevD.82.034508 [arXiv:1004.4930 [hep-ph]].
- [52] B. Blossier, M. Della Morte, G. von Hippel, T. Mendes and R. Sommer, JHEP 04 (2009), 094 doi:10.1088/1126-6708/2009/04/094 [arXiv:0902.1265 [hep-lat]].
- [53] R. Aaij *et al.* [LHCb], Sci. Bull. **65** (2020) no.23, 1983-1993 doi:10.1016/j.scib.2020.08.032 [arXiv:2006.16957 [hep-ex]].
- [54] J. Gasser and H. Leutwyler, Nucl. Phys. B 250 (1985), 465-516 doi:10.1016/0550-3213(85)90492-4
- [55] [CMS], CMS-PAS-BPH-21-003.
- [56] [ATLAS], ATLAS-CONF-2022-040.
- [57] A. Bazavov *et al.* [MILC], Phys. Rev. D 82 (2010), 074501 doi:10.1103/PhysRevD.82.074501 [arXiv:1004.0342 [hep-lat]].
- [58] J. Koponen, A. Zimermmane-Santos, C. Davies,
 G. P. Lepage and A. Lytle, EPJ Web Conf. 175 (2018), 06015 doi:10.1051/epjconf/201817506015
 [arXiv:1710.07554 [hep-lat]].