Weak radiative hyperon decays in covariant baryon chiral perturbation theory

Rui-Xiang Shi,^{1,2} Shuang-Yi Li,² Jun-Xu Lu,^{1,2} and Li-Sheng Geng^{2,3,4,*}

¹School of Space and Environment, Beihang University, Beijing 102206, China

³Beijing Key Laboratory of Advanced Nuclear Materials and Physics, Beihang University, Beijing 100191, China

⁴School of Physics and Microelectronics, Zhengzhou University, Zhengzhou, Henan 450001, China

Weak radiative hyperon decays, important to test the strong interaction and relevant in searches for beyond the standard model physics, have remained puzzling both experimentally and theoretically for a long time. The recently updated branching fraction and first measurement of the asymmetry parameter of $\Lambda \rightarrow n\gamma$ by the BESIII Collaboration further exacerbate the issue, as none of the existing predictions can describe the data. We show in this letter that the covariant baryon chiral perturbation theory, with constraints from the latest measurements of hyperon non-leptonic decays, can well describe the BESIII data. The predicted branching fraction and asymmetry parameter for $\Xi^- \rightarrow \Sigma^- \gamma$ are also in agreement with the experimental data. We note that a more precise measurement of the asymmetry parameter, which is related with that of $\Sigma^+ \rightarrow p\gamma$, is crucial to test Hara's theorem. We further predict the branching fraction and asymmetry parameter of $\Sigma^0 \rightarrow n\gamma$, whose future measurement can serve as a highly nontrivial check on our understanding of weak radiative hyperon decay and on the covariant baryon chiral perturbation theory.

Introduction: Weak radiative hyperon decays (WRHDs) are interesting physical processes where the electromagnetic, weak, and strong interactions all play a role [1]. Despite of their deceptively simple two-body kinematics, studies of such decays have remained challenging both experimentally and theoretically. Recently, the BSEIII Collaboration reported a new measurement of the $\Lambda \rightarrow n\gamma$ decay. The measured branching fraction and asymmetry parameter are [2]:

$$\mathcal{B}(\Lambda \to n\gamma) = (0.832 \pm 0.038 \pm 0.054) \times 10^{-3}, \qquad (1)$$

$$\alpha_{\gamma}(\Lambda \to n\gamma) = -0.16 \pm 0.10 \pm 0.05,$$
 (2)

where the first uncertainty is statistical and the second is systematic. The branching fraction is only about one half of the current PDG average $(1.75 \pm 0.15) \times 10^{-3}$ [3]. Compared with previous measurements [4–6], the new measurement is featured by a larger statistics and a small uncertainty. Moreover, the asymmetry parameter α_{γ} is determined for the first time. As a result, it provides a highly nontrivial check on our understanding of the WRHDs and on the validity of various theoretical models. In particular, as stressed in Ref. [7], the measurement of $\alpha_{\gamma}(\Lambda \rightarrow n\gamma)$ could yield a definite answer on the issue of Hara's theory [8].

The puzzle of WRHDs started with the experimental measurement of a surprisingly large asymmetry for $\Sigma^+ \rightarrow p\gamma$ [9], which contradicts Hara's theorem [8]. Up to now, five of the six WRHDs [2, 9–25] have been measured except for that of $\Sigma^0 \rightarrow n\gamma$. Various theoretical models have been developed to understand the experimental data (see Ref. [1] for earlier works before 1995). As the asymmetry parameters have changed dramatically [26], particularly those of $\Xi^0 \rightarrow \Lambda\gamma$ and $\Xi^0 \rightarrow \Sigma^0\gamma$, some subsequent works [7, 27–30] updated the early studies. We note that the phenomenological model of Ref. [27] and the broken SU(3) model of Ref. [28] are able to explain the experimental data at least qualitatively. However, their predictions for the $\Lambda \rightarrow n\gamma$ decay are quite different from the new BESIII data [2].

Chiral perturbation theory (χ PT) as the low energy effec-

tive theory of quantum chromodynamics (QCD) has been very successful in studying low-energy strong interaction physics [31-35]. Utilizing chiral symmetry and its explicit and spontaneous breaking, χ PT allows for a model independent description of the strong interaction which can be improved order by order and whose uncertainties can be guantified (see Ref. [36] for a pedagogical introduction). In the one-baryon sector, because of the large non-zero baryon mass in the chiral limit, additional care is needed to ensure a systematic power counting. Over the years, three approaches have been developed to tackle this issue, namely the so-called heavy baryon (HB) χ PT [37, 38], the infrared χ PT [39], and the extended-on-mass-shell (EOMS) χ PT [40, 41]. For a short introduction to these three methods, see, e.g., Ref. [42]. χ PT has been applied to study the WRHDs in the covariant formulation [43] and the heavy baryon formulation [44–47] up to one-loop order and at tree level but considering the contribution of heavier resonances [48]. One should note that in Ref. [43], the two relevant low energy constants (LECs) h_D , h_F and hyperon non-leptonic decay amplitudes were determined by fitting to the 1992 PDG data [49] and therefore need to be updated. In addition, no effort was taken to ensure a consistent power counting. In the present work, inspired by the latest experimental progress [2, 3, 50-53] and the theoretical developments in the formulation of a covariant baryon chiral perturbation theory [39-41] and its successful applications in the one-baryon sector [54] and two-nucleon sector [55], we revisit the WRHDs in covariant baryon chiral perturbation theory ($B_{\chi}PT$) with the EOMS renormalization scheme.

Theoretical framework: The effective Lagrangian for the weak radiative hyperon decay $B_i \rightarrow B_f \gamma$ reads

$$\mathcal{L} = \frac{eG_F}{2}\bar{B}_f(a+b\gamma_5)\sigma^{\mu\nu}B_iF_{\mu\nu},\tag{3}$$

²School of Physics, Beihang University, Beijing 102206, China

and the corresponding decay rate is (3)

$$\frac{d\Gamma}{d\cos\theta} = \frac{e^2 G_F^2}{\pi} (|a|^2 + |b|^2) [1 + \frac{2\text{Re}(ab^*)}{|a|^2 + |b|^2} \cos\theta] \cdot |\vec{k}|^3,$$

$$\alpha_{\gamma} = \frac{2\text{Re}(ab^*)}{|a|^2 + |b|^2}, \qquad \Gamma = \frac{e^2 G_F^2}{\pi} (|a|^2 + |b|^2) \cdot |\vec{k}|^3, \qquad (4)$$

where α_{γ} is the asymmetry parameter, G_F is the Fermi constant, and θ is the angle between the spin of the initial hyperon B_i and the 3-momentum $|\vec{k}| = \frac{m_i^2 - m_f^2}{2m_i}$ of the final baryon B_f . The amplitudes *a* and *b* are partity-conserving and partiy-violating pieces, respectively. In total, there are six decay channels for the WRHDs of the ground-state octet baryons, i.e., $\Lambda \to n\gamma$, $\Sigma^+ \to p\gamma$, $\Sigma^0 \to n\gamma$, $\Xi^0 \to \Lambda\gamma$, $\Xi^0 \to \Sigma^0\gamma$ and $\Xi^- \to \Sigma^-\gamma$.

In the present work, we calculate the branching fractions \mathcal{B} and asymmetry parameters α_{γ} of the WRHDs order by order. In the B χ PT, the chiral order is defined as $n_{\chi} = 4L - 2N_M - N_B + \sum_k kV_k$ for a Feynman diagram with L loops, N_M (N_B) internal meson (baryon) propagators, and V_k vertices from k^{th} order Lagrangians [42].

Fig. 1 shows the Feynman diagrams contributing to the decay amplitudes *a* and *b* up to $O(p^2)$, where we have ignored the tiny short-distance contributions [43, 44]. The leading order (LO) contribution is determined by the following Lagrangians:

$$\mathcal{L}_{\Delta S=1}^{(0)} = \sqrt{2}G_F m_\pi^2 F_\phi \langle h_D \bar{B} \{ u^\dagger \lambda u, B \} + h_F \bar{B} [u^\dagger \lambda u, B] \rangle, \quad (5)$$

$$\mathcal{L}_{MB}^{(2)} = \frac{b_6^D}{8m_B} \langle \bar{B}\sigma^{\mu\nu} \{F_{\mu\nu}^+, B\} \rangle + \frac{b_6^r}{8m_B} \langle \bar{B}\sigma^{\mu\nu} [F_{\mu\nu}^+, B] \rangle, \tag{6}$$

where h_D , h_F , b_6^D , and b_6^F are LECs, the superscripts of the Lagrangian terms stand for the chiral order, $\sigma^{\mu\nu} = \frac{i}{2} [\gamma^{\mu}, \gamma^{\nu}],$ $F_{\mu\nu}^{+} = (u^{\dagger}QF_{\mu\nu}u + uQF_{\mu\nu}u^{\dagger}), F_{\mu\nu} = \partial_{\mu}A_{\nu} - \partial_{\nu}A_{\mu}, \lambda = (\lambda_{6} + \lambda_{6})$ $i\lambda_7)/2$ and $Q = |e| \operatorname{diag}(2, -1, -1)/3$ are the $s \to d$ transition matrix and quark charge matrix, respectively, where λ_6 and λ_7 are the Gell-Mann matrices, $u = \exp[i\Phi/2F_{\phi}]$, with the unimodular matrix containing the pseudoscalar octet Φ , and F_{ϕ} the pseudoscalar decay constant. In the present work, we take their physical values $F_{\pi} = 92.4$ MeV, $F_K = 1.22F_{\pi}$, and $F_{\eta} = 1.3F_{\pi}$. The LECs h_D and h_F are determined to be -0.61(24) and 1.42(14), by fitting to the latest experimental hyperon non-leptonic decay data [3, 51-53], which is detailed in the Supplemental Material. The other LECs b_6^D and b_6^F are related to the magnetic moment of octet baryons. As a result, we can use the experiment baryon magnetic moments instead of by fitting them to data [54, 56]. For the masses of the octet baryons and mesons, we take the latest PDG values [3].

At $O(p^2)$, the CPS symmetry [57] dictates the existence of five unknown LECs [44],

$$\mathcal{L}_{\alpha}^{(2)} = C_{\alpha} \langle \bar{B} \sigma^{\mu\nu} F_{\mu\nu} \lambda Q B \rangle, \tag{7}$$

$$\mathcal{L}_{\beta}^{(2)} = C_{\beta} \langle \sigma^{\mu\nu} F_{\mu\nu} \bar{B} Q B \lambda \rangle, \tag{8}$$

$$\mathcal{L}_{\gamma}^{(2)} = C_{\gamma} \langle \bar{B} \sigma^{\mu\nu} F_{\mu\nu} B \lambda Q \rangle, \tag{9}$$

$$\mathcal{L}_{\sigma}^{(2)} = C_{\sigma} \langle \bar{B} \sigma^{\mu\nu} F_{\mu\nu} \lambda B Q \rangle, \tag{10}$$

$$\mathcal{L}_{\rho}^{(2)} = C_{\rho} \left(\langle \bar{B} \sigma^{\mu\nu} \gamma_5 F_{\mu\nu} Q \rangle \langle B \lambda \rangle - \langle \bar{B} \sigma^{\mu\nu} \gamma_5 F_{\mu\nu} \lambda \rangle \langle B Q \rangle \right). \tag{11}$$

It is easy to see that $\mathcal{L}^{(2)}_{\alpha,\beta,\gamma,\sigma}$ contribute to amplitude *a*, while $\mathcal{L}^{(2)}_{\rho}$ contributes to amplitude *b* [58].

At the same chiral order, the WRHDs also receive loop contributions characterized by the lowest order Lagrangian $\mathcal{L}_{\Delta S=1}^{(0)} + \mathcal{L}_{B}^{(1)} + \mathcal{L}_{M}^{(2)} + \mathcal{L}_{MB}^{(1)}$, the latter three of which read,

$$\mathcal{L}_{B}^{(1)} = \langle \bar{B}i\gamma^{\mu}D_{\mu}B - m_{0}\bar{B}B \rangle,$$

$$\mathcal{L}_{M}^{(2)} = \frac{F_{\phi}^{2}}{4} \langle u_{\mu}u^{\mu} + \chi^{+} \rangle,$$

$$\mathcal{L}_{MB}^{(1)} = \frac{D}{2} \langle \bar{B}\gamma^{\mu}\gamma_{5}\{u_{\mu}, B\} \rangle + \frac{F}{2} \langle \bar{B}\gamma^{\mu}\gamma_{5}[u_{\mu}, B] \rangle, \quad (12)$$

with

$$D_{\mu}B = \partial_{\mu}B + [\Gamma_{\mu}, B], \ \chi^{\pm} = u^{\intercal}\chi u^{\intercal} \pm u\chi u$$

$$\Gamma_{\mu} = \frac{1}{2}(u^{\dagger}\partial_{\mu}u + u\partial_{\mu}u^{\dagger}) - \frac{i}{2}(u^{\dagger}v_{\mu}u + uv_{\mu}u^{\dagger}) = -ieQA_{\mu},$$

$$u_{\mu} = i(u^{\dagger}\partial_{\mu}u - u\partial_{\mu}u^{\dagger}) + (u^{\dagger}v_{\mu}u - uv_{\nu}u^{\dagger}),$$
(13)

where $m_0 = 880$ MeV stands for the baryon mass in the chiral limit [59], v_{μ} is the vector source, $\chi = 2B_0\mathcal{M}$ with \mathcal{M} the quark mass matrix $\mathcal{M} = \text{diag}(m_q, m_q, m_s)$, and $B_0 = |\langle 0|\bar{q}q|0\rangle|/F_{\phi}^2$. In this work we take the axial vector couplings D = 0.793(18) and F = 0.476(17) determined from the semileptonic hyperon decays (SHD) [60].

The pole diagrams (a) and (b) contribute to the real part of amplitude *a* at O(p), which can be easily obtained from Eqs. (5) and (6). The five counter-terms of Eqs. (7-11) contribute to the real part of amplitudes *a* and *b* at $O(p^2)$ via the direct photon emission diagram Fig. (1c). The explicit expressions for these contributions are given in the Supplemental Material.

The contributions to amplitude *b* from loop diagrams Figs. (1d), (1e), (1f) and (1g) are of $O(p^2)$ and read,

$$b_{B_{i}B_{f}}^{(2,\text{loop})} = \sum_{B_{j}\phi} \frac{m_{\pi}^{2}}{F_{\phi}} \left(\xi_{B_{j}\phi}^{(d)} H_{S}^{(d)}(m_{i}, m_{j}, m_{f}, m_{\phi}) + \xi_{B_{j}\phi}^{(e)} H_{S}^{(e)}(m_{i}, m_{j}, m_{f}, m_{\phi}) + \xi_{B_{j}\phi}^{(f)} H_{S}^{(f)}(m_{i}, m_{j}, m_{f}, m_{\phi}) + \xi_{B_{j}\phi}^{(g)} H_{S}^{(g)}(m_{i}, m_{j}, m_{f}, m_{\phi}) \right),$$
(14)

where the coefficients $\xi_{B_j\phi}^{(d,e,f,g)}$ depend on the LECs h_D , h_F , D, and F. The explicit expressions of these coefficients and loop functions $H_S^{(d,e,f,g)}(m_i,m_j,m_f,m_{\phi})$ can be found in the Supplemental Material.

It should be noted that one can only reliably determine the imaginary part of amplitude *a* because of the long-standing S/P puzzle of the hyperon non-leptonic decays [61] and the existence of four unknown LECs $C_{\alpha,\beta,\gamma,\sigma}$. Following Ref. [44], we treat the real part of amplitude *a* as a free parameter. The imaginary parts Im $a_{B_iB_f}^{(2,\text{loop})}$ of amplitudes *a* from loop contributions are given explicitly in the Supplemental Material.

Results and discussions: With constraints from the latest measurements of hyperon non-leptonic decays [3, 51–53], we can obtain the branching fractions and asymmetry parameters of the WRHDs. We first compute the parity-conserving and

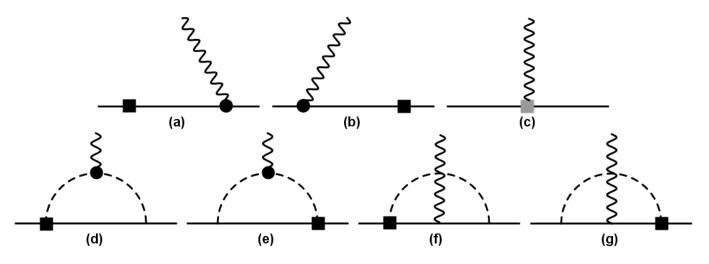


FIG. 1. Feynman diagrams contributing to amplitudes *a* and *b* of the WRHDs. They can be classified into three groups. The pole diagrams (a) and (b) contribute at LO to the real part of amplitude *a*, and the direct photon emission diagram (c) contributes at NLO to the real parts of *a* and *b*. The other diagrams contribute to amplitudes *a* and *b* at $O(p^2)$. The solid, dashed, and wiggly lines represent octet baryons, Goldstone bosons, and photons, respectively. The heavy dots denote the $O(p^2)$ vertices. The solid squares denote the LO weak interaction vertices, and the gray one arises at $O(p^2)$. In diagrams (d,e,f,g), the *P*- and *S*-wave weak vertices are of the same order, and contribute to the WRHDs at $O(p^0)$.

parity-violating amplitudes *a* and *b*. Up to $O(p^2)$, the total amplitudes are a sum of the tree and loop contributions and read:

$$a_{B_{i}B_{f}} = a_{B_{i}B_{f}}^{(1,\text{tree})} + a_{B_{i}B_{f}}^{(2,\text{tree})} + a_{B_{i}B_{f}}^{(2,\text{loop})} = \text{Re} \ a_{B_{i}B_{f}} + \text{Im} \ a_{B_{i}B_{f}}^{(2,\text{loop})},$$

$$b_{B_{i}B_{f}} = b_{B_{i}B_{f}}^{(2,\text{tree})} + b_{B_{i}B_{f}}^{(2,\text{loop})}.$$
 (15)

As mentioned above, we take the real part of amplitude *a* for each decay mode as a free parameter.

It is important to note that the only unknown LEC C_{ρ} can be determined by fitting to the branching fractions \mathcal{B} and asymmetry parameters α_{γ} of the $\Xi^0 \to \Sigma^0 \gamma$ and $\Xi^0 \to \Lambda \gamma$ decays, together with Re $a_{\Xi^0\Lambda}$ and Re $a_{\Xi^0\Sigma^0}$. The latest experimental measurements of all the WRHDs are collected in the Supplemental Material for the sake of easy reference. As shown in Table I, there exist two sets of solutions with a reasonable χ^2 /d.o.f.. The χ^2 /d.o.f. of Solution I is much smaller than that of Solution II. In addition, $b_{\Xi^0\Lambda}^{(2,tree)}$ of Solution I is smaller, thus in better agreement with the order-of magnitude estimates in naive dimensional analysis [44, 62]. Therefore, we adopt the $b_{\Xi^0\Lambda}^{(2,tree)}$ of Solution I to fix the contributions of other $b_{B_iB_f}^{(2,tree)}$.

TABLE I. Values of $b_{\Xi^0\Lambda}^{(2,\text{tree})}$, Re $a_{\Xi^0\Lambda}$ and Re $a_{\Xi^0\Sigma^0}$ determined by fitting to the experimental branching fractions \mathcal{B} and asymmetry parameters α_{γ} of the $\Xi^0 \to \Sigma^0 \gamma$ and $\Xi^0 \to \Sigma^0 \gamma$ decays.

	Solution I	Solution II
$b_{\Xi^0\Lambda}^{(2,\text{tree})}$	5.62(53)	-8.34(48)
$E^{0}\Lambda$ Re $a_{\Xi^0\Lambda}$	-9.56(34)	3.89(45)
Re $a_{\Xi^0\Sigma^0}$		32.50(61)
$\chi^2/d.o.f.$	0.04	1.22

Having obtained the contributions of $b_{B_iB_f}^{(2,\text{tree})}$, $b_{B_iB_f}^{(2,\text{loop})}$ and

Im $a_{B_i B_f}^{(2,\text{loop})}$, we can now predict the real and imaginary parts of parity-violating amplitude b and the imaginary part of parityconserving amplitude a. The numerical results can be found in the Supplemental Material. In Fig. 2, the predicted asymmetry parameters α in different approaches for the $\Lambda \rightarrow n\gamma$ decay are plotted as a function of $\sqrt{|a|^2 + |b|^2}$, which can be viewed as the branching fraction. Interestingly, only the prediction of the EOMS B_{χ} PT agrees with the latest BESIII measurement [2]. The different curves of the EOMS B_XPT and HB χ PT indicate that the asymmetry parameter α is particularly sensitive to amplitude b because the real part of amplitude *a* is a free parameter while its imaginary part is constrained by unitarity. Furthermore, we note that the results of the pole model (PM I) [63] and χ PT at tree level [48] are relatively closer to the new BESIII data. However, the vectordominance model (VDM) [64] and the other pole model (PM II) [65] are disfavored by the BESIII data.

Next, we show the predicted asymmetry parameters for the other three WRHDs as functions of $\sqrt{|a|^2 + |b|^2}$ in Fig. 3. For the $\Xi^- \to \Sigma^- \gamma$ decay, our prediction agrees better with the experimental measurement than that of the HB χ PT, and the current PDG data disfavor the results of the pole model (PM II) [65] and tree-level χ PT [48]. For the $\Sigma^+ \rightarrow p\gamma$ decay, the results predicted in all the χ PT deviate from the PDG average but our prediction is closer. However, Hara's theorem dictates that the asymmetry parameters for the $\Sigma^+ \to p\gamma$ and $\Xi^- \to$ $\Sigma^{-}\gamma$ decays should not be too large. With the constraints of the experimental branching fraction of $\Xi^- \to \Sigma^- \gamma$, the allowed range of $\alpha_{\gamma}(\Xi^- \to \Sigma^- \gamma)$ is found to be $-0.18 \sim 0.38$. Therefore, a more precise measurement of the asymmetry parameter $\alpha_{\gamma}(\Xi^{-} \to \Sigma^{-}\gamma)$ is highly desirable in order to test Hara's theorem and confirm the present experimental result. For the $\Sigma^0 \rightarrow n\gamma$ decay, which has not been measured experimentally,

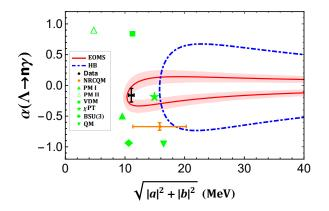


FIG. 2. Asymmetry parameter α of the $\Lambda \rightarrow n\gamma$ decay as a function of $\sqrt{|a|^2 + |b|^2}$. The red solid line denotes the results of the EOMS $B\chi$ PT and the blue dot-dashed line denotes the results of the HB χ PT. The band in lightred represents the uncertainties originating mainly from amplitude *b*. The solid point in black with *xy*errorbars corresponds to the new BESIII data [2] and that in orange is the prediction of the non-relativistic constituent quark model (NRCQM) [29]. Other symbols in green stand for the results predicted in the pole models (solid Delta: PM I [63] and hollow Delta: PM II [65]), vectordominance model (solid square: VDM) [64], chiral perturbation theory at tree level (solid star: χ PT) [48], broken SU(3) (solid rhombus: BSU(3)) [28], quark model (solid nabla: QM) [27], respectively.

we predict a lower limit for $\mathcal{B}(\Sigma^0 \to n\gamma)$, which is 8.8×10^{-13} . This result contradicts the predictions of the pole model (PM I) [63] and the non-relativistic constituent quark model (NR-CQM) [29], which should be checked by future experiments.

Summary: We showed that the latest precise measurement of the branching fraction and asymmetry parameter of the $\Lambda \rightarrow n\gamma$ by the BESIII Collaboration can be well explained in covariant baryon chiral perturbation theory with the two relevant low energy constants h_D , h_F and hyperon non-leptonic decay amplitudes determined by fitting to the latest experimental data on the $B_i \rightarrow B_f \pi$ decays and the $O(p^2)$ counterterm contributions determined by fitting to the $\Xi^0 \rightarrow \Lambda\gamma$ and $\Xi^0 \rightarrow \Sigma^0 \gamma$ decays for the first time. In addition, we predicted the asymmetry parameters for the $\Sigma^0 \rightarrow n\gamma$ decay as a function of the real part of amplitude *a*, which, if measured in the future, can serve as a highly nontrivial check on the covariant baryon chiral perturbation theory and our understanding of the weak radiative hyperon decays.

We note that although the EOMS $B_X PT$ can describe well four of the five measured WRHDs, the predicted asymmetry parameter for the $\Sigma^+ \rightarrow p\gamma$ decay do not agree with the measurements. It has long been argued that the discrepancy may provide a window to new physics beyond the standard model [66–70]. Nonetheless, to seriously consider such proposals, we need to better understand the non-perturbative strong interaction. In a series of works, Borasoy and Holstein showed that some of the long-standing problems in hyperon non-leptonic decays and WRHDs could be resolved by introducing explicitly the contribution of heavier resonances, such as the Delta, Roper, and $\Lambda(1405)$ multiplets [48, 71, 72].

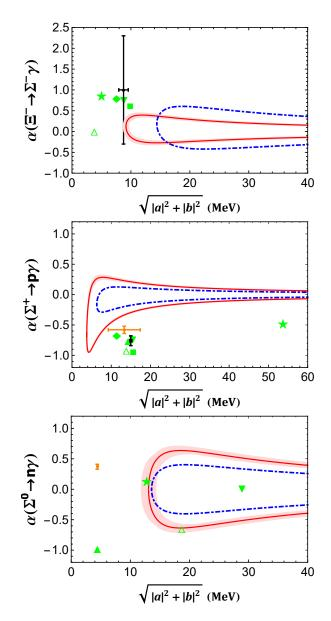


FIG. 3. Same as Fig. 2 but for the $\Xi^- \to \Sigma^- \gamma$, $\Sigma^+ \to p\gamma$, and $\Sigma^0 \to n\gamma$ decays.

However, such studies need to be carefully reexamined. For instance, the predicted decay parameters for $\Xi^0 \rightarrow \Sigma^0 \gamma$ and $\Xi^0 \rightarrow \Lambda \gamma$ in Ref. [48] are 0.15 and 0.46, respectively, in sharp conflict with the latest experimental data. We further note that the results of the present work are also important for studies of rare hyperon decays in searches for beyond the standard model physics [73, 74].

Acknowledgments: This work is supported in part by the National Natural Science Foundation of China under Grants No.11735003, No.11975041, and No.11961141004. RXS acknowledges support from the National Natural Science Foundation of China under Grants No.12147145 and Project funded by China Postdoctoral Science Foundation No.2021M700343. JXL acknowledges support from the National Natural Science Foundation of China under Grant No.12105006 and China Postdoctoral Science Foundation under Grant No. 2021M690008.

- * Corresponding author: lisheng.geng@buaa.edu.cn
- J. Lach and P. Zenczykowski, Int. J. Mod. Phys. A 10, 3817 (1995).
- [2] M. Ablikim *et al.* (BESIII), (2022), arXiv:2206.10791 [hep-ex].
- [3] P. A. Zyla *et al.* (Particle Data Group), PTEP **2020**, 083C01 (2020).
- [4] S. F. Biagi et al., Z. Phys. C 30, 201 (1986).
- [5] A. J. Noble et al., Phys. Rev. Lett. 69, 414 (1992).
- [6] K. D. Larson et al., Phys. Rev. D 47, 799 (1993).
- [7] P. Zenczykowski, Acta Phys. Polon. B 51, 2111 (2020), arXiv:2009.12552 [hep-ph].
- [8] Y. Hara, Phys. Rev. Lett. 12, 378 (1964).
- [9] L. K. Gershwin, M. Alston-Garnjost, R. O. Bangerter, A. Barbaro-Galtieri, T. S. Mast, F. T. Solmitz, and R. D. Tripp, Phys. Rev. 188, 2077 (1969).
- [10] A. Manz, S. Reucroft, R. Settles, G. Wolf, J. Marraffino, C. Roos, J. Waters, and M. Webster, Phys. Lett. B 96, 217 (1980).
- [11] S. F. Biagi *et al.* (Bristol-Geneva-Heidelberg-Lausanne-Queen Mary Coll-Rutherford), Z. Phys. C 28, 495 (1985).
- [12] M. Kobayashi, J. Haba, T. Homma, H. Kawai, K. Miyake, T. S. Nakamura, N. Sasao, and Y. Sugimoto, Phys. Rev. Lett. 59, 868 (1987).
- [13] N. P. Hessey et al., Z. Phys. C 42, 175 (1989).
- [14] M. Foucher et al. (E761), Phys. Rev. Lett. 68, 3004 (1992).
- [15] S. Timm et al. (E761), Phys. Rev. D 51, 4638 (1995).
- [16] N. Yeh et al., Phys. Rev. D 10, 3545 (1974).
- [17] C. James *et al.*, Phys. Rev. Lett. **64**, 843 (1990), [Erratum: Phys.Rev.Lett. 89, 169901 (2002)].
- [18] V. Fanti et al. (NA48), Eur. Phys. J. C 12, 69 (2000).
- [19] A. Lai *et al.* (NA48), Phys. Lett. B 584, 251 (2004), arXiv:hepex/0401027.
- [20] J. R. Batley *et al.*, Phys. Lett. B **693**, 241 (2010), arXiv:1009.3844 [hep-ex].
- [21] J. R. Bensinger et al., Phys. Lett. B 215, 195 (1988).
- [22] S. Teige *et al.*, Phys. Rev. Lett. **63**, 2717 (1989), [Erratum: Phys.Rev.Lett. 89, 169902 (2002)].
- [23] A. Alavi-Harati *et al.* (KTeV), Phys. Rev. Lett. **86**, 3239 (2001), arXiv:hep-ex/0012031.
- [24] S. F. Biagi *et al.* (Bristol-Geneva-Heidelberg-Lausanne-Queen Mary Coll-Rutherford), Z. Phys. C 35, 143 (1987).
- [25] T. Dubbs et al. (E761), Phys. Rev. Lett. 72, 808 (1994).
- [26] It is interesting to note that the signs of the asymmetry parameters for $\Xi^0 \rightarrow \Lambda \gamma$ and $\Xi^0 \rightarrow \Sigma^0 \gamma$ were wrongly assigned in the first measurements [17, 22], i.e., $\alpha_{\gamma}(\Xi^0 \rightarrow \Sigma^0 \gamma) = 0.20 \pm 0.32 \pm$ $0.05, \alpha_{\gamma}(\Xi^0 \rightarrow \Lambda^0 \gamma) = 0.43 \pm 0.44$. In 2000, the KTeV Collaboration reported a new measurement of the asymmetry parameter $\alpha_{\gamma}(\Xi^0 \rightarrow \Sigma^0 \gamma) = -0.63 \pm 0.09$ [23]. Three years later, the NA48 experiment at the CERN SPS also re-measured the asymmetry parameter $\alpha_{\gamma}(\Xi^0 \rightarrow \Lambda \gamma) = -0.78 \pm 0.18 \pm 0.06$ [19]. These two asymmetry parameters were revised in 2010 by the NA48/1 Collaboration [20], yielding $\alpha(\Xi^0 \rightarrow \Lambda \gamma) = -0.704 \pm 0.019 \pm$ 0.064 and $\alpha(\Xi^0 \rightarrow \Sigma^0 \gamma) = -0.729 \pm 0.030 \pm 0.076$. Compared with the previous measurements [17, 22], the asymmetry parameters have changed significantly.

- [27] E. N. Dubovik, V. S. Zamiralov, S. Lepshokov, and A. E. Shkolnikov, Phys. Atom. Nucl. 71, 136 (2008).
- [28] P. Zenczykowski, Phys. Rev. D 73, 076005 (2006), arXiv:hepph/0512122.
- [29] P.-Y. Niu, J.-M. Richard, Q. Wang, and Q. Zhao, Chin. Phys. C 45, 013101 (2021), arXiv:2007.09621 [hep-ph].
- [30] R.-M. Wang, X.-D. Cheng, Y.-Y. Fan, J.-L. Zhang, and Y.-G. Xu, J. Phys. G 48, 085001 (2021), arXiv:2008.06624 [hep-ph].
- [31] S. Weinberg, Physica A 96, 327 (1979).
- [32] J. Gasser and H. Leutwyler, Annals Phys. 158, 142 (1984).
- [33] J. Gasser, M. E. Sainio, and A. Svarc, Nucl. Phys. B 307, 779 (1988).
- [34] S. Weinberg, Phys. Lett. B 251, 288 (1990).
- [35] G. Burdman and J. F. Donoghue, Phys. Lett. B 280, 287 (1992).
- [36] S. Scherer and M. R. Schindler, A Primer for Chiral Perturbation Theory, Vol. 830 (2012).
- [37] E. E. Jenkins and A. V. Manohar, Phys. Lett. B 255, 558 (1991).
- [38] V. Bernard, N. Kaiser, and U.-G. Meissner, Int. J. Mod. Phys. E 4, 193 (1995), arXiv:hep-ph/9501384.
- [39] T. Becher and H. Leutwyler, Eur. Phys. J. C 9, 643 (1999), arXiv:hep-ph/9901384.
- [40] J. Gegelia and G. Japaridze, Phys. Rev. D 60, 114038 (1999), arXiv:hep-ph/9908377.
- [41] T. Fuchs, J. Gegelia, G. Japaridze, and S. Scherer, Phys. Rev. D 68, 056005 (2003), arXiv:hep-ph/0302117.
- [42] L. Geng, Front. Phys. (Beijing) 8, 328 (2013), arXiv:1301.6815 [nucl-th].
- [43] H. Neufeld, Nucl. Phys. B 402, 166 (1993).
- [44] E. E. Jenkins, M. E. Luke, A. V. Manohar, and M. J. Savage, Nucl. Phys. B 397, 84 (1993), arXiv:hep-ph/9210265.
- [45] J. W. Bos, D. W. Chang, S. C. Lee, Y. C. Lin, and H. H. Shih, Phys. Rev. D 51, 6308 (1995), arXiv:hep-ph/9412354.
- [46] J. W. Bos, D. Chang, S. C. Lee, Y. C. Lin, and H. H. Shih, Phys. Rev. D 54, 3321 (1996), arXiv:hep-ph/9601299.
- [47] J. W. Bos, D. Chang, S. C. Lee, Y. C. Lin, and H. H. Shih, Phys. Rev. D 57, 4101 (1998), arXiv:hep-ph/9611260.
- [48] B. Borasoy and B. R. Holstein, Phys. Rev. D 59, 054019 (1999), arXiv:hep-ph/9902431.
- [49] E. E. Jenkins, Nucl. Phys. B 375, 561 (1992).
- [50] M. Ablikim *et al.* (BESIII), Nature Phys. **15**, 631 (2019), arXiv:1808.08917 [hep-ex].
- [51] M. Ablikim et al., (2022), arXiv:2204.11058 [hep-ex].
- [52] M. Ablikim *et al.* (BESIII), Nature **606**, 64 (2022), arXiv:2105.11155 [hep-ex].
- [53] D. G. Ireland, M. Döring, D. I. Glazier, J. Haidenbauer, M. Mai, R. Murray-Smith, and D. Rönchen, Phys. Rev. Lett. **123**, 182301 (2019), arXiv:1904.07616 [nucl-ex].
- [54] L. S. Geng, J. Martin Camalich, L. Alvarez-Ruso, and M. J. Vicente Vacas, Phys. Rev. Lett. **101**, 222002 (2008), arXiv:0805.1419 [hep-ph].
- [55] J.-X. Lu, C.-X. Wang, Y. Xiao, L.-S. Geng, J. Meng, and P. Ring, Phys. Rev. Lett. **128**, 142002 (2022), arXiv:2111.07766 [nucl-th].
- [56] L. S. Geng, J. Martin Camalich, and M. J. Vicente Vacas, Phys. Lett. B 676, 63 (2009), arXiv:0903.0779 [hep-ph].
- [57] CPS is CP followed by the SU(3) transformation of $u \rightarrow -u, d \rightarrow s, s \rightarrow d$ which exchanges s and d quarks [?].
- [58] A few remarks are in order. First, a sixth counterterm appears in Ref. [43], which can be easily shown to be redundant using the Cayley-Hamilton identity and noting that \overline{B} , B, Q, and λ are all traceless, and $[\lambda, Q] = 0$. Second, in Ref. [46], the authors introduced explicitly two terms at O(p) that break the U-spin symmetry and contribute to the WRHDs of Ξ^- and Σ^+ . We donot introduce such terms in the present work.

- [59] X. L. Ren, L. S. Geng, J. Martin Camalich, J. Meng, and H. Toki, JHEP 12, 073 (2012), arXiv:1209.3641 [nucl-th].
- [60] In our work, the central value of each axial vector coupling is the average of the two central values determined by fitting to the SHD data and SHD + lattice QCD data in Ref. [?]. We treat the differences between the central values obtained by the two fittings as systematic uncertainties. The total uncertainties are the statistical and the systematic errors added in quadrature.
- [61] B. R. Holstein, Int. J. Mod. Phys. E 9, 359 (2000), arXiv:hepph/0010125.
- [62] A. Manohar and H. Georgi, Nucl. Phys. B 234, 189 (1984).
- [63] M. B. Gavela, A. Le Yaouanc, L. Oliver, O. Pene, J. C. Raynal, and T. N. Pham, Phys. Lett. B 101, 417 (1981).
- [64] P. Zenczykowski, Phys. Rev. D 44, 1485 (1991).
- [65] G. Nardulli, Phys. Lett. B 190, 187 (1987).
- [66] P. L. Cho and M. Misiak, Phys. Rev. D 49, 5894 (1994), arXiv:hep-ph/9310332.
- [67] K. Fujikawa and A. Yamada, Phys. Rev. D 49, 5890 (1994).
- [68] F. Gabbiani, E. Gabrielli, A. Masiero, and L. Silvestrini, Nucl. Phys. B 477, 321 (1996), arXiv:hep-ph/9604387.
- [69] X.-G. He and G. Valencia, Phys. Rev. D 61, 075003 (2000), arXiv:hep-ph/9908298.
- [70] J. Tandean, Phys. Rev. D 61, 114022 (2000), arXiv:hepph/9912497.
- [71] B. Borasoy and B. R. Holstein, Eur. Phys. J. C 6, 85 (1999), arXiv:hep-ph/9805430.
- [72] B. Borasoy and B. R. Holstein, Phys. Rev. D 59, 094025 (1999), arXiv:hep-ph/9902351.
- [73] L.-S. Geng, J. M. Camalich, and R.-X. Shi, JHEP 02, 178 (2022), arXiv:2112.11979 [hep-ph].
- [74] X.-G. He, J. Tandean, and G. Valencia, JHEP 10, 040 (2018), arXiv:1806.08350 [hep-ph].
- [75] H. Sugawara, Prog. Theor. Phys. 31, 213 (1964).
- [76] B. W. Lee, Phys. Rev. Lett. 12, 83 (1964).
- [77] X.-G. He, J. Tandean, and G. Valencia, Phys. Rev. D 72, 074003 (2005), arXiv:hep-ph/0506067.

SUPPLEMENTARY MATERIAL FOR "WEAK RADIATIVE HYPERON DECAYS IN COVARIANT BARYON CHIRAL PERTURBATION THEORY"

In this supplemental material, we provide some details that are useful to understand the results presented in the main text.

Contributions to the real parts of amplitudes *a* and *b* from the pole diagrams Figs. (1a), (1b) and the direct photon emission diagram Fig. (1c)

From the relevant Lagrangian terms, one can easily obtain the real parts of amplitudes a from the pole diagrams Figs. (1a) and (1b), which are counted as of O(p),

$$\begin{aligned} a_{\Lambda n}^{(1,\text{tree})} &= \frac{m_{\pi}^{2} F_{\phi}}{2m_{B}} \left[\frac{1}{\sqrt{3}} \left(h_{D} + 3h_{F} \right) \frac{\mu_{n}^{(2)} - \mu_{\Lambda}^{(2)}}{m_{\Lambda} - m_{n}} \right. \\ &- \left(h_{D} - h_{F} \right) \frac{\mu_{\Lambda\Sigma^{0}}^{(2)}}{m_{\Sigma^{0}} - m_{n}} \right], \\ a_{\Sigma^{+}p}^{(1,\text{tree})} &= \frac{m_{\pi}^{2} F_{\phi}}{2m_{B}} \left[-\sqrt{2} \left(h_{D} - h_{F} \right) \frac{\mu_{p}^{(2)} - \mu_{\Sigma^{+}}^{(2)}}{m_{\Sigma^{-}} - m_{p}} \right], \\ a_{\Sigma^{0}n}^{(1,\text{tree})} &= \frac{m_{\pi}^{2} F_{\phi}}{2m_{B}} \left[\left(h_{D} - h_{F} \right) \frac{\mu_{\Sigma^{0}}^{(2)} - \mu_{\Sigma^{0}}^{(2)}}{m_{\Lambda} - m_{n}} \right], \\ a_{\Xi^{0}\Lambda}^{(1,\text{tree})} &= \frac{m_{\pi}^{2} F_{\phi}}{2m_{B}} \left[\frac{1}{\sqrt{3}} \left(h_{D} - 3h_{F} \right) \frac{\mu_{\Lambda}^{(2)} - \mu_{\Xi^{0}}^{(2)}}{m_{\Xi^{0}} - m_{\Lambda}} \right], \\ a_{\Xi^{0}\Lambda}^{(1,\text{tree})} &= \frac{m_{\pi}^{2} F_{\phi}}{2m_{B}} \left[\left(h_{D} + h_{F} \right) \frac{\mu_{\Sigma^{0}}^{(2)} - \mu_{\Xi^{0}}^{(2)}}{m_{\Xi^{0}} - m_{\Sigma^{0}}} \right], \\ a_{\Xi^{0}\Sigma^{0}}^{(1,\text{tree})} &= \frac{m_{\pi}^{2} F_{\phi}}{2m_{B}} \left[\left(h_{D} + h_{F} \right) \frac{\mu_{\Sigma^{0}}^{(2)} - \mu_{\Xi^{0}}^{(2)}}{m_{\Xi^{0}} - m_{\Sigma^{0}}} \right], \\ a_{\Xi^{-}\Sigma^{-}}^{(1,\text{tree})} &= \frac{m_{\pi}^{2} F_{\phi}}{2m_{B}} \left[\sqrt{2} \left(h_{D} + h_{F} \right) \frac{\mu_{\Sigma^{0}}^{(2)} - \mu_{\Sigma^{0}}^{(2)}}{m_{\Xi^{-}} - m_{\Sigma^{-}}} \right], \end{aligned}$$
(16)

where the number in the superscript of amplitude *a* represents the chiral order and $\mu_B^{(2)}$ are the experimental baryon magnetic moments. We note that our results agree with those of Ref. [44].

The counter-term contributions at $O(p^2)$ to the real parts of amplitudes *a* and *b* from the direct photon emission diagram Fig. (1c) are given in Table II. The counter-term contributions $B_{B_{i}B_{j}}^{(2,\text{tree})}$ for each weak decay can be expressed in terms of the same LEC C_{ρ} , which implies the following relations:

$$b_{\Xi^{0}\Sigma^{0}}^{(2,\text{tree})} = \sqrt{3}b_{\Xi^{0}\Lambda}^{(2,\text{tree})}, \quad b_{\Lambda n}^{(2,\text{tree})} = -b_{\Xi^{0}\Lambda}^{(2,\text{tree})}, \\ b_{\Sigma^{0}n}^{(2,\text{tree})} = -\sqrt{3}b_{\Xi^{0}\Lambda}^{(2,\text{tree})}, \quad b_{\Sigma^{+}p}^{(2,\text{tree})} = 0, \quad b_{\Xi^{-}\Sigma^{-}}^{(2,\text{tree})} = 0.$$
(17)

Contributions to the imaginary parts of amplitudes *a* from loop diagrams

Plugging the *P*-wave weak vertex $-iG_F m_{\pi}^2 \bar{B}A_P \gamma_5 B$ into the loop diagrams, one obtains the contributions to the imaginary parts of amplitudes *a* which are of $O(p^2)$:

$$\operatorname{Im} a_{\Lambda n}^{(2,\operatorname{loop})} = \frac{m_{\pi}^{2}}{F_{\pi}} A_{P}(\Lambda \bar{p}\pi^{+}) g_{A}(p\bar{n}\pi^{-}) \\
\times \operatorname{Im} \left[H_{P}^{(d)}(m_{\Lambda}, m_{p}, m_{n}, m_{\pi}) - H_{P}^{(f)}(m_{\Lambda}, m_{p}, m_{n}, m_{\pi}) \right], \\
\operatorname{Im} a_{\Sigma^{+}p}^{(2,\operatorname{loop})} = -\frac{m_{\pi}^{2}}{F_{\pi}} A_{P}(\Sigma^{+}\bar{n}\pi^{-}) g_{A}(n\bar{p}\pi^{+}) \\
\times \operatorname{Im} \left[H_{P}^{(d)}(m_{\Sigma^{+}}, m_{n}, m_{p}, m_{\pi}) \right] \\
- \frac{m_{\pi}^{2}}{F_{\pi}} A_{P}(\Sigma^{+}\bar{p}\pi^{0}) g_{A}(p\bar{p}\pi^{0}) \\
\times \operatorname{Im} \left[H_{P}^{(f)}(m_{\Sigma^{+}}, m_{p}, m_{p}, m_{\pi}) \right], \\
\operatorname{Im} a_{\Xi^{-}\Sigma^{-}}^{(2,\operatorname{loop})} = \frac{m_{\pi}^{2}}{F_{\pi}} A_{P}(\Xi^{-}\bar{\Lambda}\pi^{+}) g_{A}(\Lambda\bar{\Sigma}^{-}\pi^{-}) \\
\times \operatorname{Im} \left[H_{P}^{(d)}(m_{\Xi^{-}}, m_{\Lambda}, m_{\Sigma^{-}}, m_{\pi}) \right], \\
\operatorname{Im} a_{\Sigma^{0}n}^{(2,\operatorname{loop})} = 0, \quad \operatorname{Im} a_{\Xi^{0}\Lambda}^{(2,\operatorname{loop})} = 0, \quad \operatorname{Im} a_{\Xi^{0}\Sigma^{0}}^{(2,\operatorname{loop})} = 0, \quad (18)$$

where A_P are the *P*-wave hyperon non-leptonic decay amplitudes, and g_A is the strong interaction coupling determined by the LECs *D* and *F*. The coefficients A_p , g_A and loop functions $H_p^{(d,f)}(m_i, m_j, m_f, m_\phi)$ can be found in the following.

The loop functions contributing to the imaginary parts of amplitudes *a* read explicitly:

$$\begin{aligned} H_{p}^{(d)}(m_{i},m_{j},m_{f},m_{\phi}) &= \int_{0}^{1} dx \int_{0}^{1-x} dy \left[2t_{A} \left(m_{f}^{2}x^{2}(x+y-1) + m_{i}^{2}xy(1-x) - m_{i}m_{j}xy - m_{i}m_{f}xy + m_{j}m_{f}x(x+y) \right) + 4t_{B}(3x-1) \\ &- 4d_{B}x \right], \end{aligned}$$
(19)
$$\begin{aligned} H_{p}^{(f)}(m_{i},m_{j},m_{f},m_{\phi}) &= \int_{0}^{1} dx \int_{0}^{1-x} dy \left[2t_{A} \left(m_{f}^{2}x(x+y-1)^{2} + m_{i}^{2}xy(1-x-y) - m_{j}^{2}y + m_{i}m_{j}xy + m_{i}m_{f}xy - m_{j}m_{f}(x^{2}-2x+xy+1) \right) \\ &+ 4t_{B}(3x+3y-2) \\ &- 4d_{B}(x+y-1) \right]. \end{aligned}$$
(20)

The loop functions contributing to the real and imaginary parts of amplitudes *b* are as follows:

$$\begin{aligned} H_{S}^{(d)}(m_{i},m_{j},m_{f},m_{\phi}) &= \int_{0}^{1} dx \int_{0}^{1-x} dy \Big[2t_{A} \Big(m_{f}^{2} x^{2} (x+y-1) \\ &+ m_{i}^{2} xy (1-x) + m_{i} m_{j} xy + m_{i} m_{f} xy \end{aligned}$$

TABLE II. Contributions to the real parts of amplitudes *a* and *b* from the direct photon emission diagram Fig. (1c). The normalization $2(eG_F)^{-1}$ has been factored out.

	$\Lambda \to n \gamma$	$\Sigma^{\scriptscriptstyle +} \to p \gamma$	$\Sigma^0 \to n\gamma$	$\Xi^0 ightarrow \Lambda \gamma$	$\Xi^0\to\Sigma^0\gamma$	$\Xi^-\to\Sigma^-\gamma$
$a^{(2,\text{tree})}$ $b^{(2,\text{tree})}$	$\frac{2C_{\alpha}-C_{\beta}-C_{\gamma}+2C_{\sigma}}{3\sqrt{6}}$	$\frac{2C_{\beta}-C_{\gamma}}{3}$	$\frac{\frac{C_{\beta}+C_{\gamma}}{3\sqrt{2}}}{C_{\rho}}$	$-\frac{C_{\alpha}-2C_{\beta}-2C_{\gamma}+C_{\sigma}}{3\sqrt{6}}$	$\frac{\frac{C_{\alpha}+C_{\sigma}}{3\sqrt{2}}}{C_{\rho}}$	$\frac{2C_{\sigma}-C_{\alpha}}{3}$
<i>D</i> ^(2,ucc)	$-\frac{p}{\sqrt{6}}$	0	$-\frac{p}{\sqrt{2}}$	$\frac{\overline{P}}{\sqrt{6}}$	$\frac{P}{\sqrt{2}}$	0

$$+ m_{j}m_{f}x(x+y) + 4t_{B}(3x-1) - 4d_{B}x], \qquad (21)$$

$$H_{S}^{(e)}(m_{i},m_{j},m_{f},m_{\phi}) = \int_{0}^{1} dx \int_{0}^{1-x} dy [2t_{A} + x(m_{f}^{2}x(x-1)(x+y-1) - m_{i}^{2}x^{2}y + m_{i}m_{j}x(1-y) - m_{i}m_{f}x(x+y-1) - m_{j}m_{f}x(x+y-1) + 4t_{B}(3x-1) - m_{j}m_{f}x(x+y-1)) + 4t_{B}(3x-1) - 4d_{B}x], \qquad (22)$$

$$H_{S}^{(f)}(m_{i},m_{j},m_{f},m_{\phi}) = \int_{0}^{1} dx \int_{0}^{1-x} dx \left[2t_{A} + t_{B}(x-1) + t_{B}($$

$$H_{S}^{(j)}(m_{i}, m_{j}, m_{f}, m_{\phi}) = \int_{0}^{0} dx \int_{0}^{0} dy \left[2t_{A} \left(m_{f}^{2} x(x+y-1)^{2} + m_{i}^{2} xy(1-x-y) - m_{j}^{2} y - m_{i} m_{j} xy - m_{i} m_{f} xy - m_{j} m_{f} (x^{2} - 2x + xy + 1) \right) + 4t_{B} (3x + 3y - 2) - 4d_{B} (x+y-1) \right],$$
(23)

$$H_{S}^{(g)}(m_{i}, m_{j}, m_{f}, m_{\phi}) = \int_{0}^{1} dx \int_{0}^{1-x} dy \left[2t_{A} \left(m_{f}^{2} xy(1 - x - y) + m_{i}^{2} xy^{2} - m_{j}^{2}(1 - x - y) + m_{f}(m_{i} + m_{j})x(x + y - 1) + m_{i}m_{j}(x + xy - 1) + 2t_{B}(2 - 6y) + 4d_{B}y \right],$$
(24)

with

$$t_{A} = \frac{1}{32\pi^{2}} \frac{1}{\Delta},$$

$$t_{B} = \frac{1}{64\pi^{2}} (\log[\frac{\Delta}{\mu^{2}}] + 1),$$

$$d_{B} = -\frac{1}{64\pi^{2}}.$$
(25)

where $\Delta = xy(m_f^2 - m_i^2) + (1 - x)(m_{\phi}^2 - xm_f^2) + xm_j^2 - i\epsilon$ for the loop functions of Feynman diagrams of Figs. (1d) and (1e), and Δ corresponding to Feynman diagrams of Figs. (1f) and (1g) is $xy(m_f^2 - m_i^2) + (1 - x)(m_j^2 - xm_f^2) + xm_{\phi}^2 - i\epsilon$. In obtaining the above results, we have used the $\overline{\text{MS}}$ scheme to regulate the loop functions. For the renormalization scale, we take $\mu = 1$ GeV.

We have checked that the loop functions obtained in the EOMS scheme except for $H_p^{(d,f)}$ agree with those of Ref. [43], because there the loop functions $H_p^{(d,f)}$ were calculated at $O(p^3)$. We have verified that our Im a for the loop functions $H_p^{(d,f)}$ at $O(p^2)$ are consistent with those dictated by unitarity.

In Tables III and IV, we provide the coefficients appearing

in the loop contributions to the real and imaginary parts of amplitudes b and the imaginary parts of amplitudes a.

TABLE III. Coefficients of the loop contributions to the imaginary parts of amplitudes a.

	A_p	g_A
$\Lambda \rightarrow n\gamma$	$A_P(\Lambda\bar{p}\pi^+)=11.61(19)$	$g_A(p\bar{n}\pi^-) = -\frac{D+F}{\sqrt{2}}$
$\Sigma^+ \to p\gamma$	$A_P(\Sigma^+ \bar{n} \pi^-) = 18.56(10)$	$g_A(n\bar{p}\pi^+) = -\frac{D+F}{\sqrt{2}}$
2 · p7	$A_P(\Sigma^+ \bar{p}\pi^0) = 12.94(40)$	$g_A(p\bar{p}\pi^0) = -\frac{D+F}{2}$
$\Xi^- ightarrow \Sigma^- \gamma$	$A_P(\Xi^- \bar{\Lambda} \pi^+) = 6.26(16)$	$g_A(\Lambda \bar{\Sigma}^- \pi^-) = -\frac{D}{\sqrt{3}}$

Values of LECs h_D , h_F and hyperon non-leptonic decay amplitudes

As mentioned in the main text, one needs to know the values of LECs h_D , h_F and the hyperon non-leptonic decay amplitudes in order to predict the parity-conserving and parityviolating amplitudes a and b. These relevant values were determined by fitting to the 1992 PDG data for hyperon nonleptonic decays [49]. However, the most recent experimental data [3, 50–53] have changed significantly compared to the previous PDG averages. Especially, the latest BESIII measurement of the Λ baryon decay parameter $\alpha_{\pi}(\Lambda \rightarrow p\pi^{-})$ [50– 53] is larger than the earlier PDG average by more than 5σ . We note that the BESIII Collaboration in 2019 [50] and 2022 [51] used the same method to measure $\alpha_{\pi}(\Lambda \rightarrow p\pi^{-})$ and obtained similar results, but the uncertainty of the BE-SIII measurement in 2022 [51] is smaller. As a result, we have taken the value of $\alpha_{\pi}(\Lambda \rightarrow p\pi^{-})$ as an average obtained in three different measurements [51-53](see Table V). The above discussion shows that the results obtained in Ref [49] are out of date. Therefore, we need to update the study of hyperon non-leptonic decays and check how the latest data affect the values of the LECs h_D , h_F and hyperon non-leptonic decay amplitudes.

The hyperon non-leptonic decay amplitudes for the octetto-octet transitions have the following form

$$\mathcal{M}(B_i \to B_f \pi) = i G_F m_\pi^2 \bar{B}_f \left(A_S - A_P \gamma_5 \right) B_i, \qquad (26)$$

where the dimensionless A_S and A_P denote S- and P-wave amplitudes, respectively. One should note that A_P is of order m_B despite that $\bar{B}_f \gamma_5 B_i$ is suppressed by $1/m_B$. As a result, the P-wave contribution to the total amplitude is of the same order as the S-wave contribution, both of which are $O(p^0)$. This

	~				
Decay modes	$\xi^{(d)}_{B_{j\phi}}$ $\xi^{(e)}_{B_{j\phi}}$		$\xi^{(f)}_{B_{j}\phi}$	$\xi^{(g)}_{B_{j}\phi}$	
	$\xi^{(d)}_{\bar{\Sigma}^{-}K^{-}} = -\frac{h_{D}(D-F)}{\sqrt{3}}$	$\xi^{(e)}_{\bar{\Sigma}^-\pi^-} = \frac{D(h_D - h_F)}{\sqrt{3}}$	$\xi_{\bar{\Sigma}^{-}K^{-}}^{(f)} = \frac{h_D(D-F)}{\sqrt{3}}$	$\xi^{(g)}_{\bar{\Sigma}^-\pi^-} = -\frac{D(h_D - h_F)}{\sqrt{3}}$	
$\Lambda \to n \gamma$	$\xi^{(d)}_{\bar{p}\pi^+} = \frac{(D+F)(h_D+3h_F)}{2\sqrt{3}}$	$\xi^{(e)}_{\bar{p}K^+} = -\tfrac{(D+3F)(h_D+h_F)}{2\sqrt{3}}$	$\xi^{(f)}_{\bar{p}\pi^+} = - \tfrac{(D+F)(h_D+3h_F)}{2\sqrt{3}}$	$\xi^{(g)}_{\bar{p}K^+} = \frac{(D+3F)(h_D+h_F)}{2\sqrt{3}}$	
		$\xi^{(e)}_{\bar{\Sigma}^+\pi^+} = 0.06\cdot \tfrac{D}{\sqrt{3}}$		$\xi^{(g)}_{\bar{\Sigma}^+\pi^+} = -0.06 \cdot \frac{D}{\sqrt{3}}$	
	$\xi_{\bar{\Lambda}K^{-}}^{(d)} = \frac{h_D(D+3F)}{3\sqrt{2}}$	$\xi^{(e)}_{\bar{\Lambda}\pi^-} = -\frac{D(h_D + 3h_F)}{3\sqrt{2}}$	$\xi^{(f)}_{\bar{\Sigma}^{+}K^{0}} = -\frac{(h_{D} - h_{F})(D - F)}{\sqrt{2}}$	$\xi_{\bar{p}K^0}^{(g)} = \frac{(h_D - h_F)(D - F)}{\sqrt{2}}$	
$\Sigma^+ \to p \gamma$	$\xi_{\bar{\Sigma}^0 K^-}^{(d)} = \frac{h_F(D-F)}{\sqrt{2}}$	$\xi^{(e)}_{\bar{\Sigma}^0\pi^-} = -\frac{F(h_D - h_F)}{\sqrt{2}}$	$\xi^{(f)}_{\bar{p}\pi^0} = -\frac{(h_D - h_F)(D + F)}{2\sqrt{2}}$	$\xi_{\bar{p}\pi^0}^{(g)} = -\frac{F(h_D - h_F)}{\sqrt{2}}$	
	$\xi^{(d)}_{\bar{n}\pi^-} = -0.06 \cdot \frac{D+F}{\sqrt{2}}$		$\xi_{\bar{p}\eta}^{(f)} = -\frac{(h_D - h_F)(D - 3F)}{2\sqrt{2}}$	$\xi^{(g)}_{\bar{p}\eta} = \frac{D(h_D - h_F)}{\sqrt{2}}$	
	$\xi^{(d)}_{\bar{\Sigma}^-K^-}=-h_F(D-F)$	$\xi^{(e)}_{\bar{\Sigma}^-\pi^-}=F(h_D-h_F)$	$\xi^{(f)}_{\bar{\Sigma}^-K^-}=h_F(D-F)$	$\xi^{(g)}_{\bar{\Sigma}^-\pi^-} = -F(h_D - h_F)$	
$\Sigma^0 \to n\gamma$	$\xi^{(d)}_{\bar{p}\pi^+} = - \tfrac{(h_D - h_F)(D + F)}{2}$	$\xi_{\bar{p}K^+}^{(e)} = \frac{(h_D + h_F)(D - F)}{2}$	$\xi_{\bar{p}\pi^+}^{(f)} = \frac{(h_D - h_F)(D + F)}{2}$	$\xi^{(g)}_{\bar{p}K^+} = - \tfrac{(h_D + h_F)(D - F)}{2}$	
		$\xi^{(e)}_{\bar{\Sigma}^{+}\pi^{+}} = -0.06F$		$\xi^{(g)}_{\bar{\Sigma}^{+}\pi^{+}}=0.06F$	
$\Xi^0 o \Lambda \gamma$	$\xi^{(d)}_{\bar{\Sigma}^+\pi^+} = -\frac{D(h_D + h_F)}{\sqrt{3}}$	$\xi^{(e)}_{\bar{\Sigma}^{+}K^{+}} = \frac{h_D(D+F)}{\sqrt{3}}$	$\xi_{\bar{\Sigma}^+\pi^+}^{(f)} = \frac{D(h_D + h_F)}{\sqrt{3}}$	$\xi^{(g)}_{\bar{\Sigma}^+K^+} = -\frac{h_D(D+F)}{\sqrt{3}}$	
	$\xi^{(d)}_{\bar{\Xi}^-K^-} = \frac{(h_D - h_F)(D - 3F)}{2\sqrt{3}}$	$\xi^{(e)}_{\bar{\Xi}^-\pi^-} = -\frac{(h_D-3h_F)(D-F)}{2\sqrt{3}}$	$\xi^{(f)}_{\bar{z}^-K^-} = -\frac{(h_D - h_F)(D - 3F)}{2\sqrt{3}}$	$\xi^{(g)}_{\bar{\Xi}^-\pi^-} = \frac{(h_D - 3h_F)(D - F)}{2\sqrt{3}}$	
$\Xi^0 o \Sigma^0 \gamma$	$\xi^{(d)}_{\bar{\Sigma}^+\pi^+}=F(h_D+h_F)$	$\xi^{(e)}_{\bar{\Sigma}^+K^+}=-h_F(D+F)$	$\xi^{(f)}_{\bar{\Sigma}^+\pi^+}=-F(h_D+h_F)$	$\xi^{(g)}_{\bar{\Sigma}^+K^+}=h_F(D+F)$	
	$\xi^{(d)}_{\bar{\Xi}^- K^-} = - \tfrac{(h_D - h_F)(D + F)}{2}$	$\xi^{(e)}_{\bar{\Xi}^{-}\pi^{-}} = \frac{(h_{D} + h_{F})(D - F)}{2}$	$\xi^{(f)}_{\bar{\Xi}^-K^-} = \frac{(h_D - h_F)(D + F)}{2}$	$\xi^{(g)}_{\bar{\Xi}^-\pi^-} = -\tfrac{(h_D + h_F)(D-F)}{2}$	
$\Xi^- o \Sigma^- \gamma$	$\xi_{\bar{\Lambda}\pi^+}^{(d)} = \frac{D(h_D - 3h_F)}{3\sqrt{2}}$	$\xi_{\bar{\Lambda}K^+}^{(e)} = -\frac{h_D(D-3F)}{3\sqrt{2}}$	$\xi_{\bar{z}^{-}\pi^{0}}^{(f)} = -\frac{F(h_{D}+h_{F})}{\sqrt{2}}$	$\xi_{\hat{\Xi}^{-}\pi^{0}}^{(g)} = \frac{(h_{D} + h_{F})(D - F)}{2\sqrt{2}}$	
	$\xi^{(d)}_{\bar{\Sigma}^0\pi^+} = -\frac{F(h_D + h_F)}{\sqrt{2}}$	$\xi^{(e)}_{\bar{\Sigma}^0 K^+} = \frac{h_F(D+F)}{\sqrt{2}}$	$\xi^{(f)}_{\bar{\Xi}^-\eta} = -rac{D(h_D+h_F)}{\sqrt{2}}$	$\xi^{(g)}_{\bar{\Xi}^{-}\eta} = \frac{(h_D + h_F)(D + 3F)}{2\sqrt{2}}$	
			$\xi^{(f)}_{\bar{\Xi}^- K^0} = - \tfrac{(h_D + h_F)(D + F)}{\sqrt{2}}$	$\xi^{(g)}_{\bar{\Xi}^- K^0} = \frac{(h_D + h_F)(D + F)}{\sqrt{2}}$	

TABLE IV. Coefficients of the loop contributions to the real and imaginary parts of amplitudes b.

point has been noted in Ref. [49]. For the $B_i \rightarrow B_f \pi$ decays, the corresponding partial widths and baryon decay parameters are, respectively:

$$\Gamma(B_i \to B_f \pi) = \frac{\left(G_F m_\pi^2\right)^2}{8\pi m_i^2} \left|\vec{q}\right| \left\{ \left[(m_i + m_f)^2 - m_\pi^2\right] |s|^2 + \left[(m_i - m_f)^2 - m_\pi^2\right] \left|p \cdot \frac{(E_f + m_f)}{\left|\vec{q}\right|}\right|^2 \right\},$$

$$\alpha_\pi = \frac{2\text{Re}\left(s \cdot p\right)}{|s|^2 + |p|^2}, \ \beta_\pi = \frac{2\text{Im}\left(s \cdot p\right)}{|s|^2 + |p|^2}, \ \gamma_\pi = \frac{|s|^2 + |p|^2}{|s|^2 + |p|^2}, \ (27)$$

where E_f and $|\vec{q}|$ are the energy and 3-momentum of the final baryon, $s = A_s$ and $p = A_P |\vec{q}|/(E_f + m_f)$ with $|\vec{q}| = \frac{1}{2m_i} \lambda^{1/2}(m_i^2, m_f^2, m_\pi^2)$, and $\lambda(a, b, c) = a^2 + b^2 + c^2 - 2(ab + ac + bc)$.

By means of isospin symmetry, the Lee-Sugawara relations [75, 76] and the criterion that $A_S(\Lambda \rightarrow p\pi^-)$ is conventionally positive, the *S*- and *P*-wave contributions to the total decay amplitudes can be determined solely by fitting to the measured branching fractions, α_{π} and γ_{π} for hyperon nonleptonic decays [3, 51–53]. The relevant results are tabulated in Table V. Here the experimental values of baryon decay parameters γ_{π} for each decay mode are extracted from α_{π} and ϕ_{π} collected in Table V. The three quantities are related:

$$\gamma_{\pi} = \sqrt{1 - \alpha_{\pi}^2 \cos\left(\phi_{\pi}\right)}. \tag{28}$$

Comparing our results with those of Ref. [49], we find that the experimental *S*-wave amplitudes for the $\Lambda \rightarrow p\pi^-$ and $\Lambda \rightarrow n\pi^0$ decays are slightly different, which would affect mildly the values of the two LECs h_D and h_F . In contrast, the *P*-wave amplitudes differ a lot. Especially, for the $\Lambda \rightarrow$ $p\pi^-$ and $\Xi^- \rightarrow \Lambda^- \gamma$ decays, the deviations from the previous results [49] are about $4 \sim 5\sigma$. From Eq. (18), we can clearly see that a large change in the *P*-wave amplitudes will greatly affect the imaginary parts of the parity-conserving amplitude *a*.

As pointed out in Ref. [49], if the two LECs h_D and h_F can describe well the experimental *S*-wave amplitudes, they reproduce very poorly the *P*-wave amplitudes, which is the socalled *S*/*P* puzzle. In this work, we donot discuss this longstanding problem. As a result, we only updated the values of h_D and h_F by fitting to the experimental *S*-wave amplitudes for hyperon non-leptonic decays. We note that the experimental *S*-wave amplitudes are rather precisely measured. Therefore, in our least-squares fit, an absolute uncertainty of 0.3 is added to each *S*-wave amplitude in order to match the theoretical predictions with the experimental data at 1σ confidence level. In Table VI, we present the tree-level formulae for the

TABLE V. Experimental *S* - and *P*-wave hyperon non-leptonic decay amplitudes extracted from the most recent pdgLive [3], BESIII measurements [51, 52] and CLAS data [53].

Decay modes	B[3]	α_{π} [3, 51–53]	ϕ_{π} (°) [3, 52]	$s = A_s^{(l)}$	Expt)	$p = A_P^{(\text{Expt})} \vec{q} /$	$(E_f + m_f)$
Decay modes	$\mathcal{D}[5]$	u_{π} [5, 51–55]	$\psi_{\pi}()[5, 52]$	This work	[49]	This work	[49]
$\Sigma^+ \to n \pi^+$	0.4831(30)	0.068(13)	167(20)	0.06(1)	0.06(1)	1.81(1)	1.81(1)
$\Sigma^- \to n\pi^-$	0.99848(5)	-0.068(8)	10(15)	1.88(1)	1.88(1)	-0.06(1)	-0.06(1)
$\Lambda \to p\pi^-$	0.639(5)	0.7462(88)	-6.5(35)	1.38(1)	1.42(1)	0.62(1)	0.52(2)
$\Xi^- ightarrow \Lambda \pi^-$	0.99887(35)	-0.376(8)	0.6(12)	-1.99(1)	-1.98(1)	0.39(1)	0.48(2)
$\Sigma^+ \to p \pi^0$	0.5157(30)	-0.982(14)	36(34)	-1.50(3)	-1.43(5)	1.29(4)	1.17(7)
$\Lambda \to n\pi^0$	0.358(5)	0.74(5)		-1.09(2)	-1.04(1)	-0.48(4)	-0.39(4)
$\Xi^0 \to \Lambda \pi^0$	0.99524(12)	-0.356(11)	21(12)	1.62(10)	1.52(2)	-0.30(10)	-0.33(2)

TABLE VI. LECs h_D and h_F determined by fitting to the *S*-wave hyperon non-leptonic decay amplitudes.

Decay modes	$A_S^{ m th}$	A_{S}^{Expt}
$\Sigma^+ \to n\pi^+$	0	0.06(1)
$\Sigma^- \to n\pi^-$	$-h_D + h_F$	1.88(1)
$\Lambda \to p\pi^-$	$\frac{1}{\sqrt{6}}(h_D + 3h_F)$	1.38(1)
$\Xi^- ightarrow \Lambda \pi^-$	$\frac{1}{\sqrt{6}}(h_D - 3h_F)$	-1.99(1)
$\Sigma^+ \to p \pi^0$	$\frac{1}{\sqrt{2}}(h_D - h_F)$	-1.50(3)
$\Lambda \to n\pi^0$	$-\frac{1}{2\sqrt{3}}(h_D+3h_F)$	-1.09(2)
$\Xi^0 \to \Lambda \pi^0$	$-\frac{1}{2\sqrt{3}}(h_D - 3h_F)$	1.62(10)
χ^2 /d.o.f. = 0.24	$h_D = -0.61(24)$	$h_F=1.42(14)$

S-wave amplitudes derived from Lagrangian $\mathcal{L}_{\Delta S=1}^{(0)}$ and find that the central values of LECs h_D and h_F deviate slightly from those of Ref. [49], i.e., $h_D = -0.58(21)$ and $h_F = 1.40(12)$. Nevertheless, our results are consistent with Ref. [49] within 1σ confidence intervals.

Predictions for parity-conserving *a* and parity-violating *b* amplitudes

As stated in the main text and Supplemental Material, the counter-term contributions $b^{(2,\text{tree})}$ to the real parts of amplitudes *b* at $O(p^2)$ are determined by the experimental branching fractions and asymmetry parameters of $\Xi^0 \rightarrow \Lambda \gamma$ and $\Xi^0 \rightarrow \Sigma^0 \gamma$. The amplitudes Im $a_{B_iB_f}^{(2,\text{loop})}$ and $b_{B_iB_f}^{(2,\text{loop})}$ from loop contributions at $O(p^2)$ can be obtained by using the four known LECs h_D , h_F , D, F and hyperon non-leptonic decay amplitudes from Table V.

In Tables VII and VIII, we decompose the contributions to amplitudes *b* of each decay mode into those from the tree and loop diagrams at $O(p^2)$, and compare the amplitudes *a* and *b* obtained in the present work with those obtained in the HB χ PT of Ref. [44] and B χ PT of [43]. The uncertainties stem from the LECs h_D , h_F and experimental hyperon non-leptonic decay amplitudes. Comared with those of the HB χ PT [44] and B χ PT [43], our results for the first time included the contributions of the $O(p^2)$ counter-terms. It should be stressed that in our analysis, the B χ PT results [43] can be taken as the ones obtained from $O(p^2)$ loop diagrams with the EOMS scheme for the reasons given below. In addition, as pointed out in Refs. [43, 77], some sizable difference between the EOMS B χ PT and HB χ PT results for loop-level amplitudes *a* and *b* arise mainly from relativistic corrections.

Comparison between the EOMS $B_{\chi}PT$ and $B_{\chi}PT$ results

In this section, we highlight the differences between the EOMS $B_{\chi}PT$ and $B_{\chi}PT$ results of Ref. [43]. Our results for amplitudes b contain the contributions of counter-terms and of the experimentally measured S-wave amplitude for the hyperon non-leptonic decay $\Sigma^+ \to n\pi^+$, where $A_S(\Sigma^+ \to n\pi^+)$ vanishes in the SU(3) limit. In the absence of $b^{(2,\text{tree})}$ contributions, we note that there is a slight difference between the EOMS $B_{\chi}PT$ and $B_{\chi}PT$ results [43]. This is mainly because in Ref. [43] $F_{\phi} = F_{\pi}$, D = 0.756(11) and $A_S(\Sigma^+ \to n\pi^+) = 0$, while we take $F_K = 1.22F_{\pi}$, $F_{\eta} = 1.3F_{\pi}$, D = 0.793(18) and $A_S(\Sigma^+ \to n\pi^+) = 0.06(1)$. For the imaginary parts of amplitudes a, our results calculated from the $O(p^2)$ loop diagrams are very close to those obtained by unitarity in Ref. [43] with the exception of $\Lambda \to n\gamma$. The difference of Im $a(\Lambda \to n\gamma)$ originates from the fact that the updated P-wave amplitude for the $\Lambda \to p\pi^-$ decay used in our work is different from that used in Ref. [43] by 5σ . With the same input values, we can recover the results of Ref. [43].

Experimental branching fractions \mathcal{B} and asymmetry parameters α_{γ} for the WRHDs

For easy reference, we collect all the latest experimental branching fractions and asymmetry parameters in Table IX.

Asymmetry parameters of the $\Xi^0 \to \Lambda \gamma$ and $\Xi^0 \to \Sigma^0 \gamma$ decays as functions of $\sqrt{a^2 + b^2}$

In Fig. 4, we plot the asymmetry parameters of the $\Xi^0 \rightarrow \Lambda \gamma$ and $\Xi^0 \rightarrow \Sigma^0 \gamma$ as functions of $\sqrt{a^2 + b^2}$ in comparison

			1 1		
	EOMS $B_{\chi}PT$			BχPT [43]	HB χPT [44]
Decay modes	$b^{(2,\text{tree})}$	$b^{(2,\text{loop})}$	$b^{(2,\mathrm{tot})}$	$b^{(2,\text{tot})} = b^{(2,\text{loop})}$	$b^{(2,\text{tot})} = b^{(2,\text{loop})}$
$\Lambda \rightarrow n\gamma$	-5.62(53)	7.87(73) + 10.04(81)i	2.25(90) + 10.04(81)i	7.22 + 9.59i	11.11 + 11.21i
$\Sigma^+ o p\gamma$	0	-1.96(11) - 1.75(12)i	-1.96(11) - 1.75(12)i	-1.42 - 1.42i	-1.21 - 0.53i
$\Sigma^0 \to n\gamma$	-9.73(92)	1.41(11) + 10.09(78)i	-8.32(93) + 10.09(78)i	1.28 + 9.46i	5.48 + 12.44i
$\Xi^0 ightarrow \Lambda \gamma$	5.62(53)	-1.60(48)	4.02(72)	-1.64	-2.47
$\Xi^0 \to \Sigma^0 \gamma$	9.73(92)	2.91(67)	12.64(114)	2.56	2.52
$\Xi^- ightarrow \Sigma^- \gamma$	0	-3.00(29) - 8.64(54)i	-3.00(29) - 8.64(54)i	-2.60 - 8.00i	-7.26 - 12.34i

TABLE VII. Decomposition of the contributions to the parity-violating amplitudes b (in units of MeV).

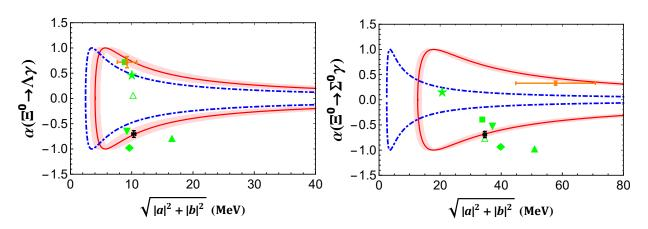


FIG. 4. Same as Fig. 2 but for the $\Xi^0 \to \Lambda^0 \gamma$ and $\Xi^0 \to \Sigma^0 \gamma$ decays.

TABLE VIII. Imaginary parts of the loop contributions to the parityconserving amplitudes *a* at $O(p^2)$ (in units of MeV).

	EOMS $B_{\chi}PT$	BχPT [43]	HB χPT [44]
Decay modes	Im $a^{(2,\text{loop})}$	Im $a^{(unitarity)}$	Im $a^{(unitarity)}$
$\Lambda \to n\gamma$	-1.01(2)	-0.82	-0.68
$\Sigma^+ \to p\gamma$	2.70(4)	2.60	6.18
$\Xi^- ightarrow \Sigma^- \gamma$	-0.57(1)	-0.64	-1.55

TABLE IX. Branching fractions \mathcal{B} and asymmetry parameters α_{γ} for the WRHDs [2, 3, 25].

Decay modes	$\mathcal{B} \times 10^{-3}$	α_{γ}
$\Lambda \rightarrow n\gamma$	0.832(38)(54)	-0.16(10)(50)
$\Sigma^{\scriptscriptstyle +} \to p \gamma$	1.23(5)	-0.76(8)
$\Sigma^0 \to n\gamma$		
$\Xi^0 o \Lambda \gamma$	1.17(7)	-0.704(19)(64)
$\Xi^0 ightarrow \Sigma^0 \gamma$	3.33(10)	-0.69(6)
$\Xi^- ightarrow \Sigma^- \gamma$	0.127(23)	1.0(13)

with those obtained in other approaches. It should be stressed there the loop functions donot contribute to the imaginary parts of amplitudes *a* and *b* of these two decays. As explained in the main text, we have fitted the real parts of amplitudes *a* and the LEC C_{ρ} to the experimental branching fractions and asymmetry parameters. As a result, the red solid curves are obtained with the so-determined C_{ρ} but allowing for the real parts of amplitudes *a* to vary.