Riemannian Geometry of Optimal Driving and Thermodynamic Length and its Application to Chemical Reaction Networks

Dimitri Loutchko,^{*} Yuki Sughiyama, and Tetsuya J. Kobayashi[†]

Institute of Industrial Science, The University of Tokyo,

4-6-1, Komaba, Meguro-ku, Tokyo 153-8505 Japan

(Dated: May 10, 2022)

It is known that the trajectory of an endoreversibly driven system with minimal dissipation is a geodesic on the equilibrium state space. Thereby, the state space is equipped with the Riemannian metric given by the Hessian of the free energy function, known as Fisher information metric. However, the derivations given until now require both the system and the driving reservoir to be in local equilibrium. In the present work, we rederive the framework for chemical reaction networks and thereby enhance its scope of applicability to the nonequilibrium situation. Moreover, because our results are derived without restrictive assumptions, we are able to discuss phenomena that could not been seen previously. We introduce a suitable weighted Fisher information metric on the space of chemical concentrations and show that it characterizes the dissipation caused by diffusive driving, with arbitrary diffusion rate constants. This allows us to consider driving far from equilibrium. As the main result, we show that the isometric embedding of a steady state manifold into the concentration space yields a lower bound for the dissipation when the system is driven along the manifold. We give an analytic expression for this bound and for the corresponding geodesic, and thereby are able to dissect the contributions from the driving kinetics and from thermodynamics. Finally, we discuss in detail the application to quasi-thermostatic steady states.

I. INTRODUCTION

In general thermodynamics, the importance of the Hessian of the free energy function as a Riemannian metric has been recognized as early as 1975 by Weinhold [1–3] and by Ruppeiner [4]. In 1983 it was discovered by Salamon and Berry that this metric controls the dissipation when the system is driven *endoreversibly* between equilibrium states [5]. For this reason, the concept to determine curves of minimal dissipation from the Riemannian geometry of the parameter space was termed thermody*namic length.* The derivation required that the driving is given by the explicit form $\mathrm{d}\eta^i/\mathrm{d}t = k(\eta^i_e - \eta)$ for the extensive variables η^i characterizing the equilibrium state of the system and η_e^i being the respective variables of the reservoir, with a universal rate constant k. More recently, a derivation using a statistical approach was given by Crooks [6, 7] based on a cycling driving protocol. In 2012, Zulkowski, Sivak, Crooks and DeWeese have presented an exact and explicit computation of geodesics for a driven particle diffusing in a one-dimensional harmonic potential [8].

These previous approaches were valid for *endore-versible* driving, i.e. for such processes that both the system and the driving reservoir are in local chemical equilibrium and dissipation takes place only at the boundary between the system and the reservoir. This theory does not directly apply to systems in nonequilibrium or those with algebraic constraints. Chemical reaction networks (CRN) are an important class of such systems and we

extend the concept of thermodynamic to chemical reaction networks in equilibrium and nonequilibrium steady states.

The importance of chemical reaction networks derives from the fact that they form the basis to model and understand complex chemical processes on a molecular level [9, 10]. They are central to the understanding of biological function as well as in many industrial applications [11–16], where tight control and high efficiency of the reactions are mandatory.

For CRN, a physically meaningful driving dynamics should be given by $dx^i/dt = k_i(x_e^i - x)$, where x^i is the concentration the *i*-th chemical, x_e^i the concentration of the respective chemical in the reservoir and k_i the diffusion rate constant across the boundary. This dynamics generalizes the one given by Salamon and Berry and, more importantly, it can drive the CRN away from chemical equilibrium or from a steady state. Furthermore, models of CRN found in biochemical applications are often open CRN, and as such might not exhibit equilibrium states. For such networks, the dissipation caused by the driving between steady states is of interest, yet it cannot be determined within the framework available thus far.

The mathematical foundation of CRN theory was laid by Horn, Jackson and Feinberg [17–21], and the theory has been refined and developed by employing various mathematical disciplines such as graph theory [22–24], homological algebra [25], and differential geometry [26]. In recent years, it has become clear that CRN are most naturally analyzed using geometrical methods: Algebraic geometry has led to various important foundational results [27–30] for CRN with mass action kinetics as well as applications to biologically important networks and phenomena [31–33]. Meanwhile, information geometry has

^{*} d.loutchko@edu.k.u-tokyo.ac.jp

[†] http://research.crmind.net

been successfully used to analyze the geometry of thermodynamics within a stoichiometric compatibility class [34, 35]. Finally, both approaches could be merged within the framework of Hessian geometry [36–39], generalizing the global structure of the concentration space as studied in algebraic geometry and equipping it with the thermodynamic structure from information geometry as well as including the more classical results [40–47] on the thermodynamics of CRN. In [34, 35, 37–39], the information geometric aspects of Hessian geometry, based on the Bregman divergence, have been thoroughly explored and linked to thermodynamics. In this work, we focus on the differential geometric aspects of this Hessian geometry.

We show that the dissipation rate caused by the driving of a CRN is determined by the square of the norm $||j_D||^2_{q_N^K}$ of the driving flux j_D with respect to the Riemannian metric diag $(x^1k_1^{-1},\ldots,x^nk_n^{-1})$ on the concentration space. This holds arbitrarily far from chemical equilibrium and even for CRN without equilibrium states. The Riemannian distance $L_X := d_X(x_0, x_1)$ between two concentration vectors x_0 and x_1 on the concentration space is called *thermodynamic length*. Its square is proportional to the minimal dissipation due to the driving in the case that the driving flux j_D and the reaction flux j_R obey the time scale separation $||j_D|| \gg ||j_R||$, which allow to ignore the reaction effects. The geodesic equations can be solved explicitly to yield the optimal trajectory of the system x(t) and the optimal driving protocol $x_e(t)$. This is **Result 1**, which is derived in Sec. II. The total minimal dissipation Σ_X^{min} of this process can be explicitly computed as

$$\Sigma_X^{min} = \frac{4}{T} \sum_i k_i^{-1} \left(\sqrt{x_1^i} - \sqrt{x_0^i} \right)^2.$$

This is **Result 2** of this work. Without any assumptions on the time scales of j_D and j_R , the minimal total dissipation $\Sigma_{\mathcal{V}^{ss}}^{min}$ caused by the driving of the system along the steady state manifold \mathcal{V}^{ss} between x_0 and x_1 on \mathcal{V}^{ss} is proportional to the square length of the Riemannian distance between x_0 and x_1 on \mathcal{V}^{ss} (**Result 3**). The optimal system trajectory is thus a geodesic and the optimal driving protocol can be determined from the respective geodesic equations. The main result (**Result 4**) follows from the isometric embedding of \mathcal{V}^{ss} into concentration space and states that $\Sigma_{\mathcal{V}^{ss}}^{min}$ is bounded from below by Σ_X^{min} , i.e.

$$\Sigma_{\mathcal{V}^{ss}}^{min} \ge \frac{4}{T} \sum_{i} k_i^{-1} \left(\sqrt{x_1^i} - \sqrt{x_0^i} \right)^2.$$

This lower bound is universal in the sense that it holds for all possible steady state manifolds irrespective of the reaction kinetics of the CRN. The **Results 1-4** are derived in Sec. II.

In Sec. III, the general results from Sec. II are applied to the important class of quasi-thermostatic CRN. By definition, these are all CRN whose steady state manifold is given by

$$\mathcal{V}^{ss} = \{ x \in \mathbb{R}^n_{>0} | \log x - \log x_{ss} \in \operatorname{Ker}[S^T] \},\$$

where x_{ss} is any steady state and S is the stoichiometric matrix. This class includes all CRN with equilibrium states that obey the thermodynamics of an ideal solution and all complex balanced nonequilibrium steady states. An explicit parametrization akin to the exponential family in information geometry is used to derive an explicit expression for the Riemannian metric on the parameter space, which yields numerically solvable geodesic equations for any optimal driving problem. This parametrization is complemented by a parametrization via conserved quantities, and its physical importance is discussed. In particular, the parametrization via conserved quantities is an important tool to treat the problem of arbitrary driving protocols with the time scale separation $||j_R|| \gg ||j_D||$, which we aim to investigate in the future. Finally, in Sec. IV, we discuss possible extensions of our approach to systems with non-diagonal Onsager relations.

Setup and notation

Notation. The logarithm and exponential functions of vectors are taken componentwise and the resulting vectors are elements of the linear dual of the original space, i.e.

$$\exp\left(\sum_{i} x^{i} e_{i}\right) = \sum_{i} \exp(x^{i}) e^{i},$$

where $\{e_i\}$ is a basis for the vector space and $\{e^i\}$ the respective dual basis. The reason for this convention is that the exp and log maps appearing here are Legendre transformations.

By the symbol \circ we denote the Hadamard product between vectors, i.e.

$$\left(\sum_{i} x^{i} e_{i}\right) \circ \left(\sum_{i} y^{i} e_{i}\right) = \sum_{i} x^{i} y^{i} e_{i}.$$

For the differential geometric formalism, we refer to the textbook [48].

Chemical reaction networks (CRN). In this work, we consider a chemical reaction network consisting of n chemicals X_1, \ldots, X_n and r reactions R_1, \ldots, R_r . The *j*th reaction is given by

$$R_j: \sum_{i=1}^n (S_+)^i_j X_i \to \sum_{i=1}^n (S_-)^i_j X_i$$

with nonnegative integer coefficients $(S_+)_j^i$ and $(S_-)_j^i$. These coefficients determine the reactants and products of the reaction [49]. The structure of the network is thus encoded in the $n \times r$ stoichiometric matrix $S = (S_j^i)$ with matrix elements

$$S_{j}^{i} = (S_{-})_{j}^{i} - (S_{+})_{j}^{i}$$

The state of the reaction network is characterized by a vector of nonnegative concentration values $x = (x^1, \ldots, x^n) \in \mathbb{R}^n_{>0}$, where x^i represents the concentration of the chemical X_i . We denote the concentration space by $X := \mathbb{R}^n_{>0}$. Finally, the dynamics of the CRN is governed by the equation

$$\frac{\mathrm{d}x}{\mathrm{d}t} = Sj_R + j_D,\tag{1}$$

where $j_R = (j_R^1, \ldots, j_R^r)$ is the vector of reaction fluxes and $j_D = (j_D^1, \ldots, j_D^n)$ is the vector of the external driving fluxes. Choosing a kinetic model is tantamount to specifying j_R as a function of x. For any given kinetic model $j_R(x)$, we denote the respective steady state manifold by

$$\mathcal{V}^{ss} = \{ x \in X | Sj_R(x) = 0 \}$$

The results in this work have general validity as they are not based on the choice of a particular kinetic model for j_R .

Chemical thermodynamics. In chemical thermodynamics, the state of the system is characterized by concentration vectors $x \in X \subset \mathbb{R}^n$ or, equivalently, by chemical potential vectors μ , which live in the dual space $Y := (\mathbb{R}^n)^*$. We denote the bilinear pairing between the dual vector spaces by $\langle ., . \rangle$. The concentration and potential vectors are connected by Legendre duality via the strongly convex free energy function $\varphi(x)$ and its Legendre dual $\varphi^*(\mu)$ as $\varphi^*(\mu) = \max_x \{\langle x, \mu \rangle - \varphi(x)\}$ and $\mu(x) = \operatorname{argmax}_{\mu} \{\langle x, \mu \rangle - \varphi^*(\mu)\}$ and analogous variational characterizations of $\varphi(x)$ and $x(\mu)$. Additionally, the equality

$$\varphi(x) + \varphi^*(\mu) = \langle x, \mu \rangle \tag{2}$$

is satisfied for the Legendre dual pair of x and μ . Hereby, the potential $\varphi(x)$ is the Gibbs free energy [50], which takes the form

$$\varphi(x) = \sum_{i=1}^{n} x^{i} \left(\mu_{i}^{0} + \log x^{i} - 1 \right)$$
(3)

for an ideal dilute solution (or, equivalently, an ideal gas). The vector $\mu^0 \in (\mathbb{R}^n)^*$ is the vector of standard chemical potentials and we choose the energy scale such that $k_BT = 1$. This explicit form of $\varphi(x)$ will be used in calculations throughout the text. This yields the *x*-dependence of μ as

$$\mu = \mu^0 + \log x \tag{4}$$

and, using Eq. (2), the explicit form of the Legendre dual potential function [51] as

$$\varphi^*(\mu) = \sum_{i=1}^n \exp(\mu_i - \mu_i^0) = \sum_{i=1}^n x^i.$$
 (5)

The strictly convex function $\varphi(x)$ on the concentration space X gives rise to a Riemannian metric via its Hessian

$$g_X\left(\frac{\partial}{\partial x^i},\frac{\partial}{\partial x^j}\right) := \frac{\partial^2 \varphi(x)}{\partial x^i \partial x^j}.$$

This is known as the Fisher information metric in information geometry [52] and Weinhold or Ruppeiner metric in thermodynamics [1, 4]. Because the spaces we work with have global coordinate systems, the metric can be globally represented by a matrix. For the specific form of the convex function $\varphi(x)$ given in Eq. (3), the metric g_X is represented by the diagonal matrix

$$g_X = \operatorname{diag}\left(\frac{1}{x^1}, \dots, \frac{1}{x^n}\right).$$
 (6)

To account for the driving kinetics in the next section, we introduce a diagonal weight matrix $K = \text{diag}(k_1, \ldots, k_n)$ with $k_i \in \mathbb{R}_{>0}$ and the weighted Fisher information metric on X as

$$g_X^K := \operatorname{diag}\left(\frac{1}{k_1 x^1}, \dots, \frac{1}{k_n x^n}\right),\tag{7}$$

which relates to the Hessian metric g_X as $g_X^K = K^{-1/2}g_X K^{-1/2}$.

The Legendre duality between X and Y, together with the Hessian metric g_X and the Bregman divergence is the setup leading up the Hessian geometry of CRN, which was thoroughly explored in [37] and [38]. Here, we focus on the Riemannian geometry based on the metric g_X^K .

II. DISSIPATION VIA THERMODYNAMIC LENGTH

Throughout this section, we analyze the case of an externally driven CRN between two states $x_0, x_1 \in X$ in finite time T. The full dynamics of the driven CRN is given by Eq. (1). We let $x(t)_{t \in [0,T]}$ denote the resulting integral curve and also have $x_0 = x(0)$ and $x_1 = x(T)$. The driving is due to the flux j_D , which is controlled by the concentrations of chemicals in the reservoir, and the resulting dissipation is evaluated in Sec. II A. If the driving is faster than the chemical reactions, i.e. $||j_R|| \ll ||j_D||$, then the dynamics reduces to

$$\frac{\mathrm{d}x}{\mathrm{d}t} = j_D \tag{8}$$

and the optimal trajectory $x(t)_{t \in [0,T]}$ is a geodesic in the concentration space X, endowed with the weighted Fisher information metric g_X^K . In this case, the optimal trajectory and the minimal dissipation can be calculated analytically, as shown in Sec. II B.

If such a time scale separation does not exist, then the problem of treating an arbitrary driving field j_D is rather intricate as the contributions to the dissipation and to the dynamics generated by j_D and by j_R mix. Even if the time scale separation $||j_R|| \gg ||j_D||$ holds, although this constrains the trajectory $x(t)_{t \in [0,T]}$ to the steady state manifold, the contribution of the dissipation due to chemical reactions cannot be neglected. Because of the dependence on the details of the particular CRN and of the driving protocol, we do not treat this general case here.

A possibility to circumvent the mixed contributions of j_D and j_R consists in restricting the driving field j_D to the tangent space $T_{x(t)}\mathcal{V}^{ss}$ of the steady state manifold and to impose the initial condition $x_0 \in \mathcal{V}^{ss}$. This implies that the dynamics is again described by Eq. (8) and that the trajectory $x(t)_{t \in [0,T]}$ is restricted to the steady state manifold. In this case, as shown in Sec. II C, the optimal trajectory is given by a geodesic on \mathcal{V}^{ss} and can be explicitly computed whenever a parameter manifold for \mathcal{V}^{ss} is known.

A. Dissipation

We assume that the system is in contact with an external reservoir and can exchange all its chemicals X_1, \ldots, X_n via diffusion with the reservoir, with diffusion rate constants k_1, \ldots, k_n . The reservoir is thereby characterized by the time-dependent concentration vector $x_e(t) = (x_e^1(t), \ldots, x_e^n(t))$ and the corresponding chemical potential vector $\mu^e(t)$, which satisfy $\mu^e(t) = \mu^0 + \log x_e(t)$. The diffusion flux is given by Fick's law, i.e. the flux vector field on X is

$$j_D(x,t) = K(x_e(t) - x(t)),$$
 (9)

where $K = \text{diag}(k_1, \ldots, k_n)$ is the matrix of diffusion rate coefficients. In the following, we suppress the timedependence of the variables for the sake of clarity of exposition. In addition, we assume that the external reservoir potential vector is close to the system potential vector, i.e. $\mu^e \approx \mu$. Then the relation

$$\mu^{e} - \mu = \frac{\partial \mu}{\partial x} \left(x^{e} - x \right) = g_X \left(x^{e} - x \right)$$
(10)

holds [53], where g_X is the Fisher information metric introduced in Eq. (6). This leads, using Eqs. (9) and (10), to the dissipation rate at the boundary as

$$\sigma_D = \langle j_D, \mu^e - \mu \rangle = \langle j_D, g_X \left(x^e(t) - x \right) \rangle$$
$$= \langle j_D, K^{-\frac{1}{2}} g_X K^{-\frac{1}{2}} j_D \rangle.$$
$$= \| j_D \|_{g_X^K}^2, \tag{11}$$

where g_X^K is the weighted Fisher information metric introduced in Eq. (7). This expression is the reason for introducing the weights to the standard Fisher information metric: The dissipation rate at the boundary between the system and the reservoir is given by the squared norm of the driving vector $j_D(x,t)$. Together with Eq. (8), this allows to relate the dissipation rate to the squared speed of the integral curve x(t) and the total dissipation to its energy (here, *energy* is used in the context of differential geometry, which has no relation to the thermodynamical energy).

B. Optimal fast driving

If the time scale separation $||j_R|| \ll ||j_D||$ holds, which we call the *fast driving* regime, the optimal system trajectory x(t), the corresponding driving protocol $x_e(t)$ and the minimal dissipation can be determined analytically. In the fast driving regime, the dynamics of the driven system obeys Eq. (8) and therefore the dissipation rate is given by Eq. (11):

$$\sigma_D = \left\| \frac{\mathrm{d}x}{\mathrm{d}t} \right\|_{g_X^K}^2$$

The total dissipation Σ_X is therefore

$$\Sigma_X = \int_0^T \left\| \frac{\mathrm{d}x}{\mathrm{d}t} \right\|_{g_X^K}^2 \mathrm{d}t. \tag{12}$$

Applying the Cauchy-Schwarz inequality to the integral yields

$$\Sigma_X \ge \frac{1}{T} \left(\int_0^T \left\| \frac{\mathrm{d}x(t)}{\mathrm{d}t} \right\|_{g_X^K} \mathrm{d}t \right)^2 = \frac{1}{T} L_X^2, \qquad (13)$$

where L_X is the length of the curve x(t). For the trivial weight matrix K = I, this is known as *thermodynamic length* [5] and we also use this term for the lengths of curves on spaces endowed with the weighted Fisher metric. The equality in Eq. (13) holds if and only if the speed of the curve, $\left\|\frac{dx}{dt}\right\|_{g_X^K}$, is constant. In this case, x(t) is a geodesic. If it is a minimal length geodesic, then both the length L_X of the curve and its energy Σ_X are minimized. In this case, L_X is equal to the distance between x_0 and x_1 on the space X, i.e.

$$L_X^{min} = d_X(x_0, x_1) = \min_{\substack{\gamma: [0,T] \to X \\ \gamma(0) = x_0 \\ \gamma(T) = x_1}} \int_0^T \left\| \frac{\mathrm{d}\gamma(t)}{\mathrm{d}t} \right\|_{g_X^K} \mathrm{d}t.$$

For the driving field given by diffusion, i.e. $j_D = K(x_e - x)$, and the weighted Fisher information metric g_X^K , the geodesic equations are

$$\frac{\mathrm{d}^2 x^i}{\mathrm{d}t^2} - \frac{1}{2x^i} \left(\frac{\mathrm{d}x^i}{\mathrm{d}t}\right)^2 = 0$$

for i = 1, ..., n, cf. Appendix A. They have the explicit solution

$$x^{i}(t) = -\left(\sqrt{x_{1}^{i}} - \sqrt{x_{0}^{i}}\right)^{2} \frac{t}{T} \left(1 - \frac{t}{T}\right) + x_{1}^{i} \frac{t}{T} + x_{0}^{i} \left(1 - \frac{t}{T}\right) \quad (14)$$

for $t \in [0, T]$. The second term of the expression describes a linear trajectory in concentration space, which would yield the shortest path in the standard Euclidean metric, and the first term shows the correction due to the non-Euclidean geometry of the concentration space. Interestingly, the optimal curve x(t) does not depend on the details of the driving kinetics, i.e. it is identical for all possible values of the diffusion rate constants k_i . In other words, the optimal curve is determined purely by the thermodynamics of the system via the Hessian g_X . This is the first main result of this section:

Result 1. The optimally driven curve x(t) in the fast driving limit is given by Eq. (14). It does not depend on the diffusion rate constants but only on the thermodynamics of the system. The optimal driving protocol $x_e(t)$ is given by

$$x_e(t) = K^{-1} \frac{\mathrm{d}x}{\mathrm{d}t} + x(t),$$
 (15)

which follows from Eqs. (8) and (9).

With the explicit solution at hand, Eq. (11) yields the dissipation rate and Eq. (12) the total dissipation in the driving process and thus the second main result:

Result 2. The optimally driven system under fast driving has the constant dissipation rate

$$\sigma_D^{min} = \frac{4}{T^2} \sum_i k_i^{-1} \left(\sqrt{x_1^i} - \sqrt{x_0^i} \right)^2$$

and the minimal total dissipation is

$$\Sigma_X^{min} = \frac{4}{T} \sum_i k_i^{-1} \left(\sqrt{x_1^i} - \sqrt{x_0^i} \right)^2.$$
(16)

The results are not only significant in the fast driving regime but they provide lower bounds for dissipation when the trajectory x(t) is restricted to the steady state manifold, as is shown in the following section.

C. Driving between arbitrary steady states

In this section we consider the case that the driving field j_D is constrained to the tangent space $T_{x(t)}\mathcal{V}^{ss}$ of the steady state manifold with the initial condition $x_0 \in \mathcal{V}^{ss}$. This implies that the integral curve x(t) is restricted to \mathcal{V}^{ss} and therefore the term $Sj_R(x(t))$ in Eq. (1) vanishes for all points on the curve by definition of \mathcal{V}^{ss} . Thus, the dynamics is given by

$$\frac{\mathrm{d}x}{\mathrm{d}t} = j_D$$

and the dissipation rate is given by $\sigma_D = \left\| \frac{\mathrm{d}x}{\mathrm{d}t} \right\|_{g_X^K}$ as before. Now, the integral curve is restricted to \mathcal{V}^{ss} and by the same argument as before, the minimal length curve on \mathcal{V}^{ss} between x_0 and x_1 will minimize the dissipation. This can be made precise (and accessible to direct computation as demonstrated in Sec. III) as follows: Without loss of generality we assume that \mathcal{V}^{ss} is connected and thus parametrized by a connected manifold M, i.e. there is an embedding

$$f: M \to X$$

with $\text{Im}[f] = \mathcal{V}^{ss}$. Defining the metric on M as the pullback

$$g_M^K := f^* g_X^K$$

makes the embedding f isometric and thus the dissipation rate can be written as

$$\sigma_D = \left\| \frac{\mathrm{d}x}{\mathrm{d}t} \right\|_{g_X^K}^2 = \left\| \frac{\mathrm{d}m}{\mathrm{d}t} \right\|_{g_M^K}^2$$

where f(m) = x. The total entropy production is bounded from below by

$$\Sigma_{\mathcal{V}^{ss}} = \int_0^T \left\| \frac{\mathrm{d}m}{\mathrm{d}t} \right\|_{g_M^K}^2 \mathrm{d}t \ge \frac{1}{T} L_{\mathcal{V}^{ss}}^2.$$

where $L_{\mathcal{V}^{ss}}$ is the length of the curve m(t) on M, which is bounded from below by the distance $d_{\mathcal{V}^{ss}}(m_0, m_1)$ between $m_0 := f^{-1}(x_0)$ and $m_1 := f^{-1}(x_1)$ on M, i.e.

$$L_{\mathcal{V}^{ss}} \ge d_{\mathcal{V}^{ss}}\left(m_{0}, m_{1}\right) = \min_{\substack{\gamma:[0,T] \to M \\ \gamma(0) = m_{0} \\ \gamma(T) = m_{1}}} \int_{0}^{T} \left\| \frac{\mathrm{d}\gamma(t)}{\mathrm{d}t} \right\|_{g_{\eta}^{K}} \mathrm{d}t.$$

This leads to the following result:

Result 3. In the case that the system is driven on the steady state manifold, the dissipation $\Sigma_{\mathcal{V}^{ss}}$, which is caused by the driving, is minimized if and only if m(t) is a geodesic on M. In this case, the minimal dissipation reaches its lower bound, which is given by

$$\Sigma_{\mathcal{V}^{ss}}^{min} = \frac{1}{T} d_{\mathcal{V}^{ss}} \left(m_0, m_1 \right)^2.$$

The integral curve on the concentration space is x(t) = f(m(t)) and the corresponding driving protocol is given explicitly by

$$x_e(t) = K^{-1} J_f \frac{\mathrm{d}m}{\mathrm{d}t} + f(m),$$

which follows from Eq. (15) and where J_f is the Jacobian of f at m(t). This result holds independently of any time scale separation between j_D and j_R .

Finally, the isometry of the embedding f implies that

$$d_X(x_0, x_1) \le d_{\mathcal{V}^{ss}}(m_0, m_1)$$

and thus $\Sigma_X^{min} \leq \Sigma_{\mathcal{V}^{ss}}^{min}$. This is illustrated in Fig. 1. We are led to the main result of this work:

Result 4. The total dissipation $\Sigma_{\mathcal{V}^{ss}}$ for a driving process on the steady state manifold is bounded from below by

$$\Sigma_{\mathcal{V}^{ss}} \ge \frac{4}{T} \sum_{i} k_i^{-1} \left(\sqrt{x_1^i} - \sqrt{x_0^i} \right)^2.$$

This lower bound is achieved if and only of the system is driven on the optimal curve for the fast driving regime, given by Eq. (14).

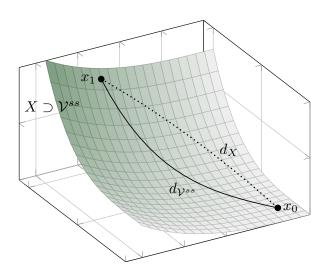


FIG. 1. Illustration of the approach to the lower bound for the total dissipation $\Sigma_{\mathcal{V}^{ss}}^{min}$. The isometric embedding of \mathcal{V}^{ss} (represented by the green surface) into the concentration space X allows to compare the lengths of the geodesics $d_{\mathcal{V}^{ss}}$ and d_X on \mathcal{V}^{ss} and X between the two points $x_0, x_1 \in \mathcal{V}^{ss}$ as $d_{\mathcal{V}^{ss}} \geq d_X$. The relations $\Sigma_X^{min} = d_X^2/T$ and $\Sigma_{\mathcal{V}^{ss}}^{min} = d_{\mathcal{V}^{ss}}^2/T$ show that $\Sigma_{\mathcal{V}^{ss}}^{min} \geq \Sigma_X^{min}$. The latter can be explicitly computed, cf. Eq. (16), and the former is a lower bound for the dissipation when the system is driven on \mathcal{V}^{ss} with any protocol, thus yielding Result 4.

Note that nonequilibrium steady states have a nonzero dissipation rate caused by continuously ongoing chemical reactions. Our approach does not take this dissipation into account, but only gives a recipe for minimizing the dissipation caused through the driving.

For an arbitrary CRN, the parametrization of the steady state manifold $f : M \to X$ is, in general, not available. In fact, even when j_R is given by mass action kinetics, the determination of steady states involves highly nontrivial algebraic geometry and must be carried out for each CRN individually [54]. Yet, the Result 2 holds irrespectively of any of the complicated details of \mathcal{V}^{ss} .

For the class of quasi-thermostatic CRN, an explicit parametrization of \mathcal{V}^{ss} is available and the Result 3 can be made precise and accessible for direct calculation. This is presented in the next section.

III. DRIVING IN QUASI-THERMOSTATIC CRN

Quasi-thermostatic CRN, as defined by Horn and Jackson in [17], are characterized by the following particular form of the steady state manifold

$$\mathcal{V}^{ss} = \{ x \in X | \log x - \log x_{ss} \in \operatorname{Ker}[S^T] \}, \qquad (17)$$

where x_{ss} is a particular solution of the equation $Sj_R(x_{ss}) = 0$. The quasi-thermostatic property derives its importance from the fact that all equilibrium states of ideal solutions and complex balanced steady states of CRN with mass action kinetics are quasi-thermostatic. The class of quasi-thermostatic CRN is, however, even broader because there exist quasi-thermostatic CRN that belong to neither of the two classes mentioned above [55]. In the following, we give two possible parametrizations of quasi-thermostatic steady states and illustrate each with an explicit calculation of the geodesic and minimal dissipation based on Result 3.

A. Exponential Parametrization of Quasi-thermostatic CRN

By choosing a basis u_1^*, \ldots, u_q^* of $\operatorname{Ker}[S^T]$ and writing $U^* = (u_1^*, \ldots, u_q^*)$ for the $n \times q$ matrix of basis vectors, the characterization in Eq. (17) can be rewritten as

$$\mathcal{V}^{ss} = \{ x_{ss} \circ \exp(U^* \eta^*) | \eta^* \in \mathbb{R}^q \}.$$
(18)

Thus, we obtain the parametrization of \mathcal{V}^{ss} via the embedding

$$f: \mathbb{R}^q \to X \tag{19}$$
$$\eta^* \mapsto x_{ss} \circ \exp(U^* \eta^*).$$

This structure has been thoroughly studied in algebraic geometry [27, 30], where \mathcal{V}^{ss} was shown to be a toric variety and, using the matrix-tree theorem explicit formulae for x_{ss} were obtained. In the particular case that \mathcal{V}^{ss} is the equilibrium manifold of a closed CRN, x_{ss} is given by $\exp(-\mu^0)$. In this work, the analytification \mathcal{V}^{ss} of the toric variety from algebraic geometry is used. We call \mathcal{V}^{ss} a toric manifold.

We now treat the Riemannian geometry of the quasithermostatic steady state manifold \mathcal{V}^{ss} . The pullback of the metric g_X to \mathbb{R}^q can be computed as

$$g_{\mathbb{R}^q}^K = f^* g_X^K = \left(\frac{\partial x}{\partial \eta^*}\right)^T g_X^K \left(\frac{\partial x}{\partial \eta^*}\right)$$
$$= J_f^T g_X^K J_f.$$

With the Jacobian explicitly given by $J_f = DU^*$, where $D := \text{diag}(x^1, \ldots, x^n)$. Note that D can be explicitly expressed in the η^* coordinates by using Eq. (19). We obtain the desired metric on the parameter space \mathbb{R}^q as

$$g_{\mathbb{R}^q}^K = (U^*)^T K^{-1/2} D K^{-1/2} (U^*)^T.$$
 (20)

Although we could not solve the geodesic equations on \mathbb{R}^q in an analytically closed form, they can be solved numerically for any given CRN. The following example illustrates this.

 $Example.\$ Consider the following nonlinear chemical reaction network

$$A \iff 4B$$
,

with stoichiometric matrix $S = (-1 \ 4)^T$. The space $\operatorname{Ker}[S^T]$ is spanned by the vector $u^* = (4 \ 1)$, the space of η^* variables is one-dimensional, i.e. it is given by \mathbb{R}^1 , and the metric $g_{\mathbb{R}^1}^K$ is given by

$$g_{\mathbb{R}^{1}}^{K} = 16k_{\mathrm{A}}^{-1}x_{ss}^{\mathrm{A}}\exp(4\eta^{*}) + k_{\mathrm{B}}^{-1}x_{ss}^{\mathrm{B}}\exp(\eta^{*})$$

according to Eq. (20). The geodesic equation for η^* is

$$\frac{\mathrm{d}^2\eta^*}{\mathrm{d}t^2} + \left(\frac{64k\exp(3\eta^*) + 1}{32k\exp(3\eta^*) + 2}\right) \left(\frac{\mathrm{d}\eta^*}{\mathrm{d}t}\right)^2 = 0,\qquad(21)$$

with $k := \frac{k_B x_{ss}^A}{k_A x_{ss}^B}$. Fig. 2A shows the geodesic on the steady state manifold determined by Eq. (21) and the geodesic on the space X, which is determined by Eq. (14), with the numerical parameter values given in the figure caption. The curves are color coded by the speed of the driving, which is given by the Euclidean norms of $\frac{dx}{dt}$ and $\frac{df(\eta^*)}{dt}$, respectively. The speed of the curves is also shown in Fig. 2B and as a function of time. The speed increases with increasing norm of the coordinate x for both curves, whereby the system driven on \mathcal{V}^{ss} has the greater acceleration. As both curves are geodesics, their speed with respect to the metric g_X^K must be constant, as is confirmed by the numerical results shown in Fig. 2(B). The total dissipation for the optimal driving along \mathcal{V}^{ss} is $\Sigma_{\mathcal{V}^{ss}}^{min} = T \left\| \frac{df(\eta^*)}{dt} \right\|_{g_X^K}^2 \approx 0.20$, with the lower bound $\Sigma_X^{min} = T \left\| \frac{dx}{dt} \right\|_{g_X^K}^2 \approx 0.17$.

For linear CRN, i.e. CRN where all the reaction complexes consist of exactly one chemical, the geodesic on X, given by Eq. (14), and the geodesic on \mathcal{V}^{ss} coincide (see Appendix C). In this case the equality $\Sigma_{\mathcal{V}^{ss}}^{min} = \Sigma_X^{min}$ holds and $\Sigma_{\mathcal{V}^{ss}}^{min}$ can be computed by Eq. (16). In order to illustrate the difference between $\Sigma_{\mathcal{V}^{ss}}^{min}$ and Σ_X^{min} we have thus chosen an example with a strong nonlinearity. But even in the nonlinear case, Σ_X^{min} provides a good estimate for $\Sigma_{\mathcal{V}^{ss}}^{min}$. This is not only the case for the given example but for various other CRN that we have analyzed numerically. In future work, we aim to analytically quantify the error in estimating $\Sigma_{\mathcal{V}^{ss}}^{min}$ by Σ_X^{min} by relating it to the curvature of \mathcal{V}^{ss} .

B. Parametrization via conserved quantities

In addition to the parametrization of the steady state manifold \mathcal{V}^{ss} of quasi-thermostatic CRN as a toric manifold, given by Eq. (19), the manifold \mathcal{V}^{ss} can be

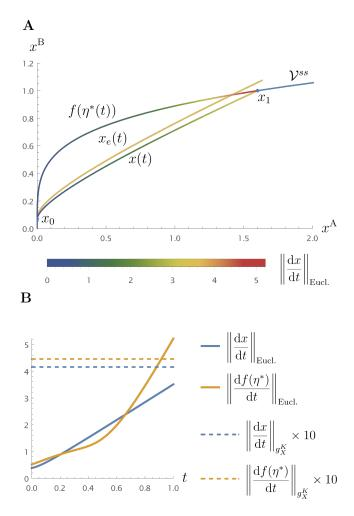


FIG. 2. Illustration of optimal driving of the $A \rightleftharpoons 4B$ CRN, using the numerical values $x_{ss}^{\rm A} = 0.1, x_{ss}^{\rm B} = 0.5, k_{\rm A} = 100,$ $k_{\rm B} = 20, \eta_0^* = -2, \eta_1^* = \log 2$ and T = 1; with $x_0 = f(\eta_0^*)$ and $x_1 = f(\eta_1^*)$. A. Trajectories of the system being driven from x_0 to x_1 . The lower curve x(t) is the optimal curve on the whole concentration space, given by Eq. (14) and the curve $x_e(t)$ (yellow) is the corresponding optimal driving protocol, given by Eq. (15). The curve $f(\eta^*(t))$ is the optimal curve on the steady state manifold \mathcal{V}^{ss} (light blue). The curves x(t)and $f(\eta^*(t))$ are color coded according to the speed of the driving, given by the Euclidean norm of the tangent vector $\frac{\mathrm{d}x}{\mathrm{d}t}$. In **B**, the Euclidean norms, which give the speed of the driving, and the $\|.\|_{q_{Y}^{K}}$ norms (their 10-fold values are plotted here for better visibility), which govern the dissipation, of the tangent vectors x(t) and $f(\eta^*(t))$ are plotted for the course of the driving.

parametrized by the vector of conserved quantities $\eta = (U^*)^T x$, with the matrix U^* introduced in the previous section and $x \in \mathcal{V}^{ss}$ [56]. This is based on Birch's theorem [27, 57], which states that the intersection of \mathcal{V}^{ss} with the stoichiometric polytope $P(\eta) :=$ $\{x \in X | (U^*)^T x = \eta\}$ exists and is unique, i.e. the map $(U^*)^T : \mathcal{V}^{ss} \to \mathbb{R}^q$, defined by $x \mapsto (U^*)^T x$, has a unique inverse given by

$$h: \mathcal{E} \to X$$
(22)
$$\eta \mapsto \mathcal{V}^{ss} \cap P(\eta),$$

where $\mathcal{E} := (U^*)^T \mathcal{V}^{ss}$ is the image of \mathcal{V}^{ss} . This is the parametrization of quasi-thermostatic steady states by the vector of conserved quantities. The geometrical reason for the uniqueness of this intersection is the generalized orthogonality between \mathcal{V}^{ss} and $P(\eta)$, as discussed in [37, 38]. Fig. 3 illustrates this.

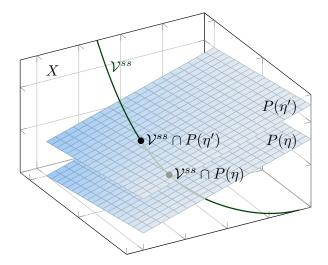


FIG. 3. Illustration of the parametrization of points on a manifold of quasi-thermostatic steady states \mathcal{V}^{ss} via the vector of conserved quantities η . The codimension of \mathcal{V}^{ss} in X is the dimension of the stiochiometric polytope $P(\eta)$ and therefore a zero dimensional intersection set is expected in general. The dual orthogonality from Hessian geometry [37, 38] or, alternatively, Birch's theorem from algebraic geometry [27], ensure that the intersection consists of exactly one point for each $\eta \in \mathcal{E}$. As such, this structure is a folitation of X, with the base manifold being \mathcal{V}^{ss} and the leaves being $P(\eta)$. In other words, \mathcal{V}^{ss} is the moduli space of stiochiometric compatibility classes of the CRN. In the figure, it is illustrated how the $P(\eta)$ and $P(\eta')$ are parallel affine spaces in X, that cover all of X and are indexed by points on \mathcal{V}^{ss} .

Although the map h cannot be given in analytically closed form, its Jacobian can be computed. First note that the map $h^{-1}f$ is the coordinate change from η^* to η variables and its Jacobian is given by

$$J_{h^{-1}f} = \left(\frac{\partial \eta^*}{\partial \eta}\right) = (U^*)^T D U^*,$$

e

where f is the map given in Eq. (19). Using $J_f = DU^*$ leads to

$$J_h = J_f J_{f^{-1}h} = J_f J_{h^{-1}f}^{-1} = DU^* \left((U^*)^T DU^* \right)^{-1}.$$
 (23)

Thus, defining the weighted Fisher information metric $g_{\mathcal{E}}^{K}$ on \mathcal{E} by

$$g_{\mathcal{E}}^{K} = \left(\frac{\partial \eta^{*}}{\partial \eta}\right)^{T} g_{\mathbb{R}^{q}}^{K} \left(\frac{\partial \eta^{*}}{\partial \eta}\right) = J_{f^{-1}h}^{T} g_{\mathbb{R}^{q}}^{K} J_{f^{-1}h}$$
$$= \left((U^{*})^{T} D U^{*}\right)^{-1} (U^{*})^{T} K^{-1} D U^{*} \left((U^{*})^{T} D U^{*}\right)^{-1}$$
(24)

makes the parametrization $h : \mathcal{E} \to \mathcal{V}^{ss}$ isometric [58]. This is summarized in the following diagram

With the respective metrics $g_{\mathcal{E}}^{K}$, $g_{\mathbb{R}^{q}}^{K}$ and $g_{X}^{K}|_{\mathcal{V}^{ss}}$, the maps in the upper row of the diagram are isometries and thus the dissipation through finite time driving can be computed on either of the three spaces. The embedding $\iota: \mathcal{V}^{ss} \to X$ is isometric and allows for the explicit computation of lower bounds for the total dissipation due to the driving as stated in Result 4.

Finally, we remark that the coordinates η and η^* are Legendre dual, see [38] for details.

C. Applicability of the two parametrizations

The metric $g_{\mathbb{R}^q}^K$ does have an analytically closed expression in the η^* -coordinates via Eqs. (19) and (20). Therefore, the space \mathbb{R}^q of η^* -parameters, equipped with the metric $g_{\mathbb{R}^q}^K$, is suitable for explicit computations. The example in Sec. III A can be generalized to arbitrary quasi-thermostatic CRN, i.e. the geodesic equations in η^* -coordinates on \mathbb{R}^q can be explicitly written and numerically solved for a given set of parameters to obtain the optimal system trajectory, the optimal driving protocol and the minimal total dissipation.

In contrast, there is no analytically closed expression for the metric $g_{\mathcal{E}}^{K}$ on the space \mathcal{E} of η -coordinates. However, the vector of conserved quantities η has an intuitive physical meaning and is a natural tool to analyze the case of the time scale separation $||j_{R}|| \gg ||j_{D}||$. In the case of arbitrary driving fields j_{D} , the time scale separation $||j_{R}|| \gg ||j_{D}||$ results in a slow time scale dynamics on \mathcal{V}^{ss} , which is determined by the pushforward $(U^{*})^{T}x(t) = \eta(t)$ of the trajectory x(t) to the space of conserved quantities. While the detailed analysis of this scenario is dependent on the details of the CRN, the slow dynamics on \mathcal{V}^{ss} can be reproduced by the trajectory $h((U^{*})^{T}x(t))$. The corresponding driving protocol is given by

$$x_e^{slow}(t) = K^{-1} J_h(U^*)^T \frac{\mathrm{d}x(t)}{\mathrm{d}t} + h((U^*)^T x(t)).$$
(26)

However, this formula requires the evaluation of the function h. This can be circumvented by transforming the original driving field j_D into a driving field j_D^* on the tangent space $T\mathcal{V}^{ss}$ of the steady state manifold. For each $x \in \mathcal{V}^{ss}$ and $t \in [0, T]$, the change in steady state, which is the state that the system will eventually relax to after the disturbance caused by $j_D(x, t)$, is described by the change of the vector of conserved quantities. The latter quantity is given by the pushforward $J_{(U^*)^T}j_D(x,t)$ to the tangent space $T_{(U^*)^Tx}\mathcal{E}$. There is one and only one vector field $j_D^*(x,t)$ on $T_x\mathcal{V}^{ss}$, which causes the same change in the vector of conserved quantities as $j_D(x,t)$. It must be given by the pushforward of $J_{(U^*)^T}j_D(x,t)$ to \mathcal{V}^{ss} , i.e.

$$j_D^*(x,t) := J_h J_{(U^*)^T} j_D(x,t).$$

Using the explicit formula for the Jacobian J_h given in Eq. (23), one obtains the desired vector field as

$$j_D^*(x,t) = DU^* \left((U^*)^T DU^* \right)^{-1} (U^*)^T j_D(x,t).$$

This approach is illustrated in Fig. 4. One verifies by a direct calculation that $J_{(U^*)^T} j_D^* = J_{(U^*)^T} j_D$ and therefore j_D and j_D^* indeed induce the same slow dynamics on \mathcal{V}^{ss} . Moreover, in the case that j_D is already a vector field on the tangent space of \mathcal{V}^{ss} , the equality $j_D^* = j_D$ holds. Therefore, when considering arbitrary driving fields and the time scale separation $||j_R|| \gg ||j_D||$, this construction plays an important role. In future work, it has to be supplemented by an analysis of the dissipation caused by the relaxation of the system to \mathcal{V}^{ss} caused by j_R .

IV. DISCUSSION AND OUTLOOK

In this work, we have analyzed the application of the Riemannian geometry with a weighted Fisher information metric to the dissipation in driven chemical reaction networks. This geometry should be thought of as an infinitesimal and weighted version of the Hessian geometry established in [37, 38], where information geometric aspects based on the Bregman divergence were analyzed. Inspired by the classical results on thermodynamic length, we have shown that the dissipation rate is given by the speed of the integral curve if either the diffusion is fast or the driving generates curves that lie on the steady state manifold. Thereby, we have presented a mathematically and physically precise derivation of this formula based on the physical model of diffusion of chemicals between the system and the reservoir. Moreover, we were able to explicitly include the diffusion rate constants into the calculation. This was the reason to introduce weights in the various Fisher information metrics.

The careful mathematical setup allowed us, almost effortlessly, to obtain several new results for the dissipation in driven chemical reaction networks. If the diffusion of

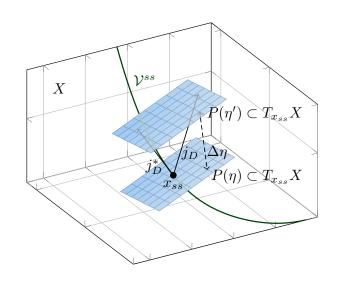


FIG. 4. The construction of a driving vector field j_D^* tangent to \mathcal{V}^{ss} from an arbitrary driving field j_D such that both fields generate the same slow dynamics on \mathcal{V}^{ss} . At each point $x_{ss} \in \mathcal{V}^{ss}$, the vector field j_D will drive the system away from \mathcal{V}^{ss} in general. However, if the time scale separation $||j_R|| \gg$ $||j_D||$ holds, the steady state reached after such a perturbation will be determined by the change in the vector of conserved quantities $\Delta \eta = \eta' - \eta$, i.e. by the pushforward $J_{(U^*)^T} j_D$ to the tangent space $T_{(U^*)^T x_{ss}} \mathcal{E}$. All tangent vectors at x_{ss} , which lie in $P(\eta')$ have the same pushforward. Among them, there is exactly one, which is tangent to \mathcal{V}^{ss} . This is the desired driving field j_D^* . Note that in this construction, both stoichiometric polytopes $P(\eta)$ and $P(\eta')$ lie in $T_{x_{ss}}X$ and not in X.

the driving is faster than the chemical reactions, a complete analytical solution was given: The optimal curve in concentration space, the optimal driving protocol and the minimal total dissipation were determined. Interestingly, it was found that the optimal curve does not depend on the diffusion rate constants, i.e. it is determined purely by the thermodynamics of the system, whereas the optimal driving protocol depends on the kinetics.

Then, without any assumption on the time scales, if the driving proceeds along the steady state manifold, the geodesic equations were formulated on the respective parameter space. For the case of quasi-thermostatic steady states, the equations were derived explicitly and thus they can be numerically solved for any given CRN. More importantly, the isometric embedding of the steady state manifold into the concentration space was used to obtain a lower bound for the total dissipation. This bound is universal as it is independent of the particular kinetic model $j_R(x)$ and is valid for any steady state manifold. In all numerical examples we investigated thus far, this bound turned out to provide a good estimate for the actual total dissipation. Thereby the estimation error seems to grow with the curvature of the steady state manifold and it will be a future challenge to make this

precise.

Seen through the lens of general thermodynamics, this work shows that the concept of thermodynamic length can be extended to the nonequilibrium situation. This is necessitated by the physically meaningful driving of the concentration variables x instead of the extensive parameters η , which characterize the equilibrium system. In regard to the original derivation in [5], where only a specific driving field on the space of η parameters is considered, we have shown how the isometric embedding into a larger state space can yield a more detailed understanding of the driving kinetics and enable the calculation of explicit bounds.

The explicit analytical results obtained in this work shed new light on time-reversed driving: Results 1 and 3 show that the optimal system trajectory for the driving from x_1 to x_0 will be the time-reversed trajectory caused by the optimal driving from x_0 to x_1 . However, the driving protocols will follows different paths (see Appendix C for a discussion of time reversal illustrated with an example). This leads to the conclusion that the approach taken in [6] to compute the total dissipation for the driving between x_0 and x_1 is strictly valid only in the $T \to \infty$ limit for the trivial weight matrix K = kI with a uniform rate constant $k \in \mathbb{R}_{>0}$.

In future work, it will be interesting to address the general case of an arbitrary driving protocol and without any assumptions on time scale separation or restrictions of the direction of the driving field. Thereby, the results from [37], in particular the Pythagorean theorems, will be useful to evaluate the contribution to dissipation through chemical reactions.

However, there are more conceptual questions that have been raised by the presented analysis. The weighted metric g_X^K should be thought of as an Onsager matrix for the fluxes j_D and the corresponding forces $\mu^e - \mu$. This is in line with the interpretation of the metric as the generalized friction tensor given in [8]. It will be a rewarding future challenge to work out the geometry of optimal driving for arbitrary Onsager matrices. Moreover, the fact that the calculated optimal curve did not depend on the particular details of the driving kinetics and was of thermodynamical origin requires a thorough physical explanation. It might be necessary to employ a mathematically more advanced framework to disentangle the contributions from kinetics and thermodynamics, which are mixed within the matrix g_X^K in our current approach. Apart from the theoretical insights and questions

Apart from the theoretical insights and questions raised in this work, we have provided another tool to better understand biochemical reaction networks and to aid in the design and optimization of operational protocols in industrial chemical applications.

ACKNOWLEDGMENTS

We thank Atsushi Kamimura and all other members of our lab for fruitful discussions. This research is supported by JSPS KAKENHI Grant Numbers 19H05799 and 21K21308, and by JST CREST JPMJCR2011 and JPMJCR1927.

Appendix A: Geodesic equations

On a Riemannian manifold X with local coordinates (x^1, \ldots, x^n) and Riemannian metric

$$g^{ij} = g\left(\frac{\partial}{\partial x^i}, \frac{\partial}{\partial x^j}\right)$$

the geodesic equations read

$$\frac{\mathrm{d}^2 x^k}{\mathrm{d}t^2} + \sum_{i,j=1}^n \Gamma^k_{ij} \frac{\mathrm{d}x^i}{\mathrm{d}t} \frac{\mathrm{d}x^j}{\mathrm{d}t} = 0.$$

Hereby, the Christoffel symbols are given by

$$\Gamma_{ij}^{m} = \frac{1}{2} \sum_{k=1}^{n} \left[\frac{\partial}{\partial x^{i}} g^{jk} + \frac{\partial}{\partial x^{j}} g^{ki} - \frac{\partial}{\partial x^{k}} g^{ij} \right] g_{km}$$

and g_{km} are the matrix elements of the inverse of $g = (g^{ij})$, which is given by a matrix in local coordinates. See, for example, [48] for more details.

Appendix B: Optimal driving in linear CRN

A CRN is called linear if each reaction has exactly one reactant and one product. Linear CRN with mass action kinetics are mathematically equivalent to Markov chain models on a graph, which are widely used in stochastic thermodynamics. Whereas the latter strictly obey the conservation of probability, the conserved quantities in linear CRN can be driven. In this appendix it is shown that the optimal driving on the steady state manifold of a linear quasi-thermostatic CRN, as described in Result 3, coincides with the optimal driving on X, given in Result 1.

Without loss of generality, consider a linear CRN with one linkage class [59]. The stoichiometric matrix S of the CRN is identical to the incidence matrix of the digraph with n vertices given by the chemicals X_1, \ldots, X_n and directed edges between X_i and X_j iff there is a reaction $X_i \to X_j$. Therefore S^T has a one-dimensional kernel spanned by $u^* = (1 \ 1 \ \ldots \ 1)$ and there is one conserved quantity given by

$$\eta = \sum_{i=1}^{n} x^{i}.$$

The steady state manifold is given by $\mathcal{V}^{ss} = \{x_{ss} \circ \exp(\eta^*) | \eta^* \in \mathbb{R}\}$, which yields the parametrization of all $x \in \mathcal{V}^{ss}$ via the conserved quantity $\eta \in \mathbb{R}_{>0}$ as

$$x = \frac{\eta}{\eta_{ss}} x_{ss},$$

where $\eta_{ss} = \langle u^*, x_{ss} \rangle = \sum_{i=1}^n x_{ss}^i$. Thus, the metric on $\mathcal{E} = \mathbb{R}_{>0}$ is given by Eq. (24) as

$$g_{\mathcal{E}}^{K} = \left((U^{*})^{T} D U^{*} \right)^{-1} (U^{*})^{T} D K^{-1} U^{*} \left((U^{*})^{T} D U^{*} \right)^{-1}$$
$$= \frac{1}{\eta \eta_{ss}} \sum_{i=1}^{n} x_{ss}^{i} k_{i}^{-1},$$

which gives the Christoffel symbol $\Gamma = -\frac{1}{2\eta}$ and the geodesic equation for η

$$\frac{\mathrm{d}^2\eta}{\mathrm{d}t^2} - \frac{1}{2\eta} \left(\frac{\mathrm{d}\eta}{\mathrm{d}t}\right)^2 = 0.$$

This equation has the explicit solution

$$\eta(t) = -\left(\sqrt{\eta_1} - \sqrt{\eta_0}\right)^2 \frac{t}{T} \left(1 - \frac{t}{T}\right) + \eta_1 \frac{t}{T} + \eta_0 \left(1 - \frac{t}{T}\right), \quad (B1)$$

where $\eta_0 = \eta(0)$ and $\eta_1 = \eta(T)$. The ideal driving on \mathcal{V}^{ss} between the points $x_0 = \frac{\eta_0}{\eta_{ss}} x_{ss}$ and $x_1 = \frac{\eta_1}{\eta_{ss}} x_{ss}$ thus follows the trajectory

$$x(t) = \frac{\eta(t)}{\eta_{ss}} x_{ss}.$$
 (B2)

The total dissipation is given by

$$\begin{split} \Sigma_{\mathcal{V}^{ss}}^{min} &= T\sigma^{\min} = T\frac{\mathrm{d}\eta(t)}{\mathrm{d}t}g_{\mathcal{E}}^{K}\frac{\mathrm{d}\eta(t)}{\mathrm{d}t} \\ &= \frac{4}{\eta_{ss}T}\left(\sqrt{\eta_{1}} - \sqrt{\eta_{0}}\right)^{2}\sum_{i=1}^{n}x_{ss}^{i}k_{i}^{-1} \\ &= \frac{4}{T}\sum_{i=1}^{n}k_{i}^{-1}\left(\sqrt{\frac{\eta_{1}}{\eta_{ss}}x_{ss}^{i}} - \sqrt{\frac{\eta_{0}}{\eta_{ss}}x_{ss}^{i}}\right)^{2} \\ &= \frac{4}{T}\sum_{i=1}^{n}k_{i}^{-1}\left(\sqrt{x_{1}^{i}} - \sqrt{x_{0}^{i}}\right)^{2}. \end{split}$$

This dissipation $\Sigma_{Y^{ss}}^{min}$ is equal to the lower bound Σ_X^{min} stated in Result 2 and thus the driving on the equilibrium manifold coincides with the optimal driving for the fast driving regime given by Eq. (14). This can also be verified by directly substituting Eq. (B1) into Eq. (B2).

Appendix C: Reversal of driving

The Results 1 and 3 imply that a system which is optimally driven from x_0 to x_1 will follow the same trajectory as the optimally driven system from x_1 to x_0 with time-reversal: Denoting the former trajectory by $x^f(t)$ and the latter by $x^b(t)$, the relation $x^b(t) = x^f(T-t)$ for all $t \in [0, T]$ holds. However, the same results show that this is not true for the driving protocols $x_e^f(t)$ and $x_e^b(t)$. They lie on different curves and cannot be identified under time reversal, even if one would introduce a lag time. This is illustrated in Fig. 5. Therein, the example from Sec. III A is considered with the additional assumption that there are no chemical reactions between A and B and thus that all of X is the equilibrium manifold. The driving protocols $x_e^f(t)$ and $x_e^b(t)$ are different non-intersecting curves.

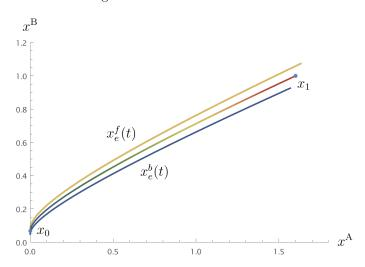


FIG. 5. Reversal of driving: an example. The example from Fig. 2 with the assumption that no reactions take place between A and B is used here. The optimal protocol $x_e^1(t)$ for the driving from x_0 to x_1 is shown in yellow and the optimal protocol $x_e^b(t)$ for the driving from x_1 to x_0 is shown in blue.

For $x_e^f(t)$ and $x_e^b(t)$ to become the same curves, it is necessary and sufficient that the matrix K is proportional to the identity matrix and that the time limit $T \to \infty$ is taken. In this case, they are identified with the geodesic x(t).

- F. Weinhold, Metric geometry of equilibrium thermodynamics, The Journal of Chemical Physics 63, 2479 (1975).
- [2] F. Weinhold, Metric geometry of equilibrium thermodynamics. II. scaling, homogeneity, and generalized gibbsduhem relations, The Journal of Chemical Physics 63, 2484 (1975).
- [3] P. Salamon, J. Nulton, and E. Ihrig, On the relation between entropy and energy versions of thermodynamic length, The Journal of chemical physics 80, 436 (1984).
- [4] G. Ruppeiner, Thermodynamics: A riemannian geometric model, Physical Review A 20, 1608 (1979).
- [5] P. Salamon and R. S. Berry, Thermodynamic length and dissipated availability, Physical Review Letters 51, 1127 (1983).
- [6] G. E. Crooks, Measuring thermodynamic length, Physical Review Letters 99, 100602 (2007).
- [7] D. A. Sivak and G. E. Crooks, Thermodynamic metrics and optimal paths, Phys. Rev. Lett. 108, 190602 (2012).
- [8] P. R. Zulkowski, D. A. Sivak, G. E. Crooks, and M. R. DeWeese, Geometry of thermodynamic control, Physical Review E 86, 041148 (2012).
- [9] A. S. Mikhailov and G. Ertl, Chemical Complexity: Self-Organization Processes in Molecular Systems (Springer, 2017).
- [10] U. Alon, An Introduction to Systems Biology: Design Principles of Biological Circuits (CRC Press LLC, 2019).
- [11] N. J. Eungdamrong and R. Iyengar, Modeling cell signaling networks, Biology of the Cell 96, 355 (2004).
- [12] J. D. Rabinowitz and L. Vastag, Teaching the design principles of metabolism, Nature chemical biology 8, 497 (2012).
- [13] G. Shinar and M. Feinberg, Structural sources of robustness in biochemical reaction networks, Science **327**, 1389 (2010).
- [14] J. D. Murray, Mathematical Biology: I. An Introduction (Springer Science & Business Media, 2011).
- [15] I. R. Epstein and J. A. Pojman, An Introduction to Nonlinear Chemical Dynamics: Oscillations, Waves, Patterns, and Chaos (Oxford University Press, New York, 1998).
- [16] D. A. Beard and H. Qian, *Chemical Biophysics: Quantitative Analysis of Cellular Systems* (Cambridge University Press, Cambridge, 2008).
- [17] F. Horn and R. Jackson, General mass action kinetics, Archive for rational mechanics and analysis 47, 81 (1972).
- [18] F. Horn, Necessary and sufficient conditions for complex balancing in chemical kinetics, Archive for Rational Mechanics and Analysis 49, 172 (1972).
- [19] M. Feinberg and F. J. Horn, Dynamics of open chemical systems and the algebraic structure of the underlying reaction network, Chemical Engineering Science 29, 775 (1974).
- [20] M. Feinberg, Chemical reaction network structure and the stability of complex isothermal reactors—I. the deficiency zero and deficiency one theorems, Chemical engineering science 42, 2229 (1987).
- [21] M. Feinberg, Chemical reaction network structure and the stability of complex isothermal reactors—II. multiple steady states for networks of deficiency one, Chemical

Engineering Science 43, 1 (1988).

- [22] T. Okada and A. Mochizuki, Law of localization in chemical reaction networks, Physical review letters 117, 048101 (2016).
- [23] A. Mochizuki and B. Fiedler, Sensitivity of chemical reaction networks: a structural approach. 1. examples and the carbon metabolic network, Journal of theoretical biology **367**, 189 (2015).
- [24] B. Fiedler and A. Mochizuki, Sensitivity of chemical reaction networks: a structural approach. 2. regular monomolecular systems, Mathematical methods in the applied sciences 38, 3519 (2015).
- [25] Y. Hirono, T. Okada, H. Miyazaki, and Y. Hidaka, Structural reduction of chemical reaction networks based on topology, Physical Review Research 3, 043123 (2021).
- [26] G. Shinar, U. Alon, and M. Feinberg, Sensitivity and robustness in chemical reaction networks, SIAM Journal on Applied Mathematics 69, 977 (2009).
- [27] G. Craciun, A. Dickenstein, A. Shiu, and B. Sturmfels, Toric dynamical systems, Journal of Symbolic Computation 44, 1551 (2009).
- [28] M. Gopalkrishnan, E. Miller, and A. Shiu, A geometric approach to the global attractor conjecture, SIAM Journal on Applied Dynamical Systems 13, 758 (2014).
- [29] G. Craciun, S. Muller, C. Pantea, P. Y. Yu, G. Craciun, S. Muller, C. Pantea, and P. Y. Yu, A generalization of Birchs theorem and vertex-balanced steady states for generalized mass-action systems, Mathematical Biosciences and Engineering 16, 8243 (2019).
- [30] G. Craciun and M.-S. Sorea, The structure of the moduli spaces of toric dynamical systems, arXiv preprint arXiv:2008.11468 (2020).
- [31] A. Dickenstein, M. P. Millan, A. Shiu, and X. Tang, Multistationarity in structured reaction networks, Bulletin of Mathematical Biology 81, 1527 (2019).
- [32] B. Joshi and A. Shiu, Which small reaction networks are multistationary?, SIAM Journal on Applied Dynamical Systems 16, 802 (2017).
- [33] E. Gross, B. Davis, K. L. Ho, D. J. Bates, and H. A. Harrington, Numerical algebraic geometry for model selection and its application to the life sciences, Journal of The Royal Society Interface 13, 20160256 (2016).
- [34] K. Yoshimura and S. Ito, Thermodynamic Uncertainty Relation and Thermodynamic Speed Limit in Deterministic Chemical Reaction Networks, Physical Review Letters 127, 160601 (2021).
- [35] K. Yoshimura and S. Ito, Information geometric inequalities of chemical thermodynamics, Physical Review Research 3, 013175 (2021).
- [36] H. Shima, The geometry of Hessian structures (World Scientific, 2007).
- [37] Y. Sughiyama, D. Loutchko, A. Kamimura, and T. J. Kobayashi, A hessian geometric structure of chemical thermodynamic systems with stoichiometric constraints, arXiv preprint arXiv:2112.12403 (2021).
- [38] T. J. Kobayashi, D. Loutchko, A. Kamimura, and Y. Sughiyama, Kinetic derivation of the hessian geometric structure in chemical reaction systems, arXiv preprint arXiv:2112.14910 (2021).
- [39] Y. Sughiyama, A. Kamimura, D. Loutchko, and T. J. Kobayashi, The chemical thermodynamics for growing

systems, arXiv preprint arXiv:2201.09417 (2022).

- [40] J. Schnakenberg, Network theory of microscopic and macroscopic behavior of master equation systems, Reviews of Modern Physics 48, 571 (1976).
- [41] T. L. Hill, Studies in irreversible thermodynamics IV. diagrammatic representation of steady state fluxes for unimolecular systems, Journal of Theoretical Biology 10, 442 (1966).
- [42] T. L. Hill, Free Energy Transduction and Biochemical Cycle Kinetics (Courier Corporation, 2005).
- [43] T. Schmiedl and U. Seifert, Stochastic thermodynamics of chemical reaction networks, The Journal of Chemical Physics 126, 044101 (2007).
- [44] M. Polettini and M. Esposito, Irreversible thermodynamics of open chemical networks. I. emergent cycles and broken conservation laws, The Journal of chemical physics 141, 07B610_1 (2014).
- [45] H. Ge and H. Qian, Nonequilibrium thermodynamic formalism of nonlinear chemical reaction systems with Waage–Guldberg's law of mass action, Chemical Physics 472, 241 (2016).
- [46] R. Rao and M. Esposito, Nonequilibrium Thermodynamics of Chemical Reaction Networks: Wisdom from Stochastic Thermodynamics, Physical Review X 6, 041064 (2016).
- [47] R. Rao and M. Esposito, Conservation laws shape dissipation, New Journal of Physics 20, 023007 (2018).
- [48] M. P. Do Carmo and J. Flaherty Francis, *Riemannian geometry*, Vol. 6 (Springer, 1992).
- [49] Here we suppress the chemicals whose concentrations are kept constant by the coupling to a reservoir, see [37] and

[44] for more details on the role of this coupling.

- [50] Here, we neglect the constant term due to the coupling to external reservoirs. See [37] for a thermodynamically thorough discussion of this potential function.
- [51] As for $\varphi(x)$, the constant term arising due to the coupling to external reservoirs is neglected.
- [52] S.-I. Amari, Information geometry and its applications, Vol. 194 (Springer, 2016).
- [53] This can be directly seen from the Taylor expansion $\begin{aligned} x_e^i - x^i &= \exp(\mu_i^e - \mu_i^0) - \exp(\mu_i - \mu_i^0) &= \exp(\mu_i - \mu_i^0) \\ \mu_i^0) \left(\exp(\mu_i^e - \mu_i) - 1\right) &= x^i \left(\mu_i^e - \mu_i + \mathcal{O}\left((\mu_i^e - \mu_i)^2\right)\right). \end{aligned}$
- [54] A. Dickenstein, Biochemical reaction networks: An invitation for algebraic geometers, in *Mathematical congress* of the Americas, Vol. 656 (Contemp. Math, 2016) pp. 65–83.
- [55] F. Horn, Stability and complex balancing in mass-action systems with three short complexes, Proceedings of the Royal Society of London. A. Mathematical and Physical Sciences **334**, 331 (1973).
- [56] Because U^* spans $\operatorname{Ker}[S^T]$ and thus $\frac{\mathrm{d}(U^*)^T x}{\mathrm{d}t} = (U^*)^T S j_R = 0$, the quantities $(U^*)^T x$ are conserved by the reaction dynamics of the CRN.
- [57] L. Pachter and B. Sturmfels, eds., Algebraic Statistics for Computational Biology (Cambridge University Press, Cambridge, 2005).
- [58] Note that an analytical expression for $g_{\mathcal{E}}^{K}$ in the η coordinates is not available in general, because the matrix D requires an analytically closed form of the map h.
- [59] M. Feinberg, Foundations of chemical reaction network theory (Springer, 2019).