# A BAT-based Exact-Solution Algorithm for the Series-Parallel Redundancy Allocation Problem with Mixed Components

Wei-Chang Yeh Integration & Collaboration Laboratory Department of Industrial Engineering and Engineering Management National Tsing Hua University yeh@ieee.org

**Abstract** -- The series-parallel (active) redundancy allocation problem with mixed components (RAP) involves setting reliable objectives for components or subsystems to meet the resource consumption constraint, e.g., the total cost. RAP has been an active research area for the past four decades. The NP-hard difficulties confronted by RAP are maintaining feasibility with respect to two constraints: cost and weight. A novel algorithm called the bound-rule-BAT (BRB) based on the binary-addition-tree algorithm (BAT), the dominance rule, and dynamic bounds are proposed to solve the exact solutions of the most famous RAP benchmark problems called the (33-variation) Fyffe RAP. From the experiments, the proposed BRB can solve the Fyffe RAP correctly under the assumption that the maximal number of components of each subsystem is eight, and this is the first exact-solution algorithm that can solve the Fyffe RAP within 8 seconds and 60 seconds if no reliability lower bound is used.

*Keywords:* Reliability; Series-parallel system; Redundancy allocation problem (RAP); Fyffe RAP; binary-addition-tree algorithm (BAT); bound-rule-BAT (BRB).

### Acronyms:

- RAP: Redundancy allocation problem
- BAT: Binary-addition-tree algorithm
- BRB: Bound-Rule-BAT

### Notation:

- $|\bullet|$ : the number of elements in set •
- X: the solution denoted the system structure for the RAP
- $R(\bullet)$ : the reliability after given •
- $W(\bullet)$ : the weight after given •
- $C(\bullet)$ : the budget (cost) after given •
- $W_{UB}$ : the given limitation of the weight
- $C_{UB}$ : the given limitation of the cost
- $r_{ij}$ : the reliability of the *j*th type of components in the *i*th subsystem
- $c_{ij}$ : the cost of the *j*th type of components in the *i*th subsystem
- $w_{ij}$ : the weight of the *j*th type of components in the *i*th subsystem
- $R_{LB}$ : the limitation of the reliability obtained from the other method
  - *n*: the total number of subsystems
- $m_i$ : the total number of different component types at the *i*th subsystems
- $n_i$ : the total number of redundancies at the *i*th subsystems
- $B_i$ : the ordered set of all *i*-tuple state vectors (without duplicates) obtained from the BAT
- $X_{i,j,k}$ : the *k*th coordinate of the *j*th vector in  $B_i$
- *B<sub>ij</sub>*: the super sub-BAT of *B<sub>i</sub>* such that  $X_{i,l,k} = X_{j,l,k}$  for all *l*, *k* = 1, 2, ..., *j* and *j* = 1, 2, ..., *i*.
- $\otimes$ : the multiplication operator in this study
- $\Omega$ :  $\Omega = \{1, 2, ..., 14\}$  is the set of subsystems in the Fyffe RAP
- $\Omega_3$ :  $\Omega_3 = \{2, 4, 5, 7, 8, 10, 11, 13\}$  is the set of subsystems with 3 different types of components in the Fyffe RAP

 $\Omega_4$ :  $\Omega_4 = \Omega - \Omega_3 = \{1, 3, 6, 9, 12, 14\}$  is the set of subsystems with 4 different

types of components in the Fyffe RAP

 $S_i$ :  $S_i = B_3$  if  $i \in \Omega_3$  and  $S_i = B_4$  if  $i \in \Omega_4$ 

$$C_n^m: \quad C_n^m = \frac{m!}{n!(m-n)!}$$

 $Min(\bullet)$ : the element with the minimum in set  $\bullet$ 

- $w_k$ :  $w_k = Min\{W(X) \mid \text{for all } X \in S_k\}$
- $c_k$ :  $c_k = Min\{C(X) \mid \text{for all } X \in S_k\}$

$$W_k: \quad W_k = \sum_{i=k+1}^n w_i$$
$$C_k: \quad C_k = \sum_{i=k+1}^n c_i$$

 $D(S_i)$ : the new  $S_i$  after implementing the proposed dominance rule

## **1. INTRODUCTION**

The (active) redundancy allocation problem (RAP) is designed to maximize the system reliability and satisfy preset required conditions, e.g., the minimum cost and weight of manufacturing using redundant components in parallel [1, 2, 3]. RAP is the most significant problem in design-for-reliability and has been applied widely in the designing phase of numerous valuable engineering applications [4], industrial applications [5], and scientific applications [6] among different real-life reliability problems [7, 8] during the past thirty years.

RAP is also a well-known NP-hard problem, and its computational effort is increasing exponentially with the number of nodes and arcs in the system [9]. Hence the main focus has been on developing approximation methods, such as the Improved Surrogate Constraint Method [10, 11], Genetic Algorithm (GA) [12], Linear Programming Approach [13], Tabu Search [14], Ant Colony Optimization [15], Simulated Annealing Method [16, 17], the variable neighborhood search algorithm [18], Artificial Bee Colony [19], and Simplified Swarm Optimization (SSO) [20] to solve RAP to avoid numerical difficulties and reduce computational burdens. Note that SSO is one of the best approximation methods for the problem currently.

To evaluate the quality and performance of the approximated methods, they are applied to the most cited benchmark problem (call the Fyffe RAP hereafter) in RAP, initially proposed by Fyffe *et al.* [1] and revised by Nakagawa [10]. This benchmark RAP is a set of 33-variation 14-subsystem of the original Fyffe problem.

The approximation methods can offer a tactical way of finding optimal or good quality solutions to larger problems. However, the exact solutions to the Fyffe RAP (more than 50 years ago) are still unknown if letting each subsystem have at most eight components, that is, we do not know how good are these results obtained from the approximated methods which all assume that each subsystem has at most eight components. Note that these exact methods have no clear information about the maximal number of components used in each subsystem [21, 22, 23].

Furthermore, the minimal/maximal number of components and the number of variables used in RAP that need to be used in this benchmark is also not known [21, 22, 23]. Thus, a method needs to be developed to find the exact solutions for Fyffe RAP to guide other approximation methods in finding optimal or good quality solutions to larger problems.

This study aims to develop the first algorithm called the BRB to obtain the exact solutions of the Fyffe RAP within 8 seconds or 60 seconds if without using the reliability lower bound. The BRB is based on the binary-state-tree algorithm (BAT) proposed by Yeh in [24]. The BAT has proven efficient and simple in finding all vectors and has been implemented in various versions to solve different problems [24, 25, 26]. The BRB also integrated the proposed dynamic bounds and the proposed dominance rule to reduce the solution space size to solve the Fyffe.

The rest of the paper is organized as follows. The overview of the RAP and BAT is provided in Section 2. Section 3 discusses the solution design adapted in the proposed BRB to improve its efficiency. The major components, including the multiplication of super sub-BATs, dynamic bounds, and the proposed dominance rule of the proposed BRB, are given in Section 4, together with its complete pseudocode. Section 5 illustrates the experiment results, including the solutions and the run times for the proposed BRB in solving the Fyffe RAP, the most famous RAP benchmarks with 33 variations. Final conclusions and future works are summarized in Section 6.

### 2. OVERVIEW OF RAP AND BAT

Section 2 briefly describes the RAP, the most famous RAP benchmark called the Fyffe RAP, and the traditional BAT, which is the basis of the proposed BRB.

#### 2.1 RAP and Fyffe RAP

RAP with mixed components allows a subsystem to be duplicated with different sets of components [1, 10] and its formulation can be expressed as an integer nonlinear programming problem [10] as the following:

Maximize 
$$R(X)$$
 (1)

s.t. 
$$C(X) \le C_{UB}$$
 (2)

$$W(X) \le W_{UB}.\tag{3}$$

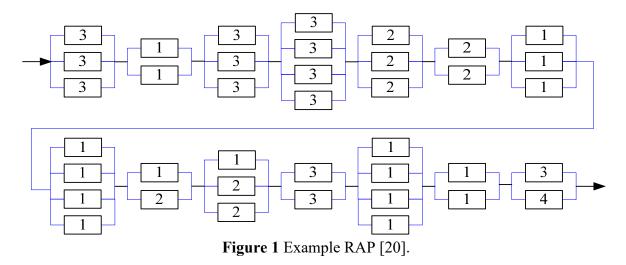
The objective nonlinear function Equation (1) is to maximize the series-parallel system reliability R(X). Linear equations (2) and (3) limit the total cost C(X) and weight W(X) to less than or equal to predefined allowable amounts  $C_{UB}$  and  $W_{UB}$ , respectively.

In the Fyffe RAP, there are n = 14 subsystems connected in series, and each subsystem can have at most eight components connected in parallel. There are 33 variations of the Fyffe RAP with  $C_{UB} = 130$  and  $W_{UB} = 159$ , 160, ..., 191. The corresponding values of  $r_{i,j}$ ,  $c_{i,j}$ , and  $w_{i,j}$  in the Fyffe RAP are given in Table 1.

											l l	1				2		<u> </u>					—		
		$r_i$	j			$C_i$	ij			$W_{i_{1}}$	İ				$r_i$	j			$C_i$	j			Wi	j	
i j	1	2	3	4	1	2	3	4	1	2	3	4	i j	1	2	3	4	1	2	3	4	1	2	3	4
1	.90	.93	.91	.95	1	1	2	2	3	4	2	5	8	.81	.90	.91		3	5	6		4	7	6	
2	.95	.94	.93		2	1	1		8	10	9		9	.97	.99	.96	.91	2	3	4	3	8	9	7	8
3	.85	.90	.87				1	4	7	5	6	4	10	.83	.85	.90		4	4	5		6	5	6	
4	.83	.87	.85		3	4	5		5	6	4		11	.94	.95	.96		3	4	5		5	6	6	
5	.94	.93	.95		2	2	3		4	3	5		12	.79	.82	.85	.90	2	3	4	5	4	5	6	7
6	.99	.98	.97	.96	3	3	2	2	5	4	5	4	13	.98	.99	.97		2	3	2		5	5	6	
7	.91	.92	.94		4	4	5		7	8	9		14	.90	.92	.95	.99	4	4	5	6	6	7	6	9

**Table 1.** Data for the 33-variation benchmark problem taken from Fyffe [1, 10].

The Fyffe RAP can be constructed as the series-parallel network shown in Figure 1 [20], where all components are parallel in each subsystem and all subsystems are connected in series and the number, say i, in each block denotes component i used.



## 2.2 BAT

The basic concept of all BATs to list all binary-state vectors is simply by a procedure analogous to adding one to a binary code. After the emergence of the BAT proposed by Yeh in [24], there are various BATs proposed for different applications, that is, the backward BAT [24], the forward BAT [26, 28], the multi-state BAT [25], the node-based BAT [27], and so on [28-41].

The (forward) BAT revised in the proposed BRB adds one to the first coordinate and gradually moves to the last coordinate of the binary-state vectors, and its source code can be downloaded from [29]. The forward arc-based BAT [26, 28] is provided below.

**Input:**  $\mu$ .

**Output:** All  $\mu$ -tuple binary-state vectors.

#### Algorithm: the (forward) BAT

**STEP F0.** Let index *i* and binary-state vector  $X = (x_1, x_2, ..., x_{\mu})$  be zero and vector zero, respectively.

**STEP F1.** If  $x_i = 0$ , let  $x_i = i = 1$ , a new *X* is found, and go to STEP F1.

**STEP F2.** If  $i = \mu$ , halt and all binary-state vectors from vector zero to vector one are found.

**STEP F3.** Let  $x_i = 0$ , i = i + 1, and go to STEP F1.

STEP F0 initializes the first coordinate and the first binary-state vector to be i = 0 and X = 0. The loop from STEPs F1 to F3 creates all binary-state vectors analogous to the binary addition operator. If the current coordinate value is zero, that is,  $x_i = 0$ ,  $x_i$  is reset to one and a new X is found in STEP F1. For example, the next X = (1, 0, 1) if the current X = (0, 0, 1).

STEP F2 stops the BAT if the index of the current coordinate is  $\mu$  which implies that each  $x_k$  is changed from one to zero for  $k = 1, 2, ..., (\mu-1)$  already, that is, X is already the vector one. For example, the next vector after X = (1, 1, 1) is (0, 0, 0, 1). Otherwise, as stated in STEP F3, the value of the current coordinate changes from one to zero and goes to STEP F1. For example,  $x_1 = 1$  in X = (1, 0, 1) is changed to  $x_1 = 0$  and go to STEP F1.

The basic BAT has a time complexity  $(2^{\mu+1})$  [25]. There are only four steps in BAT, and it is simple to code. We can add and calculate the related function values of *X* for differentpurpose problems in STEP F1 after obtaining each *X*, that is, we need to calculate *W*(*X*), *C*(*X*), and *R*(*X*) in the RAP. Hence, the BAT is easy to make-to-fit. Moreover, from experiments, BAT is more efficient than other search methods such as DFS and BFS. Hence, there are different BATs for different problems.

For example, Table 2 lists all 5-tuple binary-states obtained from the BAT using the above pseudocode.

i	$X_i$	i	$X_i$
1	(0, 0, 0, 0)	9	(0, 0, 0, 1)
2	(1, 0, 0, 0)	10	(1, 0, 0, 1)
3	(0, 1, 0, 0)	11	(0, 1, 0, 1)
4	(1, 1, 0, 0)	12	(1, 1, 0, 1)
5	(0, 0, 1, 0)	13	(0, 0, 1, 1)
6	(1, 0, 1, 0)	14	(1, 0, 1, 1)
7	(0, 1, 1, 0)	15	(0, 1, 1, 1)
8	(1, 1, 1, 0)	16	(1, 1, 1, 1)

Table 2. All vectors obtained from the binary-state BAT.

## **3. SOLUTION DESIGN**

Each solution represents a system structure, and its design affects the size of the solution space and the efficiency of algorithms in solving the Fyffe RAP.

Two different solution designs represent 14 subsystems, with each subsystem including at least one redundancy and at most eight redundancies in Fyffe RAP. The first one is component-based, and the second is number-based. The details of these two different designs and the sizes of their solution spaces are discussed in this section separately.

#### **3.1 Component-Based Solution Design**

In the component-based solution design, each variable denotes the related component used in the system. Let  $X = (y_{1,1}, y_{1,2}, ..., y_{1,n_1}, y_{2,1}, y_{2,2}, ..., y_{2,n_2}, ..., y_{n,1}, y_{n,2}, ..., y_{n,n_n})$  be a component-based solution and  $y_{i,j}$  be the type of components used in the *j*th in the *i*th subsystems for all  $i \in \Omega$  and  $j = 1, 2, ..., n_i$ . Note that  $n_i = 8$  for all  $i \in \Omega$  in the Fyffe RAP. Without loss of generality, we assume  $y_{i,j} = 0$  means that there is no redundant component in the corresponding position. Hence, in the component-based solution design for the Fyffe RAP, we have

$$R(X) = \prod_{i=1}^{14} \left[ 1 - \prod_{j=1}^{8} \left( 1 - R(y_{i,j}) \right) \right]$$
(4)

$$C(X) = \sum_{i=1}^{14} \sum_{j=1}^{8} C(y_{i,j})$$
(5)

$$W(X) = \sum_{i=1}^{14} \sum_{j=1}^{8} W(y_{i,j})$$
(6)

$$y_{i,j} = \begin{cases} 0,1,2,3 & \text{if } i \in \Omega_3 \\ 0,1,2,3,4 & \text{if } i \in \Omega_3 \end{cases}.$$
(7)

For example, *X* = (33300000, 11000000, 33300000, 333300000, 222000000, 22000000, 111000000, 1111 00000, 120000000, 122000000, 330000000, 111100000, 110000000, 340000000) is a component-based solution design [20] and its structure is depicted in Figure 1.

There are 14 subsystems, and each subsystem has 8 variables, that is,  $14 \times 8 = 112$  variables in total. Because  $m_i = 3$  for  $i \in \Omega_3$  and  $m_i = 4$  for  $i \in \Omega_4$ , we have  $y_{i,j} = 0, 1, 2, 3$  for  $i \in \Omega_3$  and  $y_{i,j} = 0, 1, 2, 3, 4$  for  $i \in \Omega_4$ . Hence, there are  $4^8$  and  $5^8$  combinations for  $i \in \Omega_3$  and  $\Omega_4$ , respectively, that is, the size of solution space is

$$(4^8)^8 \times (5^8)^6 = 1.20893 \text{E} + 72 \tag{8}$$

without considering the weights and costs.

### **3.2 Number-Based Solution Design**

Let  $X = (x_{1,1}, x_{1,2}, ..., x_{1,m_1}, x_{2,1}, x_{2,2}, ..., x_{2,m_2}, ..., x_{n,1}, x_{n,2}, ..., x_{n,m_n})$  be a number-based solution, where  $x_{i,j}$  is the number of using the *j*th component of the *i*th subsystem for i = 1, 2, ..., 14 and  $j = 1, 2, ..., m_i, m_i = 3$  for  $i \in \Omega_3$ , and  $m_i = 4$  for  $i \in \Omega_4$ . Hence, there are  $3 \times |\Omega_3| + 4 \times |\Omega_4| = 40$  variables and

$$R(X) = \prod_{i=1}^{14} \left[ 1 - \prod_{j=1}^{m_i} \left( 1 - r_{i,j} \right)^{x_{i,j}} \right]$$
(9)

$$C(X) = \sum_{i=1}^{14} \sum_{j=1}^{m_i} x_{i,j} c_{i,j}$$
(10)

$$W(X) = \sum_{i=1}^{14} \sum_{j=1}^{m_i} x_{i,j} w_{i,j}$$
(11)

$$x_{i,j} = 0, 1, \dots, 8.$$
(12)

For example, X = (0030, 200, 0030, 004, 030, 0200, 300, 400, 1100, 120, 002, 4000, 200, 0011) is the number-based solution design for the system structure depicted in Figure 1.

Because

$$1 \le \sum_{j=0}^{m_i} x_{i,j} \le 8 \text{ and } x_{i,j} = 0, 1, 2, \dots, 8,$$
(13)

For example, X = (0030, 200, 0030, 004, 030, 0200, 300, 400, 1100, 120, 002, 4000, 200, 0011) is the number-based solution design for the system structure depicted in Figure 1.

Because

$$1 \le \sum_{j=0}^{m_i} x_{i,j} \le 8 \text{ and } x_{i,j} = 0, 1, 2, \dots, 8,$$
(13)

the total number of combinations of different  $x_{i,j}$  for  $i \in \Omega_3$  and for  $i \in \Omega_4$  are

$$C_{2}^{1+2} + C_{2}^{2+2} + C_{2}^{3+2} + C_{2}^{4+2} + C_{2}^{5+2} + C_{2}^{6+2} + C_{2}^{7+2} + C_{2}^{8+2} = 164$$
(14)

and

$$C_{3}^{1+3} + C_{3}^{2+3} + C_{3}^{3+3} + C_{3}^{4+3} + C_{3}^{5+3} + C_{3}^{6+3} + C_{3}^{7+3} + C_{3}^{8+3} = 494,$$
(15)

respectively. Thus, without considering the weights and costs, the size of the solution space based on the number-based solution design is

$$(164)^8 \times (494)^6 = 7.60523E + 33.$$
 (16)

From Eq. (8) and (16), we have 7.60523E+33<<1.20893E+72, that is, the solution space of the number-based solution expression is smaller than that of the component-based solution design. Hence, the number-based solution design is implemented in the proposed BRB.

#### 4. PROPOSED BRB FOR RAP

The proposed BRB is based on the proposed upper-bound BAT, the weight and cost dynamic bound, reliability bound  $R_{LB}$ , and the dominance rule to find the exact reliability of the 33-variation benchmark problem taken from Fyffe. This section presents the overall process for the proposed BRB for solving the exact reliability of the Fyffe RAP.

## 4.1 Proposed Upper-Bound BAT

A new BAT called the upper-bound BAT is proposed to find all possible vectors in  $B_u$  such that the value of each coordinate is a nonnegative integer, and the summation of all coordinate values is less than u.

### **Algorithm: Upper-Bound BAT**

**Input:**  $\mu$  and u > 1.

**Output:** All  $\mu$ -tuple state vectors  $X = (x_1, x_2, ..., x_{\mu})$  such that  $\sum_{i=1}^{\mu} x_i < u$  and  $x_i = 0, 1, ...,$ 

(u-1) for  $i = 1, 2, ..., \mu$ .

- **STEP B0.** Let i = SUM = 0 and X = 0.
- **STEP B1.** If SUM < (u-1), let  $x_i = x_i + 1$ , SUM = SUM + 1, a new X is found, and go to STEP B1.
- **STEP B2.** If  $i = \mu$ , halt and all related vectors are found.
- **STEP B3.** Let SUM = SUM  $-x_i$ ,  $x_i = 0$ , i = i + 1, and go to STEP B1.

For example, the first 210 vectors and related information in  $B_4$  are listed in Table 3, where notations  $S = (x_1 + x_2 + x_3 + x_4) = 1, 2, ..., 8$ ,  $W = (w_{1,1}x_1 + w_{1,2}x_2 + w_{1,3}x_3 + w_{1,4}x_4)$ ,  $C = (c_{1,1}x_1 + c_{1,2}x_2 + c_{1,3}x_3 + c_{1,4}x_4)$ , and  $R = 1 - (1 - r_{1,1})^{x_1}(1 - r_{1,2})^{x_2}(1 - r_{1,3})^{x_3}(1 - r_{1,4})^{x_4}$ , and  $w_{1,i}$ ,  $c_{1,i}$ and  $r_{1,i}$  are listed in Table 1 for i = 1, 2, 3, 4. Note that  $(x_1, x_2, x_3, x_4) = (0, 0, 0, 0)$  is removed because there is at least one component in each subsystem and each vector in  $B_4$  represents a subsystem with at most four different types of components.

1.					C I	7 1	$\frac{1}{\gamma}$ n	1.					си	7	$\overline{C}$	р	1.					<b>C</b> 1	V C	<u>γ ρ</u>
k	$x_1$	$x_2$	-	<i>x</i> <sub>4</sub>	SИ		$\frac{C}{R}$		$x_1$		<i>x</i> <sub>3</sub>	<i>x</i> <sub>4</sub>	S W		<u>C</u>	R	K	$x_1$		<i>x</i> <sub>3</sub>	<i>x</i> <sub>4</sub>		V C	
1	1	0	0	0	1 3		1 0.900000		0	4	1	0	5 18			0.999998		2	2	4	0			2 1.000000
2	2	0	0	0	2 (	5 2	2 0.990000	72	1	4	1	0	6 21		7	1.000000	142	0	3	4	0	72	0 11	1.000000
3	3	0	0	0	3 9	)	3 0.999000	73	2	4	1	0	7 24	ŀ	8	1.000000	143	1	3	4	0	8 2	3 12	2 1.000000
1	4	0	Ő	0	4 12		4 0.999900		3	4	1	0	8 27			1.000000		0	4	4	0			2 1.000000
4	-								-		-								-	-				
2	5	0	0	0	5 1:		5 0.999990		0	5	1	0	6 22			1.000000		0	0	5	0			0.999994
6	6	0	0	0	6 18	3 (	6 0.999999	76	1	5	1	0	7 25	5	8	1.000000	146	1	0	5	0	61	3 11	0.999999
7	7	0	0	0	7 2	l '	7 1.000000	77	2	5	1	0	8 28	3	9	1.000000	147	2	0	5	0	71	6 12	2 1.000000
8	8	0	0	0	8 24	1 9	8 1.000000	78	0	6	1	0	7 26	5	8	1.000000	148	3	0	5	0	8 1	9 13	3 1.000000
9	0	1	0	0	1 4		1 0.930000		1	6	1	0	8 29			1.000000		0	1	5	0			1.000000
		-			-						-									-				
10	1	1	0	0	2		2 0.993000		0	7	1	0	8 30			1.000000		1	1	5	0			2 1.000000
11	2	1	0	0	3 10	) (	3 0.999300	81	0	0	2	0	2 4	ŀ .	4	0.991900	151	2	1	5	0	8 2	0 13	3 1.000000
12	3	1	0	0	4 13	3 4	4 0.999930	82	1	0	2	0	3 7	7	5	0.999190	152	0	2	5	0	71	8 12	2 1.000000
13	4	1	0	0	5 10		5 0.999993		2	0	2	0	4 10			0.999919		1	2	5	0			3 1.000000
14	5	1	0	0	6 19		6 0.9999999		3	0	2	0	5 13			0.9999992		0	3	5	0			3 1.000000
	-	-							-										-	-				
15	6	1	0	0	7 22		7 1.000000		4	0	2	0	6 16			0.999999		0	0	6	0			2 0.999999
16	7	1	0	0	8 25	5 8	8 1.000000	86	5	0	2	0	7 19	)	9	1.000000	156	1	0	6	0	71	5 13	3 1.000000
17	0	2	0	0	2 8	3 2	2 0.995100	87	6	0	2	0	8 22	2 1	0	1.000000	157	2	0	6	0	8 1	8 14	1.000000
18	1	2	0	0	3 1		3 0.999510		0	1	2	0	3 8	2	5	0.999433	158	0	1	6	0	71	6 13	3 1.000000
19	2	2	0	0	4 14		4 0.999951	89		1	2	0	4 11			0.9999943		1	1		0			
									1	-								-		6				4 1.000000
20	3	2	0	0	5 17		5 0.999995		2	1	2	0	5 14			0.999994		0	2	6	0			4 1.000000
21	4	2	0	0	6 20	) (	6 1.000000	91	3	1	2	0	6 17		8	0.999999	161	0	0	7	0	71	4 14	4 1.000000
22	5	2	0	0	7 23	3 '	7 1.000000	92	4	1	2	0	7 20	)	9	1.000000	162	1	0	7	0	8 1	7 15	5 1.000000
23	6	2	0	0	8 20		8 1.000000		5	1	2	0	8 23			1.000000		0	1	7	0			5 1.000000
	0	3	0	0	3 12		3 0.999657		-	2	2	0				0.999960		0	0			-		5 1.000000
24		-							0				4 12							8	0	0 1		
25	1	3	0	0	4 1.		4 0.999966		1	2	2	0	5 15			0.999996		0	0	0	1	I		2 0.950000
26	2	3	0	0	5 18	3 :	5 0.999997	96	2	2	2	0	6 18	3	8	1.000000	166	1	0	0	1	2	8 3	3 0.995000
27	3	3	0	0	6 2	(	6 1.000000	97	3	2	2	0	7 21		9	1.000000	167	2	0	0	1	3 1	1 4	1 0.999500
28	4	3	0	0	7 24		7 1.000000		4	2	2	0	8 24			1.000000		3	0	0	1	4 1		5 0.999950
29	5	3	0	0	8 27		8 1.000000		0	3	2	0	5 16			0.9999997		4	0	0	1	5 1		5 0.999995
		-										•								•	-			
30	0	4	0	0	4 10		4 0.999976		1	3	2	0	6 19			1.000000		5	0	0	1	6 2		7 1.000000
31	1	4	0	0	5 19		5 0.999998		2	3	2	0	7 22			1.000000		6	0	0	1	72		3 1.000000
32	2	4	0	0	6 22	2 (	6 1.000000	102	3	3	2	0	8 25	5 1	0	1.000000	172	7	0	0	1	8 2	6 9	9 1.000000
33	3	4	0	0	7 25	5 ′	7 1.000000	103	0	4	2	0	6 20	)	8	1.000000	173	0	1	0	1	2	9 3	3 0.996500
34	4	4	0	0	8 28		8 1.000000		1	4	2	0	7 23			1.000000		1	1	0	1	3 1		4 0.999650
35	0	5	0	0	5 20		5 0.999998		2	4	2	0				1.000000		2	1	0	1	4 1		5 0.999965
		-							_		_													
36	1	5	0	0	6 23		6 1.000000		0	5	2	0	7 24			1.000000		3	1	0	1	51		5 0.999997
37	2	5	0	0	7 20	5 '	7 1.000000	107	1	5	2	0				1.000000		4	1	0	1	62		7 1.000000
38	3	5	0	0	8 29	)	8 1.000000	108	0	6	2	0	8 28	8 1	0	1.000000	178	5	1	0	1	72	4 8	3 1.000000
39	0	6	0	0	6 24		6 1.000000		0	0	3	0	3 6			0.999271		6	1	0	1	8 2		9 1.000000
40			0	0	7 21		7 1.000000					0	4 9			0.999927			2	0	1	3 1		1.0000000
	1	6							1	0	3		-					0	2					
41	2	6	0	0	8 30		8 1.000000		2	0	3	0	5 12			0.999993		1	2	0	1	4 1		5 0.999976
42	0	7	0	0	7 28		7 1.000000		3	0	3	0	6 15			0.999999		2	2	0	1	51	96	5 0.999998
43	1	7	0	0	8 3		8 1.000000	113	4	0	3	0	7 18	8 1	0	1.000000	183	3	2	0	1	6 2	2 7	7 1.000000
44	0	8	0	0	8 32		8 1.000000		5	0	3	0				1.000000		4	2	0	1	7 2		3 1.000000
45	~			0	1 2		2 0.910000		0			0	4 10			0.999949		5	2	0	1	8 2		<i>i</i> .000000
	0	0	1							1	3													
46	1	0	1	0	2 5		3 0.991000		1	1	3	0	5 13			0.999995		0	3	0	1	4 1		5 0.999983
47	2	0	1	0	3 8		4 0.999100		2	1	3	0	6 16			0.999999		1	3	0	1	52		5 0.999998
48	3	0	1	0	4 1	1 :	5 0.999910	118	3	1	3	0	7 19	) 1	0	1.000000	188	2	3	0	1	62	3 7	7 1.000000
49	4	0	1	0	5 14		6 0.999991		4	1	3	0				1.000000		3	3	0	1	72		3 1.000000
50	5	0	1	0	6 17		7 0.9999999		0	2	3	0	5 14			0.9999996		4	3	0	1	8 2		9 1.000000
			1																					
51	6	0	1	0	7 20	, ,	8 1.000000	121	1	2	3	0	6 17		9	1.000000	191	0	4	0	1	52	1 (	5 0.999999

**Table 3.** The first 210 vectors and related information in  $B_4$ .

52	7	0	1	0	8 23	9	1.000000	122	2	2	3	0	7 20	10	1.000000	192	1	4	0	1	6 24	7 1.000000
53	0	1	1	0	2 6	3	0.993700	123	3	2	3	0	8 23	11	1.000000	193	2	4	0	1	7 27	8 1.000000
54	1	1	1	0	3 9	4	0.999370	124	0	3	3	0	6 18	9	1.000000	194	3	4	0	1	8 30	9 1.000000
55	2	1	1	0	4 12	5	0.999937	125	1	3	3	0	7 21	10	1.000000	195	0	5	0	1	6 25	7 1.000000
56	3	1	1	0	5 15	6	0.999994	126	2	3	3	0	8 24	11	1.000000	196	1	5	0	1	7 28	8 1.000000
57	4	1	1	0	6 18	7	0.999999	127	0	4	3	0	7 22	10	1.000000	197	2	5	0	1	8 31	9 1.000000
58	5	1	1	0	7 21	8	1.000000	128	1	4	3	0	8 25	11	1.000000	198	0	6	0	1	7 29	8 1.000000
59	6	1	1	0	8 24	9	1.000000	129	0	5	3	0	8 26	11	1.000000	199	1	6	0	1	8 32	9 1.000000
60	0	2	1	0	3 10	4	0.999559	130	0	0	4	0	4 8	8	0.999934	200	0	7	0	1	8 33	9 1.000000
61	1	2	1	0	4 13	5	0.999956	131	1	0	4	0	5 11	9	0.999993	201	0	0	1	1	2 7	4 0.995500
62	2	2	1	0	5 16	6	0.999996	132	2	0	4	0	6 14	10	0.999999	202	1	0	1	1	3 10	5 0.999550
63	3	2	1	0	6 19	7	1.000000	133	3	0	4	0	7 17	11	1.000000	203	2	0	1	1	4 13	6 0.999955
64	4	2	1	0	7 22	8	1.000000	134	4	0	4	0	8 20	12	1.000000	204	3	0	1	1	5 16	7 0.999996
65	5	2	1	0	8 25	9	1.000000	135	0	1	4	0	5 12	9	0.999995	205	4	0	1	1	6 19	8 1.000000
66	0	3	1	0	4 14	5	0.999969	136	1	1	4	0	6 15	10	1.000000	206	5	0	1	1	7 22	9 1.000000
67	1	3	1	0	5 17	6	0.999997	137	2	1	4	0	7 18	11	1.000000	207	6	0	1	1	8 25	10 1.000000
68	2	3	1	0	6 20	7	1.000000	138	3	1	4	0	8 21	12	1.000000	208	0	1	1	1	3 11	5 0.999685
69	3	3	1	0	7 23	8	1.000000	139	0	2	4	0	6 16	10	1.000000	209	1	1	1	1	4 14	6 0.999969
70	4	3	1	0	8 26	9	1.000000	140	1	2	4	0	7 19	11	1.000000	210	2	1	1	1	5 17	7 0.999997

### 4.2 Super Sub-BAT

A super sub-BAT  $B_j$  is a special sub-BAT of  $B_i$  such that  $X \in B_j$  if and only if X is a subvector with the first *j* coordinates of a vector in  $B_i$  [26].

The following lemma shows that we can simply find  $B_i$  if we need to find any subsets of

 $\{B_1, B_2, ..., B_{(i-1)}\}$  and each  $B_j$  is a super sub-BAT of  $B_i$  for j = 1, 2, ..., (i-1).

### **Lemma 1.** $B_{i,j} = B_j$ .

#### Proof.

The first vector of  $B_i$  and  $B_{i,j}$  are vector zero excepted that the former is *i*-tuple and the latter is *j*-tuple, that is,  $X_{i,1,k} = X_{j,1,k} = 0$  for all  $k \le j$ . Assume that  $X_{i,h,k} = X_{j,h,k}$  for all  $k \le j$ , h = 1, 2, ..., n, and  $n < |B_{i,j}|$ . Consider the following three cases by induction:

**Case 1:** Let  $\beta < \alpha \le j$ ,  $X_{j,n,\beta} < (u-1)$  and  $X_{j,n,\alpha} = (u-1)$ . From STEPs F1 in Section 2.2 or B1 in Section 4.1,  $X_{j,n+1,\beta} = X_{j,n,\beta}$  for all  $\beta \ne 1$  and  $X_{j,n+1,1} = X_{j,n+1,1} + 1$ . In the same way, we have  $X_{i,n+1,\beta} = X_{i,n,\beta}$  for all  $\beta \ne 1$  and  $X_{i,n+1,1} = X_{i,n+1,1} + 1$ 

**Case 2:** Let  $\beta < \alpha \le j$ ,  $X_{j,n,\beta} = (u-1)$ , and  $X_{j,n,\alpha} < (u-1)$ . From STEPs F3 in Section 2.2 or B3 in Section 4.1,  $X_{j,n+1,\beta} = 0$  and  $X_{j,n+1,\alpha} = X_{j,n,\alpha} + 1$ . In the same way, we have  $X_{i,n+1,\beta} = 0$  and  $X_{i,n+1,\alpha} = X_{i,n,\alpha} + 1.$ 

**Case 3:** Let  $X_{j,n,\beta} = (u-1)$  for all  $\beta \le j$ . It is trivial that  $X_{j,n}$  is the last state vector obtained from the BAT, i.e.,  $n = |B_{i,j}|$  which is contradict to that  $n < |B_{i,j}|$ .

From the above three cases,  $X_{j,n+1,\alpha} = X_{i,n+1,\alpha}$  for  $\alpha = 1, 2, ..., j$  if  $n < |B_{i,j}|$ . Hence, this lemma is correct from the induction method.

For example,  $B_1 = \{(0), (1)\} = B_{4,1}, B_2 = \{(0, 0), (1, 0), (0, 1), (1, 1)\} = B_{4,2}$ , where  $B_4$  is listed in Table 2.

Super sub-BATs can be multiplied in series using the operator  $\otimes$  to have a large super sub-BAT which is called a convolutional sub-BAT as stated in the below lemma.

**Lemma 2.**  $B_i \otimes B_j = B_{(i+j)}$ .

### Proof.

 $B_{(i+j)}$ ,  $B_i$ , and  $B_j$  include any feasible (i+j)-tuple, *i*-tuple, and *j*-tuple vectors, respectively.

Lemma 2 is a reverse concept of Lemma 1. The following corollary shows the relationship between  $|B_i| \otimes |B_j|$  and  $|B_{(i+j)}|$ .

**Corollary 1.**  $|B_i| \times |B_j| = |B_i| \otimes |B_j| = |B_i \otimes B_j|$ .

For example, let  $B_1 = \{(0), (1)\}$  and  $B_2 = \{(0, 0), (1, 0), (0, 1), (1, 1)\}$ . We have  $B_1 \otimes B_2$ =  $\{(0, 0, 0), (1, 0, 0), (0, 1, 0), (1, 1, 0), (0, 0, 1), (1, 0, 1), (0, 1, 1), (1, 1, 1)\} = B_{(1+2)} = B_3$  and  $|B_1| \otimes |B_2| = 2^1 \times 2^2 = 2^3 = |B_1| \otimes |B_2| = |B_3|.$ 

**Corollary 2.**  $X_{i,a} \otimes X_{j,b} = X_{(i+j),i(b-1)+a}$ .

## Proof.

Because  $X_{i,a} \otimes X_{j,b} = (X_{i,a,1}, X_{i,a,2}, ..., X_{i,a,i}, X_{j,b,1}, X_{j,b,2}, ..., X_{j,b,j})$  and  $B_i \otimes B_j = B_{(i+j)}$ ,

 $(X_{i,a,1}, X_{i,a,2}, \dots, X_{i,a,i}, X_{j,b,1}, X_{j,b,2}, \dots, X_{j,b,j}) = (X_{i+j,i(b-1)+a,1}, X_{i+j,i(b-1)+a,2}, \dots, X_{i+j,i(b-1)+a,i+j}).$ 

For example,  $X_{1,2} = (1)$  and  $X_{2,3} = (0, 1)$ , and we have  $X_{1,2} \otimes X_{2,3} = (1, 0, 1) = X_{3,6}$ .

**Corollary 3.**  $W(X_{i,a} \otimes X_{j,b}) = W(X_{i,a}) + W(X_{j,b}), C(X_{i,a} \otimes X_{j,b}) = C(X_{i,a}) + C(X_{j,b}), R(X_{i,a} \otimes X_{j,b})$ =  $R(X_{i,a}) \times R(X_{j,b}).$ 

Let convolutional super sub-vector  $\bigotimes_{i=1}^{k} X_i = X_1 \otimes X_2 \otimes \ldots \otimes X_k$ , and convolutional super

subsystem  $\bigotimes_{i=1}^{k} S_i = S_1 \otimes S_2 \otimes \ldots \otimes S_k$ , where  $X_i \in S_i$  for all  $i = 1, 2, \ldots, k, S_i = B_3$  if  $i \in \Omega_3$  and

 $S_i = B_4$  if  $i \in \Omega_4$ . From Corollaries 2 and 3, we have the following lemma:

Lemma 3. 
$$W(\bigotimes_{i=1}^{k} X_i) = \sum_{i=1}^{k} W(X_i), \ C(\bigotimes_{i=1}^{k} X_i) = \sum_{i=1}^{k} C(X_i), \ \text{and} \ R(\bigotimes_{i=1}^{k} X_i) = \prod_{i=1}^{k} R(X_i), \ \text{where} \ X_i$$

 $\in$  *S<sub>i</sub>* for all *i* = 1, 2, ..., *k*.

For example, let  $X_1 = (0, 0, 3, 0)$  and  $X_2 = (2, 0, 0)$ . Based on Table 1, we have

$$X_1 \otimes X_2 = (0, 0, 3, 0, 2, 0, 0) \tag{17}$$

$$C(X_1 \otimes X_2) = C(X_1) + C(X_2) = C(0, 0, 3, 0, 2, 0, 0) = 3 \times 2 + 2 \times 2 = 10$$
(18)

$$W(X_1 \otimes X_2) = W(X_1) + W(X_2) = W(0, 0, 3, 0, 2, 0, 0) = 3 \times 2 + 2 \times 8 = 22$$
(19)

$$R(X_1 \otimes X_2) = R(X_1) \times R(X_2) = R(0, 0, 3, 0, 2, 0, 0)$$
  
= [1-(1-.91)<sup>3</sup>] × [1-(1-.95)<sup>2</sup>] = 0.996772823. (20)

From the above discussion, we can have one prototype BAT with all 4-tuple binary-state vectors, that is,  $B_4$ , for the Fyffe RAP, and  $B_3$  is a super sub- $B_4$  from Lemma 1. Hence,  $|S_i| =$ 

 $\sum_{k=1}^{8} C_k^{2+k} = 164 \text{ and } \sum_{k=1}^{8} C_k^{3+k} = 494 \text{ for } i \in \Omega_3 \text{ and } \Omega_4, \text{ respectively. Thus, all solutions for the}$ 

14-subsystem Fyffe RAP are included in  $\bigotimes_{i=1}^{14} S_i = (S_1 \otimes S_2 \otimes ... \otimes S_{14})$  from Lemma 3.

### 4.3 *R*<sub>LB</sub>

All subsystems are connected in series in the Fyffe RAP. Hence, we have the following lemma.

**Lemma 4.** 
$$R(\bigotimes_{i=1}^{k} X_i) \le Min\{R(X_i) \mid X_i \in S_i \text{ for } i = 1, 2, ..., k\}.$$

Proof.

It is trivial because  $R(\bigotimes_{i=1}^{k} X_i) = R(X_1) \times R(X_2) \times \ldots \times R(X_k)$  and  $0 < R(X_i) \le 1$  for i = 1,

2, ..., *k*.

**Corollary 4.**  $\bigotimes_{i=1}^{k} X_i$  is an infeasible super sub-vector, where  $X_i \in S_i$  for i = 1, 2..., k, if

$$R(\bigotimes_{i=1}^{k} X_{i}) < R_{\text{LB}}.$$
(23)

The original values of  $|S_k|$ ,  $w_k$ ,  $c_k$ ,  $W_k$ , and  $C_k$  without using  $R_{LB}$ , the proposed dominance rule, and the dynamic bounds are listed in these columns under "Original" in Table 4 for k = 1, 2, ..., 14.

These alphabets R, N, W, and C in columns under "RN" and "RNWC" are represented  $R_{\text{LB}}$ , the proposed dominance rule, the dynamic weight bound  $W_{\text{LB}}$ , and the dynamic cost bound  $C_{\text{LB}}$  are implemented, respectively. The proposed dominance rule,  $W_{\text{LB}}$ , and  $C_{\text{LB}}$  are discussed in the next subsections.

These columns under "R" are the new values of  $|S_k|$ ,  $w_k$ ,  $c_k$ ,  $W_k$ , and  $C_k$  after considering

 $R_{\text{LB}} = 0.954565$  obtained from SSO proposed in [20] for  $C_{\text{UB}} = 130$  and  $W_{\text{UB}} = 159$ . For example,  $X_1 = (1, 0, 0, 0)$  and  $R(X_1) = 0.9 < 0.954565$  in Table 4. Hence,  $X_1$  can be removed.

Similarly, each value of  $|S_k|$  in the column under "*RN*" and "*RNWC*" is the new value of  $|S_k|$  after using ( $R_{LB}$  and the proposed dominance rule), and ( $R_{LB}$ , the proposed dominance rule, the dynamic bounds), respectively.

1	able	<b>H.</b> V	aiu	5 01	DK	, WK,	CK, V	<i>r ĸ</i> , a	inu (	$\mathcal{K}$ IV	$JI \ \kappa - 1, 2,$	, 14.
k		Ori	gina	al				R			RN	RNWC
ĸ	$ S_k $	$W_k$	$C_k$	$W_k$	$C_k$	$ S_k $	$W_k$	$\mathcal{C}_k$	$W_k$	$C_k$	$ S_k $	$ S_k $
1	494	2	1	66	33	490	4	2	109	57	490	193
2	164	8	1	58	32	161	16	2	93	55	96	96
3	494	4	1	54	31	490	8	2	85	53	488	105
4	164	4	3	50	28	161	8	6	77	47	161	151
5	164	3	2	47	26	161	6	4	71	43	161	105
6	494	4	2	43	24	494	4	2	67	41	494	267
7	164	7	4	36	20	161	14	8	53	33	121	105
8	164	4	3	32	17	161	8	6	45	27	159	61
9	494	7	2	25	15	493	7	2	38	25	229	54
10	164	5	4	20	11	161	10	8	28	17	161	42
11	164	5	3	15	8	162	6	5	22	12	162	66
12	494	4	2	11	6	490	8	4	14	8	488	84
13	164	5	2	6	4	164	5	2	9	6	164	44
14	494	6	4			491	9	6			400	82
product	7	7.605	52E-	+33		(	6.509	97E-	+33		1.0813E+33	2.3930E+27

**Table 4.** Values of  $|S_k|$ ,  $w_k$ ,  $c_k$ ,  $W_k$ , and  $C_k$  for k = 1, 2, ..., 14.

## 4.4 Proposed Dominance Rule

A vector 
$$X \in \bigotimes_{i=1}^{k} S_i = S_1 \otimes S_2 \otimes \ldots \otimes S_k$$
 is dominated by vector  $X^* \in \bigotimes_{i=1}^{k} S_i$  if  $W(X^*) \leq S_1 \otimes S_2 \otimes \ldots \otimes S_k$ 

W(X),  $C(X^*) \leq C(X)$ , and  $R(X^*) \geq R(X)$ . The above action of finding and removing dominated vectors is called the dominated rule. The role of the dominance rule is critical to the proposed BRB in reducing the size of  $S_i$  for all  $i \in \Omega$ .

From Lemma 2, the size of 
$$(S_1 \otimes S_2 \otimes ... \otimes S_{14})$$
 can be reduced if the size of  $\bigotimes_{i=1}^{k} S_i$  can

be removed for k = 1, 2, ..., 14. The following lemma proves that all dominated vectors in  $\bigotimes_{i=1}^{k} S_{i}$  can be removed without losing any optimum.

**Lemma 5.** The vector  $\bigotimes_{i=1}^{k} X_i = X_1 \otimes X_2 \otimes \ldots \otimes X_k \in \bigotimes_{i=1}^{k} S_i$  is dominated,  $\bigotimes_{i=1}^{k} X_i$  can be

removed from  $\bigotimes_{i=1}^{k} S_i$  without losing the optimum for all  $X_i \in S_i$  and i = 1, 2, ..., k.

Proof.

Let 
$$X = \bigotimes_{i=1}^{k} X_i \in \bigotimes_{i=1}^{k} S_i$$
 be dominated by  $X^* = \bigotimes_{i=1}^{k} X_i^* \in \bigotimes_{i=1}^{k} S_i$ , i.e.,  $W(X^*) \le W(X)$ ,  $C(X^*) \le W(X)$ 

C(X), and  $R(X^*) \ge R(X)$ . The solution  $[\bigotimes_{i=1}^k X_i] \otimes [\bigotimes_{i=k+1}^n X_i] = X \otimes [\bigotimes_{i=k+1}^n X_i] \in \bigotimes_{i=1}^n S_i$  is either

infeasible or not an optimum solution because

$$W(X^* \otimes [\bigotimes_{i=k+1}^{n} X_i]) = W(X^*) + W(\bigotimes_{i=k+1}^{n} X_i) \le W(X \otimes [\bigotimes_{i=k+1}^{n} X_i]) = W(X) + W(\bigotimes_{i=k+1}^{n} X_i),$$
(24)

$$C(X^* \otimes [\bigotimes_{i=k+1}^{n} X_i]) = C(X^*) + C(\bigotimes_{i=k+1}^{n} X_i) \le C(X \otimes [\bigotimes_{i=k+1}^{n} X_i]) = C(X) + C(\bigotimes_{i=k+1}^{n} X_i),$$
(25)

$$R(X^* \otimes [\bigotimes_{i=k+1}^n X_i]) = R(X^*) \times R(\bigotimes_{i=k+1}^n X_i) \ge R(X \otimes [\bigotimes_{i=k+1}^n X_i]) = R(X) \times R(\bigotimes_{i=k+1}^n X_i).$$
(26)

Hence, this lemma is correct.

Let  $D(\bullet)$  be the new  $\bullet$  after using the proposed dominated rule, that is, find and remove all dominated vectors. We have the following corollary.

**Corollary 5.**  $\bigotimes_{i=1}^{k} D(S_i) = D(\bigotimes_{i=1}^{k} S_i)$ , where  $D(S_i)$  is the new  $S_i$  after implementing the

dominance rule.

### 4.5 Dynamic Bounds: W<sub>i</sub> and C<sub>i</sub>

Based on the limitations of the weight and cost in Eqs. (10) and (11) together with the best-known solutions, there are two type of dynamic bounds ( $W_i$  and  $C_i$  for i = 1, 2, ..., 14)

and one fixed bound ( $R_{LB}$ ) in the proposed algorithm. The following lemma discusses how to implement the dynamic weight and cost bounds to detect infeasible vectors in the earlier stage.

**Lemma 6.**  $\bigotimes_{i=1}^{k} X_{i}$  is infeasible if any of the following equations is dissatisfied:

$$W_{\rm UB} \le W(\bigotimes_{i=1}^{k} X_i) + W_k \tag{27}$$

$$C_{\rm UB} \le C(\bigotimes_{i=1}^{k} X_i) + C_k \tag{28}$$

$$R(\bigotimes_{i=1}^{k} X_{i}) \le R_{\text{UB}}.$$
(29)

Proof.

Follows from Lemma 3 and Eqs. (10)–(11) directly.  $\Box$ 

Let  $B(\bullet)$  be the new  $\bullet$  after using the proposed dynamic bounds and  $R_{LB}$  to find and remove all infeasible vectors. From the above discussion, we have the following theorem:

**Theorem 1.** 
$$B(\bigotimes_{i=1}^{k}S_i) = \bigotimes_{i=1}^{k}B(S_i)$$
 and  $\bigotimes_{i=1}^{k}D(B(S_i)) = B(\bigotimes_{i=1}^{k}D(S_i))$ .

### 4.6 Overall Procedure of the proposed BRB

According to discussions in the previous subsection of Section 4, the procedure of overall proposed BRB is described as follows.

### Algorithm: the BRB

Input:

<b>Output:</b>	Th exact solution of the Fyffe RAP.

Fyffe RAP.

**STEP 0.** Find all vectors in *B*<sup>4</sup> using the proposed upper-bound BAT.

**STEP 1.** Find  $B_3$  from  $B_4$  based on Lemma 1.

- **STEP 2.** Let  $S_i = B_3$  and  $B_4$  for  $i \in \Omega_3$  and  $\Omega_4$ , respectively.
- **STEP 3.** Remove these vectors with reliabilities less than or equal to  $R_{LB}$  from  $S_i$  for i = 1, 2, ..., 14.
- **STEP 4.** Remove all dominated vectors from  $S_i$  for i = 1, 2, ..., 14.
- **STEP 5.** Let  $i = 2, j = k = 1, S_{new} = \emptyset$ , and  $S = S_1$ .
- **STEP 6.** Let  $X = X_j \otimes X_{i,k}$ , where  $X_j$  is the *j*th vector in *S*.
- **STEP 7.** If  $W_{UB} < W(X) + W_i$ ,  $C_{UB} < C(X) + C_i$ , or  $R(X) < R_{LB}$ , discard X. Otherwise, let  $S_{new}$ =  $S_{new} \cup \{X\}$ .
- **STEP 8.** If j < |S|, let j = j + 1, and go to STEP 6.
- **STEP 9.** If  $k < |S_i|$ , let j = 1 and k = k + 1 and go to STEP 6.
- **STEP 10.**  $S = \{X | \text{ for all } X \text{ is nondominated in } S_{\text{new}} \}.$

**STEP 11.** If i < 14, let i = i + 1, j = k = 1,  $S_{new} = \emptyset$ , and go to STEP 6. Otherwise, the best vector with largest reliability in *S* is the optimum.

The BRB implements the upper-bound BAT to find  $B_4$  in STEP 0. The concept of the super sub-BAT is implemented in STEP 1 to have  $B_4$  in STEP 1 and to split the Fyffe RAP into smaller-size sub-problems by letting  $S_i = B_3$  and  $B_4$  for  $i \in \Omega_3$  and  $\Omega_4$ , respectively. The multiplication of super sub-BATs is used to have the convolutional subsystem  $\bigotimes_{i=1}^k S_i$  for k = 1, 2, ..., 14 in STEP 6. The dynamic bounds (in STEP 7), the proposed dominance rule (in STEPs 4 and 10), and  $R_{\text{LB}}$  (in STEPs 3 and 7) are employed to reduce the size of the convolutional subsystem  $\bigotimes_{i=1}^k S_i$  for k = 1, 2, ..., 14.

### **5. SOLVE FYFFE RAP**

The proposed BRB is applied to the 33-variation Fyffe RAP which is the most famous

benchmark RAP. The proposed BRB were programmed in C<sup>++</sup> language, run on an Intel(R)

Core(TM) i7-10750H CPU @ 2.60GHz & 2.59 GHz with 64 GB memory, conducted on

Windows 11 enterprise, and the runtime is recorded in CPU seconds.

		Ta	ble :	5. Opt	ımal	solu	tions	obtai	ned	from I	SKB.				
ID		1	2	3	4	5	6	7	8	9	10	11	12	13	14
1	0.95456482340	0030	200	0002	003	020	0200	200	300	0020	030	200	4000	020	0020
2	0.95571443870	0030	200	0002	003	020	0200	200	300	0020	030	101	4000	020	0020
3	0.95803460230	0030	200	0002	003	020	0200	200	201	0020	030	200	4000	020	0020
4	0.95918839640	0030	200	0002	003	020	0200	200	201	0020	030	101	4000	020	0020
5	0.96064241580	0030	200	0002	003	020	0200	101	201	0020	030	200	4000	020	0020
6	0.96242186270	0030	200	0002	003	030	0200	200	201	0020	030	200	4000	020	0020
7	0.96371184210	0030	200	0003	003	020	0200	200	201	0020	030	200	4000	020	0020
8	0.96504161850														
9	0.96633510930	0030	200	0003	003	020	0200	101	201	0020	030	200	4000	020	0020
10	0.96812510110	0030	200	0003	003	030	0200	200	201	0020	030	200	4000	020	0020
11	0.96929104760	0030	200	0003	003	030	0200	200	201	0020	030	101	4000	020	0020
12	0.97076038140	0030	200	0003	003	030	0200	101	201	0020	030	200	4000	020	0020
13	0.97192950160	0030	200	0003	003	030	0200	101	201	0020	030	101	4000	020	0020
14	0.97302662370	0030	200	0003	003	030	0200	101	201	0020	021	101	4000	020	0020
15	0.97382683580	0030	200	0003	003	030	0200	101	400	0020	030	101	4000	020	0020
16															
17	0.97570791650	0030	200	0003	003	030	0200	101	400	0020	021	002	4000	020	0020
18	0.97669049270	0030	200	0003	003	030	0200	002	400	0020	021	101	4000	020	0020
19	0.97759630660	0030	200	0003	003	030	0200	300	201	0020	021	101	4000	020	0020
20	0.97840027680	0030	200	0003	003	030	0200	300	400	0020	030	101	4000	020	0020
21	0.97950470320	0030	200	0003	003	030	0200	300	400	0020	021	101	4000	020	0020
22	0.98029019180	0030	200	0003	003	030	0200	300	400	0020	021	002	4000	020	0020
23	0.98102706670	0030	200	0003	003	030	0200	300	400	0020	012	002	4000	020	0020
24	0.98151831690	0030	200	0003	003	030	0200	300	400	0020	003	002	4000	020	0020
25	0.98225568740	0030	200	0003	003	030	0200	300	400	0020	021	002	4000	020	0011
26	0.98299403980	0030	200	0003	003	030	0200	300	400	0020	012	002	4000	020	0011
27	0.98350485170	0030	200	0003	004	030	0200	300	400	0110	021	101	4000	020	0020
28	0.98417552490	0030	200	0003	003	030	0200	300	400	0110	012	002	4000	020	0011
29	0.98468809620	0030	200	0003	004	030	0200	300	400	1010	021	101	4000	020	0011
30	0.98537823540	0030	200	0003	004	030	0200	300	400	0110	021	101	4000	110	0011
31	0.98592167210	0030	200	0003	004	030	0200	300	400	0110	012	101	4000	200	0011
32	0.98641607690	0030	200	0003	004	030	0200	300	400	2000	012	002	4000	110	0011
33	0.98681101780	0030	200	0003	004	030	0200	300	400	1100	012	002	4000	200	0011

Table 5. Optimal solutions obtained from BRB.

Without using the proposed dominance rule or two types of dynamic bounds, the computer memory is crashed due to the overflow number of solutions. Hence, the dominance rule or two dynamic bounds are must-have. In the experiment, we also test the role of  $R_{\text{LB}}$  and the value of  $R_{\text{UB}}$  for each variant in the Fyffe RAP adapted from the results obtained from the

SSO [20].

Table 5 provides the exact solutions obtained from the proposed BRB. Tables 6 and 7 show the value of  $\Delta i = |\{X \in \bigotimes_{k=1}^{j} S_k \text{ for ID}=i\}|-|\{X \in \bigotimes_{k=1}^{j} S_k \text{ for ID}=(i+1)\}|$  for i = 1, 2, ..., 32and j = 1, 2, ..., 14 after using the dominance rule, two dynamic bounds, and  $R_{\text{LB}}$  (used in Table 6 only). Note that  $W_{\text{UB}} = 159 + (i-1)$  and  $C_{\text{UB}} = 130$  for ID = i and i = 1, 2, ..., 33.

Figures 2 and 3 depict the values of  $|\bigotimes_{k=1}^{i} S_k|$  to check the role of  $R_{LB}$  before and after

using the dominance rule for i = 1, 2, ..., 13, respectively. Figures 4-7 compare the results between the combinations of  $R_{LB}$  and the dominance rule with only  $R_{LB}$  or only the dominance rule.

$ \begin{array}{c c c c c c c c c c c c c c c c c c c $		$i$ abit 0. Results from the proposed algorithm under $R_{LB}$																																	
$ \begin{bmatrix} 1^{2} & 490 & 490 & 0 & 0 & 0 & 0 & 0 & 0 & 0 & 0 & 0 &$	i	0	1	Δ2	Δ3	Δ4	Δ5	Δ6	$\Delta 7$	$\Delta 8$	Δ9	Δ10	Δ11	Δ12	$\Delta 13$	Δ14	$\Delta 15$	$\Delta 16$	$\Delta 17$	$\Delta 18$	$\Delta 19$	$\Delta 20$	Δ21	Δ22	Δ23	$\Delta 24$	Δ25	Δ26	Δ27	Δ28	Δ29	Δ30	Δ31	Δ32	$\Delta 33$
$ \begin{array}{ c c c c c c c c c c c c c c c c c c c$	$1^{*}$	490	490	0	0	0	0	0	0	0	0	0	0	0	0	0	0	0	0	0	0	0	0	0	0	0	0	0	0	0	0	0	0	0	0
2*       161       483       16       17       15       16       14       15       <	1#	490	490	0	0	0	0	0	0	0	0	0	0	0	0	0	0	0	0	0	0	0	0	0	0	0	0	0	0	0	0	0	0	0	0
$ \begin{array}{ c c c c c c c c c c c c c c c c c c c$	2*	161	9070	486	509	519	545	555	582	592	616	625	650	658	682	690	711	715	731	728	737	727	726	710	701	677	660	630	604	567	535	493	457	416	378
3 <sup>±</sup> 490       949       27       30       28       34       31       36       36       37       37       39       38       35       33       35       32       36       35       37       32       33       34       39       37       38       37       40       38       40       38       42       43       43       39       37       38       37       40       38       40       38       44       44       44       46       47       45       49       45       39       39       40       43       39       37       38       37       39       34       44       44       44       46       47       45       49       45       39       37       38       34       39       43       41       44       44       46       47       46       48       43       48       38       34       39       37       38       37       38       34       40       41       44       44       46       37       39       38       40       41       46       38       37       37       39       38       42       41       46       37	2#	161	483	16	17	15	16	14	15	15	16	15	15	15	15	15	15	15	15	14	15	12	13	13	12	12	12	13	13	11	13	13	14	14	14
4*       161       57036       3220 3291 3341 3444 3432 3585 3589 3697 3600 3634 3486 2698 3629 3705 2367 3987 3793 2456 2855 3467 3735 3095 408 3994 3868       3429 439       4457 4268 4463       347 4398         4*       161       1201       33       28       34       35       35       39       99       44       34       34       34       44       44       46       47       45       46       47       49       49       52       50       49       45       40       45       45       45       39       43       43       44       44       46       47       45       46       47       45       46       47       45       46       47       46       47       46       47       46       47       46       47       46       47       46       47       46       47       46       47       46       47       46       47       46       47       46       47       46       47       46       47       48       49       29       40       43       48       39       43       48       48       31       37       39       42       41       47       46       47       47       47       48	3*	490	21614	1153	1220	1206	1268	1248	1312	1301	1369	1356 1	1413	1392	1441	1421	1475	1456	1507	1483	1529	1506	1543	1516	1533	1536	1553 1	1440	927	1513	1515	1422 1	1529 1	492 1	386
4#       161       1201       33       28       34       35       35       39       39       40       33       38       39       42       43       43       41       44       46       47       45       49       45       49       45       49       45       49       45       49       45       49       4283       4283       4283       2837       2775       2870       2309       303       33       33       32       33       33       32       33       34       40       41       45       46       39       43       40       44       47       46       48       42       44       37       39       47       46       51       39       42       39       37       39       42       43       39       43       40       41       44       48       42       44       37       39       47       46       52       39       42       43       39       43       43       43       44       44       44       46       47       45       49       42       39       47       46       42       43       43       43       43       43 <td< td=""><td>3#</td><td>490</td><td>949</td><td>27</td><td>30</td><td>28</td><td>34</td><td>31</td><td>36</td><td>36</td><td>37</td><td>37</td><td>39</td><td>38</td><td>35</td><td>33</td><td>35</td><td>32</td><td>36</td><td>35</td><td>37</td><td>32</td><td>33</td><td>34</td><td>39</td><td>37</td><td>38</td><td>37</td><td>40</td><td>38</td><td>40</td><td>38</td><td>42</td><td>39</td><td>39</td></td<>	3#	490	949	27	30	28	34	31	36	36	37	37	39	38	35	33	35	32	36	35	37	32	33	34	39	37	38	37	40	38	40	38	42	39	39
5*       161       59558       2714       1992       2578       2433       2433       2433       2433       2433       2433       2433       2433       2433       2433       2433       2433       2433       2433       2433       2433       2433       2433       2433       34       40       41       44       54       64       39       34       40       41       44       54       64       39       34       40       41       45       45       46       39       34       40       41       45       45       46       39       38       39       55       39       38       42       44       37       39       47       46       51       39       42       39       36       37       39       34       42       44       37       39       42       44       37       39       42       44       47       46       37       37       39       42       44       39       42       43       39       42       43       39       42       43       39       42       43       39       42       43       42       44       43       39       44       4 <td><math>4^*</math></td> <td>161</td> <td>57036</td> <td>3220</td> <td>3291</td> <td>3341</td> <td>3444</td> <td>3432</td> <td>3585</td> <td>3589</td> <td>3697</td> <td>3600 3</td> <td>3634</td> <td>3486</td> <td>2698</td> <td>3629</td> <td>3705</td> <td>2367</td> <td>3987</td> <td>3793</td> <td>24562</td> <td>2855</td> <td>3467</td> <td>3735</td> <td>3095 ·</td> <td>4086</td> <td>3994 3</td> <td>3868</td> <td>3429</td> <td>4349</td> <td>44574</td> <td>1268</td> <td>4663 4</td> <td>43474</td> <td>398</td>	$4^*$	161	57036	3220	3291	3341	3444	3432	3585	3589	3697	3600 3	3634	3486	2698	3629	3705	2367	3987	3793	24562	2855	3467	3735	3095 ·	4086	3994 3	3868	3429	4349	44574	1268	4663 4	43474	398
5 <sup>#</sup> 161       1361       45       25       39       33       32       33       34       40       41       41       45       45       46       39       43       40       44       47       46       48       42       44       37       39       47       46       51       39       42       39       37         6*       494       128209       7065       4427       7227       613       6342       626       6845       6770       7480       7250       7666       8715       8837       9250       7764       8909       7968       8533       938       82       841       41       46       42       38       39       28       54       133         7*       161       1082       1488       2094       2113       2028       216       205       256       205       2756       205       205       2370       367       33       30       29       24       21       33       24       28       31       34       20       29       24       28       31       35       30       29       24       28       31       35       30       24	4#	161	1201	33	28	34	35	35	39	39	40	33	38	39	42	43	43	39	43	43	41	44	44	46	47	45	49	49	52	50	49	45	40	45	39
6*       494       128209       7065       4427       7227       613       323       230       31       31       21       21       220       21       28       31       30       30       30       31       31       21       25       71       83       30       31       31       21       25       71       83       30       31       31       31       21       22       23       32       65       81       71       81       31       32       32       32	5*	161	59558	2714	1992	2578	2433	2483	2837	2775	2870	23093	3008 .	3038	3155	3399	3507	3545	3826	3675	3646	3995	3840	4003	3961	3791 -	4018 4	4123	4390	4283	4268 3	38493	3814 4	42263	689
6#       494       1270       34       34       42       39       40       41       41       43       39       43       39       36       37       39       38       42       41       47       46       37       37       39       42       41       46       42       38       39       28       35       41       33         7*       161       12010       1682       1488       2094       2113       2022       2263       1993       2174       1837       2825       2455       2505       2756       2505       2766       2767       2767       32       32       125       31       37       24       42       39       35       30       38       32       37       33       31       24       28       31       35       30       29       26       28       23       32       32       17       84       14       14       14       29       199       14       29       199       14       20       12       28       21       874       31       45       28       14       14       14       14       12       29       12       14       18	5#	161	1361	45	25	39	33	33	32	33	34	40	41	41	45	45	46	39	43	40	44	47	46	48	42	44	37	39	47	46	51	39	42	39	37
$7^*$ 161       32010       1682       1488       2094       2113       2023       193       2174       1837       2825       2465       2705       2705       2707       377       377       377       37       31       37       24       23       32       15       32       32       15       32       32       17 $8^*$ 161       14681       890       366       672       769       749       875       814       78       239       15       30       38       32       37       33       31       24       28       31       35       30       29       26       28       23       32       15       32       32       17 $8^*$ 161       1023       34       17       31       21       25       35       28       19       13       27       6       13       14       27       5       24       10       20       8       17       18       27       483       657       579       778       403       613       823       699 $9^{\#}$ 493       10397       715       324       62       31	$6^*$	494	128209	7065	4427	7227 (	6134	6342	6265	6845	<b>6770</b> ′	7480	7250 '	7666	8715	8837	9250	7764	8909 '	7968	8533 9	9385	8859	8898	8548	8991	77907	<b>7906</b> 1	10326	98691	0962	7822 8	8588 8	81247	118
$ \begin{array}{ c c c c c c c c c c c c c c c c c c c$	6#	494	1270	34	34	42	39	40	41	41	43	39	43	39	36	37	39	38	42	41	47	46	37	37	39	42	41	46	42	38	39	28	35	41	33
$8^*$ 161         14681         890         366         672         769         749         875         814         781         239[153]         1077         869         681         954         646         944         726         696         491         232         332         653         826         788         492         1095         742         919         549         838         963         747 $8^{#}$ 161         1023         34         17         31         21         25         35         28         19         13         27         6         13         14         27         5         24         10         20         8         17         18         27         86         17         26         27         20         31         16         18         29         24 $9^{#}$ 493         844         22         -1         24         9         9         21         14         8         3         14         -5         6         8         17         -1         15         6         10         20         8         15         15         16         13         14       <	$7^*$	161	32010											2465	2608	2455	2756	2205	2798	3062	3570	3679	2862	2764	2797	3375	3125 3	3718	3760	3416	3723 2	24272	29713	845 3	126
$ \begin{array}{ c c c c c c c c c c c c c c c c c c c$	7#	161	1195	37	21	33	37	36	35	31	37	24	42	39	35	30	38	32	37	33	31	24	28	31	35	30	29	26	28	23	32	15	32	32	17
$\begin{array}{ c c c c c c c c c c c c c c c c c c c$	$8^*$	161	14681	890	366	672	769	749	875	814	781	239	1153	1077	869	681	954	646	944	726	696	491	232	332	653	826	788	492	1095	742	919	549	838	963	747
$\begin{array}{ c c c c c c c c c c c c c c c c c c c$	8#	161	1023	34	17	31	21	25	35	28	19	13	27	6	13	14	27	5	24	10	20	8	17	18	27	36	17	26	27	20	31	16	18	29	24
$ \begin{array}{ c c c c c c c c c c c c c c c c c c c$	9*	493	10397	715	324	622	331	445	762	582	320	41	522	-20	248	208	554	169	511	242	370	407	122	482	521	874	597	483	657	579	778	403	613	823	699
$ \begin{array}{c c c c c c c c c c c c c c c c c c c $	9#	493	844	22	-1	24	9	9	21	14	8	3	14	-5	6	8	17	-1	15	6	-1	19	-5	16	16	30	15	5	26	17	17	14	22	23	24
$\begin{array}{cccccccccccccccccccccccccccccccccccc$	$10^*$	161	7873	395	-237	319	90	-7	298	292	102	-175	153	-156	28	97	272	15	367	131	92	288	-123	195	293	566	238	67	427	235	389	65	310	437	276
$\begin{array}{c ccccccccccccccccccccccccccccccccccc$	10#	161	611	12	-12	13	15	3	11	15	3	-15	11	-2	4	8	14	4	14	4	7	13	0	6	10	20	13	1	14	13	14	3	15	23	16
$ \begin{array}{cccccccccccccccccccccccccccccccccccc$	$11^{*}$	162	4710	210	-198	232	269	26	56	166	70	-242	112	-86	-36	151	293	54	274	88	138	298	20	169	263	434	288	65	357	278	355	128	300	522	238
$ \begin{array}{c ccccccccccccccccccccccccccccccccccc$	11#	162	403	14	-2	14	5	-3	1	7	0	-12	11	-11	7	7	11	4	10	3	3	7	-8	3	9	16	1	-1	12	-1	14	-4	5	12	8
$ \begin{array}{c ccccccccccccccccccccccccccccccccccc$	12*	490	1867	149	-112	89	6	-84	29	16	30	-181	82	-80	1	-8	115	51	136	37	34	67	-176	7	35	202	51	-17	146	18	115	-108	-24	137	4
$\begin{array}{c ccccccccccccccccccccccccccccccccccc$	12#	490	137	12	-8	7	2	-7	1	-2	4	-4	3	-8	-4	6	9	2	8	0	1	4	-4	6	3	10	-3	-2	11	-6	8	-6	3	6	5
$14^{*} \begin{vmatrix} 491 \\ 1 \end{vmatrix} 0 0 0 0 0 0 0 0 0 0 0 0 0 0 0 0 0 0$	13*	164	140		-29	21	2	-24	11	3	-1	-10	0	-20	-6	22	24	7	12	0	2	-4	-6	1	20	38	18	3	14	-6	27	-7	1	11	-8
	13#	164	47	10	-9	7	1	-6	4	3	-1	-2	5	-5	-1	7	5	3	1	0	2	0	-1	2	8	9	4	-2	5	-1	5	-7	-3	3	1
$14^{\#}   491   1   0 0 0 0 0 0 0 0 0 0 0 0 0 0 0 0 $	$14^{*}$	491	1	0	0	0	0	0	0	0	0	0	0	0	0	0	0	0	0	0	0	0	0	0	0	0	1	-1	0	0	0	0	0	0	0
	14#	491	1	0	0	0	0	0	0	0	0	0	0	0	0	0	0	0	0	0	0	0	0	0	0	0	0	0	0	0	0	0	0	0	0

**Table 6.** Results from the proposed algorithm under  $R_{\rm LB}^{\&}$ 

<sup>&</sup> The values in bold and square are the largest among related column and row, respectively. <sup>\*</sup> before using the dominance rule <sup>#</sup> after using the dominance rule

 $\Delta 2$  $\Delta 3$  $\Delta 7$  $\Delta 8$ Δ9  $\Delta 10$  $\Delta 11$  $\Delta 12$   $\Delta 13$   $\Delta 14$   $\Delta 15$   $\Delta 16$   $\Delta 17$   $\Delta 18$ Δ19  $\Delta 20$ Δ21 Δ23  $\Delta 4$  $\Delta 5$  $\Delta 6$  $\Delta 22$ Δ24 Δ25  $\Delta 26$  $\Delta 27$  $\Delta 28$ Δ29  $\Delta 30$  $\Delta 31$  $\Delta 32$  $\Delta 33$ 1\* 1# -0 2\* -0 2# 3\* 1591 1567 1234 1219 3# 4\* 5207 5223 6142 6194 6294 6256 6180 6231 4# -59 5\* 4776 4834 5983 5973 5381 5433 5480 5525 5564 5610 5651 5893 5925 5951 5970 5980 5# 6\* 494 504109 12072 12206 12313 2537 12626 12716 12782 12890 13022 13066 13140 13241 13339 13485 13597 13753 13917 14075 14222 14367 14474 14573 14679 14762 14827 14881 14960 15006 15029 15023 15013 6#  $7^*$ 5360 5425 5496 5555 5622 6273 6333 6555 6610 6682 6749 6838 6910 6992 7047 7106 7160 7219 7285 7340 7# -58  $8^*$ 2482 2511 3004 2986 2573 2593 2768 2786 2817 2826 2933 2963 2978 2984 3014 3020 3013 3005 8# 9\* 493 112163 2835 2856 2866 2900 2933 2973 3133 3162 3206 3249 3290 3340 3370 3396 3406 3443 3479 3519 3555 3595 3634 3639 3654 3656 3683 3710 3733 3774 9#  $10^{*}$ 1812 1823 1840 1848 1858 1693 1710 1724 1737 1746 1902 1916 1939 1945 1947 1963 1971 1977 1982 1989 2003 2001 10# 161 11\* 162 121942 2550 2582 2612 2638 2663 2694 2713 2827 2847 2871 2900 2922 2740 2764 2934 2945 2951 2964 2972 2980 2987 2983 2992 2996 3000 2988 2991 2988 2986 2981 11# 162 12\* 490 154594 3195 3222 3244 3278 3304 3335 3364 3395 3427 3465 3498 3530 3566 3615 3645 3674 3713 3749 3778 3815 3848 3873 3910 3930 3959 3993 4002 3994 3994 3990 3977 3959 12# 490 13\* 1418 1455 1485 1827 1813 1832 1852 1876 1913 1876 1914 1918 1928 1970 1938 1950 1694 1711 1735 1714 1747 1779 1514 1524 1549 13# 164 14\* 491 159723 3465 3481 3542 3563 3570 3618 3609 3611 3681 3687 3702 3769 3797 3802 3864 3873 3866 3944 3971 3980 4057 4098 4095 4151 4163 4141 4177 4194 4171 4183 4185 4144 14# 491 

**Table 7.** Results from the proposed algorithm without using  $R_{LB}^{\&}$ 

<sup>&</sup> The values in bold and square are the largest among related column and row, respectively.

\* before using the dominance rule

<sup>#</sup> after using the dominance rule

## 5.1 General observations

Table 6 lists the computational results from the BRB and the best-known AI method in the Fyffe RAP, that is, SSO, including the final reliability R, weight W, cost C, and  $R_{\text{LB}}$ . In Table 6, the column  $T_{\text{R}}$  and T under BRB are the runtimes (in seconds) of the BRB with and without using  $R_{\text{LB}}$ , respectively. The runtime T for the SSO is executed SSO 60 runs to find the best solution as mentioned in [20].

		<b>Fable</b>	6. Results obtain	ed from	the BR	B and the	SSO.	
ID	W	С	R		BD-BA	ΔT		SSO
				$T_R$	Т	$T/T_R$	$R_{ m LB}$	T
1	159	110	0.95456482340	1.283	16.532	12.8854	0.954564	16.5
2	160	112	0.95571443870	1.390	17.142	12.3324	0.955713	12.48
3	161	113	0.95803460230	1.472	17.823	12.1080	0.958034	16.56
4	162	115	0.95918839640	1.597	18.536	11.6068	0.959187	8.82
5	163	114	0.96064241580	1.625	19.393	11.9342	0.960641	8.82
6	164		0.96242186270	1.722	20.106	11.6760	0.96242	9.9
7	165	117	0.96371184210	1.887	20.917	11.0848	0.96371	13.68
8	166	116	0.96504161850	2.027	21.694	10.7025	0.96504	9.96
9	167	118	0.96633510930	2.133	22.563	10.5781	0.966334	13.32
10	168	119	0.96812510110	2.268	23.391	10.3135	0.968124	10.98
11	169	121	0.96929104760		24.250	9.9835	0.96929	6.96
12	170	120	0.97076038140	2.566	25.156	9.8036	0.970759	8.52
13	171	122	0.97192950160	2.675	26.091	9.7536	0.971929	6.3
14	172		0.97302662370	2.909	26.949	9.2640	0.973026	7.5
15	173	122	0.97382683580		27.923	8.9785	0.973826	15.24
16	174	123			28.987	9.0302	0.974925	8.22
17	175	125	0.97570791650	3.347	29.931	8.9426	0.975707	7.68
18	176	124	0.97669049270	3.538	30.949	8.7476	0.976689	9.96
19	177	126	0.97759630660	3.787	32.005	8.4513	0.977595	9.06
20	178	125	0.97840027680	3.994	33.199	8.3122	0.978399	17.58
21	179	126	0.97950470320	4.257	34.198	8.0334	0.979504	17.1
22	180	128	0.98029019180	4.515	35.439	7.8492	0.980289	14.82
23	181	128	0.98102706670	4.702	36.722	7.8099	0.981026	16.02
24	182	130	0.98151831690	4.979	37.807	7.5933	0.981517	15.36
25	183	129	0.98225568740	5.305	39.184	7.3862	0.982225	17.1
26	184	130	0.98299403980	5.545	40.462	7.2970	0.982993	14.34
27	185	130	0.98350485170	5.900	41.907	7.1029	0.983504	17.88
28	186	129	0.98417552490	6.166	43.238	7.0123	0.984175	11.7
29	187	130	0.98468809620	6.447	44.493	6.9013	0.984667	17.76
30	188	130	0.98537823540	6.775	45.812	6.7619	0.985377	16.5
31	189	130	0.98592167210	7.087	47.213	6.6619	0.985921	17.58
32	190	130	0.98641607690	7.445	48.702	6.5416	0.986315	18.18
33	191	130	0.98681101780	7.728	50.124	6.4860	0.98681	17.4

Table 6. Results obtained from the BRB and the SSO.

Note that each value of  $R_{LB}$  is based on the related final solution obtained from SSO listed in [20] and can be replaced with solutions obtained from any other algorithms, e.g., ACO [5], GA [12], Tabu search [14], Simulated Annealing [16, 17], and ABC [19].

From Table 6, the cost *C*, weight *W*, and reliability *R* of each final solution obtained the proposed BRB and SSO are all the same, for example, W = 159, C = 110, and R = 0.95456482340 for ID = 1 for both algorithms. The final solution of the BRB and the best final solution among 60 runs of the SSO are optimum. However, we can certify that the best final solution among 60 SSO runs is optimum only after the final solution is obtained from BRB. Note that the reliability of each final solution of SSO obtained in [20] is recalculated to have more digits to represent the final solution without having the round-off error.

Futhermore, the values of W, C, R, T, and  $T_R$  increased from ID = 1 to ID = 33. The reason is that  $W_{UB} = 110$  and 191 at ID = 1 and 33, respectively. The larger  $W_{UB}$  greater the solution space, and greater solution space the more difficult the variant of the Fyffe RAP.

#### 5.2 Number of Solutions of Convolutional Subsystems

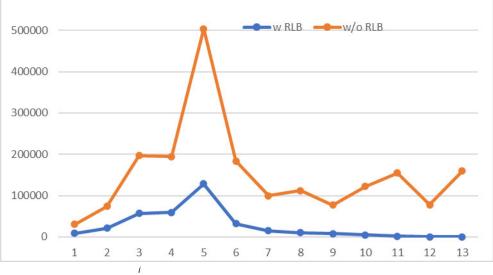
larger and vice versa.

Let the Y-axis be the number of obtained solutions in convolutional subsystems, that is,  $|\bigotimes_{i=1}^{k} S_{i}|$  for k = 1, 2, ..., 14, and the X-axis be the convolutional subsystem *i* for i = 1, 2, ..., 14. 14. Figure 2 depicts the values of  $|\bigotimes_{i=1}^{k} S_{i}|$  before using the dominance rule for k = 1, 2, ..., 14and ID = 1. From Figure 2, there is a big gap between the results with and without using  $R_{\text{LB}}$ , respectively. The gap is bigger if the number of solutions in the convolutional subsystems is

From Figure 2, the peak of both lines is at the 5<sup>th</sup> subsystem, that is,  $|\bigotimes_{k=1}^{t} S_{k}|$  is increased

from i = 1 to 5 and then decreased from i = 5 to 14 for ID = 1. We have the same observation for other ID from Table 6 if the dominance rule is not considered. Therefore, most results in other figures focus only on ID = 5.

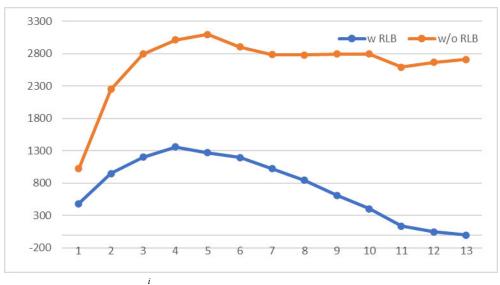
The results using  $R_{\text{LB}}$  tend to increase and decrease slowly than that of the results without using  $R_{\text{LB}}$  which are unpredictable. Hence, from the above, the implementation of  $R_{\text{LB}}$  can reduce the number of sub-solutions.



**Figure 2.** Values of  $|\bigotimes_{k=1}^{\infty} S_k|$  before using the dominance rule for i = 1, 2, ..., 13.

Figure 3 shows the values of  $|\bigotimes_{k=1}^{k} S_k|$  after using the dominance rule for k = 1, 2, ..., 14

and ID = 1. Like Figure 2, both lines are increased to their peaks at ID = 4 and 5 for results with and without  $R_{LB}$ , respectively, and then go down. However, the gap between two lines is grown from the first to the last subsystems most of the time and this is different to that in Figure 2. Hence, the benefit is much clearer in using  $R_{LB}$  than that without using  $R_{LB}$  after the dominance rule. Thus, from Figures 2 and 3, the combinations of  $R_{LB}$  and the dominance rule is better than using only  $R_{LB}$  or only the proposed dominance rule.

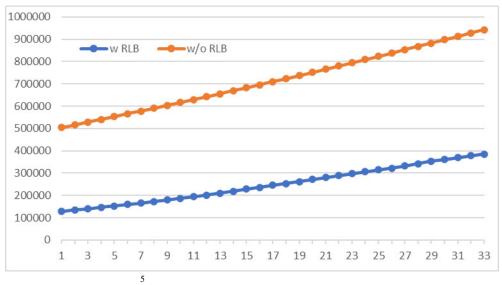


**Figure 3.** Values of  $|\bigotimes_{k=1}^{i} S_k|$  after using the dominance rule for i = 1, 2, ..., 13.

## 5.3 Number of Solutions of Variants

Figures 4 and 5 show the values of  $|\bigotimes_{k=1}^{5} S_{k}|$  after using the dominance rule for ID = 1,

2, ..., 33. It can be observed that the number of solutions is increased because The larger ID greater the solution space as mentioned in subsection 5.2, the more difficult of the variant of the Fyffe RAP. However, it is interesting that both increments are linear.



**Figure 4.** Values of  $|\bigotimes_{i=1}^{\infty} S_k|$  before using the dominance rule for ID=1, 2, ..., 33.



**Figure 5.** Values of  $|\bigotimes_{i=1}^{5} S_{k}|$  after using the dominance rule for ID = 1, 2, ..., 33.

Results in Figures 4 and 5 further confirm that the combinations of  $R_{LB}$  and the dominance rule is better than using only  $R_{LB}$  or only the dominance rule. For example, the solution number is reduced from 504,109 to 128,209 if only  $R_{LB}$  is used and from 3,095 to 1,270 if  $R_{LB}$  and the dominance rule are applied, respectively.

## 5.4 Ratios of Number of Solutions

Figures 6 and 7 discuss the ratios of the solution numbers obtained to further demonstrate the performance of the  $R_{LB}$  and the dominance rule.

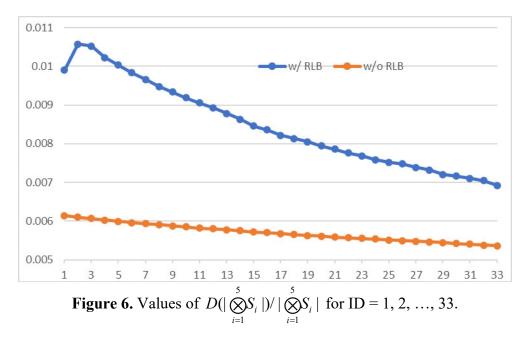
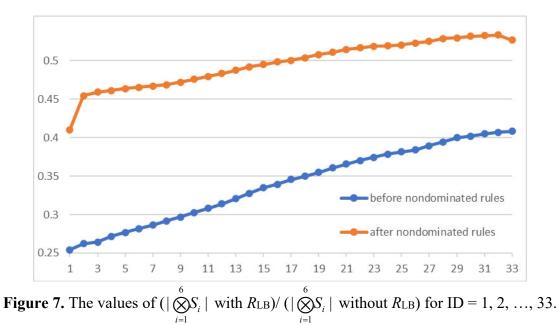


Figure 6 reveals the affections of the dominance rule, and both ratios are less than 0.01057853 and 0.006140 for values of  $D(|\bigotimes_{i=1}^{5}S_{i}|)/|\bigotimes_{i=1}^{5}S_{i}|$  with  $R_{\text{LB}}$  and without  $R_{\text{LB}}$ , respectively. Hence, the proposed dominance rule can reduce the number of solutions up to 99.386% and 98.942% with  $R_{\text{LB}}$  and without  $R_{\text{LB}}$ , respectively.

Both lines are deceased from 0.00990 to 0.00692 and from 0.00614 to 0.00536 linearly with  $R_{\text{LB}}$  and without  $R_{\text{LB}}$ , respectively. Hence, the larger the ID the more number of solutions are saved after using the dominance rule.



In Figure 7, both lines are deceased from 0.00990 to 0.00692 and from 0.00614 to 0.00536 linearly before and after the dominance rule, respectively. Hence, the larger the ID,

the more number of solutions are saved after using the dominance rule.

Both ratios are less than 0.408056324 and 0.526596797 before and after using the dominance rule. The number of solutions is reduced to at most 52.66% to their original after using the  $R_{\text{LB}}$ . Such reduction is less than that in Figure 6. Hence, the dominance rule can improve more than that of  $R_{\text{LB}}$ , that is, the dominance rule is more important than  $R_{\text{LB}}$ .

#### 5.5 Runtime for the BRB

Each  $T_R$  of the proposed BRB is less than 10 seconds which is far less than the runtime T of SSO [20]. For example, in ID 1,  $T_R = 1.283$  and T = 16.5 for the BRB and SSO, respectively. Moreover, each reliability obtained from the BRB is optimum and that of the SSO is unsure whether it is an optimum or only a near-optimum before we provide the real optimum.

The runtime of the proposed BRB without  $R_{\text{UB}}$  is also shown in *T* of Table 6 for each ID. From Table 6, the ratios of  $T/T_R$  are decreased from 12.88 at ID = 1 down to 6.48 at ID = 33. Hence,  $R_{\text{LB}}$  can improve the efficiency more for minor problems than larger-scale problems.

Note that  $R_{LB}$  can be the reliability of a solution obtained from any algorithm and not limited to be that of SSO proposed in [20]. Thus, the proposed BRB is very efficient.

### 6. CONCLUSIONS & FUTURE WORKS

In this work, a new BAT called the BRB integrated the upper-bound BAT, dynamic bounds, the dominance rule, and the multiplication of the super sub-BATs are proposed to solve the exact solutions of the 33-variation Fyffe RAP (with mixed components).

To the author's best knowledge, there are no existing algorithms that can solve the exact solutions of the Fyffe RAP while providing the real runtimes. The proposed BRB can have correct solutions and more efficiency if  $R_{ub}$  is adapted from the SSO than the metaheuristic-based algorithms, that is, SSO, ACO, GA, and ABC.

The superiority of the proposed BRB has been demonstrated to solve the 33-variation Fyffe RAP systematically and efficiently. The proposed BRB will be extended and enhanced to solve real engineering optimization problems with more variables to strengthen BRB performance in future research.

#### ACKNOWLEDGEMENT

This research was supported in part by the National Science Council of Taiwan, R.O.C. under grant MOST 110-2221-E-007-107-MY3.

## REFERENCES

- [1] D. E. Fyffe, W. W. Hines, and N. K. Lee, "System reliability allocation and a computation algorithm", IEEE Transactions on Reliability, R-17, 1968, pp. 64-69.
- [2] K. B. Misra and M. D. Ljubojecvic, "Optimal Reliability Design of A System: A New Look", IEEE Transactions on Reliability, Vol.22, No.5, pp. 255-258, 1973.
- [3] W. Kuo and R. Wan, "Recent advances in optimal reliability allocation", IEEE Transactions on Systems, Man, and Cybernetics, Part A: Systems and Humans, Vol.37, pp. 143-156, 2007.
- [4] W. Kuo and V.R. Prasad, "An annotated overview of system-reliability optimization", IEEE Transactions on Reliability, Vol.49, No.2, pp.176-187, 2000.
- [5] M. Samrout, F. Yalaoui, E. Châtelet, et al. "New methods to minimize the preventive maintenance cost of series-parallel systems using ant colony optimization", Reliability Engineering and System Safety, Vol. 89, No. 3, pp.323-331, 2005.
- [6] W. Kuo and C. L. Hwang, Optimal reliability design: fundamentals and applications, Cambridge, UK: Cambridge University Press, 2001.
- [7] C. E. Ebeling, An introduction to reliability and maintainability engineering, New York: McGraw-Hill Education, 2004.
- [8] N. Ebrahimi, M. Xia, and L. Hua, "Assessing component reliability using lifetime data from systems", Journal of Statistical Computation and Simulation, Vol. 86, No. 18, pp. 3791–3814, 2016.
- [9] M. S. Chern, "On the computational complexity of reliability redundancy allocation in a series system", Operations Research Letters, Vol.11, pp. 309-315, 1992.

- [10] Y. Nakagawa and S. Miyazaki, "Surrogate constraints algorithm for reliability optimization problems with two constraints", IEEE Transactions on Reliability, Vol. 30, No. 2, pp. 175-180, 1981.
- [11] J. Onishi, S. Kimura, Ross J. W. James, and Y. Nakagawa, "Solving the Redundancy Allocation Problem With a Mix of Components Using the Improved Surrogate Constraint Method", IEEE Transactions on Reliability, Vol.56, No.1, pp.94-101, 2007.
- [12] D.W. Coit and A. E. Smith, "Reliability optimization of series-parallel systems using a genetic algorithm", IEEE Transactions on Reliability, Vol. 45, pp. 254–260, 1996.
- [13] Y. C. Hsieh, "A linear approximation for redundant reliability problems with multiple component choices", Computers & Industrial Engineering, Vol. 44, pp. 91-103, 2002.
- [14] S. Kulturel-Konak, A.E. Smith, and D.W. Coit, "Efficiently solving the redundancy allocation problem using Tabu search", IIE Transactions, Vol. 35, No. 6, pp. 515–526, 2003.
- [15] Y. C. Liang and A. E. Smith, "An ant colony optimization algorithm for the redundancy allocation problem (RAP)", IEEE Transactions on Reliability, Vol. 53, No. 3, pp.417–423, 2004.
- [16] S.J. Ho, S.Y. Ho and L.S. Shu, "OSA: Orthogonal Simulated Annealing Algorithm and Its Application to Designing Mixed H2/H∞ Optimal Controllers," IEEE Transactions on Systems, Man and Cybernetics, Part A: Systems and Humans, Vol. 34, No. 5, pp.588–600, 2004/9.
- [17] H.G. Kim, C.O. Bae, and D.J. Park, "Reliability-redundancy optimization using simulated annealing algorithms", Journal of Quality in Maintenance Engineering, Vol.12, No.4, pp.354-363, 2006.

- [18] Y.C. Liang and Y.C. Chen, "Redundancy allocation of series-parallel systems using a variable neighborhood search algorithm", Reliability Engineering and System Safety, Vol. 92, pp.323-331, 2007.
- [19] T. J. Hsieh and W. C. Yeh, "Penalty Guided Bees Search for Redundancy Allocation Problem with a Mix of Components in Series-Parallel Systems", *Computers & Operations Research*, Vol. 39, No. 11, pp.2688-2704, 2012.
- [20] W. C. Yeh, "Orthogonal simplified swarm optimization for the series-parallel redundancy allocation problem with a mix of components", Knowledge-Based Systems, Vol. 64, pp. 1-12, 2014.
- [21] M. Caserta and S. Voß, "An exact algorithm for the reliability redundancy allocation problem", European Journal of Operational Research, Vol. 244, No. 1, pp. 110-116, 2015.
- [22] M. Reihaneh, M. Abouei Ardakan, and M. Eskandarpour, "An exact algorithm for the redundancy allocation problem with heterogeneous components under the mixed redundancy strategy", European Journal of Operational Research. doi:10.1016/ j.ejor.2021.06.033, 2021.
- [23] W. C. Yeh, "A new exact solution algorithm for a novel generalized redundancy allocation problem", Information Sciences, Vol. 408, pp. 182-197, 2017.
- [24] W. C. Yeh, "Novel Binary-Addition Tree Algorithm (BAT) for Binary-State Network Reliability Problem," Reliability Engineering and System Safety, Vol. 208, pp. 107448, 2021/1; arXiv:2004.08238, 2020.
- [25] W. C. Yeh, Z. F. Hao, M. Forghani-elahabad, G.G. Wang, and Y. L. Lin, "Novel Binary-Addition Tree Algorithm for Reliability Evaluation of Acyclic Multistate Information Networks," Reliability Engineering & System Safety, Vol. 210, pp. 107427, 2021/1; arXiv:2011.14840, 2020.

- [26] W. C. Yeh, "A Quick BAT for Evaluating the Reliability of Binary-State Networks", Vol. 216, pp. 107917, 2021; arXiv:2011.14832, 2020.
- [27] W. C. Yeh, "Computation of the Activity-on-Node Binary-State Reliability with Uncertainty Components", arXiv:2018.00405, 2021.
- [28] W. C. Yeh, "New Binary-Addition Tree Algorithm for the All-Multiterminal Binary-State Network Reliability Problem", arXiv:2111.10818, 2021.
- [29] https://sites.google.com/view/wcyeh/source-code-download?authuser=0
- [30] W.C. Yeh and J.S. Lin, "New parallel swarm algorithm for smart sensor systems redundancy allocation problems in the Internet of Things," The Journal of Supercomputing, vol. 74, no. 9, pp. 4358-4384, 2018.
- [31] Y. Z. Su and W. C. Yeh, "Binary-Addition Tree Algorithm-Based Resilience Assessment for Binary-State Network Problems," Electronics, vol. 9, no. 8, pp. 1207, 2020.
- [32] W. C. Yeh and C. C. Kuo, "Predicting and Modeling Wildfire Propagation Areas with BAT and Maximum-State PageRank," Appl. Sci. 2020, 10, 8349. https://doi.org/10.3390/app10238349.
- [33] W. C. Yeh, E. Lin, and C. L. Huang, "Predicting Spread Probability of Learning-Effect Computer Virus", Complexity 2021 (6672630), doi.org/10.1155/2021/6672630.
- [34] W. C. Yeh, S. Y. Tan, W. Zhu, C. L. Huang, and G. Yang, "Novel Binary Addition Tree Algorithm (BAT) for Calculating the Direct Lower-Bound of the Highly Reliable Binary-State Network Reliability", Reliability Engineering & System Safety, doi.org/10.1016/j.ress.2022.108509; arXiv: 2107.13665, 2021.
- [35] W. C. Yeh, "Self-Adaptive Binary-Addition-Tree Algorithm-Based Novel Monte Carlo Simulation for Binary-State Network Reliability Approximation", arXiv: 2201.05764, 2022.

- [36] W. C. Yeh, "New Binary-Addition Tree Algorithm for the All-Multiterminal Binary-State Network Reliability Problem", arXiv:2111.10818, 2021.
- [37] W. C. Yeh, "Application of Long Short-Term Memory Recurrent Neural Networks Based on the BAT-MCS for Binary-State Network Approximated Time-Dependent Reliability Problems", arXiv:2202.07837, 2022.
- [38] WC Yeh, CL Huang, TY Hsu, Z Liu, SY Tan, "A New BAT and PageRank algorithm for Propagation Probability in Social Networks", arXiv:2202.13033, 2022.
- [39] Y. Z. Su and W. C. Yeh, "The protection and recovery strategy development of dynamic resilience analysis and cost consideration in the infrastructure network", Journal of Computational Design and Engineering 9 (1), 168–186, 2022.
- [40] W. C. Yeh, "Novel Algorithm for Computing All-Pairs Homogeneity-Arc Binary-State Undirected Network Reliability", Reliability Engineering and System Safety, Vol. 216, doi.org/10.1016/j.ress.2021.107950; arXiv:2105.01500, 2021.
- [41] Y. Z. Su and W. C. Yeh, "Binary-addition tree algorithm-based resilience assessment for binary-state network problems", Electronics Vol. 9, No. 8, 1207, 2020.