Exponentially Stable Adaptive Control of MIMO Systems with Unknown Control Matrix

Anton Glushchenko, Member, IEEE and Konstantin Lastochkin

Abstract—The scope of this research is a problem of the direct model reference adaptive control of linear time-invariant multi-input multi-output (MIMO) plants without any a priori knowledge about system matrices. To handle it, a new method is proposed, which includes three main stages. Firstly, using the well-known DREM procedure, the plant parametrization is made to obtain the linear regressions, in which the plant matrices and state initial conditions are the unknown parameters. Secondly, such regressions are substituted into the known equations for the controller parameters calculation. Thirdly, the controller parameters are identified using the novel adjustment law with the exponential rate of convergence. To the best of the authors' knowledge, such a method is the first one to provide the following features simultaneously: 1) it is applicable for the generic completely unknown MIMO systems (e.g. without any information about state or control allocation matrices, the sign of the latter, etc.); 2) it guarantees the exponential convergence of both the parameter and tracking errors under the mild requirement of the regressor finite excitation; 3) it ensures element-wise monotonicity of the transient curves of the control law parameters matrices. The results of the conducted experiments with the model of a rubber and ailerons control of a small passenger aircraft corroborate all the theoretical

I. INTRODUCTION

The theory of Model Reference Adaptive Control (MRAC) was developed in the late 1950s as an approach for efficient and safe aircraft control under the condition of significant parameter uncertainty [1]–[3]. Despite the difficulties, which were faced at the initial stage [2], the basic MRAC principles were approved by the engineers over time and found real practical applications in aircraft engineering as well as in other branches of industry [4]. However, many of the conventional assumptions of the classical MRAC paradigm are still not fully relaxed to this day. This keeps the scientific community interested in the improvement of some aspects of this theory [3], [5].

In this research, we consider the requirement to know some *a priori* information about the control input (allocation) matrix B for the implementation of the conventional adaptive laws of the form $\Gamma e_{ref}^{T} Pf(B)$.

It is well known [1], [5] that, in order to be implementable, such adaptive laws require either to know the control allocation matrix f(B) = B, or its sign $f(B) = \operatorname{sgn}(B)$. It is rather restrictive for a number of practical applications. Therefore,

This research was financially supported by Grants Council of the President of the Russian Federation (project MD-1787.2022.4).

Russian Academy of Sciences, Moscow, Russia lastconst@ipu.ru

there have been some attempts [6]–[11] to minimize such *a priori* needed data about matrix *B*.

In [1], [6] conditions are stated, under which the change $f(B) = B_{ref}$ is allowed, where B_{ref} is the setpoint input matrix of the reference model. The method in [6] leads to a modified control law, which provides only local stability, and requires knowing the lower bound of the determinant of the feedforward controller parameter matrix due to the need for its inversion. As for the solution in [1], the sign of either the matrix B itself or the parameters of its LDU decomposition needs to be known. The identification-based approach $f(B) = \hat{B}$, which is proposed by Reish and Chowdharry [7], does not require any a priori information about the matrix B, but needs the plant state matrix A to be known instead. This is an even more restrictive assumption for most applications. Roy et al. [8], inspired by [7], have proposed a combined adaptive control scheme, in which the minimum singular value of the matrix B is assumed to be known. The advantages of [7], [8] in comparison with the previous solutions [1], [6] are the relaxation of the regressor persistent excitation (PE) requirement, which is used in [1], [6], for the exponential stability of the control scheme and parameter convergence. The method in [6] includes a nonlinear operator, which prevents singularity when the matrices of the controller parameters are inverted. However, the finiteness of the number of switches in the course of the adaptation process has not been rigorously proved for such an operator, and as a consequence, the chattering is possible.

Considering the adaptive output feedback control problem, the method, which is based on the dynamic regressor extension and mixing (DREM) procedure [12], is proposed in [9]. It guarantees no more than one switch of the nonlinear operator under the condition of a known lower bound of the high-frequency gain. Later this approach has been improved and applied to the problem of the state feedback control of the multi-input multi-output (MIMO) systems [10]. In [10] it is also guaranteed that no more than one switch is required. Such a method needs the lower bound value of the determinant of the matrix, which is inverse to the feedforward controller parameter one. In [11], considering single-input single-output (SISO) systems, another direct adaptive law is proposed, which is based on the I-DREM procedure [13]. It does not require any a priori information about the matrix B and guarantees the exponential stability of the closed-loop control system if the regressor finite excitation (FE) condition is met.

The present paper is an attempt to extend the result of [11] to the case of MIMO systems. The main scientific con-

A. Glushchenko is with V.A. Trapeznikov Institute of Control Sciences of Russian Academy of Sciences, Moscow, Russia aiglush@ipu.ru
K. Lastochkin is with V.A. Trapeznikov Institute of Control Sciences of

tribution of the research is threefold: 1) an adaptive control scheme for completely unknown MIMO plants without any *a priori* knowledge about system matrices is obtained; 2) the exponential stability of the closed-loop control system is guaranteed when the vector of signals (states and controls), which are measured from the plant, is finitely exciting (FE); 3) the monotonicity of transient curves of all the control law matrices elements is provided. To the best of the authors' knowledge, properties 1-3 are provided simultaneously for the first time.

The remainder of the paper is organized as follows. Section II presents a rigorous formal statement of the problem. Section III contains the main result of the study. Section IV is to analyze the control system stability in terms of the Lyapunov method and give a brief discussion of the results obtained. The numerical experiments are presented in Section V. The paper is wrapped-up with the concluding remarks in Section VI.

Notation. |.| is the absolute value, ||.| is the Euclidean norm of a vector, $\lambda_{\min}(.)$ and $\lambda_{\max}(.)$ are the matrix minimum and maximum eigenvalues respectively, vec(.) stands for the matrix vectorization (its columns are stacked one under another), $I_{n\times n}$ is an identity $n\times n$ matrix, $0_{n\times n}$ is a zero $n\times n$ matrix, $1_{n\times n}$ is a $n\times n$ matrix, which is filled with ones. We also use the fact that for all (possibly singular) $n\times n$ matrices M the following holds: $adj\{M\}M = det\{M\}I_{n\times n}$. The following definition from [1] is used throughout the paper.

Definition 1. The regressor $\varphi(t)$ is finitely exciting $(\varphi(t) \in FE)$ over $[t_r^+; t_e]$ if there exist $t_e \ge t_r^+ > 0$ and $\alpha > 0$ such that the following holds

$$\int_{t^{+}}^{t_{e}} \varphi(\tau) \varphi^{\mathrm{T}}(\tau) d\tau \ge \alpha I_{n \times n}, \tag{1}$$

where α is the excitation level.

Let the corollary of Theorem 9.4 from [1] be introduced. *Corollary 1.* For any matrix D > 0, a Hurwitz matrix $A \in \mathbb{R}^{n \times n}$, a scalar $\mu > 0$, a matrix B such that a pair (A,B) is controllable there exists a matrix $P = P^T > 0$ and matrices Q, K of appropriate dimension such that:

$$A^{\mathrm{T}}P + PA = -QQ^{\mathrm{T}} - \mu P, PB = QK,$$

$$K^{\mathrm{T}}K = D + D^{\mathrm{T}}.$$
 (2)

II. PROBLEM STATEMENT

Let the problem of adaptive state feedback control of the linear time-invariant (LTI) MIMO systems be considered:

$$\dot{x}(t) = \theta_{AB}^{T} \Phi(t) = Ax(t) + Bu(t), x(0) = x_{0}, \Phi(t) = \begin{bmatrix} x^{T}(t) & u^{T}(t) \end{bmatrix}^{T}, \theta_{AB}^{T} = \begin{bmatrix} A & B \end{bmatrix},$$
(3)

where $x(t) \in \mathbb{R}^n$ is the measurable state vector, $x_0 \in \mathbb{R}^n$ is the unknown vector of initial conditions, $u(t) \in \mathbb{R}^m$ is a control vector, $A \in \mathbb{R}^{n \times n}$ is the state matrix, $B \in \mathbb{R}^{n \times m}$ is the control (allocation) matrix of full column rank. The pair (A, B) is controllable. The vector $\Phi(t) \in \mathbb{R}^{n+m}$ is considered to be measurable at each time point t > 0, whereas $\theta_{AB} \in \mathbb{R}^{(n+m) \times n}$ is time-invariant and unknown.

The reference model, which is used to define the required control quality for (3), is described as:

$$\dot{x}_{ref}(t) = A_{ref}x_{ref}(t) + B_{ref}r(t), x_{ref}(t) = x_{0ref}, \quad (4)$$

where $x_{ref}(t) \in \mathbb{R}^n$ is the reference model state vector, x_{0ref} is the initial conditions vector, $r(t) \in \mathbb{R}^m$ is the setpoint vector, $A_{ref} \in \mathbb{R}^{n \times n}$ is the Hurwitz state matrix of the reference model, $B_{ref} \in \mathbb{R}^{n \times m}$ is the setpoint input matrix.

The matching condition is supposed to be met for the plant (3) and the reference model (4).

Assumption 1. There exist $K_x \in \mathbb{R}^{m \times n}$ and $K_r \in \mathbb{R}^{m \times m}$ such that the following holds:

$$A + BK_x = A_{ref}, BK_r = B_{ref}.$$
 (5)

Taking (5) into consideration, the control law for (3) is chosen as:

$$u(t) = \hat{K}_x(t)x(t) + \hat{K}_r(t)r(t),$$
 (6)

where $\hat{K}_x(t) \in \mathbb{R}^{m \times n}$ and $\hat{K}_r(t) \in \mathbb{R}^{m \times m}$ are adjustable parameters and $\hat{K}_r(0) \neq 0_{m \times m}$.

Having substituted (6) into (3) and subtracted (4) from the obtained equation, the following error equation is written:

$$\dot{e}_{ref}(t) = A_{ref}e_{ref}(t) + B\left(\tilde{K}_x(t)x(t) + \tilde{K}_r(t)r\right). \tag{7}$$

Here $e_{ref}(t) \stackrel{\Delta}{=} x(t) - x_{ref}(t)$, $\tilde{K}_x(t) \stackrel{\Delta}{=} \hat{K}_x(t) - K_x$, $\tilde{K}_r(t) \stackrel{\Delta}{=} \stackrel{\Delta}{=} \hat{K}_r(t) - K_r$. Let the notation be introduced into (7):

$$\tilde{\boldsymbol{\theta}}^{\mathrm{T}}(t) = \begin{bmatrix} \tilde{K}_{x}(t) & \tilde{K}_{r}(t) \end{bmatrix} = \hat{\boldsymbol{\theta}}^{\mathrm{T}}(t) - \boldsymbol{\theta}^{\mathrm{T}}, \\ \boldsymbol{\omega}(t) = \begin{bmatrix} x^{\mathrm{T}}(t) & r^{\mathrm{T}}(t) \end{bmatrix}^{\mathrm{T}},$$
 (8)

where $\omega(t) \in \mathbb{R}^{n+m}$, $\hat{\theta} \in \mathbb{R}^{(n+m)\times m}$ is the vector of the control law adjustable parameters.

Considering (8) and the difference between the initial conditions for (3) and (4), the equation (7) is rewritten as:

$$\dot{e}_{ref}(t) = A_{ref}e_{ref}(t) + B\tilde{\theta}^{T}(t)\omega(t), e_{ref}(0) = e_{0ref}.$$
 (9)

The objective of this research is formulated on the basis of (9).

Goal. When $\Phi(t) \in FE$, it is required to fulfill the following condition:

$$\lim_{t \to \infty} \|\xi(t)\| = 0 (exp), \tag{10}$$

where $\xi\left(t\right)=\left[e_{ref}^{\mathrm{T}}\left(t\right)\ \ vec^{\mathrm{T}}\left(\tilde{\theta}\left(t\right)\right)\right]^{\mathrm{T}}\in\mathbb{R}^{n+m(n+m)}$ is the augmented tracking error.

III. MAIN RESULT

The main result of this study is based on the *direct self-tuning regulators* concept. Having the vector $\Phi(t)$, it is proposed to apply some mathematical transformations to (3) and, using the obtained results, derive the measurable regression equation with the help of (5):

$$y_{\theta}(t) = \Delta(t)\,\theta,\tag{11}$$

where $\Delta(t) \in \mathbb{R}$ is measurable regressor, $y_{\theta}(t) \in \mathbb{R}^{(n+m) \times m}$ is the measurable function.

Applying the results of [11], [13], Corollary 1 and conditions of the exponential stability, it is proposed to derive the

adaptive law for $\hat{\theta}(t)$ on the basis of (11), which guarantees that (10) holds when $\Phi(t) \in FE$.

The subsection A of this section contains the description of steps to obtain the regression equation (11), under the condition that the plant (3) matrices are unknown and the derivative $\dot{x}(t)$ is unmeasurable. The subsection B presents the adaptive law, which ensures that the objective (10) is achieved and does not require a priori knowledge of the plant (3) matrices.

A. Parameterization

Let the stable filters of the variables of the equation (3) be introduced:

$$\frac{\dot{\overline{\mu}}(t) = -l\overline{\mu}(t) + \dot{x}(t), \overline{\mu}(0) = 0_n,
\dot{\overline{\Phi}}(t) = -l\overline{\Phi}(t) + \Phi(t), \overline{\Phi}(0) = 0_{n+m},$$
(12)

where l > 0 is the filter constant.

The regressor $\overline{\Phi}(t)$ is calculated as a solution of the second equation of (12), whereas, according to [10], the function $\mu(t)$ can be calculated without the value of $\dot{x}(t)$ as follows:

$$\overline{\mu}(t) = e^{-lt} \left(\overline{\mu}(0) - x(0) + l\overline{x}(0) \right) + x(t) - l\overline{x}(t), \quad (13)$$

where $\overline{x}(t) = \begin{bmatrix} I_{n \times n} & 0_{n \times m} \end{bmatrix} \overline{\Phi}(t)$ are first n elements of $\overline{\Phi}(t)$. Considering (12) and unmeasurable initial conditions x(0) in (13), the equation (3) is rewritten as:

$$\overline{z}(t) = \overline{\mu}(t) + e^{-lt}x(0) = \overline{\theta}_{AB}^{T}\overline{\varphi}(t),$$

$$\overline{\varphi}(t) = \begin{bmatrix} \overline{\Phi}^{T}(t) & e^{-lt} \end{bmatrix}^{T}, \overline{\theta}_{AB}^{T} = \begin{bmatrix} A & B & x(0) \end{bmatrix},$$
(14)

where $\overline{z}(t) = x(t) - l\overline{x}(t)$ is a measurable function, $\overline{\varphi}(t) \in \mathbb{R}^{n+m+1}$ is the measurable regressor, $\overline{\theta}_{AB} \in \mathbb{R}^{(n+m+1) \times n}$ is the extended vector of the unknown parameters.

Assumption 2. The parameter l is chosen so as the implication $\overline{\Phi}(t) \in FE \Rightarrow \overline{\varphi}(t) \in FE$ holds.

Let the minimum-phase operator $\mathfrak{H}[.] := 1/(p+k)[.]$ be introduced $(p := \frac{d}{dt})$. Then the DREM technique [12] can be applied to (14):

$$z(t) = \varphi(t) \overline{\theta}_{AB},$$

$$z(t) := \operatorname{adj} \left\{ \mathfrak{H} \left[\overline{\varphi}(t) \overline{\varphi}^{T}(t) \right] \right\} \mathfrak{H} \left[\overline{\varphi}(t) \overline{z}^{T}(t) \right], \qquad (15)$$

$$\varphi(t) := \operatorname{det} \left\{ \mathfrak{H} \left[\overline{\varphi}(t) \overline{\varphi}^{T}(t) \right] \right\},$$

where k > 0, $\varphi(t) \in \mathbb{R}$, $z(t) \in \mathbb{R}^{(n+m+1)\times n}$.

The following regressions are obtained from (15):

$$z_{A}(t) = z^{T}(t) \mathfrak{L} = \varphi(t)A,$$

$$z_{B}(t) = z^{T}(t) \mathfrak{e}_{n+m+1} = \varphi(t)B,$$
(16)

where $\mathfrak{L}=\left[I_{n\times n}\ 0_{n\times (m+1)}\right]^{\mathrm{T}}\in\mathbb{R}^{(n+m+1)\times n}$, $\mathfrak{e}_{n+m+1}=\left[0_{1\times n}\ 1_{m}\ 0\right]\in\mathbb{R}^{n+m+1}$. Then the equation (5) is multiplied by $\varphi(t)$, and (16) is

substituted into the obtained result:

$$\overline{y}_{\theta}(t) := \left[\varphi(t) A_{ref} - z_{A}(t) \quad \varphi(t) B_{ref} \right]^{T} = \theta \overline{\Delta}(t)$$

$$\overline{\Delta}(t) := z_{B}^{T}(t),$$
(17)

where $\overline{y}_{\theta}(t) \in \mathbb{R}^{(n+m)\times n}, \overline{\Delta}(t) \in \mathbb{R}^{m\times n}$.

The equation (17) is transposed and multiplied by $\operatorname{adj}\left\{\overline{\Delta}(t)\overline{\Delta}(t)^{\mathrm{T}}\right\}\overline{\Delta}(t)$ to obtain (11) exact to the notation

$$\begin{split} \Delta(t) &:= \det \left\{ \overline{\Delta}(t) \overline{\Delta}^{\mathrm{T}}(t) \right\}, \\ y_{\theta}^{\mathrm{T}}(t) &:= \operatorname{adj} \left\{ \overline{\Delta}(t) \overline{\Delta}^{\mathrm{T}}(t) \right\} \overline{\Delta}(t) \overline{y}_{\theta}^{\mathrm{T}}(t). \end{split}$$

Remark 1. According to [2], as the filters (12) are stable, if $\Phi(t) \in \text{FE}$, then $\overline{\Phi}(t) \in \text{FE}$. So, following Assumption 2, this results in $\overline{\phi}(t) \in \text{FE}$. In [14] the implication $\overline{\phi}(t) \in \text{FE} \Rightarrow \phi(t) \in \text{FE}$ is proved for DREM (15). Then, as the regressor $\Delta(t)$ depends on only one variable $\phi(t)$, and the matrix B has full column rank $(\det(B^TB) > 0)$, it also holds that $\phi(t) \in \text{FE} \Rightarrow \Delta(t) \in \text{FE}$.

B. Adaptive Law

The adaptive law of the control law parameters (6) is introduced on the basis of the regression (11):

$$\dot{\hat{\theta}}(t) = -\gamma \Delta(t) \left(y_{\theta}(t) - \Delta(t) \, \hat{\theta} \right), \tag{18}$$

where $\gamma > 0$ is the adaptive gain.

However, only instantaneous data (see [15]) are used in (18). So, based on proof from [12], the law (18) provides exponential convergence of $\tilde{\theta}(t)$ to zero only when $\Delta(t) \in PE$. This does not satisfy the objective (10). To this end, to achieve (10), the adaptive law is to be derived on the basis of one of the known approaches [13], [15]–[17], which relax $\Delta(t) \in PE$ to $\Delta(t) \in FE$.

In this study, it is proposed to choose the one described in [13]. According to it, let the exponential filter with forgetting $\mathfrak{G}[.] := e^{-\sigma t}/p[.]$ be introduced and applied to the regression (11) to obtain:

$$\Upsilon_{\theta}(t) := \mathfrak{G}[\Delta(t)y_{\theta}(t)] = \mathfrak{G}[\Delta^{2}(t)]\theta = \Omega(t)\theta,$$
 (19)

where $\sigma > 0$ is the parameter of the operator $\mathfrak{G}[.]$.

The following holds for the new regressor $\Omega(t)$:

Proposition 1. If $\Delta(t) \in \text{FE over } [t_r^+; t_e]$ and $(\Delta(t) \in L_\infty)$ or $|\Delta(t)| \le c_1 e^{c_2 t}$ and $\sigma > 2c_2, c_1 > 0, c_2 > 0$ then

- 1) $\forall t \geq t_r^+, \Omega(t) \in L_\infty, \Omega(t) \geq 0;$
- 2) $\forall t \geq t_e$, $\Omega(t) > 0$, $\Omega_{LB} \leq \Omega(t) \leq \Omega_{UB}$.

Proof of Proposition 1 is presented in [11], [18] (Section 2).

Using Proposition 1, the adaptive law to guarantee the exponential convergence of $\tilde{\theta}(t)$ when $\Phi(t) \in FE$, is:

$$\dot{\hat{\boldsymbol{\theta}}}\left(t\right) = -\gamma\Omega\left(t\right)\left(\Omega\left(t\right)\,\hat{\boldsymbol{\theta}} - \Upsilon_{\boldsymbol{\theta}}\left(t\right)\right) = -\gamma\Omega^{2}\left(t\right)\,\tilde{\boldsymbol{\theta}}\left(t\right). \tag{20}$$

IV. STABILITY ANALYSIS AND SOME REMARKS

According to [13], the adaptive law (20) provides exponential convergence of the parameter error $\tilde{\theta}(t)$ only. Using this fact, the exponential convergence of $e_{ref}(t)$ and $\xi(t)$ follows in accordance with the *certainty equivalence* principle. In the following theorem we formulate strict formal conditions, under which the law (20) guarantees that the objective (10) is met without the *certainty equivalence* principle application.

Theorem 1. Let $\Phi(t) \in FE$, then, if γ value is chosen according to

$$\gamma \stackrel{\Delta}{=} \left\{ \begin{array}{l} 0, \text{ if } \Omega(t) = 0, \\ \frac{\eta_0 \lambda_{\max} \left(\omega(t) \omega^{\mathrm{T}}(t)\right) + \eta_1}{\Omega^2(t)} \text{ otherwise,} \end{array} \right.$$
 (21)

then the adaptive law (20) ensures that:

- 1) $\forall t_a \geq t_b \ \left| \tilde{\theta}_i \left(t_a \right) \right| \leq \left| \tilde{\theta}_i \left(t_b \right) \right|;$
- 2) $\forall t \geq t_r^+ \ \xi(t) \in L_\infty$;
- 3) $\forall t \geq t_e$ the error ξ converges exponentially to zero at the rate, which minimum value is directly proportional to the parameters $\gamma_0 \geq 1$ and $\gamma_1 \geq 0$.

Proof of Theorem is presented in Appendix.

Thus, in contrast to existing approaches [5]–[11], when γ is chosen according to (21), the adaptive law (20) does not require any *a priori* information about the matrices of the system (3) and guarantees that the objective (10) is fulfilled. Some additional technical and computational details of the law (20) implementation can be found in [11].

Remark 2. When $\Phi(t) \in FE$, the switching of the nonlinear operator (21) may occur only once, since, according to Proposition 1, the regressor $\Omega(t)$ is a positive semidefinite function.

Remark 3. The condition $\Phi(t) \in FE$ is necessary but not sufficient to achieve (10). According to Assumption 2 and Remark 1, the necessary and sufficient condition is $\overline{\phi}(t) \in FE$ and the fact that Assumption 2 holds. This may become a dramatically critical requirement for some applications.

Remark 4. In contrast to the baseline direct laws of the form $\Gamma e_{ref}^{\mathsf{T}}(t) Pf(B)$, the proposed one (20) provides stability of $e_{ref}(t)$ only when $\Phi(t) \in \mathsf{FE}$. Therefore, to implement (20) in practice, the a priori information is required that this condition holds. If $\Phi(t) \notin \mathsf{FE}$ for a particular plant (3) and a particular setpoint schedule, then it is possible to hold $\Phi(t) \in \mathsf{FE}$ artificially by addition of the dither noise to the control or the reference signal according to [19], [20]. The actual problem is to obtain conditions on r(t), under which the requirement $\Phi(t) \in \mathsf{FE}$ is met for the whole class of MIMO plants (3).

V. NUMERICAL SIMULATIONS

Numerical simulation to test the proposed adaptive control system, which consists of the control law (6), processing procedure (12), (13), (15)-(17), (19), and the adaptive law (20), was conducted using the model of a lateral-directional motion of a conventional small passenger aircraft [21]:

$$\dot{x} = \begin{pmatrix} 0.049 & 0.083 & 0 & -1 \\ 0.049 & -0.083 & 0 & -1 \\ 0 & -4.55 & -1.70 & 0.172 \\ 0 & 3.382 & -0.065 & -0.089 \end{pmatrix} x + \begin{pmatrix} 0 & 0 \\ 0.012 \\ 27.276 & 0.576 \\ 0.395 & -1.362 \end{pmatrix} u,$$

$$x_0 = \begin{pmatrix} -1 & -0.5 & 0 & 0 \end{pmatrix}^{\mathrm{T}}.$$
(22)

where x_1 is the bank angle, x_2 is the sideslip angle, x_3 is the roll rate, x_4 is the vehicle yaw rate, u_1 is the aileron position, u_2 is the ruder position.

According to the problem statement, all plant (22) parameters and initial conditions were considered as unknown.

The reference model and the setpoint schedule for (22) were chosen as:

$$\dot{x}_{ref} = \begin{pmatrix} 0 & 0 & 1 & 0 \\ 0.048 & -0.082 & 0 & -0.976 \\ -19.53 & -5.219 & -10.849 & 1.822 \\ -0.204 & 3.22 & -0.145 & -2.961 \end{pmatrix} x_{ref} + \begin{pmatrix} 0 & 0 \\ 0 & 0.029 \\ 19.441 & 5.317 \\ 0.348 & -3.379 \end{pmatrix} r,$$

$$r_1 = 1, r_2 = 0.5(1 - e^{-10t}).$$

The parameters of the adaptive law (20), filters (12), operators $\mathfrak{H}[.], \mathfrak{G}[.]$, and the initial values of the parameters of the control law (6) were chosen as follows:

$$l = 1, k = 10, \gamma_1 = 10, \gamma_0 = 1, \sigma = \frac{1}{2},$$

 $\hat{\theta}^{T}(0) = [0_{m \times n} \quad I_{m \times m}]$ (23)

Figure 1 shows transient curves of the plant (22) states and ideal ones, which were obtained by setting into the reference model the following plant initial conditions: $x_{ref}(0) = x(0)$. Figure 2 is to compare the ideal control vector u^* and the one u obtained from the proposed adaptive system. Figure 3 demonstrates transients of the controller feedback parameters $\hat{K}_x(t)$, whereas Figure 4 – of the feedforward ones $\hat{K}_r(t)$.

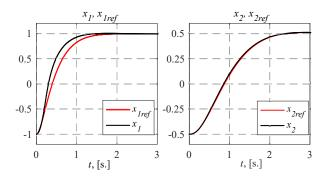


Fig. 1. Transient performance of the plant and reference model states.

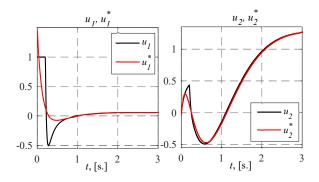


Fig. 2. Comparison of the ideal u^* and obtained u control signals.

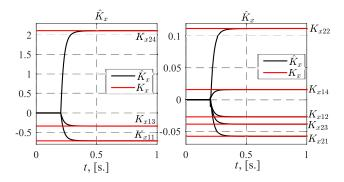


Fig. 3. Transient curves of the controller feedback parameters $\hat{K}_x(t)$.

The results of the numerical experiments presented in Figures 1-4 validated the contribution of this work noted

in the introduction in comparison with known solutions [5]–[11]. They confirmed the theoretical conclusions made in Theorem 1, and demonstrated that the goal (10) was achieved.

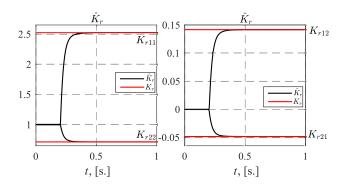


Fig. 4. Transient curves of the controller feedforward parameters $\hat{K}_r(t)$.

Important features of the developed system are the monotonicity of each controller parameter adjustment process, and the fact that the rate of the parameter convergence is directly adjustable by choice of scalar parameters γ_0 and γ_1 . These improve the transient behavior of states and control vector, and make the commissioning of the developed adaptive system significantly easier.

VI. CONCLUSION

Considering the unknown MIMO plants, the adaptive state feedback control system has been proposed, which does not require any *a priori* information about the plant matrices. When the regressor vector $\Phi(t)$, which is constituted of the plant states and control signals, is finitely exciting, the proposed system guarantees exponential stability of the tracking error, and the exponential convergence of the control law parameters identification error to zero. As far as the numerical experiments were concerned, the effectiveness of the proposed approach to solve the adaptive control problem of the lateral-directional motion of the conventional small passenger aircraft was demonstrated.

Establishing the conditions, under which vector $\Phi(t)$ is finitely exciting for any generic MIMO system, is one of the scopes of our further research.

APPENDIX

Proof of Theorem 1. As $\Omega(t) \in \mathbb{R}$, the elementwise solution of (20) is:

$$\tilde{\theta}_{i}(t) = e^{-\int_{t_{r}^{+}}^{t} \gamma(\tau)\Omega^{2}(\tau)d\tau} \tilde{\theta}_{i}(t_{r}^{+}). \tag{A1}$$

As $\operatorname{sign}(\gamma\Omega^2(t)) = \operatorname{const} > 0$, then it follows from (A1) that $|\tilde{\theta}_i(t_a)| \leq |\tilde{\theta}_i(t_b)| \forall t_a \geq t_b$. This completes the proof of the first part of the theorem.

As A_{ref} is a Hurwitz matrix and B is of full column rank, then according to the corollary of KYP lemma (2), there exist

P, Q, D, K, which satisfy (3). Then the quadratic function to analyze the stability of (9) is chosen:

$$V = e_{ref}^{T} P e_{ref} + \frac{1}{2} tr\left(\tilde{\boldsymbol{\theta}}^{T} \tilde{\boldsymbol{\theta}}\right), \ H = \text{blockdiag}\left\{P, \frac{1}{2}I\right\}$$
$$\underbrace{\lambda_{\min}(H)}_{\lambda_{m}} \|\boldsymbol{\xi}\|^{2} \leq V\left(\|\boldsymbol{\xi}\|\right) \leq \underbrace{\lambda_{\max}(H)}_{\lambda_{M}} \|\boldsymbol{\xi}\|^{2}, \tag{A2}$$

Applying tr(AB) = BA, the derivative of (A2) with respect to (9), (20) is written as:

$$\begin{split} \dot{V} &= e_{ref}^{\mathsf{T}} \left(A_{ref}^{\mathsf{T}} P + P A_{ref} \right) e_{ref} + 2 e_{ref}^{\mathsf{T}} P B \tilde{\theta}^{\mathsf{T}} \omega - \\ &- tr \left(\tilde{\theta}^{\mathsf{T}} \gamma \Omega^{2} \tilde{\theta} \right) = -\mu e_{ref}^{\mathsf{T}} P e_{ref} - \\ &- e_{ref}^{\mathsf{T}} Q Q^{\mathsf{T}} e_{ref} + tr \left(2 \tilde{\theta}^{\mathsf{T}} \omega e_{ref}^{\mathsf{T}} Q K - \tilde{\theta}^{\mathsf{T}} \gamma \Omega^{2} \tilde{\theta} \right). \end{split} \tag{A3}$$

Without the loss of generality, D is chosen so as $KK^{T} = K^{T}K = I_{m \times m}$. Then, completing the square in (A3), it is obtained:

$$\begin{split} \dot{V} &= -\mu e_{ref}^{\mathsf{T}} P e_{ref} + tr \left(-K^{\mathsf{T}} Q^{\mathsf{T}} e_{ref} e_{ref}^{\mathsf{T}} Q K + \right. \\ &+ 2\tilde{\theta}^{\mathsf{T}} \omega e_{ref}^{\mathsf{T}} Q K \pm \tilde{\theta}^{\mathsf{T}} \omega \omega^{\mathsf{T}} \tilde{\theta} - \tilde{\theta}^{\mathsf{T}} \gamma \Omega^{2} \tilde{\theta} \right) = \\ &= -\mu e_{ref}^{\mathsf{T}} P e_{ref} + tr \left(-\left(e_{ref}^{\mathsf{T}} Q K - \tilde{\theta}^{\mathsf{T}} \omega \right) \times \right. \\ &\times \left(e_{ref}^{\mathsf{T}} Q K - \tilde{\theta}^{\mathsf{T}} \omega \right)^{\mathsf{T}} + \tilde{\theta}^{\mathsf{T}} \omega \omega^{\mathsf{T}} \tilde{\theta} - \tilde{\theta}^{\mathsf{T}} \gamma \Omega^{2} \tilde{\theta} \right) \leq \\ &\leq -\mu e_{ref}^{\mathsf{T}} P e_{ref} + tr \left\{ \tilde{\theta}^{\mathsf{T}} \omega \omega^{\mathsf{T}} \tilde{\theta} - \tilde{\theta}^{\mathsf{T}} \gamma \Omega^{2} \tilde{\theta} \right\}. \end{split} \tag{A4}$$

Two different cases are to be considered: $t < t_e$ and $t \ge t_e$. Firstly, let $t < t_e$. Following (20) and (21), it holds that $\Omega(t) = 0$ and $\|\tilde{\theta}\| = \|\tilde{\theta}(0)\|$. Then $\forall t < t_e$ the equation (A4) is rewritten as:

$$\dot{V} \leq -\mu e_{ref}^{\mathsf{T}} P e_{ref} + tr \left\{ \tilde{\theta}^{\mathsf{T}} (0) \omega \omega^{\mathsf{T}} \tilde{\theta} (0) \pm \tilde{\theta}^{\mathsf{T}} \tilde{\theta} \right\} \leq \\
\leq -\mu e_{ref}^{\mathsf{T}} P e_{ref} - tr \left\{ \tilde{\theta}^{\mathsf{T}} \tilde{\theta} \right\} + \\
+ tr \left\{ \tilde{\theta}^{\mathsf{T}} (0) \omega \omega^{\mathsf{T}} \tilde{\theta} (0) + \tilde{\theta}^{\mathsf{T}} (0) \tilde{\theta} (0) \right\}.$$
(A5)

Let the notion of the maximum eigenvalue of $\omega(t) \omega^{T}(t)$ over $[0; t_e)$ be introduced:

$$\delta = \sup \max_{\forall t < t_{e}} \lambda_{\max} \left(\omega(t) \, \omega^{\mathrm{T}}(t) \right). \tag{A6}$$

Taking into consideration (A6), the equation (A5) for $t < t_e$ is rewritten as:

$$\dot{V} \leq -\mu \lambda_{\min}(P) \|e_{ref}\|^2 - \|\tilde{\theta}\|^2 + \\
+ (\delta + 1) \|\tilde{\theta}(0)\|^2 \leq -\eta_1 V + r_B,$$
(A7)

where $\eta_1 = \min \left\{ \frac{\mu \lambda_{\min}(P)}{\lambda_{\max}(P)}; 2 \right\}; r_B = (\delta + 1) \left\| \tilde{\theta} (0) \right\|^2$. Having solved (A7), it is obtained:

$$\forall t < t_e: V \le e^{-\eta_1 t} V(0) + \frac{r_B}{\eta_1}. \tag{A8}$$

As $\lambda_{\text{m}} \|\xi\|^2 \leq V$ and $V(0) \leq \lambda_{M} \|\xi(0)\|^2$, then the estimate of $\xi(t)$ for $\forall t < t_e$ is obtained from (A8):

$$\|\xi\left(t\right)\| \leq \sqrt{\frac{\lambda_{M}}{\lambda_{m}}} e^{-\eta_{1}t} \|\xi\left(0\right)\|^{2} + \frac{r_{B}}{\lambda_{m}\eta_{1}} \leq \leq \sqrt{\frac{\lambda_{M}}{\lambda_{m}}} \|\xi\left(0\right)\|^{2} + \frac{r_{B}}{\lambda_{m}\eta_{1}}.$$
(A9)

So $\xi(t)$ is bounded $\forall t < t_e$.

Secondly, let $t \ge t_e$. Taking into account (21) and the fact that $\forall t \geq t_e \ 0 < \Omega_{LB} \leq \Omega(t) \leq \Omega_{UB}$ holds, it is obtained from (21) $\forall t \geq t_e$:

$$\begin{split} \dot{V} &\leq -\mu e_{ref}^{\mathsf{T}} P e_{ref} + \\ &+ tr \left\{ \tilde{\theta}^{\mathsf{T}} \boldsymbol{\omega} \boldsymbol{\omega}^{\mathsf{T}} \tilde{\theta} - \tilde{\theta}^{\mathsf{T}} \frac{(\gamma_0 \lambda_{\max}(\boldsymbol{\omega} \boldsymbol{\omega}^{\mathsf{T}}) + \gamma_1) \Omega^2}{\Omega^2} \tilde{\theta} \right\} = \\ &= -\mu e_{ref}^{\mathsf{T}} P e_{ref} + \\ &+ tr \left\{ \tilde{\theta}^{\mathsf{T}} \boldsymbol{\omega} \boldsymbol{\omega}^{\mathsf{T}} \tilde{\theta} - \tilde{\theta}^{\mathsf{T}} \left[\gamma_0 \lambda_{\max}(\boldsymbol{\omega} \boldsymbol{\omega}^{\mathsf{T}}) + \gamma_1 \right] \tilde{\theta} \right\}. \end{split} \tag{A10}$$

It holds for any $\omega(t)$ that:

$$\omega(t)\omega^{\mathrm{T}}(t) - \gamma_0 \lambda_{\mathrm{max}}(\omega(t)\omega^{\mathrm{T}}(t))I \le -\kappa \le 0$$
 (A11)

So (A10) is written as:

$$\dot{V} \leq -\mu e_{ref}^{\mathsf{T}} P e_{ref} - (\kappa + \gamma_1) tr \left\{ \tilde{\boldsymbol{\theta}}^{\mathsf{T}} \tilde{\boldsymbol{\theta}} \right\} \leq \\
\leq -\mu \lambda_{\min}(P) \left\| e_{ref} \right\|^2 - (\kappa + \gamma_1) \left\| \tilde{\boldsymbol{\theta}} \right\|^2 \leq -\eta_2 V, \tag{A12}$$

where $\eta_2 = \min\left\{\frac{\mu\lambda_{\min}(P)}{\lambda_{\max}(P)}; 2\left(\kappa + \gamma_1\right)\right\}$. The inequality (A12) is solved, and it is obtained for $t \geq t_e$:

$$V < e^{-\eta_2 t} V\left(t_e\right). \tag{A13}$$

Taking into account $\lambda_{\rm m} \|\xi\|^2 \le V$, $V(t_e) \le \lambda_M \|\xi(t_e)\|^2$ and (A9), the estimate of $\xi(t)$ for $t \ge t_e$ is obtained from (A13):

$$\|\xi(t)\| \le \sqrt{\frac{\lambda_{M}}{\lambda_{m}}} e^{-\eta_{2}t} \|\xi(t_{e})\|^{2} \le$$

$$\le \sqrt{\frac{\lambda_{M}}{\lambda_{m}} \left(\frac{\lambda_{M}}{\lambda_{m}} \|\xi(0)\|^{2} + \frac{r_{B}}{\lambda_{m}\eta_{1}}\right)}.$$
(A14)

Hence, it is concluded from (A9) and (A14) that $\xi(t) \in L_{\infty}$ and $\xi(t)$ converges to zero exponentially $\forall t \geq t_e$. The rate of such convergence is adjustable by γ_0 , γ_1 . This completes the proof both of the second and third parts of the theorem and Theorem 1 as a whole.

REFERENCES

- [1] G. Tao, Adaptive Control Design and Analysis, Wiley, New York;
- [2] Z. Dydek, A. Annaswamy and E. Lavretsky, Adaptive control and the NASA X-15-3 flight revisited, IEEE Control Syst. Mag., vol. 30, no. 3, 2010, pp.32-48.
- [3] A. Annaswamy and A. Fradkov, A historical perspective of adaptive control and learning, Annual Reviews in Control, vol. 52, 2021, pp. 18-41
- [4] K. Narendra (ed.), Applications of adaptive control, Elsevier; 2012.
- [5] G. Tao, Multivariable adaptive control: A survey, Automatica, vol. 50, no. 11, 2014, pp. 2737-2764.

- [6] K. Narendra and P. Kudva, Stable adaptive schemes for system identification and control-Part I, IEEE Trans. Syst., Man and Cyber., no. 6, 1974, pp. 542-551.
- [7] B. Reish and G. Chowdhary, "Concurrent learning adaptive control for systems with unknown sign of control effectiveness", in Proc. IEEE Conf. Decis. Control, Los Angeles, CA, 2014, pp. 4131-4136.
- S. Roy, S. Bhasin and I. Kar, Combined MRAC for unknown MIMO LTI systems with parameter convergence, IEEE Trans. Autom. Control, vol. 63, no. 1, 2017, pp. 283-290.
- [9] N. Gerasimov, R. Ortega, and V. O. Nikiforov, Relaxing the highfrequency gain sign assumption in direct model reference adaptive control, Eur. J. Control, vol. 43, 2018, pp. 12-19.
- A. Glushchenko, V. Petrov and K. Lastochkin, "I-DREM MRAC with Time-Varying Adaptation Rate and No A Priori Knowledge of Control Input Matrix Sign to Relax PE Condition", in Proc. Eur. Control Conf., Rotterdam, Netherlands, 2021, pp. 2175-2180.
- [11] A. Glushchenko, V. Petrov, and K. Lastochkin, Exponentially stable Adaptive control. Part I. Time-invariant plants, Autom. Remote Control, 2022. Accepted. Preprint: https://arxiv.org/abs/2203.06964
- S. Aranovskiy, A. Bobtsov, R. Ortega, and A. Pyrkin, Performance enhancement of parameter estimators via dynamic regressor extension and mixing, IEEE Trans. Autom. Control, vol. 62, no. 7, 2016, pp. 3546-3550
- [13] A. Glushchenko, V. Petrov, and K. Lastochkin, I-DREM: Relaxing the Square Integrability Condition, Autom. Remote Control, vol. 82, no. 7, 2021, pp. 1233-1247.
- [14] S. Aranovskiy, R. Ushirobira, M. Korotina, and A. Vedyakov, "On Preserving-Excitation Properties of Dynamic Regressor Extension Scheme", in INRIA Int. Report, 2019, pp. 1-6. [Online]. Available. https://hal-centralesupelec.archives-ouvertes.fr/hal-03245139
- [15] G. Chowdhary, T. Yucelen, M. Muhlegg, and E. Johnson, Concurrent learning adaptive control of linear systems with exponentially convergent bounds, Int. J. of Adapt. Control Signal Process., vol. 27, no. 4, 2013, pp. 280-301.
- [16] R. Ortega, A. Bobtsov and N. Nikolaev, Parameter Identification With Finite-Convergence Time Alertness Preservation, IEEE Control Syst. Lett., vol. 6, 2021, pp. 205-210.
- M. Korotina, J. Romero, S. Aranovskiy, A. Bobtsov and R. Ortega, A new on-line exponential parameter estimator without persistent excitation, Sys. and Control Lett., vol. 159, 2022, p. 105079.
- [18] A. Glushchenko, and K. Lastochkin, "Supplement to "Exponentially Convergent Direct Adaptive Pole Placement Control of Plants with Unmatched Uncertainty under FE Condition" Submitted to IEEE Control Systems Letters", 2022, pp. 1-5. [Online]. https://www.ipu.ru/sites/default/files/card_file/suppCSL.pdf
- V. Adetola and M. Guay, "Excitation signal design for parameter convergence in adaptive control of linearizable systems", in Proc. IEEE Conf. Decis. Control, San Diego, CA 2006, pp. 447-452.
- [20] C. Cao, N. Hovakimyan and J. Wang, Intelligent excitation for adaptive control with unknown parameters in reference input, IEEE Trans. Autom. Control, vol. 52, no. 8, 2007, pp. 1525-1532.
- E. Lavretsky and K. Wise, Robust adaptive control, Springer, London; 2013.