Sequential Decoding of Multiple Sequences for Synchronization Errors

Anisha Banerjee, Andreas Lenz and Antonia Wachter-Zeh

Abstract-Sequential decoding, commonly applied to substitution channels, is a sub-optimal alternative to Viterbi decoding with significantly reduced memory costs. In this work, a sequential decoder for convolutional codes over channels that are prone to insertion, deletion, and substitution errors, is described and analyzed. Our decoder expands the code trellis by a new channelstate variable, called drift state, as proposed by Davey and MacKay. A suitable decoding metric on that trellis for sequential decoding is derived, generalizing the original Fano metric. The decoder is also extended to facilitate the simultaneous decoding of multiple received sequences that arise from a single transmitted sequence. Under low-noise environments, our decoding approach reduces the decoding complexity by a couple orders of magnitude in comparison to Viterbi's algorithm, albeit at slightly higher bit error rates. An analytical method to determine the computational cutoff rate is also suggested. This analysis is supported with numerical evaluations of bit error rates and computational complexity, which are compared with respect to optimal Viterbi decoding.

I. INTRODUCTION

Most error-control systems operate under the assumption of perfect synchronization between transmitter and receiver, while their respective decoders are designed to detect and correct substitution errors alone. However, when this assumption does not hold, as in the case of some networking and data storage channels [2, 3], some transmitted symbols may be lost or random ones may be inserted into the received stream. Such errors are referred to as deletions and insertions.

There exists rich literature dedicated to the study of channels that are susceptible to insertion, deletion and substitution errors, and suitable error-correcting codes to increase transmission reliability under such environments [4–11]. In this work, we are interested in the use of convolutional codes for the purpose of correcting these errors. Prior work in [12, 13] suggested new trellis structures that helped in adapting the conventional Viterbi and MAP decoders to handle insertions and deletions. Concatenated schemes [14] with inner convolutional codes have built on these trellis structures to decode from multiple sequences over insertion and deletion channels. One drawback of these decoding approaches however, lies in their memory requirements and computational complexity. In particular, the trellis grows rapidly with factors like constraint length of the code, number of information blocks per codeword

A part of this work was presented at 2022 IEEE Information Theory Workshop (ITW) [1].

and maximum allowable insertions and deletions per block. This motivated us to look into an alternative approach, namely *sequential decoding* with the goal to achieve a low-complexity decoding approach.

First proposed by Wozencraft [15], sequential decoders constitute a decoding strategy that is suited to convolutional codes with high constraint lengths. This is primarily owed to the fact that a typical sequential decoder will only examine those codewords that seem likely to have been transmitted, unlike the Viterbi decoder which assesses all possibilities, regardless of noise levels. Although this leads to a worse error-correcting performance in sequential decoding compared to Viterbi decoding, the resulting decoding complexity is effectively independent of the encoder's memory.

The main objective of this work is to tailor the sequential decoding approach for use in channels that experience insertions, deletions as well as substitution errors. This problem was first addressed by Gallager [10], who used Wozencraft's original algorithm to implement the sequential decoder, and subsequently analyzed its complexity. Mansour and Tewfik [16] also worked on this problem, by adopting a new trellis structure and specifically limiting their focus to the stack algorithm. However, unlike [10, 16], this work formulates a new decoding metric, wherein the likelihood component is computed using the lattice metric [17], and an additional bias term accounts for probability of the predicted message sequence and that of the received bit sequence. Furthermore, we employ the trellis structure proposed in [13] and limit our attention to Fano's algorithm, which typically performs fewer computations and explores more paths compared to other variants of sequential decoding. Using the approach in [18], an analytical assessment of the algorithm's average complexity is also performed.

Since DNA storage typically involves the synthesis of data into numerous short DNA strands, it is also crucial to study the problem of recovering the stored data from multiple erroneous copies of the original strand. In this regard, [14] proposed concatenated coding schemes for transmitting a single DNA sequence over multiple parallel channels and also decoding algorithms for multiple received sequences. The authors of [19] also suggested a sub-optimal decoding algorithm of lower complexity for multiple sequences. Likewise, we also extend our sequential decoding framework to enable the simultaneous decoding of multiple received sequences.

The structure of this paper is as follows. We start by briefly considering the modeling of channels which are vulnerable to insertions, deletions and substitution errors, followed by a discussion on the decoding algorithm in Section II. Following this, Section III demonstrates how we adapt sequential

This work has been supported by the European Research Council (ERC) under the European Union's Horizon 2020 research and innovation programme (Grant Agreement No. 801434).

The authors are with the Institute for Communications Engineering, Technical University of Munich, DE-80333 Munich, Germany, Emails: anisha.banerjee@tum.de, andreas.lenz@mytum.de, antonia.wachterzeh@tum.de




Figure 1. Allowed transitions in the state machine model for the insertion, deletion, and substitution channel [6]

decoders to our specific channel model by deriving a new decoding metric that suitably generalizes the original metric proposed by Fano [20]. An asymptotic approximation of this decoding metric is also derived to assist in the analytical assessment of the average computational complexity of this decoder, which is detailed in Section IV. Additionally in Section V, we suggest how this decoder can be extended to permit the simultaneous decoding of multiple sequences, while also repeating the computational analysis for the same. Finally, Section VI presents simulation results that compare the performance of our decoder to the Viterbi decoder, specifically in regard to bit error rates and computational effort.

II. PRELIMINARIES

A. Channel model

As in [6, 17], we adopt a finite-state-machine model for our channel, specified by three parameters P_i , P_d and P_s , which denote the insertion, deletion and substitution probabilities of the channel, respectively. Let $x_1^R = (x_1, \ldots x_R) \in \{0, 1\}^R$ denote a sequence of bits awaiting transmission. From Fig. 1, we observe that under this construct, for each input bit, one of four events may occur: a random bit is inserted into the received stream with probability P_i and x_i remains in the transmission queue; or the next bit queued for transmission, i.e., x_i , is deleted with probability P_d ; or x_i is received at output end, either erroneously or correctly, with probabilities $P_t P_s$ and $P_t(1 - P_s)$ respectively. Here, $P_t = 1 - P_i - P_d$ simply refers to the transmission probability (possibly with a substitution error).

B. Convolutional codes

Before describing the decoding framework, we shortly recapitulate the basics of convolutional codes. These codes constitute a special category of tree codes, that incorporate memory and aim to encode a stream of input bits in a blockwise manner, by means of shift registers. They are typically specified by three parameters: [c, b, m], indicating that for every b input bits received, the encoder generates c output bits, which are a function of the last b(m + 1) input bits.

To exemplify this, Fig. 2 depicts the encoder for a binary [3, 1, 1] convolutional code. It accepts b = 1 input, has c = 3 outputs, and includes m = 1 memory unit, the contents of which indicate the *encoder state*. Thus, a total of two states are possible.

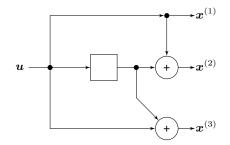


Figure 2. A [3, 1, 1] binary convolutional encoder

C. Joint code and channel tree structure

As in [13], the vector obtained at the receiving end of the channel is viewed as the output of a hidden Markov model (HMM), where each hidden state is a pair of the encoder state and the drift value. In this context, we define the *drift* [6] as the difference between number of bits received and transmitted. In particular, d_i is used to signify the net drift accumulated after the transmission of *i* bits. For more details about the drift variable, we refer the reader to [6].

The decoder works on a tree representation of this HMM, such that any path in this tree describes how the encoder state and net drift value could change over time. As a demonstration, Fig. 3 depicts the joint code and channel tree for a [3, 1, 1] convolutional encoder. For any given sequence of HMM states, the concatenation of edge labels along the respective path in the code tree indicates the originally transmitted codeword.

D. Fano's Algorithm

In this work, we limit our focus to a particular variant of sequential decoding, namely Fano's algorithm [20]. It employs a tree structure as described earlier, and assigns a metric¹ to each node of this tree to suitably quantify the closeness of the received sequence to the sequence predicted by that node. The algorithm operates on the principle that node metrics along the correct path keep increasing on an average. The algorithm searches for such a path, by tracking metrics of the current, previous and best successor nodes, denoted as μ_c , μ_p and μ_s respectively. A dynamic threshold T is used to check for the aforementioned property. This variable can only be altered by integer multiples of a user-defined step size Δ . Starting from the tree root, the decoder works as follows:

- 1) If best successor has metric $\mu_s \ge T$, move forward.
 - If this node has never been visited before, T is tightened such that

$$T \le \mu_c < T + \Delta. \tag{1}$$
 2) Else, step back to the immediate predecessor.

- If other successors with metrics above T exist, the decoder steps forward to it, as in step 1).
- Else:
 - If $\mu_p < T$, lower T by Δ .
 - Else repeat step 2).

In this manner, all the paths with metrics above or equal to the threshold T are systematically explored.

¹Discussed further in Section III.

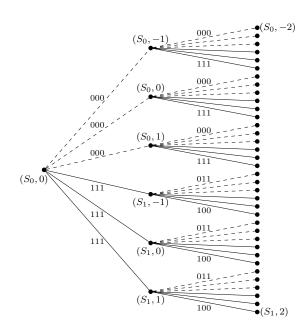


Figure 3. Joint code and channel tree of a [3, 1, 1] convolutional code. Dashed lines correspond to an input of 0 and solid lines to input 1. Each node has two state variables, the convolutional code state and the drift state.

III. DECODER METRIC

From the preceding discussion, it is evident that a metric for each tree node must be defined to quantify its closeness to the received vector. Specifically, this metric should help minimize the probability of choosing a wrong successor.

A. Metric Definition Based on Posterior Distribution

Let $y_1^N = (y_1, \ldots, y_N)$ denote a received sequence produced by the transmission of a codeword of L blocks. For a convolutional code with parameters [c, b], consider a node at depth t, say v_0^t , that is reached from the root via the convolutional code states $s_0^t = (s_0, \ldots, s_t)$ and the drift states $d_0^t = (d_0, d_c, \ldots, d_{ct})^2$, where initial drift is $d_0 = 0$. We may represent this node in vector form as

$$\boldsymbol{v}_0^t = ((s_0, d_0), (s_1, d_c), \dots, (s_t, d_{ct})).$$

Then, we define the metric of node v_0^t to be

$$\mu(\boldsymbol{v}_0^t) = \log_2 P(\boldsymbol{v}_0^t, \boldsymbol{y}_1^N) - \log_2 P(\boldsymbol{y}_1^N).$$
(2)

Hence, the decoder metric of a tree node is essentially the probability of its predicted codeword and drift changes, given a specific received frame. This definition is in the same spirit as that in [21], wherein Massey proved the optimality of the Fano metric in the context of binary symmetric channels.

Before further simplifying (2), we recognize that the path traced from the root by v_0^t , only accounts for the first $ct + d_{ct}$ symbols of the received vector. The remaining symbols $y_{ct+d_{ct}+1}^N$, are assumed to have been produced by a tailing message sequence that guides the convolutional encoder through the states $\tilde{s}_{t+1}^L = (s_{t+1}, \ldots, s_L)$. We additionally

²The time indices of the drift values are integer multiples of c, since a node at depth i is reached after the transmission of ci bits.

make the simplifying assumption that $y_{ct+d_{ct}+1}^{N}$ is unaffected by bits transmitted prior to it³ and we may write

$$\begin{split} P(\boldsymbol{v}_0^t, \tilde{\boldsymbol{s}}_{t+1}^L, \boldsymbol{y}_1^N) &= P(\boldsymbol{v}_0^t, \boldsymbol{y}_1^{ct+d_{ct}}) P(\boldsymbol{y}_{ct+d_{ct}+1}^N, \tilde{\boldsymbol{s}}_{t+1}^L | \boldsymbol{v}_0^t) \\ &= P(\boldsymbol{v}_0^t, \boldsymbol{y}_1^{ct+d_{ct}}) P(\tilde{\boldsymbol{s}}_{t+1}^L, \boldsymbol{y}_{ct+d_{ct}+1}^N | s_t, d_{ct}). \end{split}$$

Marginalizing this term over all possible message tails,

$$P(\boldsymbol{v}_{0}^{t}, \boldsymbol{y}_{1}^{N}) = \sum_{\tilde{\boldsymbol{s}}_{t+1}^{L}} P(\boldsymbol{v}_{0}^{t}, \tilde{\boldsymbol{s}}_{t+1}^{L}, \boldsymbol{y}_{1}^{N})$$

= $P(\boldsymbol{v}_{0}^{t}, \boldsymbol{y}_{1}^{ct+d_{ct}}) \sum_{\tilde{\boldsymbol{s}}_{t+1}^{L}} P(\tilde{\boldsymbol{s}}_{t+1}^{L}, \boldsymbol{y}_{ct+d_{ct}+1}^{N} | s_{t}, d_{ct}).$ (3)

Both (2) and (3) require us to evaluate the probability of receiving a particular sequence. To make the dependence of this quantity on the length of the causal transmitted sequence more explicit, we introduce the following notation.

$$P_{R}(\boldsymbol{y}_{1}^{N}) = \sum_{\boldsymbol{x} \in \{0,1\}^{R}} P(\boldsymbol{x}, \boldsymbol{y}_{1}^{N}).$$
(4)

Applying (3) and (4) in (2), we arrive at the following definition of decoder metric,

μ

$$\begin{aligned} (\boldsymbol{v}_{0}^{t}) &= \log_{2} P(\boldsymbol{v}_{0}^{t}, \boldsymbol{y}_{1}^{ct+d_{ct}}) + \log_{2} P_{c(L-t)}(\boldsymbol{y}_{ct+d_{ct}+1}^{N} | d_{ct}) \\ &- \log_{2} P_{cL}(\boldsymbol{y}_{1}^{N}) \\ &= \log_{2} P(\boldsymbol{s}_{0}^{t}) + \log_{2} P(\boldsymbol{d}_{0}^{t}) + \log_{2} P(\boldsymbol{y}_{1}^{ct+d_{ct}} | \boldsymbol{v}_{0}^{t}) \\ &+ \log_{2} P_{c(L-t)}(\boldsymbol{y}_{ct+d_{ct}+1}^{N} | d_{ct}) - \log_{2} P_{cL}(\boldsymbol{y}_{1}^{N}) \\ &= \sum_{i=0}^{t-1} \log_{2} P(s_{i+1} | s_{i}) + \log_{2} P(d_{0}) + \sum_{i=0}^{t-1} \pi_{i} + \sum_{i=0}^{t-1} \gamma_{i}(\boldsymbol{y}) \\ &+ \log_{2} \frac{P_{c(L-t)}(\boldsymbol{y}_{ct+d_{ct}+1}^{N} | d_{ct})}{P_{cL}(\boldsymbol{y}_{1}^{N})}, \end{aligned}$$
(5)

where π_i indicates the logarithmic drift transition probability of the *i*th branch, while $\gamma_i(\boldsymbol{y})$ signifies the likelihood of the received bits given the state and drift transitions specified by the *i*th branch. More explicitly, we define these variables as

$$\pi_{i} = \log_{2} P(d_{c(i+1)}|d_{ci})$$

$$\gamma_{i}(\boldsymbol{y}) = \log_{2} P(\boldsymbol{y}_{ci+d_{ci}+1}^{c(i+1)+d_{c(i+1)}}|\boldsymbol{s}_{i}^{i+1}, d_{ci}, d_{c(i+1)}).$$

Note that the final equality in (5) follows from the relative independence of consecutive message blocks and the Markov chain-like behavior of the sequence of drift values. Furthermore, we set $P(s_0 = S_0) = 1$, since the convolutional code always begins in the same initial state, S_0 .

Since we only consider drift sequences with initial drift $d_0 = 0$, we may set $P(d_0 = 0) = 1$ and thus define equivalent decoder metrics for individual branches of the code tree as

$$Z(\boldsymbol{v}_{0}^{t} \to \boldsymbol{v}_{0}^{t+1}) = \mu(\boldsymbol{v}_{0}^{t+1}) - \mu(\boldsymbol{v}_{0}^{t}) \\ = -b + \pi_{t} + \gamma_{t}(\boldsymbol{y}) + \tau_{t}(\boldsymbol{y}), \qquad (6)$$

where $\tau_t(\boldsymbol{y})$ is a logarithmic ratio of tail probabilities, defined as $\tau_t(\boldsymbol{y}) = \log_2 \frac{\frac{P_{c(L-t-1)}(\boldsymbol{y}_{c(t+1)+d_{c(t+1)}+1}|d_{c(t+1)})}{P_{c(L-t)}(\boldsymbol{y}_{ct+d_{ct}+1}|d_{ct})}$. The second equality in (6) follows from $P(s_{t+1}|s_t) = 2^{-b}$ and $\pi_i + \gamma_i(\boldsymbol{y})$ can be computed by an iterative process on a lattice structure, outlined in [13, 17]. A similar method can be used to evaluate the logarithmic drift likelihood π_i by setting the horizontal, vertical and diagonal edge weights of the lattice to P_i , P_d and

³Exactly true for bits $\boldsymbol{y}_{c(t+m)+d_{c(t+m)}+1}^{N}$.

2

 P_t respectively. Alternatively, one may use the closed-form expression specified in [9]. The quantity in (4) can also be evaluated similarly, by making the simplified assumption that all transmitted sequences $x \in \{0, 1\}^R$ are equally likely. In this case, the horizontal, vertical and diagonal edge weights in the lattice will simply change to $\frac{P_t}{2}$, P_d and $\frac{P_t}{2}$ respectively.

B. Asymptotic Approximation of Branch Metric

In the upcoming section, we endeavor to derive the computational cutoff rate of Fano's decoder. We do so by establishing an upper bound on the number of computations needed to decode a single information block correctly, in an infinite code tree, i.e., for $L \to \infty$. To simplify the analysis, we use an asymptotic approximation of the tail term $\tau_t(y)$ in the branch metric $Z(v_0^t \to v_0^{t+1})$, as defined in (6).

To proceed along these lines, the methods from [22–24] are employed. While the detailed derivation is relegated to Appendix A, the asymptotic expression of (6) that we finally obtain under the condition $P_i = P_d$, is stated as follows.

$$Z(\boldsymbol{v}_{0}^{t} \to \boldsymbol{v}_{0}^{t+1}) = \pi_{t} + \gamma_{t}(\boldsymbol{y}) - b + c + d_{c(t+1)} - d_{ct}.$$
 (7)

Remark 1. Equation (7) is quite similar to the expression of Fano branch metric for a binary substitution channel [18]. The same expression is also obtained if we consider a channel that permits only insertions or only deletions, in addition to substitutions.

IV. COMPUTATIONAL CUT-OFF RATE

To assess the complexity of Fano's decoder, it suffices to count the number of forward steps taken by the decoder, since each time a new node is visited, branch metrics for all immediate successors must be computed. This is undoubtedly the most costly step in Fano's algorithm. To acquire an upper bound on the total number of visits to nodes in a given code tree, we adopt the approach and the modeling assumptions outlined in [18], which are summarized in the following.

A. Upper bound on average decoding complexity

This analysis is conducted under the assumption of correct decoding. Consider a received vector y_1^N , which results from the transmission of L blocks, and let the decoding result correspond to the node

$$\boldsymbol{v}_0^{*L} = ((s_0^*, d_0^*), (s_1^*, d_1^*), \dots (s_L^*, d_L^*)).$$

All of the remaining nodes in the joint code and channel tree describe incorrect paths, i.e., paths that predict at least one convolutional code state or drift state inaccurately, and are grouped into L subtrees: $\tau_0, \ldots, \tau_{L-1}$. Here, τ_i refers to the set of all nodes that hypothesize any false path that stems from v_0^{i*} , which is the *i*th node on the correct path as traced by v_0^{*L} . We illustrate this partitioning of the joint channel and code tree in Fig. 4.

If $C'(v_0^j)$ refers to the number of visits by decoder to node v_0^j , then the total complexity of the complete decoding operation can be expressed as

$$C_{\text{total}} = \sum_{i=0}^{L-1} \left(C'(\boldsymbol{v}_0^{i*}) + \sum_{j=i+1}^{L-1} \sum_{\boldsymbol{v}_0^j \in \tau_i} C'(\boldsymbol{v}_0^j) \right).$$

4

We average this quantity over a code ensemble with parameters (c, b), and all possible transmitted and received sequences. For analytical simplicity, we restrict our attention to codes of infinite length. Doing so makes the code tree infinite in length, thereby allowing us to assume similar statistical properties for all τ_i . Under this construct, the task of computational analysis may be reduced to the determination of mean decoding complexity per block, which we define as $C_{av} = E[C(v_0^{i*})] = E[C(v_0^{0})]$, where $C(v_0^{i*}) = C'(v_0^{i*}) + \sum_{j=i+1}^{L-1} \sum_{v_0^j \in \tau_i} C'(v_0^j)$, i.e., the total number of visits to v_0^{i*} and all nodes in τ_0 .

From the earlier discussion on Fano's algorithm, we infer that a drop in metric along v_0^{*L} will cause the decoder to examine alternative paths in the incorrect subtrees. When none of these appear to be promising, the decoder will return to previously visited nodes in v_0^{*L} , but with a lowered threshold, and can only move forward when the criterion is upheld. Thus, the number of visits to a node clearly depends on its metric.

Let μ_{\min}^* and T_{\min}^* denote the minimum node metric and minimum threshold value along v_0^{*L} , during a complete decoding operation respectively. It is easy to see that a lower value of T_{\min}^* implies more backtracking by the decoder to explore incorrect nodes in the tree. Hence, we evaluate C_{av} as

$$C_{\rm av} = E[C(\boldsymbol{v}_0^*)] = \sum_{i=0}^{\infty} P(T_{\rm min}^* = -i\Delta) E[C(\boldsymbol{v}_0^*)|T_{\rm min}^* = -i\Delta].$$
(8)

The second equality follows from the fact that threshold always starts at 0, and only changes by the magnitude of Δ .

With an additional assumption that branch metrics along the correct path are independently and identically distributed, and that the same applies to branch metrics for a given drift change along incorrect paths, we can bound $C_{\rm av}$ as

$$C_{\rm av} \leq C_1 \frac{(1 - 2^{-\sigma_1 \Delta})2^{-\sigma_0 \Delta}}{1 - 2^{(\sigma_0 + \sigma_1)\Delta}} + C_1 2^{-\sigma_1 \Delta} + C_3 \frac{2^{-\sigma_0 \Delta}}{1 - 2^{\sigma_0 \Delta}} + C_2 \frac{(1 - 2^{-(\sigma_0 + \sigma_1)\Delta})2^{-\sigma_0 \Delta}}{1 - 2^{(\sigma_1 + 2\sigma_0)\Delta}} + C_2 2^{-(\sigma_0 + \sigma_1)\Delta}, \quad (9)$$

where C_1 , C_2 , C_3 , σ_0 and σ_1 are constants depending on the channel and code parameters. The proof, along with more details on the significance of these constants, is relegated to the appendix. The preceding bound only exists when $\sigma_0 + \sigma_1 < 0$ and unfortunately overshoots practical values by several orders of magnitude. However, this bound offers one key insight that C_{av} only converges if

$$\sigma_0 + \sigma_1 < 0. \tag{10}$$

Equations (56) and (59) suggest that σ_1 is indicative of the rate of rise of computations in τ_0 . This leads to an intuitive interpretation of (10), that the rate of decline of probability $P(\mu_{\min}^* < y)$, or σ_0 , should sufficiently compensate for the rate of increase of wasteful computations i.e., σ_1 , to allow convergence of average decoding effort per block, i.e., C_{av} . When (10) holds with equality, the channel essentially operates at computational cutoff rate R_0 , which is the code rate beyond which using a sequential decoder becomes computationally impractical. This is due to the fact that for rates exceeding R_0 , the severity of channel noise causes frequent backtracking and more computations in incorrect subtrees. For code trees with

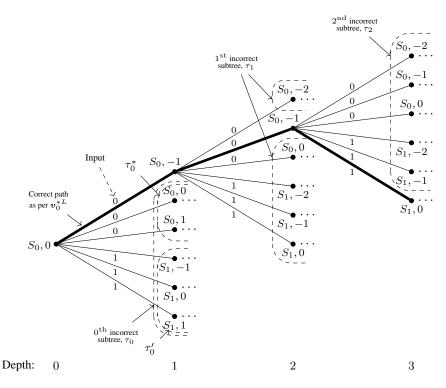


Figure 4. Incorrect subtrees in a code tree.

infinite depth, $C_{\rm av}$ would be unbounded. On the contrary, for code rates below R_0 , $C_{\rm av}$ is bounded, implying that decoding complexity of a single frame grows linearly with tree depth.

B. Error probabilities at cut-off rate

We now endeavor to briefly describe our method to derive the error probabilities which characterize operation at cutoff rate, given a convolutional code and decoder parameters. As one can surmise from the preceding discussion, this method centers around the equation $\sigma_0 + \sigma_1 = 0$.

In the earlier section, it was stated that σ_0 and σ_1 depend on parameters of the channel and the code⁴. More specifically, they satisfy $g_0(\sigma_0) = 1$ and $g_1(\sigma_1) = 2^{-b}(i_{\max} + d_{\max} + 1)^{-1}$, where i_{\max} and d_{\max} are the maximum allowable insertions and deletions per branch, while $g_0(\sigma)$ and $g_1(\sigma)$ are the moment generating functions of the branch metric along correct and incorrect paths, respectively (see Appendix C). Since the current objective is to determine which error probabilities (P_i, P_d, P_s) cause the decoder to operate at cut-off rate, given a specific convolutional code [c, b, m], we deem it appropriate to write $\sigma_0^{(P_i, P_d, P_s)}$ and $\sigma_1^{(P_i, P_d, P_s)}$ instead, so as to explicitly highlight the dependence. To ease the process of finding $\sigma_0^{(P_i, P_d, P_s)}$, the moment generating functions $g_0(\sigma)$ is rearranged as

$$g_0(\sigma) = E[2^{\sigma\zeta^*}] = \sum_{\delta = -d_{\max}}^{i_{\max}} \sum_{\substack{\boldsymbol{x} \in \{0,1\}^c \\ \boldsymbol{y} \in \{0,1\}^{c+\delta}}} P(\boldsymbol{x}, \boldsymbol{y}, \delta) 2^{\sigma Z(\boldsymbol{y}|\boldsymbol{x})}$$

⁴In the following equations, we also note a dependence on decoder parameters i_{max} and d_{max} .

$$=2^{-c}\sum_{\delta=-d_{\max}}^{i_{\max}}\sum_{\substack{\boldsymbol{x}\in\{0,1\}^c\\\boldsymbol{y}\in\{0,1\}^{c+\delta}}}P(\boldsymbol{y},\delta|\boldsymbol{x})2^{\sigma Z(\boldsymbol{y}|\boldsymbol{x})},\qquad(11)$$

where $Z(\boldsymbol{y}|\boldsymbol{x})$ denotes the asymptotic decoder metric of a branch for the received bits \boldsymbol{y} and transmitted bits \boldsymbol{x} . Additionally, the final equality follows from our assumption that all binary vectors of length c are equally likely to be transmitted. Evidently $P(\boldsymbol{y}, \delta | \boldsymbol{x})$ is computable by means of the lattice metric, mentioned previously in Section III. In a similar manner, we also reformulate $g_1(\sigma)$ to simplify the evaluation of $\sigma_1^{(P_i, P_d, P_s)}$.

$$g_{1}(\sigma) = E[2^{\sigma\zeta'}] = \lambda^{-1} \sum_{\delta=-d_{\max}}^{i_{\max}} \sum_{\substack{\boldsymbol{x}\in\{0,1\}^{c}\\\boldsymbol{y}\in\{0,1\}^{c+\delta}}} P(\boldsymbol{x},\boldsymbol{y}) 2^{\sigma Z(\boldsymbol{y}|\boldsymbol{x})}$$
$$= \lambda^{-1} 2^{-2c} \sum_{\delta=-d_{\max}}^{i_{\max}} 2^{-\delta} \sum_{\substack{\boldsymbol{x}\in\{0,1\}^{c}\\\boldsymbol{y}\in\{0,1\}^{c+\delta}}} 2^{\sigma Z(\boldsymbol{y}|\boldsymbol{x})}.$$
(12)

Here, the final equality stems from the fact that along an incorrect path, the received bits are practically independent of the transmitted bits. Furthermore, we assume that all binary vectors of length c are equally likely to have been transmitted, and that all length $(c + \delta)$ binary vectors are equally likely to have been received.

Remarks: From (7),(11)and (12),we observe that when P_i P_d , it holds that = $2^{-b}g_0(\sigma)(i_{\max} + d_{\max} + 1)^{-1}.$ of $g_0(\sigma_0^{(P_i, P_d, P_s)}) = 1$ and $g_1(\sigma +$ 1)= As a consequence of $g_0(\sigma_0^{(P_i,P_d,P_s)}) = 1$ and $g_1(\sigma_1^{(P_i,P_d,P_s)}) = 2^{-b}(i_{\max} + d_{\max} + 1)^{-1}$, we deduce that $\sigma_1^{(P_i,P_d,P_s)} = \sigma_0^{(P_i,P_d,P_s)} + 1$. Consequently, at critical Algorithm 1: Computing error probabilities at cut-off rate

	Input: Convolutional code parameters $[c, b]$, maximum				
	allowable insertions per branch i_{max} , maximum				
	allowable deletions per branch d_{\max} ,				
	substitution probability P_s , α and β such that				
	$P_d = \alpha P_i$ and $P_s = \beta P_i$, error tolerance ϵ .				
Output: $p = P_i = \frac{P_d}{\alpha} = \frac{P_s}{\beta}$					
1	init				
2	$b' = b + \log_2(i_{\max} + d_{\max} + 1).$				
3	I u I u I u				
	$\int_{-\infty}^{\infty} \frac{\sigma(p_b, \alpha p_b, \beta p_b)}{\sigma_1} < 0.$				
4	do				
5	$p = (p_a + p_b)/2.$				
6	Solve for $\sigma_0^{(p,\alpha p,\beta p)}$ such that $g_0(\sigma) = 1$.				
7	Solve for $\sigma_1^{(p,\alpha p,\beta p)}$ such that $g_1(\sigma) = 2^{-b'}$.				
8	if $\sigma_0^{(p,\alpha p,\beta p)} + \sigma_1^{(p,\alpha p,\beta p)} < 0$ then				
9	$\ \ \ \ \ \ \ \ \ \ \ \ \ \ \ \ \ \ \ $				
10	else if $\sigma_0^{(p,\alpha p,\beta p)} + \sigma_1^{(p,\alpha p,\beta p)} > 0$ then				
11	$\ \ \ \ \ \ \ \ \ \ \ \ \ \ \ \ \ \ \ $				
12	else				
13	Stop.				
14	14 while $ \sigma_0^{(p,\alpha p,\beta p)} + \sigma_1^{(p,\alpha p,\beta p)} > \epsilon$				

rate, it holds that $\sigma_0 = -\frac{1}{2}$ and $\sigma_1 = \frac{1}{2}$. Furthermore, this implies that for a channel that guarantees $P_i = P_d$, i.e., $\alpha = 1$, it suffices to verify whether a certain value of p upholds $g_0(-\frac{1}{2}) = 1$, during each iteration of Algorithm 1. The same applies to channels where either $P_i = 0$, or $P_d = 0$.

It is also worth noting that for any $j \in \mathbb{N}$, the convolutional codes with parameters [c, b] and [jc, jb] do not induce cut-off rate operation under the same error probabilities P_i , P_d and P_s , despite possessing the same code rate. In particular, the convolutional code [jc, jb] appears to correspond to a cut-off rate operation under noisier conditions than that for the code [c, b]. This is attributable to the path merging phenomenon, which essentially involves the unification of multiple paths when one transforms a joint channel and code tree for a [c, b]code to one for its equivalent [jc, jb]. For instance, we can transform the tree in Fig. 3 into another that corresponds to an equivalent [6, 2, 1] code, as depicted in Fig. 5. We note that both of these codes will output the same codeword, given the same input sequence. We can demonstrate the path merging phenomenon by considering any path in Fig. 5, say $\xrightarrow{000\ 111}$ $(S_1, 0)$. This path actually combines the $(S_0, 0)$ (01)following paths in the tree shown in Fig. 3.

$$\begin{array}{c} (S_0,0) \xrightarrow{000} (S_0,-1) \xrightarrow{111} (S_1,0) \\ (S_0,0) \xrightarrow{000} (S_0,0) \xrightarrow{111} (S_1,0) \\ (S_0,0) \xrightarrow{000} (S_0,0) \xrightarrow{111} (S_1,0) \\ (S_0,0) \xrightarrow{000} (S_0,1) \xrightarrow{111} (S_1,0) \end{array}$$

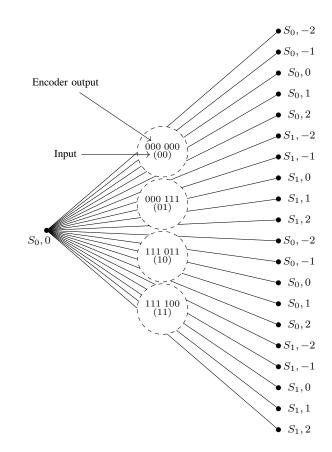


Figure 5. Code tree of a [6,2] convolutional code

Additionally, it also accounts for the following possibilities

$$(S_0, 0) \xrightarrow{000}_{(0)} (S_0, -3) \xrightarrow{111}_{(1)} (S_1, 0) (S_0, 0) \xrightarrow{000}_{(0)} (S_0, -2) \xrightarrow{111}_{(1)} (S_1, 0) (S_0, 0) \xrightarrow{000}_{(0)} (S_0, 2) \xrightarrow{111}_{(1)} (S_1, 0) (S_0, 0) \xrightarrow{000}_{(0)} (S_0, 3) \xrightarrow{111}_{(1)} (S_1, 0)$$

by virtue of the lattice computation of branch metrics.

V. DECODING MULTIPLE SEQUENCES

When the receiver is given M received sequences, say y_1, \ldots, y_M , of lengths N_1, \ldots, N_M respectively, which result from the repeated transmission of the same input sequence over a given channel, we can adapt the sequential decoder to facilitate the simultaneous decoding of these M sequences. This is accomplished by appropriately altering the joint code and channel tree, and the decoder metric. Modifying the former is rather straightforward, in that the HMM that is presumed to produce the sequences y_1, \ldots, y_M , now has hidden states, each of which combines the encoder state and M drift variables, one for each of the M received sequences. More explicitly, we let $d_{i,j}$ indicate the drift of the j^{th} received sequence after the transmission of i bits.

A. Decoder metric

Akin to its initial definition in (2), the decoder metric is now modified to account for multiple sequences, as follows.

$$\mu(\boldsymbol{v}_0^t) = \log_2 P(\boldsymbol{v}_0^t, \boldsymbol{y}_1, \dots, \boldsymbol{y}_M) - \log_2 P(\boldsymbol{y}_1, \dots, \boldsymbol{y}_M),$$
(13)

where v_0^t represents a node in the joint code and channel tree at depth t, that is reached from the root via the sequence of encoder states (s_0, \ldots, s_t) , and the sequence of drift state vectors $(d_0, d_c, \ldots, d_{ct})$, wherein the vector $d_{ci} = (d_{ci,1}, \ldots, d_{ci,M})$ specifies the drift of each of the M received sequence after the transmission of ci bits. As before, the initial drifts $d_{0,1}, \ldots, d_{0,M}$ are set to zero, and we choose the following vector representation for v_0^t .

$$\boldsymbol{v}_0^t = ((s_0, d_{0,1}, \dots, d_{0,M}), (s_1, d_{c,1}, \dots, d_{c,M}), \\ \dots, (s_t, d_{ct,1}, \dots, d_{ct,M})).$$

As done before, we recognize that the path traced from the root by the node v_0^t does not account for the entire transmitted sequence, but only its first t blocks, which correspond to the partial received sequences $(y_1)_1^{ct+d_{ct,1}}, \ldots, (y_M)_1^{ct+d_{ct,M}}$. The remainder of these received sequences is assumed to have been produced by a tailing message sequence that causes the encoder to traverse the code states $\tilde{s}_{t+1}^L = (\tilde{s}_{t+1}, \ldots, \tilde{s}_L)$. With the additional assumption that the remaining received bits are independent of the previously transmitted bits, we proceed to expand the terms in (13).

$$P(\boldsymbol{v}_{0}^{t}, \boldsymbol{y}_{1}, \dots, \boldsymbol{y}_{M}) = \sum_{\tilde{\boldsymbol{s}}_{t+1}^{L}} P(\boldsymbol{v}_{0}^{t}, \tilde{\boldsymbol{s}}_{t+1}^{L}, \boldsymbol{y}_{1}, \dots, \boldsymbol{y}_{M})$$

$$= \sum_{\tilde{\boldsymbol{s}}_{t+1}^{L}} P(\boldsymbol{v}_{0}^{t}) P(\tilde{\boldsymbol{s}}_{t+1}^{L}) P(\boldsymbol{y}_{1}, \dots, \boldsymbol{y}_{M} | \boldsymbol{v}_{0}^{t}, \tilde{\boldsymbol{s}}_{t+1}^{L})$$

$$= \sum_{\tilde{\boldsymbol{s}}_{t+1}^{L}} P(\boldsymbol{v}_{0}^{t}) P(\tilde{\boldsymbol{s}}_{t+1}^{L}) \prod_{i=1}^{M} P(\boldsymbol{y}_{i} | \boldsymbol{v}_{0}^{t}, \tilde{\boldsymbol{s}}_{t+1}^{L})$$
(14)

$$= P(\mathbf{v}_{0}^{t}) \prod_{i=1}^{M} P((\mathbf{y}_{i})_{1}^{ct+d_{ct,i}} | \mathbf{v}_{0}^{t}) \sum_{\tilde{\mathbf{s}}_{t+1}^{L}} P\left((\mathbf{y}_{i})_{ct+d_{ct,i}+1}^{N_{i}}, \tilde{\mathbf{s}}_{t+1}^{L} | d_{ct,i}\right)$$
$$= P(\mathbf{v}_{0}^{t}) \prod_{i=1}^{M} P\left((\mathbf{y}_{i})_{1}^{ct+d_{ct,i}} | \mathbf{v}_{0}^{t}\right) P_{c(L-t)}\left((\mathbf{y}_{i})_{ct+d_{ct,i}+1}^{N_{i}} | d_{ct,i}\right),$$

where (14) follows from the independence of the M received sequences of each other, given a complete path in the joint code and channel tree. We can also simplify the joint probability of the M received sequences by marginalizing it over all possible transmitted sequences that might produce them.

$$P(\boldsymbol{y}_1, \dots, \boldsymbol{y}_M) = \sum_{\boldsymbol{x} \in \{0,1\}^{cL}} P(\boldsymbol{x}) P(\boldsymbol{y}_1, \dots, \boldsymbol{y}_M | \boldsymbol{x})$$
$$= \prod_{i=1}^M \sum_{\boldsymbol{x} \in \{0,1\}^{cL}} P(\boldsymbol{x}) P(\boldsymbol{y}_i | \boldsymbol{x}) = \prod_{i=1}^M P_{cL}(\boldsymbol{y}_i).$$

Thus, the decoder metric of node v_0^t can be computed as

$$\mu(\boldsymbol{v}_{0}^{t}) = \log_{2} P(\boldsymbol{v}_{0}^{t}) + \sum_{i=1}^{M} \left(\log_{2} P\left((\boldsymbol{y}_{i})_{1}^{ct+d_{ct,i}} | \boldsymbol{v}_{0}^{t} \right) + \log_{2} P_{c(L-t)} \left((\boldsymbol{y}_{i})_{ct+d_{ct,i}+1}^{N_{i}} | d_{ct,i} \right) - \log_{2} P_{cL}(\boldsymbol{y}_{i}) \right).$$

As in (6), we can also derive the branch decoder metric for multiple sequences.

$$Z(\boldsymbol{v}_{0}^{t} \to \boldsymbol{v}_{0}^{t+1}) = \mu(\boldsymbol{v}_{0}^{t+1}) - \mu(\boldsymbol{v}_{0}^{t})$$

= $-b + \sum_{i=1}^{M} \left(\pi_{t}^{(i)} + \gamma_{t}^{(i)}(\boldsymbol{y}_{i}) + \tau_{t}^{(i)}(\boldsymbol{y}_{i}) \right),$ (15)

where, analogous to (6), we define $\pi_t^{(i)}$, $\gamma_t^{(i)}(\boldsymbol{y}_i)$ and $\tau_t^{(i)}(\boldsymbol{y}_i)$ as follows.

$$\pi_t^{(i)} = \log_2 P(d_{c(t+1),i}|d_{ct,i})$$

$$\gamma_t^{(i)}(\boldsymbol{y}_i) = \log_2 P\left((\boldsymbol{y}_i)_{ct+d_{ct,i}+1}^{c(t+1)+d_{c(t+1),i}}|\boldsymbol{s}_t^{t+1}, d_{ct,i}, d_{c(t+1),i}\right)$$

$$\tau_t^{(i)}(\boldsymbol{y}_i) = \log_2 \frac{P_{c(L-t-1)}\left((\boldsymbol{y}_i)_{c(t+1)+d_{c(t+1),i}+1}^{N_i}\right)}{P_{c(L-t)}\left((\boldsymbol{y}_i)_{ct+d_{ct,i}+1}^{N_i}\right)}.$$

B. Computational analysis

The process of evaluating the complexity of sequential decoding in case of multiple sequences is exactly the same as described in Section IV, except that the expression for the branch decoder metric is now given by (15). This expression is actually related to the branch decoder metric for a single sequence as follows.

$$Z(\boldsymbol{v}_{0}^{t} \to \boldsymbol{v}_{0}^{t+1}) = b(M-1) + \sum_{i=1}^{M} \left(-b + \pi_{t}^{(i)} + \gamma_{t}^{(i)} + \tau_{t}^{(i)}(\boldsymbol{y}_{i}) \right)$$
$$= b(M-1) + \sum_{i=1}^{M} Z\left((\boldsymbol{v}_{0}^{t})_{i} \to (\boldsymbol{v}_{0}^{t+1})_{i} \right), \tag{16}$$

where $(\boldsymbol{v}_0^t)_i$ represents a path in the joint code and channel tree for decoding only \boldsymbol{y}_i , that starts from the root and ends in a node at depth t, while traversing the encoder states (s_0, \ldots, s_t) , i.e., same as \boldsymbol{v}_0^t , and drift states for the i^{th} received sequence in \boldsymbol{v}_0^t , i.e., $(d_{0,i}, d_{c,i}, \ldots, d_{ct,i})$. Naturally, $Z\Big((\boldsymbol{v}_0^t)_i \rightarrow (\boldsymbol{v}_0^{t+1})_i\Big)$ is simply the decoder metric of the branch $(\boldsymbol{v}_0^t)_i \rightarrow (\boldsymbol{v}_0^{t+1})_i$, if one was performing sequential decoding of the sequence \boldsymbol{y}_i alone.

By exploiting (16), the moment generating functions $g_0(\sigma)$ and $g_1(\sigma)$ can be suitably extended for the case of multiple sequences, i.e., $g_0^{(M)}(\sigma) = 2^{\sigma b(M-1)}(g_0(\sigma))^M$ and $g_1^{(M)}(\sigma) = 2^{\sigma b(M-1)}(g_1(\sigma))^M$.

For a given convolutional code, cutoff rate operation will occur for insertion, deletion and substitution probabilities if it holds that $\sigma_0^{(P_i,P_d,P_s)} + \sigma_1^{(P_i,P_d,P_s)} = 0$, where $g_0^{(M)}(\sigma_0^{(P_i,P_d,P_s)}) = 1$ and $g_1^{(M)}(\sigma_1^{(P_i,P_d,P_s)}) = 2^{-b-\log_2(i_{\max}+d_{\max}+1)}$. This implies that in order to determine the values of P_i , P_d and P_s that induce cut-off rate operation during decoding of multiple sequences for a given convolutional code, we can simply utilize Algorithm 1 following minor adjustments.

VI. RESULTS

To evaluate this decoding strategy, we use three standard, rate 1/3 convolutional codes with distinct constraint lengths, as outlined in Table I. For L = 300 information blocks, rates of terminated codewords of CC1, CC2 and CC3 are 0.332, 0.327 and 0.323 respectively.

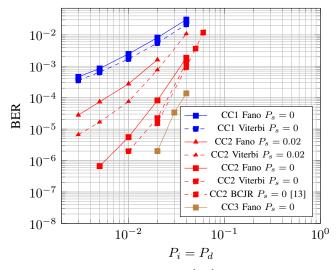


Figure 6. Comparison of bit error rates of [3, 1] terminated codes consisting of L = 300 information blocks, with varying memory.

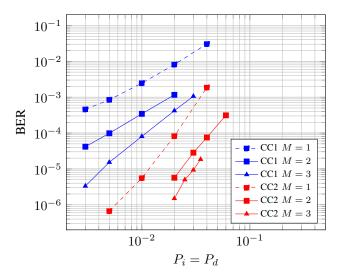


Figure 7. Comparison of bit error rates of [3, 1] terminated codes consisting of L = 300 information blocks, using Fano's decoder given single and multiple sequences. $P_s = 0$.

The generator polynomials are stated in octal form. We simulated the transmission of terminated codewords with L = 300information blocks and offset by a random sequence⁵, over a channel with parameters set to either $P_i = P_d$, $P_i = 0$ or $P_d = 0$. Additionally, the substitution probability was set to either $P_s = 0$ or $P_s = 0.02$. To limit decoder complexity, we constrain the maximum allowable insertions/deletions per block to c, and ignore drift states of magnitudes exceeding

⁵Helps to maintain synchronization, like marker or watermark codes [13].

Table I CONVOLUTIONAL CODES FOR SIMULATIONS

Code	[c,b,m]	Gen. polynomial	$d_{\rm free}$
CC1	[3, 1, 1]	$1 \ 3 \ 3$	5
CC2	[3, 1, 6]	$117 \ 127 \ 155$	15
CC3	[3, 1, 10]	$3645 \ 2133 \ 3347$	21

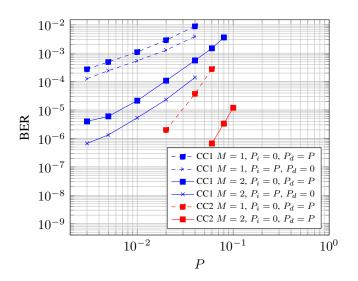


Figure 8. Comparison of bit error rates of [3, 1] terminated codes consisting of L = 300 information blocks, using Fano's decoder, given single and multiple sequences, when either $P_i = 0$ or $P_d = 0$; and $P_s = 0$.

30. Additionally, if the number of forward steps exceeds 10^5 , the decoder is terminated and the number of bit errors in the partial output is counted, while the bits absent from the output are considered to be in error.

A. Decoding performance

We assess the decoding accuracy of Fano's sequential decoder by measuring bit error rates over a range of $P_i = P_d$ and $P_s = 0,0.02$, and subsequently perform a comparison with Viterbi decoder, as depicted in Fig. 6⁶. Since it only partially examines a given code tree, Fano's decoder is inherently suboptimal and is thus outperformed by the Viterbi decoder. Unsurprisingly, a higher value of P_s worsens the frame error rate for both decoders.

We also investigate the impact of using M = 2,3 sequences over a single sequence. As illustrated in Fig. 7, the knowledge of even one additional received sequence can significantly improve decoder performance. Fig. 8 suggests the same, under the conditions either $P_i = 0$ or $P_d = 0$; and $P_s = 0$. Fig. 8 also shows that deletions affect the bit error rate more than insertions, for the same occurrence probability.

B. Simulated complexity

The practical complexities of the two decoders are compared in terms of the number of branch metric computations performed. So, for a Viterbi decoder, we compute the total number of branches in the associated trellis, while for Fano's algorithm, it suffices to measure the average number of forward steps taken, denoted by \mathcal{F}_{av} , and to multiply this with the number of outgoing edges per node, as explained in Section IV. For the former case, we limit our attention to the initial non-terminating part of the trellis. Since in either

⁶A direct comparison with [16] was not possible since we could not extract the data points in its plots with sufficient precision. Furthermore, the trellis employed in [16] differs markedly from the model used here, in that [16] only permits one insertion at each stage and allows edges to skip over a time step. Finally, [13] demonstrated the superiority of the lattice metric used for the decoder metric in (6), over the one defined in [16].

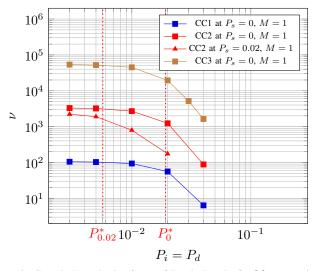


Figure 9. Complexity reduction factor of Fano's decoder for M = 1 received sequence and [3, 1] terminated codes consisting of L = 300 information blocks.

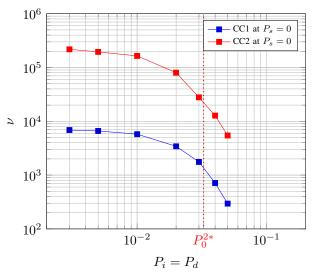


Figure 10. Complexity reduction factor of Fano's decoder for M = 2 received sequences and [3, 1] terminated codes consisting of L = 300 information blocks.

case, a single node produces $2^b(i_{\max} + d_{\max} + 1)$ outgoing branches, we choose to define the complexity reduction factor as $\nu = N_{\rm tot}/\mathcal{F}_{\rm av}$, where $N_{\rm tot}$ denotes the total number of nodes in the trellis.

Fig. 9 demonstrates significant reductions in decoding effort by the use of Fano's decoder, particularly for low error probabilities. We also notice that as channel noise deteriorates, especially beyond P_0^* and $P_{0.02}^*$ which mark operation at cutoff rate for substitution probabilities $P_s = 0$ and $P_s = 0.02$ respectively, Fano's decoder gradually loses its computational merit. This is because as error probabilities increase, the decoder is forced to examine many more incorrect paths before the correct one is found. Similarly, Fig. 10 exhibits the amount of computational effort saved by Fano's decoder in the context of decoding M = 2 received sequences simultaneously. P_0^{2*} marks the value of $P_i = P_d$ at which cut-off rate operation occurs for $P_s = 0$, c = 3 and b = 1.

VII. CONCLUSION

In this work, we extended Fano's sequential decoder for use with channels that allow insertion, deletion as well as substitution errors. To this end, we obtain a new decoding metric that serves as a generalization of the Fano metric, originally introduced in [20]. By deriving an asymptotic approximation of this decoder metric, we also assess the average computational complexity of the decoder. This in turn leads to an algorithm for the determination of channel noise levels which correspond to cut-off rate operation, given a specific set of convolutional code parameters. Furthermore, we repeat the derivation of the decoder metric and computational analysis for the case of multiple sequences. Finally, simulation results reveal that though the proposed decoder performs sub-optimally in comparison to a Viterbi decoder, it offers significant reductions in computational effort, especially for convolutional codes with high memory.

REFERENCES

- A. Banerjee, A. Lenz, and A. Wachter-Zeh, "Sequential decoding of convolutional codes for synchronization errors," in *Proc. Inf. Theory Workshop*, Mumbai, India, Nov. 2022.
- [2] S. M. H. T. Yazdi, H. M. Kiah, E. Garcia-Ruiz, J. Ma, H. Zhao, and O. Milenkovic, "DNA-based storage: Trends and methods," *IEEE Transactions on Molecular, Biological and Multi-Scale Communica*tions, vol. 1, no. 3, pp. 230–248, Sep. 2015.
- [3] R. Heckel, G. Mikutis, and R. N. Grass, "A characterization of the DNA data storage channel," *Scientific Reports*, vol. 9, no. 9663, Jul. 2019.
- [4] V. I. Levenshtein, "Binary codes capable of correcting deletions, insertions and reversals," *Soviet Physics Doklady*, vol. 10, no. 8, pp. 707–7710, Feb. 1966.
- [5] H. Mercier, V. Bhargava, and V. Tarokh, "A survey of error-correcting codes for channels with symbol synchronization errors," *IEEE Communications Surveys & Tutorials*, vol. 12, no. 1, pp. 87–96, 2010.
- [6] M. C. Davey and D. J. C. Mackay, "Reliable communication over channels with insertions, deletions, and substitutions," *IEEE Transactions on Information Theory*, vol. 47, no. 2, pp. 687–698, Feb. 2001.
- [7] L. Calabi and W. Hartnett, "Some general results of coding theory with applications to the study of codes for the correction of synchronization errors," *Information and Control*, vol. 15, no. 3, pp. 235–249, Sep. 1969.
- [8] D. J. Coumou and G. Sharma, "Insertion, deletion codes with featurebased embedding: A new paradigm for watermark synchronization with applications to speech watermarking," *IEEE Transactions on Information Forensics and Security*, vol. 3, no. 2, pp. 153–165, Jun. 2008.
- [9] J. A. Briffa, V. Buttigieg, and S. Wesemeyer, "Time-varying block codes for synchronisation errors: Maximum a posteriori decoder and practical issues," *The Journal of Engineering*, vol. 2014, no. 6, pp. 340– 351, Jun. 2014.
- [10] R. G. Gallager, "Sequential decoding for binary channel with noise and synchronization errors," Lincoln Lab Group, Arlington, VA, USA, Tech. Rep., Sep. 1961.
- [11] M. Rahmati and T. M. Duman, "Bounds on the capacity of random insertion and deletion-additive noise channels," *IEEE Transactions on Information Theory*, vol. 59, no. 9, pp. 5534–5546, Sep. 2013.
- [12] M. F. Mansour and A. H. Tewfik, "Convolutional decoding in the presence of synchronization errors," *IEEE Journal on Selected Areas* in Communications, vol. 28, no. 2, pp. 218–227, Feb. 2010.
- [13] V. Buttigieg and N. Farrugia, "Improved bit error rate performance of convolutional codes with synchronization errors," in *Proc. Int. Conf. Comm.*, London, Jun. 2015, pp. 4077–4082.
- [14] I. Maarouf, A. Lenz, L. Welter, A. Wachter-Zeh, E. Rosnes, and A. G. i Amat, "Concatenated codes for multiple reads of a DNA sequence," *IEEE Transactions on Information Theory*, vol. 69, no. 2, pp. 910–927, Feb. 2023.
- [15] J. M. Wozencraft, "Sequential decoding for reliable communication," Massachusetts Institute of Technology, Tech. Rep., Aug. 1957, p. 182.
- [16] M. F. Mansour and A. H. Tewfik, "Convolutional codes for channels with substitutions, insertions, and deletions," in *Proc. Gobal Commun. Conf.*, vol. 2, Taipei, Taiwan: IEEE, 2002, pp. 1051–1055.

- [17] L. Bahl and F. Jelinek, "Decoding for channels with insertions, deletions, and substitutions with applications to speech recognition," *IEEE Transactions on Information Theory*, vol. 21, no. 4, pp. 404–411, Jul. 1975.
- [18] R. Johannesson and K. S. Zigangirov, "Sequential decoding," in *Fundamentals of Convolutional Coding*. Hoboken, New Jersey: John Wiley & Sons, Inc., 2015, pp. 425–484.
- [19] S. R. Srinivasavaradhan, S. Gopi, H. D. Pfister, and S. Yekhanin, "Trellis BMA: Coded trace reconstruction on IDS channels for DNA storage," in 2021 IEEE International Symposium on Information Theory (ISIT), Jul. 2021, pp. 2453–2458.
- [20] R. Fano, "A heuristic discussion of probabilistic decoding," *IEEE Transactions on Information Theory*, vol. 9, no. 2, pp. 64–74, Apr. 1963.
- [21] J. Massey, "Variable-length codes and the Fano metric," *IEEE Trans*actions on Information Theory, vol. 18, no. 1, pp. 196–198, Jan. 1972.
- [22] R. Pemantle and M. C. Wilson, *Analytic Combinatorics in Several Variables* (Cambridge Studies in Advanced Mathematics 140). Cambridge: Cambridge University Press, 2013.
- [23] S. Melczer and M. C. Wilson, "Asymptotics of lattice walks via analytic combinatorics in several variables," *Discrete Mathematics & Theoretical Computer Science*, vol. DMTCS Proceedings, 28th... P. 6390, Apr. 2020.
- [24] S. Melczer, An Invitation to Analytic Combinatorics: From One to Several Variables (Texts & Monographs in Symbolic Computation). Cham: Springer International Publishing, 2021.
- [25] L. Comtet, Advanced combinatorics: The art of finite and infinite expansions. Dordrecht, Netherlands: Reidel, 1974, pp. 80–81.
- [26] C. Banderier and S. Schwer, "Why Delannoy numbers?" Journal of Statistical Planning and Inference, Elsevier, vol. 135, no. 1, pp. 40–54, 2005.
- [27] R. Fray and D. Roselle, "On weighted lattice paths," *Journal of Combinatorial Theory, Series A*, vol. 14, no. 1, pp. 21 –29, 1973.
 [28] R. Fray and D. Roselle, "Weighted lattice paths," *Pacific Journal of*
- [28] R. Fray and D. Roselle, "Weighted lattice paths," *Pacific Journal of Mathematics*, vol. 37, no. 1, 1979.

APPENDIX

A. Asymptotic approximation of Tail Probabilities

It is easy to see from (6) that to obtain the asymptotic expression of the branch decoder metric, it suffices to derive the same $\tau_t(\boldsymbol{y})$, which is a ratio of tail probabilities. As stated earlier, a tail probability $P_R(\boldsymbol{y}_1^N)$ can be seen as a weighted sum of paths through a two-dimensional lattice. These paths start at origin (0,0), and can progress towards the endpoint (R, N) by taking one step at a time, either horizontally, vertically or diagonally, with the respective weights of these edges being $\frac{P_i}{2}$, P_d and $\frac{P_t}{2}$. This definition strongly resembles the concept of a weighted Delannoy number [25–28], except for one key difference in that the computation of $P_R(\boldsymbol{y}_1^N)$ does not involve any horizontal edge in the final row of the lattice. We define a weighted Delannoy number $d_{r,s}$ as the sum of weights of all possible paths in a two-dimensional lattice with only horizontal, vertical and diagonal edges, from the starting point (0,0) to the endpoint (r,s). Referring to the horizontal, vertical and diagonal edge weights as α , β and γ respectively, we note that $d_{r,s}$ can be specified by the recurrence relation

$$d_{r,s} = \alpha d_{r,s-1} + \beta d_{r-1,s} + \gamma d_{r-1,s-1}, \qquad (17)$$

and is subject to the initial conditions $d_{0,0} = 1$, $d_{r,0} = \beta^r$ and $d_{0,s} = \alpha^s$ for all $r \ge 0$ and $s \ge 0$.

As the lattice structure used to compute $P_M(\boldsymbol{y}_1^N)$ does not permit any horizontal edges in the last line, we deduce that

$$P_R(\boldsymbol{y}_1^N) = d_{R,N} - \frac{P_i}{2} d_{R-1,N},$$
(18)

if $\alpha = \frac{P_i}{2}$, $\beta = P_d$ and $\gamma = \frac{P_t}{2}$. This implies that instead of attempting to asymptotically approximate $P_R(\boldsymbol{y}_1^N)$, one can also opt to focus on doing the same for weighted Delannoy

numbers. Now to proceed in this direction, we exploit the construct of generating functions, which essentially serve as a convenient way to represent an infinite sequence by displaying its coefficients as a formal power series. In regard to weighted Delannoy numbers, the corresponding generating function will be a bivariate power series, i.e., $D(q, z) = \sum_{r,s>0} d_{r,s}q^r z^s$.

We now attempt to obtain a simpler expression for D(q, z)in terms of α , β and γ .

$$D(q, z) = d_{0,0} + \sum_{r \ge 1} \beta^r q^r + \sum_{s \ge 1} \alpha^s z^s + \sum_{r,s \ge 1} d_{r,s} q^r z^s$$

= $1 + \frac{\beta q}{1 - \beta q} + \frac{\alpha z}{1 - \alpha z} + \sum_{r,s \ge 1} d_{r,s} q^r z^s.$ (19)

The final term can be expanded by means of (17).

$$\begin{split} \sum_{r,s\geq 1} d_{r,s}q^{r}z^{s} &= \sum_{r,s\geq 1} (\alpha d_{r,s-1} + \beta d_{r-1,s} + \gamma d_{r-1,s-1})q^{r}z^{s} \\ &= \alpha \sum_{r,s\geq 1} d_{r,s-1}q^{r}z^{s} + \beta \sum_{r,s\geq 1} d_{r-1,s}q^{r}z^{s} + \gamma \sum_{r,s\geq 1} d_{r-1,s-1}q^{r}z^{s} \\ &= \alpha z \sum_{\substack{r\geq 1\\s\geq 0}} d_{r,s}q^{r}z^{s} + \beta x \sum_{\substack{r\geq 0\\s\geq 1}} d_{r,s}q^{r}z^{s} \\ &+ \gamma qz \sum_{r,s\geq 1} d_{r-1,s-1}q^{r-1}z^{s-1} \\ &= \alpha z \Big(D(q,z) - \frac{1}{1-\alpha z} \Big) + \beta q \Big(D(q,z) - \frac{1}{1-\beta q} \Big) \\ &+ \gamma qz D(q,z) \\ &= (\alpha z + \beta q + \gamma qz) D(q,z) - \frac{\alpha z}{1-\alpha z} - \frac{\beta q}{1-\beta q}. \end{split}$$

Incorporating the above relation into (19), we obtain

$$D(q,z) = \sum_{r,s\geq 0} d_{r,s}q^r z^s = (1 - \beta q - \alpha z - \gamma q z)^{-1}.$$
 (20)

The techniques in [22–24] allow us to determine the asymptotic behavior of $d_{r,s}$, along a direction \hat{r} in the first quadrant. In particular, for any multivariate rational generating function, [22, Theorem 9.5.7] provides an expression for the asymptotics of the coefficients of its corresponding power series expansion, along any direction \hat{r} . To be able to apply this theorem, we require the critical point of D(q, z) along \hat{r} , which essentially refers to its singular point(s) along \hat{r} . In our case, these can be derived by solving H = 0 and $rz\frac{\partial H}{\partial z} = sq\frac{\partial H}{\partial q}$, where $H = 1 - \beta q - \alpha z - \gamma qz$ and the point (r, s) lies in the first quadrant along \hat{r} . Upon doing so, we obtain the following critical points.

$$(q_1, z_1) = \left(\frac{2\omega - 1 - \frac{1}{\eta} + \frac{\rho'}{\eta}}{2\omega\beta}, \frac{2\omega - 1 - \eta + \rho'}{2\omega\alpha}\right),$$
$$(q_2, z_2) = \left(\frac{2\omega - 1 - \frac{1}{\eta} - \frac{\rho'}{\eta}}{2\omega\beta}, \frac{2\omega - 1 - \eta - \rho'}{2\omega\alpha}\right),$$

where $\omega = \frac{\gamma}{\alpha\beta + \gamma}$, $\eta = r/s$ and $\rho' = ((\eta + 1)^2 - 4\omega\eta)^{1/2}$.

The next step involves determining the minimal point from among these critical points. This simply refers to that critical point which has the greatest impact on the asymptotics of the sequence. According to [22], when the concerned rational generating function is combinatorial in nature, i.e., has no negative coefficients in its power series expansion, as is the case here, it suffices to consider the critical point(s) that lie in the first quadrant alone. Furthermore, one of these critical points is guaranteed to be a minimal point. Numerical verification reveals that (q_1, z_1) alone upholds this criterion, and hence, automatically qualifies as a minimal critical point. Since there are no other candidates, it is also strictly minimal.

Now [22, Theorem 9.5.7] states that the asymptotic behavior of $d_{r,s}$ can be expressed as

$$d_{r,s} \sim \frac{1}{\sqrt{2\pi}} q^{-r} z^{-s} \sqrt{\frac{-zH_z}{sG}},$$
 (21)

where

$$\begin{split} G(q,z) &= -z^2 H_z^2 q H_q - z H_z q^2 H_q^2 \\ &- q^2 z^2 (H_z^2 H_{qq} + H_q^2 H_{zz} - 2 H_q H_z H_{qz}) \end{split}$$

The radical in (21) can be reduced to

$$\frac{-zH_z}{sG} = \frac{z(\alpha + \gamma q)}{sqz(\alpha + \gamma q)(\beta + \gamma z)(\alpha z + \beta q)}$$
$$= \frac{z}{sqz(\beta + \gamma z)(\alpha z + \beta q)}$$
(22)

Next, we simplify the terms in the denominator of this expression.

$$sq_{1}(\beta + \gamma z_{1}) = \frac{s}{2\omega\beta} \left(2\omega - 1 - \frac{1}{\eta} + \frac{\rho'}{\eta}\right) \left(b + \frac{\gamma}{2\omega\alpha} (2\omega - 1) - \eta + \rho')\right)$$

$$= \frac{s}{4\omega^{2} \frac{\alpha\beta}{\alpha\beta + \gamma} \eta} \left((2\omega - 1)\eta - 1 + \rho'\right) \left(\frac{2\omega\alpha\beta}{\alpha\beta + \gamma} + \frac{\gamma(2\omega - 1 - \eta + \rho')}{\alpha\beta + \gamma}\right)$$

$$= \frac{s}{4\omega^{2} (1 - \omega)\eta} \left((2\omega - 1)\eta - 1 + \rho'\right) \left(2\omega - 2\omega^{2} + \omega(2\omega - 1 - \eta + \rho')\right)$$

$$= \frac{s}{4\omega(1 - \omega)\eta} \left((2\omega - 1)\eta - 1 + \rho'\right) (\rho' - \eta + 1)$$

$$= \frac{s}{2\omega} (\eta - \rho' + 1). \qquad (23)$$

$$\alpha z_1 + \beta q_1 = \frac{1}{2\omega} \left(4\omega - 2 - \eta - \frac{1}{\eta} + \rho'(\eta + \frac{1}{\eta}) \right)$$

= $\frac{1}{2\omega\eta} \left(4\omega\eta - 2\eta - \eta^2 - 1 + \rho'(1+\eta) \right)$
= $\frac{1}{2\omega\eta} \left(-\rho'^2 + \rho'(1+\eta) \right) = \frac{\rho'(\eta + 1 - \rho')}{2\omega\eta}.$ (24)

Upon combining (22), (23) and (24), the asymptotic expression of $d_{r,s}$ in (21) can be simplified to $d_{r,s} \sim \sqrt{\frac{\eta}{2\pi\rho's}} q_1^{-r} z_1^{-s} \frac{2\omega}{\eta+1-\rho'}$. Note that η should be assigned such that it represents the direction of expected drift, which depends on the channel parameters, just like ρ' and ω . To proceed with the task of extracting the asymptotic behavior of $\tau_t(\boldsymbol{y})$, we may instead choose to asymptotically approximate a ratio of two weighted Delannoy numbers, say $\frac{d_{r_2,s_2}}{d_{r_1,s_1}}$ where $r_2 - r_1 = \delta_r << r_1$ and $s_2 - s_1 = \delta_s << s_1$. To this end, we recognize that

$$\lim_{r_1, s_1 \to \infty} \frac{\eta_2}{\eta_1} = \lim_{r_1, s_1 \to \infty} \frac{r_1 + \delta_r}{s_1 + \delta_s} \cdot \frac{s_1}{r_1} = \lim_{r_1, s_1 \to \infty} \frac{1 + \frac{\delta_r}{r_1}}{1 + \frac{\delta_s}{s_1}} = 1$$

Quite similarly, we also have $\lim_{r_1,s_1\to\infty} \rho'_2/\rho'_1 = 1$. Consequently, we can write $\lim_{r_1,s_1\to\infty} d_{r_2,s_2}/d_{r_1,s_1} = q_1^{-\delta_r} z_1^{-\delta_s}$. This, along with (18), helps us conclude that

$$\lim_{r_{1},s_{1}\to\infty} \frac{P_{r_{2}}(\boldsymbol{y}_{1}^{s_{2}})}{P_{r_{1}}(\boldsymbol{y}_{1}^{s_{1}})} = \lim_{r_{1},s_{1}\to\infty} \frac{d_{r_{2},s_{2}} - \alpha d_{r_{2},s_{2}-1}}{d_{r_{1},s_{1}} - \alpha d_{r_{1},s_{1}-1}}$$
$$= \lim_{r_{1},s_{1}\to\infty} \frac{d_{r_{2},s_{2}}}{d_{r_{1},s_{1}}} \cdot \frac{1 - \frac{d_{r_{2},s_{2}-1}}{d_{r_{2},s_{2}}}}{1 - \frac{d_{r_{1},s_{1}-1}}{d_{r_{1},s_{1}}}}$$
$$= \lim_{r_{1},s_{1}\to\infty} \frac{d_{r_{2},s_{2}}}{d_{r_{1},s_{1}}} \cdot \frac{1 - \left(\frac{2\omega\alpha}{2\omega - 1 - \eta_{2} + \rho_{2}'}\right)^{-1}}{1 - \left(\frac{2\omega\alpha}{2\omega - 1 - \eta_{1} + \rho_{1}'}\right)^{-1}}$$
$$= \lim_{r_{1},s_{1}\to\infty} \frac{d_{r_{2},s_{2}}}{d_{r_{1},s_{1}}} = q_{1}^{-\delta_{r}} z_{1}^{-\delta_{s}}. \tag{25}$$

By merging (25) with (6), we find that

$$Z(\boldsymbol{v}_0^t \to \boldsymbol{v}_0^{t+1}) = \log_2 P(\boldsymbol{y}_{ct+d_{ct}+1}^{c(t+1)+d_{c(t+1)}}, d_{c(t+1)} | \boldsymbol{x}_{ct+1}^{c(t+1)}, d_{ct}) - b + c \log_2 q_1 + (c + d_{c(t+1)} - d_{ct}) \log_2 z_1.$$

Remark 2. It is worth pointing out that when $P_i = P_d$, we assume the expected drift to be 0, and thus choose to asymptotically approximate $P_r(\mathbf{y}_1^s)$ along the diagonal, i.e., $\eta = 1$. Under these conditions, we observe

$$\omega = \frac{1 - 2P_i}{(1 - P_i)^2}, \ \rho' = \frac{2P_i}{1 - P_i}, \ (q_1, z_1) = (1, 2).$$

As a consequence, the asymptotic approximation of the branch decoder metric becomes

$$Z(\boldsymbol{v}_0^t \to \boldsymbol{v}_0^{t+1}) = \log_2 P(\boldsymbol{y}_{ct+d_{ct}+1}^{c(t+1)+d_{c(t+1)}}, d_{c(t+1)} | \boldsymbol{x}_{ct+1}^{c(t+1)}, d_{ct}) + c + \delta - b.$$

B. Proof of upper bound on complexity

To prove that the bound in (9) indeed holds, we begin by attempting to simplify (8).

1) Distribution of minimum threshold: In this part, we derive a bound on the cumulative probability distribution of the minimum threshold, T_{\min}^* . We proceed along this direction by evaluating the cumulative probability distribution of metric values at depth *i* along v_0^{*L} , for any $\sigma < 0$.

$$\begin{split} P(\mu_i^* \le y) &= P(2^{\sigma \mu_i^*} \ge 2^{\sigma y}) \le 2^{-\sigma y} E[2^{\sigma \mu_i^*}] \\ &= 2^{-\sigma y} E[2^{\sigma \sum_{j=0}^{i-1} \zeta_j^*}], \end{split}$$

where ζ_i^* refers to the *i*th branch metric along \boldsymbol{v}_0^{*L} . Assuming all ζ_i^{*} 's to be independent and identically distributed yields

$$P(\mu_i^* \le y) \le 2^{-\sigma y} (E[2^{\sigma \zeta^*}])^i = 2^{-\sigma y} (g_0(\sigma))^i.$$

Here $g_0(\sigma)$ is essentially the moment generating function of branch metrics along the correct path. Choosing a suitable $\sigma_0 < 0$ such that $g_0(\sigma_0) = 1$, we obtain $P(\mu_i^* \le y) \le 2^{-\sigma_0 y}$, which also implies that

$$P(\mu_{\min}^* \le y) \le 2^{-\sigma_0 y}.$$
 (26)

Since T^*_{\min} is either 0 (when the received sequence is errorfree) or any negative multiple of Δ , we can further write

$$P(T_{\min}^* \le y) = P(T_{\min}^* \le \left\lfloor \frac{y}{\Delta} \right\rfloor \Delta) = P(\mu_{\min}^* \le \left\lfloor \frac{y}{\Delta} \right\rfloor \Delta + \Delta)$$
$$= P(\mu_{\min}^* \le y + \Delta) \le 2^{-\sigma_0(y + \Delta)}.$$
(27)

2) Computations in incorrect subtree: To bound C_{av} , we first recall that the number of visits to any node depends on its

metric, and equals the number of unique threshold values with which it is visited. Let the initial and final threshold values with which a node v_0^j is visited, be T_1 and T_2 , respectively. They are related by

$$T_1 = T_2 + (C'(\boldsymbol{v}_0^j) - 1)\Delta.$$
(28)

Additionally from (1) we know that T_1 is related to $\mu(\boldsymbol{v}_0^j)$ as

$$T_1 \le \mu(\boldsymbol{v}_0^j) < T_1 + \Delta.$$
⁽²⁹⁾

Since $T_1 \ge T^*_{\min}$, we can combine (28) and (29) into

$$C'(\boldsymbol{v}_0^j) = \left\lfloor \frac{\mu(\boldsymbol{v}_0^j) - T_1}{\Delta} \right\rfloor + 1 \le \frac{\mu(\boldsymbol{v}_0^j) - T_{\min}^*}{\Delta} + 1.$$

Using an indicator function $\phi(\boldsymbol{v}_0^{\jmath})$ defined as

$$\phi(\boldsymbol{v}_0^j) = \begin{cases} 1, & \text{if node } \boldsymbol{v}_0^j \text{ is visited} \\ 0, & \text{else} \end{cases}$$

the previous inequality may be further refined to

j

$$C'(\boldsymbol{v}_0^j) \le \left(\frac{\mu(\boldsymbol{v}_0^j) - T^*_{\min}}{\Delta} + 1\right) \phi(\boldsymbol{v}_0^j)$$

Since the metric of root v_0^* is always set to zero, we may write

$$E[C(\boldsymbol{v}_{0}^{*})|T_{\min}^{*} = y] \leq -\frac{y}{\Delta} + 1 + \sum_{j=1}^{\infty} E\left[\sum_{\boldsymbol{v}_{0}^{j} \in \tau_{0}} C'(\boldsymbol{v}_{0}^{j}) \middle| T_{\min}^{*} = y\right].$$
(30)

We perform extensive manipulations on the latter term (see Appendix C for details) and finally arrive at the following.

$$E[C(\mathbf{v}_{0}^{*})|T_{\min}^{*} = y]$$

$$\leq -\frac{y}{\Delta} + 1 + \sum_{j=1}^{\infty} E\left[\sum_{\mathbf{v}_{0}^{j} \in \tau_{0}^{*}} C^{\prime}(\mathbf{v}_{0}^{j}) \middle| T_{\min}^{*} = y\right]$$

$$+ \sum_{j=1}^{\infty} E\left[\sum_{\mathbf{v}_{0}^{j} \in \tau_{0}^{*}} C^{\prime}(\mathbf{v}_{0}^{j}) \middle| T_{\min}^{*} = y\right]$$

$$\leq C_{1}2^{-\sigma_{1}y} + C_{2}2^{-(\sigma_{0}+\sigma_{1})y} + C_{3}\left(-\frac{y}{\Delta}+1\right), \quad (31)$$

where C_1 , C_2 and C_3 are constants for specific channel and convolutional code parameters.

We now merge (27) and (31) to obtain a bound for C_{av} .

$$C_{\rm av} = \sum_{i=0}^{\infty} P(T_{\rm min}^* = -i\Delta) E[C(\boldsymbol{v}_0^*)|T_{\rm min}^* = -i\Delta]$$

$$\leq C_1 \sum_{i=0}^{\infty} P(T_{\rm min}^* = -i\Delta) 2^{\sigma_1 i\Delta}$$

$$+ C_2 \sum_{i=0}^{\infty} P(T_{\rm min}^* = -i\Delta) 2^{(\sigma_1 + \sigma_0)i\Delta}$$

$$+ C_3 \sum_{i=0}^{\infty} P(T_{\rm min}^* = -i\Delta)(i+1).$$
(32)

The first summation can be further reduced as follows.

$$\sum_{i=0}^{\infty} P(T_{\min}^* = -i\Delta) 2^{\sigma_1 i\Delta}$$
$$= \sum_{i=0}^{\infty} (P(T_{\min}^* \le -i\Delta) - P(T_{\min}^* \le -(i+1)\Delta)) 2^{\sigma_1 i\Delta}$$

$$= \sum_{i=0}^{\infty} P(T_{\min}^{*} \leq -i\Delta) 2^{\sigma_{1}i\Delta} - \sum_{i=0}^{\infty} P(T_{\min}^{*} \leq -i\Delta) 2^{\sigma_{1}(i-1)\Delta} + 2^{-\sigma_{1}\Delta} P(T_{\min}^{*} \leq 0)$$

$$= (1 - 2^{-\sigma_{1}\Delta}) \sum_{i=0}^{\infty} P(T_{\min}^{*} \leq -i\Delta) 2^{\sigma_{1}i\Delta} + 2^{-\sigma_{1}\Delta}$$

$$\leq (1 - 2^{-\sigma_{1}\Delta}) \sum_{i=0}^{\infty} 2^{(i-1)\sigma_{0}\Delta + \sigma_{1}i\Delta} + 2^{-\sigma_{1}\Delta}$$

$$= (1 - 2^{-\sigma_{1}\Delta}) 2^{-\sigma_{0}\Delta} \sum_{i=0}^{\infty} 2^{(\sigma_{0} + \sigma_{1})i\Delta} + 2^{-\sigma_{1}\Delta}, \quad (33)$$

where the penultimate relation is due to (27). Similarly, the second summation in (32) can be simplified to

$$\sum_{i=0}^{\infty} P(T_{\min}^{*} = -i\Delta) 2^{(\sigma_{0}+\sigma_{1})i\Delta}$$

$$= (1 - 2^{-(\sigma_{0}+\sigma_{1})i\Delta}) \sum_{i=0}^{\infty} P(T_{\min}^{*} \le -i\Delta) 2^{(\sigma_{0}+\sigma_{1})i\Delta}$$

$$+ 2^{-(\sigma_{0}+\sigma_{1})\Delta}$$

$$= (1 - 2^{-(\sigma_{0}+\sigma_{1})i\Delta}) \sum_{i=0}^{\infty} 2^{(i-1)\sigma_{0}\Delta + (\sigma_{0}+\sigma_{1})i\Delta} + 2^{-(\sigma_{0}+\sigma_{1})\Delta}$$
(34)

The final summation in (32) is dealt with by undertaking a similar approach.

$$\sum_{i=0}^{\infty} P(T_{\min}^* = -i\Delta)(i+1)$$

$$= \sum_{i=0}^{\infty} P(T_{\min}^* \le -i\Delta)(i+1) - \sum_{i=1}^{\infty} P(T_{\min}^* \le -i\Delta)i$$

$$= \sum_{i=0}^{\infty} P(T_{\min}^* \le -i\Delta) \le \frac{2^{-\sigma_0\Delta}}{1 - 2^{\sigma_0\Delta}}.$$
(35)

The final inequality holds since $\sigma_0 < 0$. We note that (33) and (34) also converge if $\sigma_0 + \sigma_1 < 0$. By assuming that this is indeed true and incorporating (33), (34) and (35) into (32), we arrive at (9).

C. Computations in incorrect subtree

To decompose the term $\sum_{j=1}^{\infty} E[\sum_{v_0^j \in \tau_0} C'(v_0^j)|T_{\min}^* = y]$ as required in (30), we subdivide τ_0 into two subtrees: τ'_0 , that contains nodes which hypothesize a wholly inaccurate message sequence, and τ^*_0 , which consists of nodes that follow the true message sequence, at least initially, but suggest a different drift sequence. We depict this in Fig 4.

1) On incorrect paths: We proceed by characterizing the distribution of node metrics, or equivalently branch metrics, in τ'_0 . Given their dependence on relative drift changes, these branch metrics are treated in a drift-specific manner. Let $Z'(\delta)$ describe the distribution of branch metrics in τ'_0 for a specific drift change δ . Also, let i_{\max} and d_{\max} denote the maximum allowable insertions and deletions over a single block. We can bound the number of visits to nodes in τ'_0 at depth 1, as

$$E\bigg[\sum_{\boldsymbol{v}_0^1 \in \tau_0'} \bigg(\frac{\mu(\boldsymbol{v}_0^1) - y}{\Delta} + 1\bigg)\phi(\boldsymbol{v}_0^1)\bigg| T_{\min}^* = y\bigg]$$

$$= E \left[\sum_{\boldsymbol{v}_0^1 \in \tau_0'} \left(\frac{Z(\boldsymbol{v}_0 \to \boldsymbol{v}_0^1) - y}{\Delta} + 1 \right) \phi(\boldsymbol{v}_0^1) \middle| T_{\min}^* = y \right]$$
$$= (2^b - 1) \sum_{\delta = -d_{\max}}^{i_{\max}} \sum_{z_1 \ge y} \left(\frac{z_1 - y}{\Delta} + 1 \right) P(Z'(\delta) = z_1)$$
$$= (2^b - 1)\lambda \sum_{z_1 \ge y} \left(\frac{z_1 - y}{\Delta} + 1 \right) P(\zeta' = z_1), \tag{36}$$

where $\lambda = i_{\text{max}} + d_{\text{max}} + 1$ and the variable ζ' uniformly combines the probability distributions of all the drift-specific random variables, i.e.,

$$P(\zeta'=z) = \frac{1}{\lambda} \sum_{\delta=-d_{\max}}^{i_{\max}} P(Z'(\delta)=z).$$
(37)

By assuming that branch metrics across different levels are independently distributed, we arrive at the following generalization of (36) for higher depths

$$E\left[\sum_{\boldsymbol{v}_{0}^{j}\in\tau_{0}^{\prime}}\left(\frac{\mu(\boldsymbol{v}_{0}^{j})-y}{\Delta}+1\right)\phi(\boldsymbol{v}_{0}^{j})\middle|T_{\min}^{*}=y\right]$$
$$=(2^{b}-1)2^{b(j-1)}\lambda^{j}\sum_{\mu\geq y}\left(\frac{\mu-y}{\Delta}+1\right)f_{j}(y,\mu),\qquad(38)$$

where $f_j(y,\mu) = P(\mu'_1 \ge y, \dots \mu'_{j-1} \ge y, \mu'_j = \mu)$. This quantity refers to the probability that during a random walk along the code tree, the initial j-1 node metrics $\mu'_1, \dots \mu'_{j-1}$ lie above threshold y, and the final metric $\mu'_j = \mu$, i.e.,

$$f_j(y,\mu) = P(\mu'_1 \ge y, \cdots, \mu'_{j-1} \ge y, \mu'_j = \mu).$$
 (39)

The net decoding effort expended in τ'_0 is thus

$$\sum_{j=1}^{\infty} E\left[\sum_{\boldsymbol{v}_{0}^{j} \in \tau_{0}'} C'(\boldsymbol{v}_{0}^{j}) | T_{\min}^{*} = y\right] = (1 - 2^{-b}) \sum_{j=1}^{\infty} 2^{b'j} \sum_{\mu \ge y} f_{j}(y, \mu) + (1 - 2^{-b}) \Delta^{-1} \sum_{j=1}^{\infty} 2^{b'j} \sum_{\mu \ge y} (\mu - y) f_{j}(y, \mu), \quad (40)$$

where $b' = b + \log_2 \lambda$. To unravel the former summation in the previous equation, we make use of the following equality.

$$\sum_{t=1}^{\infty} \sum_{z < y} f_t(y, z) = 1.$$
(41)

This relation implies that an infinite random walk in τ_0 , and in turn also τ'_0 , will eventually fall below a finite T^*_{\min} , provided that $E[\zeta'] < 0$, which is indeed true for reasonable channel parameters as confirmed by numerical verification. This is crucial in ensuring that Fano's decoder is unlikely to pick the wrong successor at any step. To apply this for the simplification of the initial term in (40), we recognize that $\sum_{z \ge y} f_j(y, z)$ can be interpreted as the probability that during an infinite random walk, the metric of the node at depth j, i.e. z, has not fallen below the barrier y. From another perspective, this quantity can also be seen as the probability that during a random walk, the node metric at a depth beyond j, falls below the barrier y. Mathematically, we express this equivalence as $\sum_{z \ge y} f_j(y, z) = \sum_{t=j+1}^{\infty} \sum_{\mu < y} f_t(y, \mu)$. Upon applying this to the first summation in (40), we obtain

$$\sum_{j=1}^{\infty} 2^{b'j} \sum_{\mu \ge y} f_j(y,\mu) = \sum_{j=1}^{\infty} 2^{b'j} \sum_{t=j+1}^{\infty} \sum_{\mu < y} f_t(y,\mu)$$

$$= \sum_{j=1}^{\infty} \frac{2^{b'j} - 2b'(j-1)}{1 - 2^{-b'}} \sum_{t=j+1}^{\infty} \sum_{\mu < y} f_t(y,\mu)$$

$$= (1 - 2^{-b'})^{-1} \left(\sum_{j=1}^{\infty} 2^{b'j} \sum_{t=j+1}^{\infty} \sum_{\mu < y} f_t(y,\mu) \right)$$

$$- \sum_{j=1}^{\infty} 2^{b'(j-1)} \sum_{t=j+1}^{\infty} \sum_{\mu < y} f_t(y,\mu) \right)$$

$$= (1 - 2^{-b'})^{-1} \left(\sum_{j=1}^{\infty} 2^{b'j} \sum_{t=j+1}^{\infty} \sum_{\mu < y} f_t(y,\mu) - 1 \right)$$

$$= (1 - 2^{-b'})^{-1} \left(\sum_{j=0}^{\infty} 2^{b'j} \sum_{t=j+1}^{\infty} \sum_{\mu < y} f_t(y,\mu) - 1 \right)$$

$$= (1 - 2^{-b'})^{-1} \left(\sum_{j=0}^{\infty} 2^{b'j} \sum_{t=j+2}^{\infty} \sum_{\mu < y} f_t(y,\mu) - 1 \right)$$

$$= (1 - 2^{-b'})^{-1} \left(\sum_{j=0}^{\infty} 2^{b'j} \sum_{t=j+2}^{\infty} \sum_{\mu < y} f_t(y,\mu) - 1 \right)$$

$$= (1 - 2^{-b'})^{-1} \left(\sum_{j=0}^{\infty} 2^{b'j} \sum_{\mu < y} f_{j+1}(y,\mu) - 1 \right).$$
(42)

To further reduce this quantity, we utilize a tilted probability assignment for branch metrics along incorrect paths.

$$P(\zeta'_{\sigma} = z) = \frac{2^{\sigma z} P(\zeta' = z)}{g_1(\sigma)},\tag{43}$$

where $g_1(\sigma)$ denotes the moment generating function of branch metrics along an incorrect path, i.e.,

$$g_1(\sigma) = E[2^{\sigma\zeta'}] = \sum_z P(\zeta' = z)2^{\sigma z}.$$
 (44)

The probability distribution in (43) is clearly valid since $P(\zeta'_{\sigma} = z) \ge 0$ for all z, and

$$\sum_{z} P(\zeta'_{\sigma} = z) = g_1(\sigma)^{-1} \sum_{z} 2^{\sigma z} P(\zeta' = z) = 1.$$

We now consider a random walk p'_{σ} through the incorrect subtree τ'_0 , with the associated branch metrics being denoted by the random variables $\zeta'_{0,\sigma}, \zeta'_{1,\sigma}, \ldots$ These variables will be guided by the probability distribution in (43), and we may write $P(\zeta'_{i,\sigma} = a) = P(\zeta'_i = a)2^{\sigma a}g_1(\sigma)^{-1}$, where the random variables $\zeta'_0, \zeta'_1, \ldots$ denote the branch metrics encountered during a random walk in τ'_0 , guided by the probability distribution in (37). Thus, analogously to (39), we can define $f_{\sigma,j}(y,\mu) = P(\mu'_{\sigma,1} \ge y, \ldots, \mu'_{\sigma,j-1} \ge y, \mu'_{\sigma,j} = \mu)$.

We now consider a set $\mathcal{Z}^{(j)}(y) \in \mathbb{R}^j$ containing all vectors $\boldsymbol{z} = (z_1, \ldots, z_j)$, that for a specific $T^*_{\min} = y$, satisfy $\sum_{i=1}^k z_i \geq y$ for all $1 \leq k \leq j$. This relation can be used to restate $f_{\sigma,j}(y,\mu)$ as

$$f_{\sigma,j}(y,\mu) = \sum_{\substack{\mathbf{z}_{1}^{(j-1)} \\ \in \mathbf{Z}^{(j-1)}(y)}} P(\zeta_{1,\sigma}' = z_{1}, \dots, \zeta_{j-1,\sigma}' = z_{j-1}, \zeta_{j,\sigma}' = \mu - \sum_{i=1}^{j-1} z_{i})$$

$$= \sum_{\substack{\mathbf{z}_{1}^{(j-1)} \\ \in \mathbf{Z}^{(j-1)}(y)}} (\prod_{i=1}^{j-1} P(\zeta_{i,\sigma}' = z_{i})) P(\zeta_{j,\sigma}' = \mu - \sum_{i=1}^{j-1} z_{i})$$

$$\begin{split} &= \sum_{\substack{\boldsymbol{z}_{1}^{(j-1)} \\ \boldsymbol{\varepsilon} \neq \boldsymbol{z}_{1}^{(j-1)}(y)}} \underbrace{\left(\prod_{i=1}^{j-1} P(\zeta_{i}' = z_{i}) 2^{\sigma z_{i}}\right)}{g_{1}(\sigma)^{j}} P\left(\zeta_{j}' = \mu - \sum_{i=1}^{j-1} z_{i}\right) \frac{2^{\sigma \mu}}{2^{\sigma \sum_{i=1}^{j-1} z_{i}}} \\ &\quad \boldsymbol{\varepsilon} \neq \underline{z}^{(j-1)}(y) \\ &= \frac{2^{\sigma \mu}}{g_{1}(\sigma)^{j}} \sum_{\substack{\boldsymbol{z}_{1}^{(j-1)} \\ \boldsymbol{\varepsilon} \neq z^{(j-1)}(y)}} P(\zeta_{1}' = z_{1}, \dots, \zeta_{j-1}' = z_{j-1}, \zeta_{j}' = \mu - \sum_{i=1}^{j-1} z_{i}) \\ &\quad \boldsymbol{\varepsilon} \neq \underline{z}^{(j-1)}(y) \\ &= g_{1}(\sigma)^{-j} 2^{\sigma \mu} f_{0,j}(y, \mu). \end{split}$$

If we choose σ such that $E[\zeta'_{\sigma}] = \sum_{z'} P(\zeta'_{\sigma} = z')$ remains negative as it is for an unbiased random walk dictated by (37), we can rewrite (41) as follows.

$$\sum_{t=1}^{\infty} \sum_{\mu < y} f_{\sigma,t}(y,\mu) = \sum_{t=1}^{\infty} \sum_{\mu < y} f_{0,t}(y,\mu) 2^{\sigma\mu} g_1(\sigma)^{-t} = 1.$$

Picking a $\sigma_1 > 0$ such that $g_1(\sigma_1) = 2^{-b'}$, the previous equation transforms into

$$\sum_{t=1}^{\infty} \sum_{\mu < y} f_{\sigma_1, t}(y, \mu) = \sum_{t=1}^{\infty} \sum_{\mu < y} f_{0, t}(y, \mu) 2^{\sigma_1 \mu} 2^{b' t} = 1.$$
(45)

Now recall the definition of $f_j(y, \mu)$ in (39) and note that

$$\sum_{\mu < y} f_{0,t}(y,\mu) 2^{\sigma_1 \mu} = \sum_{\mu < y} P(\mu'_1 \ge y, \dots, \mu'_{t-1} \ge y, \mu'_t = \mu) 2^{\sigma_1 \mu}.$$

Now given that $\mu'_{t-1} \ge y$, it must hold that $\mu'_t = \mu'_{t-1} + \zeta'_t \ge y + z'_{\min}$, where $z'_{\min} < 0$ denotes the minimum value that ζ' might assume. As a consequence, the preceding expression can be lower-bounded as follows.

$$\sum_{\mu < y} f_{0,t}(y,\mu) 2^{\sigma_1 \mu} \ge 2^{\sigma_1(y+z'_{\min})} \sum_{\mu < y} f_{0,t}(y,\mu).$$
(46)

By incorporating (46) into (45), we obtain

$$2^{\sigma_{1}(y+z'_{\min})} \sum_{t=1}^{\infty} 2^{b't} \sum_{\mu < y} f_{0,t}(y,\mu) \leq \sum_{t=1}^{\infty} \sum_{\mu < y} f_{0,t}(y,\mu) 2^{\sigma_{1}\mu+b't}$$
$$= 1$$
$$\Longrightarrow \sum_{t=1}^{\infty} 2^{b't} \sum_{\mu < y} f_{0,t}(y,\mu) \leq 2^{-\sigma_{1}(y+z'_{\min})}.$$
(47)

Applying this to (42), we can arrive at

$$\sum_{j=1}^{\infty} \sum_{\mu \ge y} f_j(y,\mu) = (1-2^{-b'})^{-1} \Big(\sum_{j=0}^{\infty} 2^{b'j} \sum_{\mu < y} f_{j+1}(y,\mu) - 1 \Big)$$
$$= (1-2^{-b'})^{-1} \Big(\sum_{j=1}^{\infty} 2^{b'(j-1)} \sum_{\mu < y} f_j(y,\mu) - 1 \Big)$$
$$\leq \frac{2^{-\sigma_1(y+z'_{\min})-b'} - 1}{1-2^{-b'}}.$$
(48)

Hence, we can establish an upper bound on the number of nodes in τ'_0 that do not fall below the threshold y.

$$(1-2^{-b})\sum_{j=1}^{\infty} 2^{b'j} \sum_{\mu \ge y} f_j(y,\mu) \le \frac{1-2^{-b}}{1-2^{-b'}} (2^{-\sigma_1(y+z'_{\min})-b'}-1).$$

Now to resume the task of bounding the decoding effort spent on paths in τ'_0 , we now focus on the latter summation in (40). To proceed along this direction, we observe that

differentiating (45) leads to

$$\sum_{j=1}^{\infty} \sum_{\mu < y} f_{0,j}(y,\mu) 2^{\sigma\mu} \left(\mu g_1(\sigma)^{-j} \ln 2 - jg_1(\sigma)^{-j-1} g_1'(\sigma) \right) = 0.$$
(49)

From (44), we also note that

$$E[\zeta'] = \left. \frac{g_1'(\sigma)}{\ln 2} \right|_{\sigma=0}.$$
(50)

This can be used to rewrite (49) as

$$\sum_{j=1}^{\infty} \sum_{\mu < y} f_{0,j}(y,\mu) \mu 2^{\sigma\mu} g_1(\sigma)^{-j}$$

=
$$\sum_{j=1}^{\infty} \sum_{\mu < y} f_{0,j}(y,\mu) 2^{\sigma\mu} j g_1(\sigma)^{-j-1} E[\zeta].$$

By evaluating the preceding equality at $\sigma = 0$, we get

$$\sum_{i=1}^{\infty} \sum \mu < y f_{0,j}(y,\mu)\mu = E[\zeta'] \sum_{j=1}^{\infty} j \sum_{\mu < y} f_{0,j}(y,\mu)$$
$$E[\mu'_N | T^*_{\min} = y] = E[\zeta'] E[N | T^*_{\min} = y],$$

where N is a random variable indicating the depth in the joint channel and code tree, where the node metric is expected to drop below threshold $T^*_{\min} = y$ for the first time. Now since we have $y + z'_{\min} \leq E[\mu'_N | T^*_{\min} = y] \leq y$,

$$y \ge E[\zeta']E[N|T_{\min}^* = y] = E[\zeta']\sum_{j=1}^{\infty} j \sum_{\mu < y} f_{0,j}(y,\mu).$$
 (51)

This is equivalent to

$$y - \mu \ge E[\zeta'] \sum_{j=1}^{\infty} j \sum_{x < y - \mu} f_j(y - \mu, x)$$

$$\Rightarrow \ \mu - y \le -E[\zeta'] \sum_{j=1}^{\infty} j \sum_{x < y - \mu} f_j(y - \mu, x).$$

Hence, the latter term in (40) can be bounded.

$$\sum_{j=1}^{\infty} 2^{b'j} \sum_{\mu \ge y} (\mu - y) f_j(y, \mu)$$

$$\leq -E[\zeta'] \sum_{j=1}^{\infty} 2^{b'j} \sum_{\mu \ge y} \sum_{t=1}^{\infty} t \sum_{x < y - \mu} f_t(y - \mu, x) f_j(y, \mu)$$

$$= -E[\zeta'] \sum_{j=1}^{\infty} 2^{b'j} \sum_{\mu \ge y} \sum_{t=1}^{\infty} t f_j(y, \mu) \sum_{x < y - \mu} f_t(y - \mu, x)$$

$$= -E[\zeta'] \sum_{j=1}^{\infty} 2^{b'j} \sum_{t=1}^{\infty} t \sum_{\mu \ge y} f_j(y, \mu) \sum_{x < y - \mu} f_t(y - \mu, x).$$
(52)

To further simplify $\sum_{\mu \ge y} f_j(y,\mu) \sum_{x < y-\mu} f_t(y-\mu,x)$, we try to gain an insight to it by considering the following.

- f_j(y, μ) signifies that at depth j, the node metric is μ and the barrier y has not been crossed, i.e., μ ≥ y.
- The term $\sum_{x < y \mu} f_t(y \mu, x)$ signifies the probability that a random walk starting from the root with metric 0, crosses the barrier $y \mu$ at depth t; or equivalently, the probability that a random walk where the starting node has metric μ , crosses the barrier y at depth t.
- By combining these observations, we can interpret the term

 $f_j(y,\mu)f_t(y-\mu,x)$ as the probability that during a random walk, metrics at depths j and j+t are μ and $x+\mu$ respectively. Furthermore, the term $\sum_{\mu \ge y} f_j(y,\mu) \sum_{x < y-\mu} f_t(y-\mu,x)$ can be viewed as the probability that during a random walk, metric at depth j stays above the barrier y, but the metric at depth j + t falls below y. More concisely, we may write $\sum_{\mu \ge y} f_j(y,\mu) \sum_{x < y-\mu} f_t(y-\mu,x) = \sum_{\mu < y} f_{j+t}(y,\mu)$, since the definition in (39) already guaranteed that the nodes at depths less than j + t have metrics lying above the barrier y. We apply this simplification to (52) and obtain

$$\sum_{j=1}^{\infty} 2^{b'j} \sum_{\mu \ge y} (\mu - y) f_j(y, \mu)$$

= $-E[\zeta'] \sum_{j=1}^{\infty} 2^{b'j} \sum_{t=1}^{\infty} t \sum_{\mu < y} f_{j+t}(y, \mu)$
= $-E[\zeta'] \sum_{j=1}^{\infty} 2^{b'j} \sum_{k-j=1}^{\infty} (k-j) \sum_{\mu < y} f_k(y, \mu)$
= $-E[\zeta'] \sum_{k=1}^{\infty} \sum_{j=1}^{k} (k-j) 2^{b'j} \sum_{\mu < y} f_k(y, \mu)$
= $-E[\zeta'] \sum_{k=1}^{\infty} \sum_{\mu < y} f_k(y, \mu) \sum_{j=1}^{k} (k-j) 2^{b'j}.$ (53)

We can further expand $\sum_{j=1}^{k} (k-j) 2^{b'j}$ as follows.

$$\sum_{j=1}^{k} (k-j)2^{b'j} = k \sum_{j=1}^{k} 2^{b'j} - \sum_{j=1}^{k} j2^{b'j}$$
$$= k2^{b'} \frac{2^{b'k} - 1}{2^{b'} - 1} + \frac{2^{b'(k+1)}}{(2^{b'} - 1)^2} - \frac{2^{b'}}{(2^{b'} - 1)^2}$$
$$= \frac{-k2^{b'}}{2^{b'} - 1} + \frac{2^{b'(k+1)}}{(2^{b'} - 1)^2} - \frac{2^{b'}}{(2^{b'} - 1)^2}.$$

Incorporating this result in (53),

$$\begin{split} \sum_{j=1}^{\infty} 2^{b'j} \sum_{\mu \ge y} (\mu - y) f_j(y, z) &\leq \frac{2^{b'}}{2^{b'} - 1} E[\zeta'] \sum_{k=1}^{\infty} k \sum_{\mu < y} f_k(y, \mu) \\ &- \frac{2^{b'}}{(2^{b'} - 1)^2} E[\zeta'] \sum_{k=1}^{\infty} 2^{b'k} \sum_{\mu < y} f_k(y, \mu) \\ &+ \frac{2^{b'}}{(2^{b'} - 1)^2} E[\zeta'] \sum_{k=1}^{\infty} \sum_{\mu < y} f_k(y, \mu) \\ &= \frac{2^{b'}}{2^{b'} - 1} E[\zeta'] \sum_{k=1}^{\infty} k \sum_{\mu < y} f_k(y, \mu) + \frac{2^{b'}}{(2^{b'} - 1)^2} E[\zeta'] \\ &- \frac{2^{b'}}{(2^{b'} - 1)^2} E[\zeta'] \sum_{k=1}^{\infty} 2^{b'k} \sum_{\mu < y} f_k(y, \mu). \end{split}$$

By exploiting (47), (50) and (51), we can reduce the preceding equation to

$$\sum_{j=1}^{\infty} 2^{b'j} \sum_{\mu \ge y} (\mu - y) f_j(y, z) \le \frac{2^{b'}y}{2^{b'} - 1} - \frac{2^{b' - \sigma_1(y + z'_{\min})}}{(2^{b'} - 1)^2} E[\zeta']$$
$$= \frac{2^{b'}}{2^{b'} - 1} \left(y - \frac{2^{-\sigma_1(y + z'_{\min})}}{2^{b'} - 1} E[\zeta'] \right).$$
(54)

We now combine (48) and (54) in order to bound (40).

$$\sum_{j=1}^{\infty} 2^{b'j} \sum_{\mu \ge y} \left(\frac{\mu - y}{\Delta} + 1 \right) f_j(y, \mu)$$

$$\leq \frac{2^{-\sigma_1(y + z'_{\min}) - b'} - 1}{1 - 2^{-b'}} + \frac{\Delta^{-1}}{1 - 2^{-b'}} \left(y - \frac{2^{-\sigma_1(y + z'_{\min})}}{2^{b'} - 1} E[\zeta'] \right)$$

$$= C'_1 2^{-\sigma_1 y} - \frac{1 - \Delta^{-1} y}{1 - 2^{-b'}}, \tag{55}$$

where $C'_1 = \frac{2^{-b'}}{1-2^{-b'}} - \frac{\Delta^{-1}2^{-b'}E[\zeta']}{(1-2^{-b'})^2}$. Since $E[\zeta']$ is typically negative, C'_1 is evidently a positive quantity. By applying (55) to (40), we are finally able to obtain the following bound on the total decoding complexity associated with nodes in τ'_0 .

$$\sum_{j=1}^{\infty} E\left[\sum_{\boldsymbol{v}_{0}^{j} \in \tau_{0}^{\prime}} \left(\frac{\mu(\boldsymbol{v}_{0}^{j}) - y}{\Delta} + 1\right) \phi(\boldsymbol{v}_{0}^{j}) \middle| T_{\min}^{*} = y\right]$$

$$\leq (1 - 2^{-b}) C_{1}^{\prime} 2^{-\sigma_{1}y} - \frac{1 - 2^{-b}}{1 - 2^{-b^{\prime}}} \left(-\frac{y}{\Delta} + 1\right).$$
(56)

2) On partially true paths: In a similar vein, we also analyze the distribution of node metrics in τ_0^* . Evidently, branch metrics in τ_0^* follow a different probability distribution than τ_0' , since the predicted block output is not necessarily independent of the received frame, unlike the previous case. Hence, we let a random variable $Z^*(\delta)$ characterize the distribution of metrics along such branches, for a specific drift change δ . We also note that multiple paths hypothesizing the same message sequence as v_0^{*L} but with alternate drift sequences, may yield the same node metrics as in v_0^{*L} . For instance, an all-zero codeword with a nonzero final drift could correspond to multiple drift sequences that seem equally likely. However, for well-behaved codewords⁷, such alternate paths are far more infrequent. Additionally, we observe that for higher depths, most of these alternate drift paths lead to a sizeable shift between the received and hypothesized sequences, making them appear random with respect to each other. Thus, we can reasonably assume that all branch metrics in τ_0^* beyond depth 1 can be described by ζ' . Armed with this assumption and (38), we bound the average number of visits to nodes in τ_0^* .

$$\sum_{\boldsymbol{v}_{0}^{j} \in \tau_{0}^{*}} E\left[\left(\frac{\mu(\boldsymbol{v}_{0}^{j}) - y}{\Delta} + 1\right)\phi(\boldsymbol{v}_{0}^{j}) \middle| T_{\min}^{*} = y\right]$$

= $2^{b'(j-1)} \sum_{\substack{\delta_{1}^{*}, \delta_{1} = -d_{\max}\\\delta_{1} \neq \delta_{1}^{*}}} P(\delta_{1}^{*}) \sum_{z_{1} \ge y} P(Z_{1}^{*}(\delta_{1}) = z_{1}) \sum_{\mu \ge y-z_{1}} \left(1 + \frac{\mu - (y - z_{1})}{\Delta}\right) f_{j-1}(y - z_{1}, \mu).$

The previous relation can be rewritten as

$$\sum_{\substack{\boldsymbol{v}_0^{j+1} \in \tau_0^* \\ \boldsymbol{v}_0^{j+1} \in \tau_0^*}} E\left[\left(\frac{\mu(\boldsymbol{v}_0^{j+1}) - y}{\Delta} + 1\right)\phi(\boldsymbol{v}_0^j) \middle| T_{\min}^* = y\right]$$

= $2^{b'j} \sum_{\substack{\delta_1^*, \delta_1 = -d_{\max} \\ \delta_1 \neq \delta_1^*}} P(\delta_1^*) \sum_{z_1 \ge y} P(Z_1^*(\delta_1) = z_1) \sum_{\mu \ge y - z_1} \left(1\right)$

⁷Only few equally likely drift sequences exist, after one insertion or deletion.

$$+\frac{\mu-(y-z_1)}{\Delta}\bigg)f_j(y-z_1,\mu).$$

We can use this equality to restate the average decoding effort expended on all nodes in τ_0^* in the following manner.

$$\begin{split} &\sum_{j=1}^{\infty} E\bigg[\sum_{\boldsymbol{v}_{0}^{j} \in \tau_{0}^{*}} \left(\frac{\mu(\boldsymbol{v}_{0}^{j}) - y}{\Delta} + 1\right) \phi(\boldsymbol{v}_{0}^{j}) \bigg| T_{\min}^{*} = y\bigg] \\ &= E\bigg[\sum_{\boldsymbol{v}_{0}^{1} \in \tau_{0}^{*}} \left(\frac{\mu(\boldsymbol{v}_{0}^{1}) - y}{\Delta} + 1\right) \phi(\boldsymbol{v}_{0}^{1}) \bigg| T_{\min}^{*} = y\bigg] \\ &+ \sum_{j=2}^{\infty} E\bigg[\sum_{\boldsymbol{v}_{0}^{j} \in \tau_{0}^{*}} \left(\frac{\mu(\boldsymbol{v}_{0}^{j}) - y}{\Delta} + 1\right) \phi(\boldsymbol{v}_{0}^{j}) \bigg| T_{\min}^{*} = y\bigg] \\ &= \sum_{\delta_{1}^{*}} P(\delta_{1}^{*}) \sum_{\substack{\delta_{1} = -d_{\max} \\ \delta_{1} \neq \delta_{1}^{*}}} \sum_{z_{1} \geq y} \bigg(\frac{z_{1} - y}{\Delta} + 1\bigg) P(Z^{*}(\delta_{1}) = z_{1}) \\ &+ \sum_{j=1}^{\infty} E\bigg[\sum_{\boldsymbol{v}_{0}^{j+1} \in \tau_{0}^{*}} \bigg(\frac{\mu(\boldsymbol{v}_{0}^{j+1}) - y}{\Delta} + 1\bigg) \phi(\boldsymbol{v}_{0}^{j+1}) \bigg| T_{\min}^{*} = y\bigg]. \end{split}$$

Reusing (56) to simplify the previous equation, we get

$$\begin{split} \sum_{j=1}^{\infty} E\left[\sum_{v_{0}^{j} \in \tau_{0}^{*}} \left(\frac{\mu(v_{0}^{j}) - y}{\Delta} + 1\right) \phi(v_{0}^{j}) \middle| T_{\min}^{*} = y\right] \\ &\leq \sum_{\substack{\delta_{1}^{*}, \delta_{1} = -d_{\max} \\ \delta_{1} \neq \delta_{1}^{*}}} P(\delta_{1}^{*}) \sum_{z_{1} \geq y} \left(\frac{z_{1} - y}{\Delta} + 1\right) P(Z^{*}(\delta_{1}) = z_{1}) \\ &+ C_{1}^{\prime} \sum_{\substack{\delta_{1} \neq \delta_{1}^{*} \\ \delta_{1} \neq \delta_{1}^{*}}} P(\delta_{1}^{*}) \sum_{z_{1} \geq y} \left(\frac{z_{1} - y}{\Delta} + 1\right) P(Z_{1}^{*}(\delta_{1}) = z_{1}) 2^{\sigma_{1}(z_{1} - y)} \\ &- \sum_{\substack{\delta_{1}^{*}, \delta_{1} = -d_{\max} \\ \delta_{1} \neq \delta_{1}^{*}}} P(\delta_{1}^{*}) \sum_{z_{1} \geq y} P(Z_{1}^{*}(\delta_{1}) = z_{1}) \frac{1 - \Delta^{-1}(y - z_{1})}{1 - 2^{-b'}} \\ &= -\frac{2^{-b'}}{1 - 2^{-b'}} \sum_{\substack{\delta_{1}^{*}, \delta_{1} = -d_{\max} \\ \delta_{1} \neq \delta_{1}^{*}}} P(\delta_{1}^{*}) \sum_{z_{1} \geq y} P(Z_{1}^{*}(\delta_{1}) = z_{1}) \\ &- \frac{2^{-b'}}{1 - 2^{-b'}} \sum_{\substack{\delta_{1}^{*}, \delta_{1} = -d_{\max} \\ \delta_{1} \neq \delta_{1}^{*}}} P(\delta_{1}^{*}) \sum_{z_{1} \geq y} P(Z_{1}^{*}(\delta_{1}) = z_{1}) 2^{\sigma_{1}(z_{1} - y)} \\ &+ C_{1}^{\prime} \sum_{\substack{\delta_{1}^{*}, \delta_{1} = -d_{\max} \\ \delta_{1} \neq \delta_{1}^{*}}} P(\delta_{1}^{*}) \sum_{z_{1} \geq y} P(Z_{1}^{*}(\delta_{1}) = z_{1}) 2^{\sigma_{1}(z_{1} - y)} \\ &\leq C_{1}^{\prime} \sum_{\substack{\delta_{1}^{*}, \delta_{1} = -d_{\max} \\ \delta_{1} \neq \delta_{1}^{*}}} P(\delta_{1}^{*}) \sum_{z_{1} \geq y} P(Z_{1}^{*}(\delta_{1}) = z_{1}) 2^{\sigma_{1}(z_{1} - y)} \\ &= C_{1}^{\prime} 2^{-\sigma_{1}y} \sum_{\substack{\delta_{1}^{*}, \delta_{1} = -d_{\max}} P(\delta_{1}^{*}) \sum_{z_{1} \geq y} P(Z_{1}^{*}(\delta_{1}) = z_{1}) 2^{\sigma_{1}(z_{1} - y)} \\ &= C_{1}^{\prime} 2^{-\sigma_{1}y} \sum_{\substack{\delta_{1}^{*}, \delta_{1} = -d_{\max}} P(\delta_{1}^{*}) \sum_{z_{1} \geq y} P(Z_{1}^{*}(\delta_{1}) = z_{1}) 2^{\sigma_{1}(z_{1} - y)} \\ &= C_{1}^{\prime} 2^{-\sigma_{1}y} \sum_{\substack{\delta_{1}^{*}, \delta_{1} = -d_{\max}} P(\delta_{1}^{*}) \sum_{z_{1} \geq y} P(Z_{1}^{*}(\delta_{1}) = z_{1}) 2^{\sigma_{1}z_{1}}. \end{split}$$

Analogous to (37), the latter term is compressed by using

 $P(\zeta^* = z) = \sum_{\delta = -d_{\max}}^{i_{\max}} P(\delta)P(Z^*(\delta) = z)$. This is essentially the probability distribution of branch metrics along the correct path, as $Z^*(\delta)$ accounts for any transmission errors for a specific drift change δ , while $P(\delta)$ suitably weights these drift-specific distributions according to the likelihood of net insertions or deletions over a single block. Thus, (57) becomes

$$\sum_{j=1}^{\infty} E \left[\sum_{\boldsymbol{v}_{0}^{j} \in \tau_{0}^{*}} \left(\frac{\mu(\boldsymbol{v}_{0}^{j}) - y}{\Delta} + 1 \right) \phi(\boldsymbol{v}_{0}^{j}) \middle| T_{\min}^{*} = y \right] \\ \leq C_{1}^{\prime} 2^{-\sigma_{1}y} \left(\sum_{\delta_{1}=-d_{\max}}^{i_{\max}} \sum_{z_{1} \geq y} P(Z_{1}^{*}(\delta_{1}) = z_{1}) 2^{\sigma_{1}z_{1}} - \sum_{z_{1} \geq y} P(\zeta_{1}^{*} = z_{1}) 2^{\sigma_{1}z_{1}} \right) \\ \leq C_{1}^{\prime} 2^{-\sigma_{1}y} \left(\sum_{\delta_{1}=-d_{\max}}^{i_{\max}} g_{0,\delta}(\sigma_{1}) - \sum_{z_{1} \geq y} P(\zeta_{1}^{*} = z_{1}) 2^{\sigma_{1}z_{1}} \right),$$
(58)

where $g_{0,\delta}(\sigma)$ refers to the moment generating function of the drift-specific distribution of branch metrics along the correct path, $P(Z^*(\delta) = z)$. Clearly, given the channel parameters, $\sum_{\delta_1=-d_{\max}}^{i_{\max}} g_{0,\delta_1}(\sigma_1)$ is a constant. We can also deal with the second term in (58) by making use of z^*_{\min} , which denotes the minimum value that ζ^* can assume. Hence,

$$\sum_{z_1 \ge y} P(\zeta_1^* = z_1) 2^{2^{\sigma_1 z_1}} \ge 2^{\sigma_1 z_{\min}^*} \sum_{z_1 \ge y} P(\zeta_1^* = z_1)$$

= $2^{\sigma_1 z_{\min}^*} P(\zeta_1^* \ge y) = 2^{\sigma_1 z_{\min}^*} P(2^{\sigma_0 \zeta_1^*} \le 2^{\sigma_0 y})$
= $2^{\sigma_1 z_{\min}^*} (1 - P(2^{\sigma_0 \zeta_1^*} > 2^{\sigma_0 y})) \ge 2^{\sigma_1 z_{\min}^*} (1 - 2^{-\sigma_0 y} g_0(\sigma_0))$
 $\ge 2^{\sigma_1 z_{\min}^*} (1 - 2^{-\sigma_0 y}),$

where σ_0 , as first introduced in (26), is negative and satisfies $g_0(\sigma_0) = 1$. Upon incorporating this into (58), we infer that

$$\sum_{j=1}^{\infty} E \left[\sum_{\boldsymbol{v}_{0}^{j} \in \tau_{0}^{*}} \left(\frac{\mu(\boldsymbol{v}_{0}^{j}) - y}{\Delta} + 1 \right) \phi(\boldsymbol{v}_{0}^{j}) \middle| T_{\min}^{*} = y \right]$$

$$\leq \left(\sum_{\delta_{1} = -d_{\max}}^{i_{\max}} g_{0,\delta_{1}}(\sigma_{1}) - 2^{\sigma_{1}z_{\min}^{*}} \right) C_{1}' 2^{-\sigma_{1}y} + C_{1}' 2^{\sigma_{1}z_{\min}^{*} - (\sigma_{0} + \sigma_{1})y}.$$
(59)

Finally, we combine (30), (56) and (59) to establish the following bound on the average decoding effort per block.

$$E[C(\boldsymbol{v}_{0}^{*})|T_{\min}^{*} = y] \leq \sum_{j=1}^{\infty} E\bigg[\sum_{\boldsymbol{v}_{0}^{j} \in \tau_{0}^{\prime}} C^{\prime}(\boldsymbol{v}_{0}^{j})|T_{\min}^{*} = y\bigg] + \sum_{j=1}^{\infty} E\bigg[\sum_{\boldsymbol{v}_{0}^{j} \in \tau_{0}^{*}} C^{\prime}(\boldsymbol{v}_{0}^{j})|T_{\min}^{*} = y\bigg] - \frac{y}{\Delta} + 1 \leq C_{1}2^{-\sigma_{1}y} + C_{2}2^{-(\sigma_{0}+\sigma_{1})y} + C_{3}\bigg(-\frac{y}{\Delta}+1\bigg), \quad (60)$$

where C_1 , C_2 and C_3 are constants for specific channel and convolutional code parameters, and are given by

$$C_{1} = \left(1 - 2^{-b} + \sum_{\delta_{1} = -d_{\max}}^{i_{\max}} g_{0,\delta_{1}}(\sigma_{1}) - 2^{\sigma_{1}z_{\min}^{*}}\right)C_{1}',$$

$$C_{2} = C_{1}'2^{\sigma_{1}z_{\min}^{*}}, \qquad C_{3} = \frac{2^{-b} - 2^{-b'}}{1 - 2^{-b'}}.$$